### **ARTEP 34-396-30-MTP**

# MISSION TRAINING PLAN FOR THE HEADQUARTERS & HEADQUARTERS OPERATIONS COMPANY OF THE MILITARY INTELLIGENCE BATTALION

**DECEMBER 2002** 

### HEADQUARTERS DEPARTMENT OF THE ARMY

### This publication is available on the General Dennis J. Reimer Training and Doctrine Digital Library at

www.adtdl.army.mil

Headquarters Department of the Army Washington, DC, 23 December 2002

## MISSION TRAINING PLAN FOR THE HEADQUARTERS & HEADQUARTERS OPERATIONS COMPANY OF THE MILITARY INTELLIGENCE BATTALION

### **Contents**

		Page
PREFACE		iii
CHAPTER 1	UNIT TRAINING	1-1
	1-1. General	1-1
	1-2. Supporting Material	1-1
	1-3. Contents	1-2
	1-4. Mission and Tasks.	1-2
	1-5. Principles of Training	1-3
	1-6. Training Strategy	1-3
	1-7. Conducting Training	
	1-8. Force Protection (Safety).	1-5
	1-9. Environmental Protection.	1-10
	1-10. Evaluation	1-12
	1-11. Feedback	1-12
CHAPTER 2	TRAINING MATRIXES	2-1
	2-1. General	2-1
	2-2. Mission to Collective Tasks Listing.	2-1
	2-3. Supporting References to Collective Tasks Listing	2-8
	2-4. Individual Task to Collective Task Listing	2-43

**DISTRIBUTION RESTRICTION**: Approved for public release; distribution is unlimited.

<sup>\*</sup>This MTP for the Headquarters and Headquarters Operations Company, Military Intelligence Battalion together with ARTEP 34-114-30-MTP, ARTEP 34-117-30-MTP, ARTEP 34-143-30-MTP, ARTEP 34-355-MTP, ARTEP 34-357-30-MTP, ARTEP 34-358-30-MTP, ARTEP 34-387-30-MTP, ARTEP 34-393-30-MTP, ARTEP 34-397-30-MTP, ARTEP 34-398-30-MTP, ARTEP 34-398-30-MTP, ARTEP 34-398-30-MTP, ARTEP 34-398-30-MTP, ARTEP 34-398-30-MTP, ARTEP 34-311-MTP (Volume I) and ARTEP 34-113-12-MTP (Volume II), 29 September 1995.

CHAPTER 3	MISSION OUTLINES/TRAINING PLANS	3-1
	3-1. General	3-1
	3-2. Long-Range Planning	3-1
	3-3. Short-Range Planning.	3-4
	3-4. Near-Term Planning.	3-5
	3-5. Training the HHOC	3-6
	3-6. Developing Training Exercises	3-7
	3-7. Mission Outline.	3-8
CHAPTER 4	TRAINING EXERCISE	4-1
	4-1. General	4-1
	4-2. Situational Training Exercise.	4-1
CHAPTER 5	TRAINING AND EVALUATION OUTLINES	5-1
	5-1. Introduction.	5-1
	5-2. Structure.	5-1
	5-3. Format	5-1
	5-4. Use	5-2
CHAPTER 6	EXTERNAL EVALUATION	
	6-1. General	6-1
	6-2. Preparing the Evaluation.	6-1
	6-3. Selecting the Observer/Controllers	6-3
	6-4. Training the Observer/Controllers	6-4
	6-5. Recording External Evaluation Information	6-4
	6-6. Selecting and Training the Opposing Forces	6-7
	6-7. Conducting the Evaluation	6-8
	6-8. Conducting the After Action Review	6-10
APPENDIX A	COMBINED ARMS TRAINING STRATEGIES	A-1
	Unit Training Strategies	A-1
	2. Using the Combined Arms Training Strategy Matrices	A-1
APPENDIX B	BATTLEFIELD OPERATING SYSTEMS	B-1
	1. Intelligence	
	2. Maneuver	B-1
	3. Fire Support	B-1
	4. Mobility and Survivability	B-1
	5. Air Defense	B-2
	6. Combat Service Support	B-2
	7. Command and Control	B-3
GLOSSARY		Glossary-1
REFERENCES	S	References-1
QUESTIONNA	IRE	Questionnaire-1

### **PREFACE**

- 1. The Mission Training Plan (MTP) provides the active and reserve component training manager with a descriptive, performance-oriented training program to assist leaders in training their units. Standards for training may be made more difficult, but may not be lowered. The ARTEP is in accordance with the United States (US) Army training and tactical doctrine. The ARTEP contains those tasks which support the Military Intelligence (MI) unit missions outlined in emerging doctrinal manuals. Unit leaders must use their higher headquarters' mission essential task list (METL) and training guidance to identify which tasks in the ARTEP that must be emphasized. Task standards in the ARTEP are the Army's standards for executing those tasks.
- 2. FM 3.0, Operations, provides us with the Army's keystone fighting doctrine. Army operations doctrine builds on the collective knowledge and wisdom gained through recent combat operations, Stability Operations, Support Operations, numerous exercises and the deliberate process of informed reasoning throughout the Army. It is rooted in time-tested principles and fundamentals, while accommodating new technologies and diverse threats to national security.
- 3. FM 34-1, Intelligence and Electronic Warfare Operations, is the Army's capstone manual for MI doctrine. As the Army moved to incorporate new technologies for diverse threats, the MI Branch conducted a detailed assessment of its own that resulted in an approved MI Force Design Update. This update resulted in major changes in MI that are addressed in FM 34-1 and incorporated into this MTP for the Headquarters and Headquarters Operations Company (HHOC) for an MI battalion.
- 4. This MTP is designed specifically for those HHOCs assigned to MI battalions. This MTP replaces the collective tasks found in ARTEP 34-113-11-MTP and ARTEP 34-113-12-MTP dated 29 September 1995.
- 5. Although the collective tasks contained in this manual are generic in nature, the MI Branch Concept and all new emerging systems and organizations are reflected in the appropriate places. As tactics, techniques and procedures are developed for emerging systems, they will be included into future editions of this document and additional ARTEPs.
- 6. MI commanders are encouraged to use this as a guide to develop their training programs. Units affected by this document may not be exactly alike in composition or in the way they carry out their missions. Commanders must modify the training and evaluation outlines (T&EOs) to fit the training requirements of their units.
- 7. Unless this publication states otherwise, masculine nouns and pronouns do not refer exclusively to men.
- 8. The proponent for this publication is the United States Army Intelligence Center & Fort Huachuca (USAIC&FH). Submit changes/suggestions for improving this publication on DA Form 2028 (Recommended Changes to Publications and Blank Forms) to Commander, USAIC&FH, ATTN: ATZS-FDR-TA, Fort Huachuca, AZ 85613-6000.

### **CHAPTER 1**

### **Unit Training**

- 1-1. <u>General</u>. This mission training plan (MTP) provides the commander and leaders with guidance on how to train the key missions of the unit. The specific details of the unit's training program depends on the following factors:
  - a. Unit's mission-essential task list (METL).
  - b. Chain of command training directives and guidance.
  - c. Training priorities of the unit.
  - d. Availability of training resources and areas.
- 1-2. <u>Supporting Material</u>. This MTP describes a critical mission-oriented training program that is part of the next higher echelon's training program. This relationship is illustrated in Figure 1-1. The unit's training program consists of:
- a. ARTEP 34-396-30-MTP for the MI HHOC. This Army training and evaluation program (ARTEP) indicates the relationship of the company's training program to the battalion's training program.
- b. Soldier training publications (STPs) for the appropriate military occupational specialty (MOS) and skill levels (SLs).
  - c. Officer Foundation Standards (OFS) manual for platoon leaders.

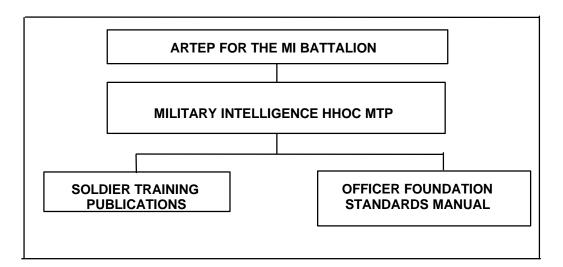


Figure 1-1. MTP Echelon Relationship.

- 1-3. Contents. This MTP is organized into six chapters and two appendices:
- a. Chapter 1, Unit Training, provides the explanation and organization of this MTP. This chapter explains how to use this MTP in establishing an effective training program.
- b. Chapter 2, Training Matrix, shows the relationship between missions and collective tasks.
- c. Chapter 3, Mission Outline, presents a graphic portrayal of the relationship between missions and their subordinate tasks.
- d. Chapter 4, Training Exercises, consists of a field training exercise (FTX) and supporting situational training exercises (STXs). They provide training information and a preconstructed scenario. Also, they can serve as a part of an internal or external evaluation. These exercises may be modified to suit the training needs of the unit.
- e. Chapter 5, Training and Evaluation Outlines (T&EO), provides the training and evaluation criteria for all the tasks the unit must master to effectively perform its mission. Each task is a training and evaluation outline that identifies task steps, performance measures, and individual and leader tasks. Each T&EO is part of a mission and, in various combinations, composes training exercises in Chapter 4.
- f. Chapter 6, External Evaluation, provides instructions for the planning, preparation, and execution of an external evaluation.
- g. Appendix A, Combined Arms Training Strategy, provides user information, a description of the training strategy, and a task template.
- h. Appendix B, Battlefield Operating Systems (BOS), provides a description of each of the Army's BOS systems.

### 1-4. Mission and Tasks

- a. This MTP concerns specified missions found in the table of organization and equipment (TOE) and implied missions that this unit must perform in order to accomplish the specified missions. The critical missions are the focus for this unit. The commander may supplement these missions with his own. The following is a listing of the missions for this unit:
  - (1) Deploy/Redeploy.
  - (2) Protect the Force.
  - (3) Communicate.

- (4) Move.
- (5) Maintain/Sustain/Resupply.
- (6) Protect the Force.
- (7) Provide Intelligence Support.
- b. Each of these missions may be trained individually or jointly with other missions. Training is based on the criteria described in the T&EOs. Several T&EOs can be trained as a STX. Various combinations of STXs can be used to develop a FTX for the unit to practice its entire mission responsibility. Several STXs can be developed into an external evaluation designed by the next higher echelon to evaluate the unit's ability to perform multiple missions under stress in a realistic environment.
- c. Section tasks are trained in much the same way as described above. Leader tasks that support the unit's missions are trained through STP and OFS training, battle simulations, and execution of this unit's missions.
- d. Individual tasks that support unit tasks are mastered by training to standards in the appropriate STP.
- 1-5. <u>Principles of Training</u>. This MTP is based on the training principles found in FM 25-100, <u>Training the Force</u>. For further information, see Paragraph 1-7 below.
- 1-6. <u>Training Strategy</u>. The training program developed and executed by a unit to train to standards in its critical missions is a component of the Army's Combined Arms Training Strategy (CATS). The purpose of the CATS is to provide direction and guidance on how the Total Army trains and identifies the resources required to support that training. CATS provides the tools that enable the Army to focus and manage training in an integrated manner. Central to the CATS is a series of proponent generated unit and institutional strategies that describe the training and training resources required to train to standard.
- a. The unit training strategies central to CATS provide the commander with a descriptive "menu" for training reflecting that while there is an optimal way to train to standard, it is unlikely that all units in the Army have the exact mix of resources required to execute an optimal training strategy.
- b. This unit's training strategy is composed of three separate training strategies. When integrated with the training tasks found in the MTP, they form a comprehensive and focused training strategy that allows the unit to train to standard. The elements of this unit's training strategy are--

- (1) Combined Arms Training Strategy. CATS is intended to provide a set of recommended training frequencies for key training events in a unit and depict those resources that are required to support the training events.
- (2) Soldier strategy. The soldier strategy provides an annual plan for training and maintaining skills at the individual level and lists the resources required to train a soldier.
- c. A critical element in the unit training strategy is the identification of critical training gates. Critical training gates are defined as training events that must be conducted to standard before moving on to a more difficult or resource intensive training event or task. Training gates follow the crawl, walk, run training methodology. For instance, if the unit training strategy calls for conducting a FTX and a STX has been identified as a critical training gate for the FTX, the training tasks contained in the STX must be trained to standard prior to conducting the FTX. Standards for all tasks must be clearly defined so that the trainer can assess the preparedness of his soldiers, or unit(s), to move on to more complex training events. The provision for critical training gates recognizes that the unit's METL and the commander's assessment of his unit's training status will determine the selection and timing of the collective training exercises in a specific unit's training strategy.
- d. When developing the unit's training plan, the commander identifies the training tasks from the MTP required to train his METL.
- 1-7. <u>Conducting Training</u>. This MTP is designed to facilitate the planning, preparation, and conduct of unit training as explained in the FM 25-100, <u>Training the Force</u>, and FM 25-101, <u>Battle Focused Training</u>.
- a. The commander assigns the missions and tasks for training based on his METL and the training guidance from the next higher headquarters. Trainers must plan and execute training in support of this guidance.
- b. The commander reviews the mission outline in Chapter 3 to determine whether the FTX and STXs provided will support or can be modified to support the senior commander's guidance. If they do not support the guidance or need to be modified, refer to the matrix in Chapter 2. The matrix provides a listing of collective tasks that must be mastered to perform the mission.
- c. The commander prioritizes the tasks that need training. He never has time to train everything. He must orient on the greatest challenges and most difficult sustainment skills.
  - d. The commander integrates training tasks into the training schedule by--
- (1) Listing the tasks in the priority and frequency they need to be trained.

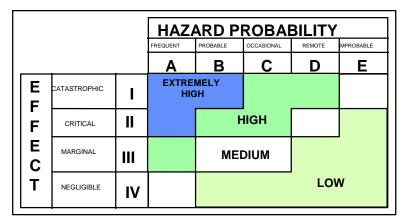
- (2) Determining the amount of time required and how multiechelon training can be used for the best results.
  - (3) Determining where the training can take place.
- (4) Determining who is responsible for what. The leader of the element being trained must always be involved.
- (5) Organizing his requirements into blocks of time and training vehicles.
- e. The commander must approve the list of tasks to be trained and schedule them on the unit training schedule.
- f. The commander must determine the equipment and supplies needed to conduct the training.
- g. The commander must keep subordinate leaders informed and oversee their training. The standards must be rigidly enforced.

### 1-8. Force Protection (Safety)

- a. Safety is a key component of force protection. Commanders, leaders, and soldiers use risk assessment and management to tie force protection into the mission. Risk management assigns responsibility, institutionalizes the commander's review of operational safety, and leads to decision making at a level of command appropriate to the risk. The objective of safety is to help units protect combat power through accident prevention, which enables units to win fast and decisively with minimum losses. Safety is an integral part of all combat operations and begins with readiness. Readiness determines a unit's ability to perform its METL to standard. Readiness standards addressed during METL assessment are:
- (1) Soldiers with the self-discipline to consistently perform tasks to standard.
  - (2) Leaders who are ready, willing, and able to enforce standards.
  - (3) Training that provides skills needed for performance to standard.
- (4) Standards and procedures for task preference that are clear and practical.
- (5) Support for task preference, including equipment, personnel, maintenance, facilities, and service.

- b. Risk management is a tool that addresses the root causes (readiness shortcomings) of accidents. It assists commanders and leaders in not only identifying what the next accident is going to be, but it also helps identify who will have the next accident. Risk management is a way to put more realism into training without paying the price in deaths, injuries, or damaged equipment.
- c. Safety demands total chain of command involvement in planning, preparing, executing, and evaluating training. The chain of command responsibilities include--
  - (1) Commanders, who must--
    - (a) Seek optimum, not adequate, performance.
    - (b) Specify the risk acceptable to accomplish the mission.
    - (c) Select risk reductions provided by staff.
- (d) Accept or reject residual risk, based on the benefit to be derived.
- (e) Train and motivate leaders at all levels to effectively use risk management concepts.
  - (2) Staff, who must--
- (a) Assist the commander in assessing risks and develop risk reduction options for training.
- (b) Integrate risk controls in plans, orders, METL standards, and performance measures.
- (c) Eliminate unnecessary safety restrictions that diminish training effectiveness.
- (d) Assess safety performance during training; evaluate safety performance during after action reviews (AARs).
  - (3) Subordinate leaders, who must--
- (a) Apply consistently effective risk management concepts and methods to operations they lead.
- (b) Report risk issues beyond their control or authority to their superiors.

- (4) Individual soldiers, who must--
- (a) Report unsafe conditions, act, and correct the situation when possible.
- (b) Establish a buddy system to keep a safety watch on one another.
  - (c) Take responsibility for personal safety.
  - (d) Work as a team member.
  - (e) Modify own risk behavior.
- d. Risk management is a five-step cyclic process that is easily integrated into the decision making process outlined in FM 101-5. The five steps are--
- (1) Identify Hazards. Identify the most probable hazards for the missions.
- (2) Assess Hazards. Analyze each hazard to determine the probability of its causing an accident and the probable effect of the accident. Identify control options to eliminate or reduce the hazard. The Army Standard Risk Assessment Matrix (Figure 1-2) is a tool for assessing hazards.



Effect Catastrophic Critical

Death or permanent total disability, system loss, major property damage.

Permanent partial disability, temporary total disability in excess of 3 months, major system damage, significant property damage

Marginal Minor injury, lost workday accident, compensable injury or illness, minor system damage, minor property damage

Negligible First aid or minor supportive medical treatment, minor system impairment

Probability

Frequent Individual soldier/item......Occurs often in career/equipment service life.

All soldiers exposed or item inventory.......Continuously experienced.

Probable Individual soldier/item.....Occurs several times in career/equipment service life.

All soldiers exposed or item inventory......Occurs frequently.

Occasional Individual soldier/item......Occurs sometime in career/equipment service life.

All soldiers exposed or item inventory.............Occurs sporadically, or several times in inventory service life...

Remote Individual soldier/item......Possible to occur in career/equipment service life.

All soldiers exposed or item inventory......Possible, but improbable; occurs only very rarely.

Risk Levels

Extremely High Loss of ability to accomplish mission.

High Significantly degrades mission capabilities in terms of required mission standards.

Medium Degrades mission capabilities in terms of required mission.

Low. Little or no impact on mission accomplishment.

Figure 1-2. Risk Assessment Matrix.

- (3) Make Risk Decisions. Weigh the risk against the benefits of performing the operations. Accept no unnecessary risks and make any residual decisions at the proper level of command.
- (4) Implement Controls. Integrate specific controls into operational plans (OPLANs), operation orders (OPORDs), standing operating procedures (SOPs) and rehearsals. Communicate controls to the individual soldier.
- (5) Supervise. Determine the effectiveness of controls in reducing the probability and effect of identified hazards to include follow up and after action review. Develop the lessons learned.
- e. Fratricide is a component of force protection and is closely related to safety. Fratricide is the employment of weapons, with the intent to kill the enemy or destroy his equipment, that results in unforeseen and unintentional death, injury, or damage to friendly personnel or equipment. Fratricide is by definition an accident. Risk assessment and management is the mechanism with which incidence of fratricide can be controlled.

- f. The primary causes of fratricide are--
- (1) Direct Fire Control Plan Failures. These occur when units fail to develop defensive and, particularly, offensive fire control plans.
- (2) Land Navigation Failures. These result when units stray out of sector, report wrong locations, and become disoriented.
- (3) Combat Identification Failures. These failures include gunners or pilots being unable to distinguish thermal and optical signatures near the maximum range of their sighting systems and units in proximity mistaking each other for the enemy under limited visibility conditions.
- (4) Inadequate Control Measures. Units fail to disseminate the minimum maneuver and fire support control measures necessary to tie control measures to recognizable terrain or events.
- (5) Reporting Communication Failures. Units at all levels face problems in generating timely, accurate, and complete reports as locations and tactical situations change.
- (6) Weapons Error. Lapses in individual discipline lead to gunnery errors, accidental discharges, mistakes with explosives and hand grenades, and similar incidents.
- (7) Battlefield Hazards. Unexploded ordnance, unmarked or unrecorded minefields, family of scatterable mines (FASCAM), and booby traps litter the battlefield. Failure to mark, remove, record or anticipate these hazards increases the risk of friendly casualties.
- g. Fratricide results in unacceptable losses and increases the risk of mission failure. Fratricide undermines the unit's ability to survive and function. Units experiencing fratricide observe these consequences:
  - (1) Loss of confidence in the unit leadership.
  - (2) Increasing self-doubt among leaders.
  - (3) Hesitation to use supporting combat systems.
  - (4) Over supervision of units.
  - (5) Hesitation to conduct night operations.
  - (6) Loss of aggressiveness during fire and maneuver.

- (7) Loss of initiative.
- (8) Disrupted operations.
- (9) General degradation of cohesiveness, morale, and combat power.
- 1-9. <u>Environmental Protection</u>. Protection of natural resources has continued to become an ever increasing concern to the Army. It is the responsibility of all unit leaders to decrease, and if possible, eliminate damage to the environment when conducting training. Environmental risk management parallels safety risk management and is based on the same philosophy as safety risk management. Environmental risk management consists of the following steps:
- a. Identify Hazards. Identify potential sources for environmental degradation during analysis of mission, enemy, terrain, troops, time available, and civilian (METT-TC) factors. This requires identification of environmental hazards. An environmental hazard is a condition with the potential for polluting air, soil, or water and or destroying cultural and historical artifacts.
- b. Assess the Hazard. Analyze potential severity of environmental degradation using environmental risk assessment matrixes (Figure 1-3). Severity of environmental degradation is considered when determining the potential effect an operation will have on the environment. The <u>risk impact value</u> is defined as an indicator of the severity of environmental degradation. Quantify the risk to the environment resulting from the operation as extremely high, high, medium, or low, using the environmental risk assessment matrixes.
- c. Make Environmental Risk Decisions. Make decisions and develop measures to reduce high environmental risks.
- d. Brief Chain of Command. Brief chain of command (to include installation environmental office, if applicable) on proposed plans and pertinent high-risk environmental matrixes. Risk decisions are made at a level of command that corresponds to the degree of risk.
- e. Implement Controls. Implement environmental protection measures by integrating them into plans, orders, SOPs, training performance standards, and rehearsals.
  - f. Supervise. Supervise and enforce environmental protection standards.

	Environmental area					Ratir	ng:	
	Unit Operations	s.	Risk	Impact	+	•		
	Movement of heavy		5	4	3	2	1	0
	Movement of person		5	4	3	2	1	0
	vehicles/systems	g		-		-	-	
	Assembly area activi	ties	5	4	3	2	1	0
	Field maintenance of	equipment	5	4	3	2	1	0
	Garrison maintenand	e of equipment	5	4	3	2	1	0
•	Environmental Risk A	Assessment Worksl	heet					
				1—				
			> ∞	Movement of personnel and light systems		, g	Garrison maintenance of equipment	
			Movement of heavy vehicles/systems	vement of person and light systems	Assembly area activities	Field maintenance of equipment	ena int	D
			of F yst	per /ste	sembly ar	ten	inte	Risk rating
			sht s/s	of It s	rivit tivit	ain uib	ma uip	ra
			l Ge	ent ligh	ser	ed <u>m</u>	- ba	Zisł
			ove	l e pu	As	eld of	-irisi Of	
			ž>	a <u>%</u>		压	Gal	
ı	A1 11 41			≥				
	Air pollution							
Arc				1				
heo								
logi								
cal								
and								
hist								
oric al								
site								
S								
	Hazardous material/\	waste						
	Noise pollution							
	Threatened/endange	red species						
	Water pollution							
	Wetland protection							
	Overall rating							
	Overall Environmenta	al Risk Assessmen	t Form					
	Category	Range		nvironm	ental	Doo	cision ma	okor
	Jai <del>c</del> gul y	range		amage	Gillai	Dec	JOIUII III	AIVŒI
	Low	0-58		ittle or n	one	Δnn	ropriate	level
	Medium	59-117		linor	0110		propriate	
	High	118-149		Significar	nt		sion Cm	
	Extremely High	150-175		Severe			COM Cr	
	Risk Categories						<u> </u>	
		ure 1-3. Enviror	mental	Rick Ac	casema	ent Matr	iv	

Figure 1-3. Environmental Risk Assessment Matrix

- 1-10. <u>Evaluation</u>. The T&EOs in Chapter 5 describe standards that must be met for each task.
- a. Evaluations can be internal or external. Internal evaluations are conducted at all levels, and they must be inherent in all training. External evaluations are usually more formal and are normally conducted by a headquarters two levels above the unit being evaluated. (See Chapter 6, External Evaluation.)
- b. A critical weakness in training is the failure to evaluate each task every time it is executed. The ARTEP concept is based on simultaneous training and evaluation. Too often, leaders do not practice continuous evaluation. Often, soldiers or small units are trained to perform a task to standard; then later, when they execute that task as part of a training exercise, they execute it poorly or incorrectly and are not corrected. For this program to work, trainers and leaders must continually evaluate training as it is being executed.
- c. Leaders should emphasize direct, on-the-spot evaluations. Correcting poor performance during individual or small group training is easy to do. In higher-level exercises, it is usually not feasible to do this with outside evaluators, but the opportunity for correction should not be overlooked. Plan AARs at frequent logical intervals during the exercises (usually after the completion of a major subordinate task). This is a proven technique that allows you to correct performance shortcomings while they are still fresh in everyone's mind and prevents reinforcement of bad habits.
- d. FM 25-101 provides detailed instructions for conducting an AAR and detailed guidance on coaching and critiquing during training.
- 1-11. <u>Feedback</u>. Recommendations for improvement of this MTP are requested. Feedback will help to ensure that this MTP answers the training needs of units in the field. There is a questionnaire at the end of this MTP to make it easier to send recommendations and comments.

### **CHAPTER 2**

### **Training Matrixes**

- 2-1. General. The training Listing assists the commander in planning the training of his unit's personnel.
- 2-2. <u>Mission to Collective Tasks Listing</u>. This listing (Figure 2-2), identifies the missions and their supporting collective tasks. The tasks are listed under the appropriate BOS which are indicated by an **X** in the listing. The BOS used in this listing are defined in TRADOC Pam 11-9. A specific mission is trained by identifying collective tasks in the vertical column for the mission. Based on the proficiency of the unit, training is focused on operational weaknesses.

The mission identification table listed below (Figure 2-1) provides mission identification for the unit.



Figure 2-1. Mission Identification Table.

### MISSION: COMMAND & CONTROL

### Collective Task(s) (11-2-C302.34-0001) Establish and Operate a Single Channel Voice Radio Net with Single Channel Ground and Airborne Radio System (SINCGARS) System Implementation Program (SIP) Plan Battalion Intelligence and Electronic Warfare (IEW) Operations (34-1-0400) (34-1-0408) Manage Intelligence and Electronic Warfare Assets (34-1-0418) Perform Communications Electronics (C-E) Functions (34-3-0001)Monitor Platoon Operational Status (34-3-9018)**Execute Communications Platoon Operations** (63-1-8051.34-0001) Establish the Emergency Operations Center Operate the Emergency Operations Center (63-1-8052.34-0001) (63-1-8053.34-0001) Supervise Battalion Deployment/Redeployment Activities (63-1-8062.34-0001) Coordinate Onward Movement (12-1-C401.34-0001) Prevent Battlefield Stress (34-1-0006)Prepare the Logistic Plan (34-1-0007)Establish and Maintain Combat Service Support (CSS) Situational Awareness (34-1-0423) Establish the Administration and Logistics Center Site (34-1-0424) Conduct Administration and Logistics Center Operations (34-2-9012)Execute Headquarters & Headquarters Operations Company (HHOC) Operations (34-3-9019)Execute Communications Electronics/Intelligence Electronic Warfare (CE/IEW) Maintenance Platoon Operations (34-3-9020) **Execute Service Support Platoon Operations** (17-2-3808.34-0002) Operate the Company Command Post (17-3-0065.34-0001) Conduct Troop-Leading Procedures

(34-1-0001)	Develop the Commander's Estimate
(34-1-0002)	Develop the Battalion Communications Plan
(34-1-0003)	Establish and Maintain Situational Awareness within the MI Battalion
(34-1-0004)	Establish and Maintain MI Situational Awareness (MI Commander)
(34-1-0005)	Coordinate and Control Battalion Moves
(34-1-0010)	Participate in the Operation Order Process (S-1)
(34-1-0406)	Develop the Battalion OPORD
(34-1-0407)	Establish the Battalion Tactical Operations Center
(34-1-9011)	Supervise MI Battalion IEW Operations During Mission Execution

### MISSION: COMMUNICATE

Collective Task(s)	
(11-2-C302.34-0001)	Establish and Operate a Single Channel Voice Radio Net with Single Channel Ground and Airborne Radio System (SINCGARS) System Implementation Program (SIP)
(34-1-0408)	Manage Intelligence and Electronic Warfare Assets
(34-1-0418)	Perform Communications Electronics (C-E) Functions
(34-5-C504)	Prepare for Communications Security (COMSEC) Operations
(34-3-9018)	Execute Communications Platoon Operations
(34-4-0601)	Establish an Operational All Source Analysis System (ASAS) After a Move
(34-4-1201)	Establish the Operational Site (Trojan Spirit)
(34-4-1202)	Prepare the AN/TSQ-190 (V) for Operation (Trojan Spirit)
(34-4-1701)	Emplace the Mobile Integrated Tactical Terminal (MITT) Within the ACE
(34-5-0050)	Establish the Common Ground Station (CGS) Site
(34-5-0051)	Conduct Common Ground Station (CGS) Pre-Mission Activities
(34-5-0053)	Conduct Common Ground Station (CGS) Post-Mission Activities
(34-7-2017)	Emplace the Analysis Control Element (ACE) (DIV)
(63-2-8018.34-0001)	Prepare Vehicles and Equipment for Redeployment
(11-5-0201.34-0001)	Operate/Maintain/Troubleshoot Platform with Applique, Precision Lightweight GPS Receiver (PLGR) and SINCGARS System Improvement Program (SIP)
(11-5-0202.34-0001)	Operate/Maintain/Troubleshoot Platform with Applique, EPLRS, Precision Lightweight (GPS) Receiver (PLGR, and SINCGARS System Improvement Program (SIP)
(11-3-1102.34-0001)	Install/Operate/Maintain a Single Channel Ground and Airborne Radio System (SINCGARS) Frequency Hopping (FH) Net
(11-3-C302.34-0001)	Establish and Operate a Single Channel Voice Radio Net
(11-5-0102.34-0001)	Install/Operate/Maintain a Single Channel Voice Radio Station (FM)
(34-1-0003)	Establish and Maintain Situational Awareness within the MI Battalion
(34-1-0407)	Establish the Battalion Tactical Operations Center

### MISSION: DEPLOY/REDEPLOY

Collective Task(s)	
(34-4-0600)	Prepare the All Source Analysis System (ASAS) for Redeployment
(34-4-1200)	Prepare the AN/TSQ-190 (V) Trojan Spirit for Deployment
(34-5-0054)	Prepare the Common Ground Station (CGS) for Redeployment
(63-1-8051.34-0001)	Establish the Emergency Operations Center
(63-2-8008.34-0001)	Conduct Nontactical Road March
(63-2-8009.34-0001)	Perform Sea Port of Embarkation Activities for Deployment
(63-2-8004.34-0001)	Perform Predeployment Supply Activities
(63-2-8005.34-0001)	Perform Predeployment Maintenance Activities
(63-2-8017.34-0001)	Perform Redeployment Maintenance Activities
(63-1-8050.34-0001)	Direct Deployment Alert Activities
(63-1-8052.34-0001)	Operate the Emergency Operations Center
(63-1-8053.34-0001)	Supervise Battalion Deployment/Redeployment Activities

(62.1.9054.24.0001)	Update Movement Plan/Order
(63-1-8054.34-0001)	
(63-1-8055.34-0001)	Coordinate Soldier Readiness Program Processing Support
(63-1-8056.34-0001)	Provide Deployment Personnel and Administrative Services Support
(63-1-8057.34-0001)	Coordinate Family Assistance Support
(63-1-8058.34-0001)	Coordinate Deployment Training Support
(63-1-8059.34-0001)	Perform Deployment Intelligence Support Functions
(63-1-8060.34-0001)	Provide Deployment Logistics Support
(63-1-8061.34-0001)	Perform Deployment Advance Party Activities
(63-1-8062.34-0001)	Coordinate Onward Movement
(63-1-8063.34-0001)	Coordinate Rear Detachment Support
(63-1-8064.34-0001)	Perform Home Station Rear Detachment Activities
(63-1-8065.34-0001)	Coordinate Reconstitution for Redeployment
(63-1-8066.34-0001)	Prepare Redeployment Movement Plan/Order
(63-1-8067.34-0001)	Provide Redeployment Support
(63-1-8068.34-0001)	Perform Redeployment Advance Party Activities
(63-1-8070.34-0001)	Coordinate Home Station Activities
(63-1-8071.34-0001)	Direct Integration Activities
(63-1-8072.34-0001)	Plan Battalion Deployment in a Peacetime Environment
(63-1-8073.34-0001)	Plan Battalion Deployment Upon Receipt of a Warning Order
(63-1-8074.34-0001)	Plan Battalion Redeployment
,	·
(63-2-8001.34-0001)	Perform Deployment Alert Activities
(63-2-8002.34-0001)	Perform Personnel and Administrative Predeployment Activities
(63-2-8003.34-0001)	Perform Predeployment Training Activities
(63-2-8006.34-0001)	Prepare Vehicles and Equipment for Deployment
(63-2-8007.34-0001)	Prepare Unit for Nontactical Move
(63-2-8010.34-0001)	Perform Aerial Port of Embarkation Activities for Deployment
(63-2-8011.34-0001)	Perform Aerial Port of Debarkation Activities for Deployment
(63-2-8012.34-0001)	Perform Seaport of Debarkation Activities for Deployment
(63-2-8013.34-0001)	Prepare Equipment Reception Team for Tactical Road March
(63-2-8014.34-0001)	Perform Redeployment Personnel and Administrative Actions
(63-2-8015.34-0001)	Perform Redeployment Training Activities
(63-2-8016.34-0001)	Perform Redeployment Supply Activities
(63-2-8018.34-0001)	Prepare Vehicles and Equipment for Redeployment
(63-2-8019.34-0001)	Perform Sea Port of Embarkation Activities for Redeployment
(63-2-8020.34-0001)	Perform Aerial Port of Embarkation Activities for Redeployment
(63-2-8021.34-0001)	Perform Aerial Port of Debarkation Activities for Redeployment
(63-2-8022.34-0001)	Perform Home Station Activities
(63-2-8023.34-0001)	Perform Sea Port of Debarkation Activities for Redeployment
(63-2-8024.34-0001)	Perform Demobilization Station Activities
(63-2-8025.34-0001)	Conduct Integration Activities
(63-2-8026.34-0001)	Conduct Staging Activities
(63-2-8027.34-0001)	Plan Unit Mobilization in a Peacetime Environment
(63-2-8028.34-0001)	Plan Unit Deployment Activities Upon Receipt of a Warning Order
,	Plan Unit Redeployment
(63-2-8029.34-0001)	
(12-1-C409.34-0001)	Prepare Personnel for Deployment
(71-3-C231.34-0001)	Perform Risk Management Procedures
(34-1-2032)	Conduct Intelligence Functions for Deployment

### **MISSION: Generic Mission**

Collective Task(s)	
(34-3-0001)	Monitor Platoon Operational Status
(34-4-0600)	Prepare the All Source Analysis System (ASAS) for Redeployment
(34-4-0602)	Conduct All Source Analysis System (ASAS) Operations
(34-4-1202)	Prepare the AN/TSQ-190 (V) for Operation (Trojan Spirit)
(34-5-0050)	Establish the Common Ground Station (CGS) Site
(34-5-0051)	Conduct Common Ground Station (CGS) Pre-Mission Activities
(34-5-0052)	Conduct Common Ground Station (CGS) Mission Activities
(34-5-0053)	Conduct Common Ground Station (CGS) Post-Mission Activities
(34-5-0054)	Prepare the Common Ground Station (CGS) for Redeployment

(63-2-8008.34-0001)	Conduct Nontactical Road March
(63-2-8005.34-0001)	Perform Predeployment Maintenance Activities
(63-2-8001.34-0001)	Perform Deployment Alert Activities
(63-2-8002.34-0001)	Perform Personnel and Administrative Predeployment Activities
(63-2-8003.34-0001)	Perform Predeployment Training Activities
(63-2-8006.34-0001)	Prepare Vehicles and Equipment for Deployment
,	
(63-2-8007.34-0001)	Prepare Unit for Nontactical Move
(63-2-8012.34-0001)	Perform Seaport of Debarkation Activities for Deployment
(63-2-8013.34-0001)	Prepare Equipment Reception Team for Tactical Road March
(63-2-8014.34-0001)	Perform Redeployment Personnel and Administrative Actions
(63-2-8015.34-0001)	Perform Redeployment Training Activities
(63-2-8025.34-0001)	Conduct Integration Activities
(63-2-8026.34-0001)	Conduct Staging Activities
(07-3-C227.34-0001)	Perform a Tactical Road March
(07-3-C228.34-0001)	Occupy Assembly Area
(07-3-C229.34-0001) (07-3-C229.34-0001)	Perform Passage of Lines
•	
(03-2-C310.34-0001)	Conduct a Chemical Survey
(03-2-C312.34-0001)	Conduct Thorough Decontamination Operations
(05-3-0301.34-0001)	Construct Wire Entanglements
(05-3-C230.34-0001)	Construct a Protective Obstacle
(05-5-0302.34-0001)	Prepare Crew Served Weapons Fighting Positions
(19-3-3105.34-0001)	Process Captured Documents and Equipment
(44-3-C220.34-0001)	Use Passive Air Defense Measures
(44-3-C221.34-0001)	Take Active Combined Arms Air Defense Measures Against Hostile
(11002211010001)	Aerial Platforms
(07-2-C314.34-0001)	Establish Company Defensive Position
,	Defend Unit Position
(07-3-C212.34-0001)	
(07-3-C219.34-0001)	Establish Unit Defense
(08-2-0003.34-0001)	Treat Casualties
(08-2-C316.34-0001)	Transport Casualties
(08-2-R303.34-0001)	Conduct Battlefield Stress Reduction and Prevention Procedures
(08-2-R315.34-0001)	Perform Field Sanitation Functions
(12-3-C215.34-0001)	Combat Battlefield Stress
(12-3-C216.34-0001)	Maintain Platoon Strength
(16-1-C410.34-0001)	Conduct the Command Religious Support Program
(55-2-C325.34-0001)	Receive External Sling Load Resupply
(71-3-C231.34-0001)	Perform Risk Management Procedures
•	
(11-3-1102.34-0001)	Install/Operate/Maintain a Single Channel Ground and Airborne Radio
(44.0.0000.04.0004)	System (SINCGARS) Frequency Hopping (FH) Net
(11-3-C302.34-0001)	Establish and Operate a Single Channel Voice Radio Net
(11-5-0102.34-0001)	Install/Operate/Maintain a Single Channel Voice Radio Station (FM)
(55-2-C324.34-0001)	Conduct a Convoy
(71-3-C232.34-0001)	Maintain Operations Security
(34-1-0420)	Maintain Equipment and Maintenance Status
(34-4-0601)	Establish an Operational All Source Analysis System (ASAS) After a
,	Move
(34-4-1200)	Prepare the AN/TSQ-190 (V) Trojan Spirit for Deployment
(34-4-1201)	Establish the Operational Site (Trojan Spirit)
(34-7-2004)	Produce Intelligence Products (DIV)
•	
(34-7-2005)	Disseminate Combat Information and Intelligence (DIV)
(34-7-2006)	Develop the Collection Management Plan
(34-7-2009)	Direct Intelligence Operations (DIV)
(34-7-2012)	Supervise Intelligence Operations (DIV)
(34-7-2015)	Provide Intelligence Support to Targeting (DIV)
(07-3-C211.34-0001)	Move Tactically
(11-5-0201.34-0001)	Operate/Maintain/Troubleshoot Platform with Applique, Precision
	Lightweight GPS Receiver (PLGR) and SINCGARS System
	Improvement Program (SIP)
(11-5-0202.34-0001)	Operate/Maintain/Troubleshoot Platform with Applique, EPLRS,
	Precision Lightweight (GPS) Receiver (PLGR, and SINCGARS System
	Improvement Program (SIP)
(10-2-C320.34-0001)	Provide Company Supply Support
(10 2 0020.0 <del>1</del> -0001)	Tovido Company Cupply Cupport

(34-4-0301)	Repair IEW Equipment in a Unit/DS/GS Maintenance Facility
(34-4-0302)	Control Intelligence and Electronic Warfare Equipment Repair Process in a Unit/Direct Support/General Support Facility
(34-4-0303)	Perform Material Technical Inspection (TI) and Evacuation Operations of IEW Equipment
(34-4-0304)	Repair Intelligence and Electronic Warfare Systems/Equipment at a Forward-Deployed Location
(34-4-0305)	Conduct Intelligence and Electronic Warfare (IEW) Systems Integration Operations
(34-4-0306)	Perform Quality Assurance on IEW Systems Maintenance Operations

### MISSION: MOVE

Collective Task(s)	
(17-3-1021.34-0001)	Execute Actions on Contact
(34-4-1200)	Prepare the AN/TSQ-190 (V) Trojan Spirit for Deployment
(34-4-1702)	Displace the Mobile Integrated Tactical Terminal (MITT)
(34-7-2016)	Displace the Analysis Control Element (ACE)
(63-2-8008.34-0001)	Conduct Nontactical Road March
(63-2-8007.34-0001)	Prepare Unit for Nontactical Move
(07-3-C211.34-0001)	Move Tactically
(07-3-C227.34-0001)	Perform a Tactical Road March
(07-3-C228.34-0001)	Occupy Assembly Area
(07-3-C229.34-0001)	Perform Passage of Lines
(34-1-0005)	Coordinate and Control Battalion Moves
(55-2-C324.34-0001)	Conduct a Convoy

### MISSION: PROTECT THE FORCE

Collective Task(s)	
(17-3-1021.34-0001)	Execute Actions on Contact
(34-4-1200)	Prepare the AN/TSQ-190 (V) Trojan Spirit for Deployment
(03-2-C310.34-0001)	Conduct a Chemical Survey
(03-2-C312.34-0001)	Conduct Thorough Decontamination Operations
(03-3-C201.34-0001)	Prepare for Operations Under Nuclear, Biological, and Chemical
	Conditions
(03-3-C202.34-0001)	Prepare for a Chemical Attack
(03-3-C203.34-0001)	Respond to a Chemical Attack
(03-3-C205.34-0001)	Prepare for a Friendly Nuclear Strike
(03-3-C206.34-0001)	Prepare for Nuclear Attack
(03-3-C208.34-0001)	Cross a Radiologically Contaminated Area
(03-3-C209.34-0001)	React to Smoke Operations
(03-3-C222.34-0001)	Respond to the Residual Effects of a Nuclear Attack
(03-3-C223.34-0001)	Respond to the Initial Effects of a Nuclear Attack
(03-3-C224.34-0001)	Conduct Operational Decontamination
(03-3-C225.34-0001)	Conduct Chemical Reconnaissance
(03-3-C226.34-0001)	Cross a Chemically Contaminated Area
(05-2-C301.34-0001)	Camouflage Vehicles and Equipment
(05-3-0210.34-0001)	Disable Critical Equipment/Material
(05-3-0301.34-0001)	Construct Wire Entanglements
(05-3-C230.34-0001)	Construct a Protective Obstacle
(05-5-0302.34-0001)	Prepare Crew Served Weapons Fighting Positions
(19-3-3105.34-0001)	Process Captured Documents and Equipment
(19-3-3106.34-0001)	Handle Enemy Prisoners of War
(44-3-C220.34-0001)	Use Passive Air Defense Measures
(44-3-C221.34-0001)	Take Active Combined Arms Air Defense Measures Against Hostile
	Aerial Platforms
(07-2-C314.34-0001)	Establish Company Defensive Position

(07-3-C212.34-0001)	Defend Unit Position
(07-3-C219.34-0001)	Establish Unit Defense
(08-2-0003.34-0001)	Treat Casualties
(08-2-C316.34-0001)	Transport Casualties
(08-2-R303.34-0001)	Conduct Battlefield Stress Reduction and Prevention Procedures
(08-2-R315.34-0001)	Perform Field Sanitation Functions
(12-1-C401.34-0001)	Prevent Battlefield Stress
(12-3-C215.34-0001)	Combat Battlefield Stress
(71-3-C231.34-0001)	Perform Risk Management Procedures
(55-2-C324.34-0001)	Conduct a Convoy
(71-3-C232.34-0001)	Maintain Operations Security

### MISSION: PROVIDE INTELLIGENCE SUPPORT

Collective Task(s)	
(34-1-0400)	Plan Battalion Intelligence and Electronic Warfare (IEW) Operations
(34-1-0408)	Manage Intelligence and Electronic Warfare Assets
(34-4-0602)	Conduct All Source Analysis System (ASAS) Operations
(34-4-1700)	Conduct Mobile Integrated Tactical Terminal (MITT) Operations Within the ACE
(34-4-1701)	Emplace the Mobile Integrated Tactical Terminal (MITT) Within the ACE
(34-4-1702)	Displace the Mobile Integrated Tactical Terminal (MITT)
(34-5-0050)	Establish the Common Ground Station (CGS) Site
(34-5-0051)	Conduct Common Ground Station (CGS) Pre-Mission Activities
(34-5-0052)	Conduct Common Ground Station (CGS) Mission Activities
(34-5-0053)	Conduct Common Ground Station (CGS) Post-Mission Activities
(34-5-0054)	Prepare the Common Ground Station (CGS) for Redeployment
(34-7-2003)	Conduct Intelligence Preparation of the Battlefield (IPB) (DIV)
(34-7-2004)	Produce Intelligence Products (DIV)
(34-7-2005)	Disseminate Combat Information and Intelligence (DIV)
(34-7-2006)	Develop the Collection Management Plan
(34-7-2009)	Direct Intelligence Operations (DIV)
(34-7-2010)	Maintain the Current Enemy Situation (DIV)
(34-7-2012)	Supervise Intelligence Operations (DIV)
(34-7-2013)	Process Specific Information Requirements (SIR) Data (DIV)
(34-7-2014)	Conduct Command and Control Warfare (C2W)
(34-7-2015)	Provide Intelligence Support to Targeting (DIV)
(19-3-3105.34-0001)	Process Captured Documents and Equipment
(34-1-0003)	Establish and Maintain Situational Awareness within the MI Battalion
(34-1-2032)	Conduct Intelligence Functions for Deployment
(34-1-9011)	Supervise MI Battalion IEW Operations During Mission Execution
(34-7-2032)	Conduct Intelligence Functions for Deployment (DIV)

### MISSION: PROVIDE SECURITY

Collective Task(s)	
(34-1-0405)	Employ Security Measures
(34-5-C501)	Implement Information Security Procedures
(34-5-C502)	Perform Personnel Security Functions
(34-5-C503)	Prepare for Electronic Security (ELSEC) Operations
(34-5-C505)	Implement Information Systems Security Procedures
(05-3-0301.34-0001)	Construct Wire Entanglements
(05-3-C230.34-0001)	Construct a Protective Obstacle
(05-5-0302.34-0001)	Prepare Crew Served Weapons Fighting Positions
(71-3-C232.34-0001)	Maintain Operations Security

### MISSION: SUSTAIN/MAINTAIN/RESUPPLY

Collective Task(s)	
(17-2-2000.34-0001)	Conduct Assembly Area Activities
(34-1-0420)	Maintain Equipment and Maintenance Status
(34-1-0421)	Procure and Dispatch all Classes of Supplies
(34-3-0001)	Monitor Platoon Operational Status
(63-2-8004.34-0001)	Perform Predeployment Supply Activities
(63-2-8005.34-0001)	Perform Predeployment Maintenance Activities
(63-2-8017.34-0001)	Perform Redeployment Maintenance Activities
(63-2-8006.34-0001)	Prepare Vehicles and Equipment for Deployment
(63-2-8007.34-0001)	Prepare Unit for Nontactical Move
(63-2-8010.34-0001)	Perform Aerial Port of Embarkation Activities for Deployment
(63-2-8016.34-0001)	Perform Redeployment Supply Activities
(63-2-8018.34-0001)	Prepare Vehicles and Equipment for Redeployment
(07-3-C212.34-0001)	Defend Unit Position
(08-2-R315.34-0001)	Perform Field Sanitation Functions
(10-2-C317.34-0001)	Provide Food Service Support
(10-2-C318.34-0001)	Perform Unit Graves Registration (GRREG) Operations
(10-2-C319.34-0001)	Receive Airdrop Resupply
(10-2-C320.34-0001)	Provide Company Supply Support
(12-1-C402.34-0001)	Provide Morale, Welfare, and Recreation (MWR) Support
(12-1-C403.34-0001)	Report Casualties
(12-1-C404.34-0001)	Perform Strength Accounting
(12-1-C405.34-0001)	Process Replacements
(12-1-C406.34-0001)	Perform Administrative Functions
(12-1-C409.34-0001)	Prepare Personnel for Deployment
(12-2-C321.34-0001)	Maintain Company Strength
(12-2-C338.34-0001)	Maintain Troop Morale and Combat Capability
(12-3-C216.34-0001)	Maintain Platoon Strength
(16-1-C410.34-0001)	Conduct the Command Religious Support Program
(17-3-1030.34-0001)	Rearm/Resupply
(34-1-0007)	Establish and Maintain Combat Service Support (CSS) Situational
,	Awareness
(34-1-0008)	Supervise Sustainment Operations
(34-1-0009)	Manage and Coordinate Battalion Supply Operations
(34-1-0424)	Conduct Administration and Logistics Center Operations
(34-2-9012)	Execute Headquarters & Headquarters Operations Company (HHOC)
,	Operations
(34-3-9019)	Execute Communications Electronics/Intelligence Electronic Warfare
,	(CE/IEW) Maintenance Platoon Operations
(34-3-9020)	Execute Service Support Platoon Operations
(34-4-0301)	Repair IEW Equipment in a Unit/DS/GS Maintenance Facility
(34-4-0302)	Control Intelligence and Electronic Warfare Equipment Repair Process
	in a Unit/Direct Support/General Support Facility
(34-4-0303)	Perform Material Technical Inspection (TI) and Evacuation Operations
	of IEW Equipment
(34-4-0304)	Repair Intelligence and Electronic Warfare Systems/Equipment at a
,	Forward-Deployed Location
(34-4-0305)	Conduct Intelligence and Electronic Warfare (IEW) Systems Integration
,	Operations
(34-4-0306)	Perform Quality Assurance on IEW Systems Maintenance Operations
(43-2-C322.34-0001)	Perform Unit Level Maintenance
(43-2-C323.34-0001)	Manage Unit Maintenance Operations
(55-2-C325.34-0001)	Receive External Sling Load Resupply
(55-2-C324.34-0001)	Conduct a Convoy
•	•

Figure 2-2. Collective Task to Missions.

2-3. <u>Supporting References to Collective Tasks Listing</u>. This listing (Figure 2-3), identifies references that provide additional information on each of the Collective Tasks.

<b>BOS: Deve</b>	elop Intelligence
------------------	-------------------

Collective Task: 34-1-0400 Plan Battalion Intelligence and Electronic Warfare (IEW) Operations

Reference(s)

FM 100-5 OPERATIONS

FM 34-10 Division Intelligence and Electronic Warfare Operations

FM 34-25 CORPS INTELLIGENCE AND ELECTRONIC WARFARE OPERATIONS

Collective Task: 34-1-0405 Employ Security Measures

Reference(s)

AR 380-5 DEPARTMENT OF THE ARMY INFORMATION SECURITY PROGRAM

FM 34-10 Division Intelligence and Electronic Warfare Operations

FM 34-8 COMBAT COMMANDER'S HANDBOOK ON INTELLIGENCE

FM 34-80 BRIGADE AND BATTALION INTELLIGENCE AND ELECTRONIC WARFARE

**OPERATIONS** 

Collective Task: 34-1-0408 Manage Intelligence and Electronic Warfare Assets

Reference(s)

FM 101-5 STAFF ORGANIZATION AND OPERATIONS

FM 34-10 Division Intelligence and Electronic Warfare Operations

FM 34-25 CORPS INTELLIGENCE AND ELECTRONIC WARFARE OPERATIONS

Collective Task: 34-1-0418 Perform Communications Electronics (C-E) Functions

Reference(s)

FM 101-5 STAFF ORGANIZATION AND OPERATIONS

FM 34-10 Division Intelligence and Electronic Warfare Operations

Collective Task: 34-1-0420 Maintain Equipment and Maintenance Status

Reference(s)

FM 100-10 COMBAT SERVICE SUPPORT

FM 101-5 STAFF ORGANIZATION AND OPERATIONS

FM 34-10 Division Intelligence and Electronic Warfare Operations

FM 34-25 CORPS INTELLIGENCE AND ELECTRONIC WARFARE OPERATIONS

Collective Task: 34-1-0421 Procure and Dispatch all Classes of Supplies

Reference(s)

FM 100-10 COMBAT SERVICE SUPPORT

FM 101-5 STAFF ORGANIZATION AND OPERATIONS

FM 34-10 Division Intelligence and Electronic Warfare Operations

FM 34-25 CORPS INTELLIGENCE AND ELECTRONIC WARFARE OPERATIONS

Collective Task: 34-5-C501 Implement Information Security Procedures

Reference(s)

AR 380-10 TECHNOLOGY TRANSFER, DISCLOSURE OF INFORMATION AND

CONTACTS WITH FOREIGN REPRESENATIVES

AR 380-15 SAFEGUARDING CLASSIFIED NATO INFORMATION

AR 380-150 ACCESS TO AND DISSEMINATION OF RESTRICTED DATA

AR 380-19 INFORMATION SYSTEMS SECURITY

AR 380-49 INDUSTRIAL SECURITY PROGRAM

AR 380-5 DEPARTMENT OF THE ARMY INFORMATION SECURITY PROGRAM

AR 380-67 PERSONNEL SECURITY PROGRAM

Collective Task: 34-5-C502 Perform Personnel Security Functions

Reference(s)

AR 380-67 PERSONNEL SECURITY PROGRAM

Collective Task: 34-5-C503 Prepare for Electronic Security (ELSEC) Operations

Reference(s)

AR 380-19 INFORMATION SYSTEMS SECURITY

FM 34-64 ELECTRONIC SECURITY (ELSEC) TECHNIQUES

Collective Task: 34-5-C504 Prepare for Communications Security (COMSEC) Operations

Reference(s)

AR 380-19 INFORMATION SYSTEMS SECURITY

AR 380-40 POLICY FOR SAFEGUARDING AND CONTROLLING COMSEC

INFORMATION

AR 380-5 DEPARTMENT OF THE ARMY INFORMATION SECURITY PROGRAM

FM 34-60 COUNTERINTELLIGENCE

Collective Task: 34-5-C505 Implement Information Systems Security Procedures

Reference(s)

AR 380-19 INFORMATION SYSTEMS SECURITY

AR 380-19-1 CONTROL OF COMPROMISING EMANATIONS (U)

Collective Task: 34-3-0001 Monitor Platoon Operational Status

Reference(s)

FM 34-80 BRIGADE AND BATTALION INTELLIGENCE AND ELECTRONIC WARFARE

**OPERATIONS** 

Collective Task: 34-3-9018 Execute Communications Platoon Operations

Reference(s)

FM 11-41 SIGNAL SUPPORT: ECHELON CORPS AND BELOW (ECB)

FM 11-490-2 ARMY COMMUNICATIONS FACILITIES: TELECOMMUNICATIONS CENTER

**OPERATING PROCEDURES** 

FM 11-50 COMBAT COMMUNICATIONS WITHIN THE DIVISION (HEAVY AND LIGHT)

Collective Task: 34-4-0600 Prepare the All Source Analysis System (ASAS) for Redeployment

Reference(s)

FM 21-26 MAP READING AND LAND NAVIGATION

FM 34-1 INTELLIGENCE AND ELECTRONIC WARFARE OPERATIONS

FM 34-10 Division Intelligence and Electronic Warfare Operations

FM 34-2 COLLECTION MANAGEMENT AND SYNCHRONIZATION PLANNING

FM 34-25 CORPS INTELLIGENCE AND ELECTRONIC WARFARE OPERATIONS

FM 34-3 Intelligence Analysis and Synthesis

FM 34-35 ARMORED CAVALRY REGIMENT AND SEPERATE BRIGADE INTELLIGENCE

AND ELECTRONIC WARFARE OPERATIONS

FM 34-8 COMBAT COMMANDER'S HANDBOOK ON INTELLIGENCE

FM 34-80 BRIGADE AND BATTALION INTELLIGENCE AND ELECTRONIC WARFARE

**OPERATIONS** 

Collective Task: 34-4-0601 Establish an Operational All Source Analysis System (ASAS) After a Move

Reference(s)

FM 21-26 MAP READING AND LAND NAVIGATION

FM 34-1 INTELLIGENCE AND ELECTRONIC WARFARE OPERATIONS

FM 34-10 Division Intelligence and Electronic Warfare Operations

FM 34-25 CORPS INTELLIGENCE AND ELECTRONIC WARFARE OPERATIONS

FM 34-35 ARMORED CAVALRY REGIMENT AND SEPERATE BRIGADE INTELLIGENCE

AND ELECTRONIC WARFARE OPERATIONS

FM 34-40-3 TACTICAL SIGNALS INTELLIGENCE (SIGINT) ANALYSIS OPERATIONS

FM 34-8 COMBAT COMMANDER'S HANDBOOK ON INTELLIGENCE

FM 34-80 BRIGADE AND BATTALION INTELLIGENCE AND ELECTRONIC WARFARE

**OPERATIONS** 

Collective Task: 34-4-0602 Conduct All Source Analysis System (ASAS) Operations

Reference(s)

FM 100-5 OPERATIONS

FM 19-30 PHYSICAL SECURITY

FM 21-26 MAP READING AND LAND NAVIGATION

FM 34-1 INTELLIGENCE AND ELECTRONIC WARFARE OPERATIONS

FM 34-10 Division Intelligence and Electronic Warfare Operations

FM 34-130 INTELLIGENCE PREPARATION OF THE BATTLEFIELD

FM 34-2 COLLECTION MANAGEMENT AND SYNCHRONIZATION PLANNING

FM 34-25 CORPS INTELLIGENCE AND ELECTRONIC WARFARE OPERATIONS

FM 34-3 Intelligence Analysis and Synthesis

FM 34-35 ARMORED CAVALRY REGIMENT AND SEPERATE BRIGADE INTELLIGENCE

AND ELECTRONIC WARFARE OPERATIONS

FM 34-40-3 TACTICAL SIGNALS INTELLIGENCE (SIGINT) ANALYSIS OPERATIONS

FM 34-54 BATTLEFIELD TECHNICAL INTELLIGENCE

FM 34-8 COMBAT COMMANDER'S HANDBOOK ON INTELLIGENCE

FM 34-80 BRIGADE AND BATTALION INTELLIGENCE AND ELECTRONIC WARFARE

**OPERATIONS** 

Collective Task: 34-4-1200 Prepare the AN/TSQ-190 (V) Trojan Spirit for Deployment

Reference(s)

FM 34-1 INTELLIGENCE AND ELECTRONIC WARFARE OPERATIONS

FM 34-10 Division Intelligence and Electronic Warfare Operations

Collective Task: 34-4-1201 Establish the Operational Site (Trojan Spirit)

Reference(s)

FM 34-1 INTELLIGENCE AND ELECTRONIC WARFARE OPERATIONS

FM 34-10 Division Intelligence and Electronic Warfare Operations

Collective Task: 34-4-1202 Prepare the AN/TSQ-190 (V) for Operation (Trojan Spirit)

Reference(s)

FM 34-1 INTELLIGENCE AND ELECTRONIC WARFARE OPERATIONS

FM 34-10 Division Intelligence and Electronic Warfare Operations

Conduct Mobile Integrated Tactical Terminal (MITT) Operations Within the ACE

Reference(s)

FM 34-10 Division Intelligence and Electronic Warfare Operations

Collective Task: 34-4-1701 Emplace the Mobile Integrated Tactical Terminal (MITT) Within the ACE Reference(s) FM 34-10 Division Intelligence and Electronic Warfare Operations Collective Task: 34-4-1702 Displace the Mobile Integrated Tactical Terminal (MITT) Reference(s) FM 34-10 Division Intelligence and Electronic Warfare Operations Collective Task: 34-5-0050 Establish the Common Ground Station (CGS) Site Reference(s) FM 34-10 Division Intelligence and Electronic Warfare Operations FM 34-10-2 INTELLIGENCE AND ELECTRONIC WARFARE (IEW) EQUIPMENT **HANDBOOK** CORPS INTELLIGENCE AND ELECTRONIC WARFARE OPERATIONS FM 34-25 FM 34-25-1 JOINT SURVEILLANCE TARGET ATTACK RADAR SYSTEM (JOINT STARS) FM 34-25-1A JOINT SURVEILLANCE TARGET ATTACK RADAR SYSTEM (JOINT STARS) FM 34-40-3 TACTICAL SIGNALS INTELLIGENCE (SIGINT) ANALYSIS OPERATIONS **DIRECTION FINDING OPERATIONS** FM 34-40-9 FM 34-80 BRIGADE AND BATTALION INTELLIGENCE AND ELECTRONIC WARFARE **OPERATIONS** Collective Task: 34-5-0051 Conduct Common Ground Station (CGS) Pre-Mission Activities Reference(s) FM 34-10 Division Intelligence and Electronic Warfare Operations INTELLIGENCE AND ELECTRONIC WARFARE (IEW) EQUIPMENT FM 34-10-2 **HANDBOOK** FM 34-25-1 JOINT SURVEILLANCE TARGET ATTACK RADAR SYSTEM (JOINT STARS) FM 34-25-1A JOINT SURVEILLANCE TARGET ATTACK RADAR SYSTEM (JOINT STARS) FM 34-40-3 TACTICAL SIGNALS INTELLIGENCE (SIGINT) ANALYSIS OPERATIONS FM 34-8 COMBAT COMMANDER'S HANDBOOK ON INTELLIGENCE BRIGADE AND BATTALION INTELLIGENCE AND ELECTRONIC WARFARE FM 34-80 **OPERATIONS** Collective Task: 34-5-0052 Conduct Common Ground Station (CGS) Mission Activities Reference(s) FM 34-10 Division Intelligence and Electronic Warfare Operations

INTELLIGENCE AND ELECTRONIC WARFARE (IEW) EQUIPMENT

JOINT SURVEILLANCE TARGET ATTACK RADAR SYSTEM (JOINT STARS)

FM 34-10-2

FM 34-25-1

HANDBOOK

FM 34-25-1A JOINT SURVEILLANCE TARGET ATTACK RADAR SYSTEM (JOINT STARS) FM 34-40-3 TACTICAL SIGNALS INTELLIGENCE (SIGINT) ANALYSIS OPERATIONS FM 34-8 COMBAT COMMANDER'S HANDBOOK ON INTELLIGENCE FM 34-80 BRIGADE AND BATTALION INTELLIGENCE AND ELECTRONIC WARFARE **OPERATIONS** Collective Task: 34-5-0053 Conduct Common Ground Station (CGS) Post-Mission Activities Reference(s) FM 34-10 Division Intelligence and Electronic Warfare Operations FM 34-10-2 INTELLIGENCE AND ELECTRONIC WARFARE (IEW) EQUIPMENT HANDBOOK JOINT SURVEILLANCE TARGET ATTACK RADAR SYSTEM (JOINT STARS) FM 34-25-1 JOINT SURVEILLANCE TARGET ATTACK RADAR SYSTEM (JOINT STARS) FM 34-25-1A Collective Task: 34-5-0054 Prepare the Common Ground Station (CGS) for Redeployment Reference(s) FM 34-10 Division Intelligence and Electronic Warfare Operations FM 34-10-2 INTELLIGENCE AND ELECTRONIC WARFARE (IEW) EQUIPMENT **HANDBOOK** FM 34-25-1 JOINT SURVEILLANCE TARGET ATTACK RADAR SYSTEM (JOINT STARS) FM 34-25-1A JOINT SURVEILLANCE TARGET ATTACK RADAR SYSTEM (JOINT STARS) FM 34-80 BRIGADE AND BATTALION INTELLIGENCE AND ELECTRONIC WARFARE **OPERATIONS** Collective Task: 34-7-2003 Conduct Intelligence Preparation of the Battlefield (IPB) (DIV) Reference(s) FM 100-5 **OPERATIONS** FM 101-5 STAFF ORGANIZATION AND OPERATIONS FM 34-1 INTELLIGENCE AND ELECTRONIC WARFARE OPERATIONS FM 34-10 Division Intelligence and Electronic Warfare Operations FM 34-130 INTELLIGENCE PREPARATION OF THE BATTLEFIELD FM 34-3 Intelligence Analysis and Synthesis Collective Task: 34-7-2004 Produce Intelligence Products (DIV) Reference(s) FM 101-5 STAFF ORGANIZATION AND OPERATIONS

INTELLIGENCE AND ELECTRONIC WARFARE OPERATIONS

FM 34-1

FM 34-10 Division Intelligence and Electronic Warfare Operations

FM 34-130 INTELLIGENCE PREPARATION OF THE BATTLEFIELD

FM 34-2 COLLECTION MANAGEMENT AND SYNCHRONIZATION PLANNING

FM 34-3 Intelligence Analysis and Synthesis

FM 34-8 COMBAT COMMANDER'S HANDBOOK ON INTELLIGENCE

Collective Task: 34-7-2005 Disseminate Combat Information and Intelligence (DIV)

Reference(s)

FM 101-5 STAFF ORGANIZATION AND OPERATIONS

FM 34-1 INTELLIGENCE AND ELECTRONIC WARFARE OPERATIONS

FM 34-10 Division Intelligence and Electronic Warfare Operations

FM 34-130 INTELLIGENCE PREPARATION OF THE BATTLEFIELD

FM 34-3 Intelligence Analysis and Synthesis

**Collective Task:** 34-7-2006 Develop the Collection Management Plan

Reference(s)

FM 101-5 STAFF ORGANIZATION AND OPERATIONS

FM 34-1 INTELLIGENCE AND ELECTRONIC WARFARE OPERATIONS

FM 34-10 Division Intelligence and Electronic Warfare Operations

FM 34-2 COLLECTION MANAGEMENT AND SYNCHRONIZATION PLANNING

FM 34-3 Intelligence Analysis and Synthesis

Collective Task: 34-7-2009 Direct Intelligence Operations (DIV)

Reference(s)

FM 100-5 OPERATIONS

FM 101-5 STAFF ORGANIZATION AND OPERATIONS

FM 34-1 INTELLIGENCE AND ELECTRONIC WARFARE OPERATIONS

FM 34-10 Division Intelligence and Electronic Warfare Operations

FM 34-2 COLLECTION MANAGEMENT AND SYNCHRONIZATION PLANNING

FM 34-3 Intelligence Analysis and Synthesis

Collective Task: 34-7-2010 Maintain the Current Enemy Situation (DIV)

Reference(s)

FM 100-5 OPERATIONS

FM 101-5 STAFF ORGANIZATION AND OPERATIONS

FM 34-1 INTELLIGENCE AND ELECTRONIC WARFARE OPERATIONS

FM 34-10 Division Intelligence and Electronic Warfare Operations

FM 34-130 INTELLIGENCE PREPARATION OF THE BATTLEFIELD

FM 34-2 COLLECTION MANAGEMENT AND SYNCHRONIZATION PLANNING

FM 34-3 Intelligence Analysis and Synthesis

Collective Task: 34-7-2012 Supervise Intelligence Operations (DIV)

Reference(s)

BBS BATTALION/BRIGADE BATTLE SIMULATION

FM 100-5 OPERATIONS

FM 101-5 STAFF ORGANIZATION AND OPERATIONS

FM 34-1 INTELLIGENCE AND ELECTRONIC WARFARE OPERATIONS

FM 34-10 Division Intelligence and Electronic Warfare Operations

FM 34-130 INTELLIGENCE PREPARATION OF THE BATTLEFIELD

FM 34-2 COLLECTION MANAGEMENT AND SYNCHRONIZATION PLANNING

FM 34-3 Intelligence Analysis and Synthesis

Collective Task: 34-7-2013 Process Specific Information Requirements (SIR) Data (DIV)

Reference(s)

FM 34-1 INTELLIGENCE AND ELECTRONIC WARFARE OPERATIONS

FM 34-10 Division Intelligence and Electronic Warfare Operations

FM 34-3 Intelligence Analysis and Synthesis

Collective Task: 34-7-2014 Conduct Command and Control Warfare (C2W)

Reference(s)

FM 100-5 OPERATIONS

FM 101-5 STAFF ORGANIZATION AND OPERATIONS

FM 34-1 INTELLIGENCE AND ELECTRONIC WARFARE OPERATIONS

FM 34-10 Division Intelligence and Electronic Warfare Operations

Collective Task: 34-7-2015 Provide Intelligence Support to Targeting (DIV)

Reference(s)

FM 100-5 OPERATIONS

FM 101-5 STAFF ORGANIZATION AND OPERATIONS

FM 34-1 INTELLIGENCE AND ELECTRONIC WARFARE OPERATIONS

FM 34-10 Division Intelligence and Electronic Warfare Operations

**Collective Task:** 34-7-2016 Displace the Analysis Control Element (ACE)

Reference(s)

FM 100-5 OPERATIONS

FM 21-26 MAP READING AND LAND NAVIGATION

FM 34-1 INTELLIGENCE AND ELECTRONIC WARFARE OPERATIONS

FM 34-10 Division Intelligence and Electronic Warfare Operations

Collective Task: 34-7-2017 Emplace the Analysis Control Element (ACE) (DIV)

Reference(s)

FM 100-5 OPERATIONS

FM 101-5 STAFF ORGANIZATION AND OPERATIONS

FM 34-1 INTELLIGENCE AND ELECTRONIC WARFARE OPERATIONS

FM 34-10 Division Intelligence and Electronic Warfare Operations

**BOS: Deploy/Conduct Maneuver** 

Collective Task: 17-3-1021.34-0001 Execute Actions on Contact

Reference(s)

FM 17-95 CAVALRY OPERATIONS

Collective Task: 63-1-8051.34-0001 Establish the Emergency Operations Center

Reference(s)

FM 63-2-2 COMBAT SERVICE SUPPORT OPERATIONS

FM 63-4 COMBAT SERVICE SUPPORT OPERATION - THEATER ARMY AREA

COMMAND

FM 63-6 COMBAT SERVICE SUPPORT IN LOW-INTENSITY CONFLICT

Collective Task: 63-2-8008.34-0001 Conduct Nontactical Road March

Reference(s)

FM 55-10 MOVEMENT CONTROL

FM 55-30 ARMY MOTOR TRANSPORT UNITS AND OPERATIONS

HANDBOOK REF 97-1 UNIT MOVEMENT OFFICER HANDBOOK

Collective Task: 63-2-8009.34-0001 Perform Sea Port of Embarkation Activities for Deployment

Reference(s)

FM 100-17 MOBILIZATION, DEPLOYMENT, REDEPLOYMENT, DEMOBILIZATION

FM 55-50 ARMY WATER TRANSPORT OPERATIONS

HANDBOOK REF 97-1 UNIT MOVEMENT OFFICER HANDBOOK

Collective Task: 63-2-8004.34-0001 Perform Predeployment Supply Activities

Reference(s)

FM 100-17 MOBILIZATION, DEPLOYMENT, REDEPLOYMENT, DEMOBILIZATION

Collective Task: 63-2-8005.34-0001 Perform Predeployment Maintenance Activities

Reference(s)

FM 100-17 MOBILIZATION, DEPLOYMENT, REDEPLOYMENT, DEMOBILIZATION

Collective Task: 63-2-8017.34-0001 Perform Redeployment Maintenance Activities

Reference(s)

FM 100-17 MOBILIZATION, DEPLOYMENT, REDEPLOYMENT, DEMOBILIZATION

HANDBOOK REF 97-1 UNIT MOVEMENT OFFICER HANDBOOK

Collective Task: 63-1-8050.34-0001 Direct Deployment Alert Activities

Reference(s)

AR 220-10 PREPARATION FOR OVERSEAS MOVEMENT OF UNITS (POM)

Collective Task: 63-1-8052.34-0001 Operate the Emergency Operations Center

Reference(s)

FM 63-2-2 COMBAT SERVICE SUPPORT OPERATIONS

FM 63-4 COMBAT SERVICE SUPPORT OPERATION - THEATER ARMY AREA

COMMAND

FM 63-6 COMBAT SERVICE SUPPORT IN LOW-INTENSITY CONFLICT

Collective Task: 63-1-8053.34-0001 Supervise Battalion Deployment/Redeployment Activities

Reference(s)

FM 100-17 MOBILIZATION, DEPLOYMENT, REDEPLOYMENT, DEMOBILIZATION

HANDBOOK REF 97-1 UNIT MOVEMENT OFFICER HANDBOOK

Collective Task: 63-1-8054.34-0001 Update Movement Plan/Order

Reference(s)

FM 100-17 MOBILIZATION, DEPLOYMENT, REDEPLOYMENT, DEMOBILIZATION

Collective Task: 63-1-8055.34-0001 Coordinate Soldier Readiness Program Processing Support

Reference(s)

FM 100-17 MOBILIZATION, DEPLOYMENT, REDEPLOYMENT, DEMOBILIZATION

Collective Task: 63-1-8056.34-0001 Provide Deployment Personnel and Administrative Services Support

Reference(s)

FM 100-17 MOBILIZATION, DEPLOYMENT, REDEPLOYMENT, DEMOBILIZATION

Collective Task: 63-1-8057.34-0001 Coordinate Family Assistance Support

Reference(s)

FM 100-19 DOMESTIC SUPPORT OPERATIONS

FM 100-23 PEACE OPERATIONS

Collective Task: 63-1-8058.34-0001 Coordinate Deployment Training Support

Reference(s)

FM 100-17 MOBILIZATION, DEPLOYMENT, REDEPLOYMENT, DEMOBILIZATION

Collective Task: 63-1-8059.34-0001 Perform Deployment Intelligence Support Functions

Reference(s)

FM 34-1 INTELLIGENCE AND ELECTRONIC WARFARE OPERATIONS

FM 34-130 INTELLIGENCE PREPARATION OF THE BATTLEFIELD

FM 34-2 COLLECTION MANAGEMENT AND SYNCHRONIZATION PLANNING

Collective Task: 63-1-8060.34-0001 Provide Deployment Logistics Support

Reference(s)

FM 10-1 QUARTERMASTER PRINCIPLES

FM 10-27 GENERAL SUPPLY IN THEATERS OF OPERATIONS

FM 10-27-4 ORGANIZATIONAL SUPPLY FOR UNIT LEADERS

FM 55-1 TRANSPORTATION OPERATIONS

FM 55-12 MOVEMENT OF UNIT IN AIR FORCE AIRCRAFT

FM 55-15 TRANSPORTATION REFERENCE DATA

FM 55-312 MILITARY CONVOY OPERATIONS IN THE CONTINENTAL UNITED STATES

FM 55-60 ARMY TERMINAL OPERATIONS

FM 55-9 UNIT AIR MOVEMENT PLANNING

FM 63-2-2 COMBAT SERVICE SUPPORT OPERATIONS

FM 63-4 COMBAT SERVICE SUPPORT OPERATION - THEATER ARMY AREA

**COMMAND** 

Collective Task: 63-1-8061.34-0001 Perform Deployment Advance Party Activities

Reference(s)

FM 55-10 MOVEMENT CONTROL

FM 55-15 TRANSPORTATION REFERENCE DATA

FM 55-60 ARMY TERMINAL OPERATIONS

FM 55-9 UNIT AIR MOVEMENT PLANNING

HANDBOOK REF 97-1 UNIT MOVEMENT OFFICER HANDBOOK

Collective Task: 63-1-8062.34-0001 Coordinate Onward Movement

Reference(s)

FM 55-1 TRANSPORTATION OPERATIONS

FM 55-10 MOVEMENT CONTROL

FM 55-12 MOVEMENT OF UNIT IN AIR FORCE AIRCRAFT

FM 55-15 TRANSPORTATION REFERENCE DATA

FM 55-60 ARMY TERMINAL OPERATIONS

FM 55-9 UNIT AIR MOVEMENT PLANNING

Collective Task: 63-1-8063.34-0001 Coordinate Rear Detachment Support

Reference(s)

FM 100-17 MOBILIZATION, DEPLOYMENT, REDEPLOYMENT, DEMOBILIZATION

FM 100-19 DOMESTIC SUPPORT OPERATIONS

**Collective Task:** 63-1-8064.34-0001 Perform Home Station Rear Detachment Activities

Reference(s)

FM 100-17 MOBILIZATION, DEPLOYMENT, REDEPLOYMENT, DEMOBILIZATION

Collective Task: 63-1-8065.34-0001 Coordinate Reconstitution for Redeployment

Reference(s)

FM 100-9 RECONSTITUTION

Collective Task: 63-1-8066.34-0001 Prepare Redeployment Movement Plan/Order

Reference(s)

FM 100-17 MOBILIZATION, DEPLOYMENT, REDEPLOYMENT, DEMOBILIZATION

HANDBOOK REF 97-1 UNIT MOVEMENT OFFICER HANDBOOK

Collective Task: 63-1-8067.34-0001 Provide Redeployment Support

Reference(s)

FM 100-17 MOBILIZATION, DEPLOYMENT, REDEPLOYMENT, DEMOBILIZATION

Collective Task: 63-1-8068.34-0001 Perform Redeployment Advance Party Activities

Reference(s)

FM 100-16 ARMY OPERATIONAL SUPPORT

FM 100-17 MOBILIZATION, DEPLOYMENT, REDEPLOYMENT, DEMOBILIZATION

FM 100-17-3 RECEPTION, STAGING, ONWARD MOVEMENT, AND INTEGRATION

FM 55-10 MOVEMENT CONTROL

FM 55-60 ARMY TERMINAL OPERATIONS

FM 55-9 UNIT AIR MOVEMENT PLANNING

HANDBOOK REF 97-1 UNIT MOVEMENT OFFICER HANDBOOK

**Collective Task:** 63-1-8070.34-0001 Coordinate Home Station Activities

Reference(s)

FM 100-17 MOBILIZATION, DEPLOYMENT, REDEPLOYMENT, DEMOBILIZATION

FM 55-60 ARMY TERMINAL OPERATIONS

Collective Task: 63-1-8071.34-0001 Direct Integration Activities

Reference(s)

FM 100-17-3 RECEPTION, STAGING, ONWARD MOVEMENT, AND INTEGRATION

Collective Task: 63-1-8072.34-0001 Plan Battalion Deployment in a Peacetime Environment

Reference(s)

FM 100-17 MOBILIZATION, DEPLOYMENT, REDEPLOYMENT, DEMOBILIZATION

FM 100-23 PEACE OPERATIONS

FM 55-312 MILITARY CONVOY OPERATIONS IN THE CONTINENTAL UNITED STATES

FM 55-60 ARMY TERMINAL OPERATIONS

HANDBOOK REF 97-1 UNIT MOVEMENT OFFICER HANDBOOK

Collective Task: 63-1-8073.34-0001 Plan Battalion Deployment Upon Receipt of a Warning Order

Reference(s)

FM 100-17 MOBILIZATION, DEPLOYMENT, REDEPLOYMENT, DEMOBILIZATION

FM 55-10 MOVEMENT CONTROL

FM 55-60 ARMY TERMINAL OPERATIONS

FM 55-9 UNIT AIR MOVEMENT PLANNING

HANDBOOK REF 97-1 UNIT MOVEMENT OFFICER HANDBOOK

Collective Task: 63-1-8074.34-0001 Plan Battalion Redeployment

Reference(s)

FM 100-17 MOBILIZATION, DEPLOYMENT, REDEPLOYMENT, DEMOBILIZATION

FM 55-10 MOVEMENT CONTROL

FM 55-60 ARMY TERMINAL OPERATIONS

FM 55-9 UNIT AIR MOVEMENT PLANNING

HANDBOOK REF 97-1 UNIT MOVEMENT OFFICER HANDBOOK

Collective Task: 63-2-8001.34-0001 Perform Deployment Alert Activities

Reference(s)

FM 100-17 MOBILIZATION, DEPLOYMENT, REDEPLOYMENT, DEMOBILIZATION

HANDBOOK REF 97-1 UNIT MOVEMENT OFFICER HANDBOOK

**Collective Task:** 63-2-8002.34-0001 Perform Personnel and Administrative Predeployment Activities

Reference(s)

FM 100-17 MOBILIZATION, DEPLOYMENT, REDEPLOYMENT, DEMOBILIZATION

**Collective Task:** 63-2-8003.34-0001 Perform Predeployment Training Activities

Reference(s)

FM 100-17 MOBILIZATION, DEPLOYMENT, REDEPLOYMENT, DEMOBILIZATION

Collective Task: 63-2-8006.34-0001 Prepare Vehicles and Equipment for Deployment

Reference(s)

FM 100-17 MOBILIZATION, DEPLOYMENT, REDEPLOYMENT, DEMOBILIZATION

HANDBOOK REF 97-1 UNIT MOVEMENT OFFICER HANDBOOK

Collective Task: 63-2-8007.34-0001 Prepare Unit for Nontactical Move

Reference(s)

FM 55-10 MOVEMENT CONTROL

FM 55-30 ARMY MOTOR TRANSPORT UNITS AND OPERATIONS

HANDBOOK REF 97-1 UNIT MOVEMENT OFFICER HANDBOOK

Collective Task: 63-2-8010.34-0001 Perform Aerial Port of Embarkation Activities for Deployment

Reference(s)

FM 100-17 MOBILIZATION, DEPLOYMENT, REDEPLOYMENT, DEMOBILIZATION

FM 55-10 MOVEMENT CONTROL

FM 55-12 MOVEMENT OF UNIT IN AIR FORCE AIRCRAFT

FM 55-9 UNIT AIR MOVEMENT PLANNING

HANDBOOK REF 97-1 UNIT MOVEMENT OFFICER HANDBOOK

Collective Task: 63-2-8011.34-0001 Perform Aerial Port of Debarkation Activities for Deployment

Reference(s)

FM 100-17 MOBILIZATION, DEPLOYMENT, REDEPLOYMENT, DEMOBILIZATION

FM 55-10 MOVEMENT CONTROL

FM 55-12 MOVEMENT OF UNIT IN AIR FORCE AIRCRAFT

FM 55-9 UNIT AIR MOVEMENT PLANNING

HANDBOOK REF 97-1 UNIT MOVEMENT OFFICER HANDBOOK

Collective Task: 63-2-8012.34-0001 Perform Seaport of Debarkation Activities for Deployment

Reference(s)

FM 100-17 MOBILIZATION, DEPLOYMENT, REDEPLOYMENT, DEMOBILIZATION

FM 55-50 ARMY WATER TRANSPORT OPERATIONS

HANDBOOK REF 97-1 UNIT MOVEMENT OFFICER HANDBOOK

Collective Task: 63-2-8013.34-0001 Prepare Equipment Reception Team for Tactical Road March

Reference(s)

FM 100-14 RISK MANAGEMENT

FM 55-10 MOVEMENT CONTROL

FM 63-2-2 COMBAT SERVICE SUPPORT OPERATIONS

HANDBOOK REF 97-1 UNIT MOVEMENT OFFICER HANDBOOK

Collective Task: 63-2-8014.34-0001 Perform Redeployment Personnel and Administrative Actions

Reference(s)

FM 100-17 MOBILIZATION, DEPLOYMENT, REDEPLOYMENT, DEMOBILIZATION

HANDBOOK REF 97-1 UNIT MOVEMENT OFFICER HANDBOOK

**Collective Task:** 63-2-8015.34-0001 Perform Redeployment Training Activities

Reference(s)

FM 100-17 MOBILIZATION, DEPLOYMENT, REDEPLOYMENT, DEMOBILIZATION

HANDBOOK REF 97-1 UNIT MOVEMENT OFFICER HANDBOOK

Collective Task: 63-2-8016.34-0001 Perform Redeployment Supply Activities

Reference(s)

FM 100-17 MOBILIZATION, DEPLOYMENT, REDEPLOYMENT, DEMOBILIZATION

HANDBOOK REF 97-1 UNIT MOVEMENT OFFICER HANDBOOK

Collective Task: 63-2-8018.34-0001 Prepare Vehicles and Equipment for Redeployment

Reference(s)

FM 100-17 MOBILIZATION, DEPLOYMENT, REDEPLOYMENT, DEMOBILIZATION

HANDBOOK REF 97-1 UNIT MOVEMENT OFFICER HANDBOOK

**Collective Task:** 63-2-8019.34-0001 Perform Sea Port of Embarkation Activities for Redeployment

Reference(s)

FM 100-17 MOBILIZATION, DEPLOYMENT, REDEPLOYMENT, DEMOBILIZATION

FM 55-1 TRANSPORTATION OPERATIONS

FM 55-10 MOVEMENT CONTROL

FM 55-50 ARMY WATER TRANSPORT OPERATIONS

HANDBOOK REF 97-1 UNIT MOVEMENT OFFICER HANDBOOK

**Collective Task:** 63-2-8020.34-0001 Perform Aerial Port of Embarkation Activities for Redeployment

Reference(s)

FM 100-17 MOBILIZATION, DEPLOYMENT, REDEPLOYMENT, DEMOBILIZATION

FM 55-1 TRANSPORTATION OPERATIONS

FM 55-10 MOVEMENT CONTROL

FM 55-60 ARMY TERMINAL OPERATIONS

FM 55-9 UNIT AIR MOVEMENT PLANNING

HANDBOOK REF 97-1 UNIT MOVEMENT OFFICER HANDBOOK

Collective Task: 63-2-8021.34-0001 Perform Aerial Port of Debarkation Activities for Redeployment

Reference(s)

FM 55-1 TRANSPORTATION OPERATIONS

FM 55-10 MOVEMENT CONTROL

FM 55-60 ARMY TERMINAL OPERATIONS

FM 55-9 UNIT AIR MOVEMENT PLANNING

HANDBOOK REF 97-1 UNIT MOVEMENT OFFICER HANDBOOK

Collective Task: 63-2-8022.34-0001 Perform Home Station Activities

Reference(s)

DA PAM 360-525 FAMILY ASSISTANCE HANDBOOK FOR MOBILIZATION

FM 100-17 MOBILIZATION, DEPLOYMENT, REDEPLOYMENT, DEMOBILIZATION

Collective Task: 63-2-8023.34-0001 Perform Sea Port of Debarkation Activities for Redeployment

Reference(s)

FM 100-17 MOBILIZATION, DEPLOYMENT, REDEPLOYMENT, DEMOBILIZATION

FM 55-1 TRANSPORTATION OPERATIONS

FM 55-10 MOVEMENT CONTROL

FM 55-50 ARMY WATER TRANSPORT OPERATIONS

HANDBOOK REF 97-1 UNIT MOVEMENT OFFICER HANDBOOK

Collective Task: 63-2-8024.34-0001 Perform Demobilization Station Activities

Reference(s)

FM 100-17 MOBILIZATION, DEPLOYMENT, REDEPLOYMENT, DEMOBILIZATION

Collective Task: 63-2-8025.34-0001 Conduct Integration Activities

Reference(s)

FM 100-17-3 RECEPTION, STAGING, ONWARD MOVEMENT, AND INTEGRATION

Collective Task: 63-2-8026.34-0001 Conduct Staging Activities

Reference(s)

FM 100-17-3 RECEPTION, STAGING, ONWARD MOVEMENT, AND INTEGRATION

HANDBOOK REF 97-1 UNIT MOVEMENT OFFICER HANDBOOK

Collective Task: 63-2-8027.34-0001 Plan Unit Mobilization in a Peacetime Environment

Reference(s)

FM 100-17 MOBILIZATION, DEPLOYMENT, REDEPLOYMENT, DEMOBILIZATION

FM 100-23 PEACE OPERATIONS

HANDBOOK REF 97-1 UNIT MOVEMENT OFFICER HANDBOOK

Collective Task: 63-2-8028.34-0001 Plan Unit Deployment Activities Upon Receipt of a Warning Order

Reference(s)

FM 100-17 MOBILIZATION, DEPLOYMENT, REDEPLOYMENT, DEMOBILIZATION

FM 55-10 MOVEMENT CONTROL

FM 55-312 MILITARY CONVOY OPERATIONS IN THE CONTINENTAL UNITED STATES

FM 55-9 UNIT AIR MOVEMENT PLANNING

HANDBOOK REF 97-1 UNIT MOVEMENT OFFICER HANDBOOK

Collective Task: 63-2-8029.34-0001 Plan Unit Redeployment

Reference(s)

FM 100-17 MOBILIZATION, DEPLOYMENT, REDEPLOYMENT, DEMOBILIZATION

FM 55-1 TRANSPORTATION OPERATIONS

FM 55-10 MOVEMENT CONTROL

HANDBOOK REF 97-1 UNIT MOVEMENT OFFICER HANDBOOK

Collective Task: 07-3-C211.34-0001 Move Tactically

Reference(s)

FM 7-10 THE INFANTRY RIFLE COMPANY

FM 7-20 THE INFANTRY BATTALION

FM 7-7 THE MECHANIZED INFANTRY PLATOON AND SQUAD (APC)

STP 7-11B24-SM-TG SOLDIER'S MANUAL, SKILL LEVELS 1/2/3/4 AND TRAINERS GUIDE, CMF11,

INFANTRY

Collective Task: 07-3-C227.34-0001 Perform a Tactical Road March

Reference(s)

FM 21-18 FOOT MARCHES

FM 7-10 THE INFANTRY RIFLE COMPANY

FM 7-70 LIGHT INFANTRY PLATOON/SQUAD

FM 7-8 INFANTRY RIFLE PLATOON AND SQUAD (HOW TO FIGHT)

Collective Task: 07-3-C228.34-0001 Occupy Assembly Area

Reference(s)

FM 20-3 CAMOUFLAGE

FM 7-10 THE INFANTRY RIFLE COMPANY

FM 71-1 TANK AND MECHANIZED INFANRY COMPANY TEAM

FM 7-7 THE MECHANIZED INFANTRY PLATOON AND SQUAD (APC)

FM 7-8 INFANTRY RIFLE PLATOON AND SQUAD (HOW TO FIGHT)

Collective Task: 07-3-C229.34-0001 Perform Passage of Lines

Reference(s)

FM 7-10 THE INFANTRY RIFLE COMPANY

FM 7-7 THE MECHANIZED INFANTRY PLATOON AND SQUAD (APC)

FM 7-70 LIGHT INFANTRY PLATOON/SQUAD

FM 7-8 INFANTRY RIFLE PLATOON AND SQUAD (HOW TO FIGHT)

**BOS: Protect the Force** 

Collective Task: 03-2-C310.34-0001 Conduct a Chemical Survey

Reference(s)

FM 3-19 NBC RECONNAISSANCE

FM 3-3 CHEMICAL AND BIOLOGICAL CONTAMINATION AVOIDANCE

Collective Task: 03-2-C312.34-0001 Conduct Thorough Decontamination Operations

Reference(s)

FM 3-100 NBC OPERATIONS

FM 3-3 CHEMICAL AND BIOLOGICAL CONTAMINATION AVOIDANCE

FM 3-4 NBC PROTECTION

FM 3-5 NBC DECONTAMINATION

Collective Task: 03-3-C201.34-0001 Prepare for Operations Under Nuclear, Biological, and Chemical

Conditions

Reference(s)

FM 3-100 NBC OPERATIONS

FM 3-3 CHEMICAL AND BIOLOGICAL CONTAMINATION AVOIDANCE

FM 3-4 NBC PROTECTION

Collective Task: 03-3-C202.34-0001 Prepare for a Chemical Attack

Reference(s)

FM 3-100 NBC OPERATIONS

FM 3-4 NBC PROTECTION

Collective Task: 03-3-C203.34-0001 Respond to a Chemical Attack

Reference(s)

FM 3-100 NBC OPERATIONS

FM 3-3 CHEMICAL AND BIOLOGICAL CONTAMINATION AVOIDANCE

FM 3-4 NBC PROTECTION

FM 3-5 NBC DECONTAMINATION

Collective Task: 03-3-C205.34-0001 Prepare for a Friendly Nuclear Strike

Reference(s)

FM 3-3 CHEMICAL AND BIOLOGICAL CONTAMINATION AVOIDANCE

FM 3-4 NBC PROTECTION

Collective Task: 03-3-C206.34-0001 Prepare for Nuclear Attack

Reference(s)

FM 3-100 NBC OPERATIONS

FM 3-3 CHEMICAL AND BIOLOGICAL CONTAMINATION AVOIDANCE

FM 3-4 NBC PROTECTION

Collective Task: 03-3-C208.34-0001 Cross a Radiologically Contaminated Area

Reference(s)

FM 3-100 NBC OPERATIONS

FM 3-3 CHEMICAL AND BIOLOGICAL CONTAMINATION AVOIDANCE

FM 3-4 NBC PROTECTION

Collective Task: 03-3-C209.34-0001 React to Smoke Operations

Reference(s)

FM 3-50 SMOKE OPERATIONS

FM 3-50-1 SMOKE UNIT OPERATIONS (FM TBP)

Collective Task: 03-3-C222.34-0001 Respond to the Residual Effects of a Nuclear Attack

Reference(s)

FM 3-100 NBC OPERATIONS

FM 3-3 CHEMICAL AND BIOLOGICAL CONTAMINATION AVOIDANCE

FM 3-4 NBC PROTECTION

Collective Task: 03-3-C223.34-0001 Respond to the Initial Effects of a Nuclear Attack

Reference(s)

FM 3-100 NBC OPERATIONS

FM 3-3 CHEMICAL AND BIOLOGICAL CONTAMINATION AVOIDANCE

FM 3-4 NBC PROTECTION

Collective Task: 03-3-C224.34-0001 Conduct Operational Decontamination

Reference(s)

FM 3-100 NBC OPERATIONS

FM 3-5 NBC DECONTAMINATION

STP 21-1-SMCT SOLDIER'S MANUAL OF COMMON TASKS (SMCT) SKILL LEVEL 1

STP 3-54B2-4-SM-TG-PROP SOLDIER'S MANUAL CHEMICAL OPERATIONS SPECIALIST MOS

54B SKILL LEVEL 2

STP 3-54B2-SM SOLDIER'S MANUAL CHEMICAL OPERATIONS SPECIALIST MOS 54B SKILL

LEVEL 2

Collective Task: 03-3-C225.34-0001 Conduct Chemical Reconnaissance

Reference(s)

ARM PH-32 NBC REFERENCE GUIDE

FM 3-100 NBC OPERATIONS

FM 3-19 NBC RECONNAISSANCE

FM 3-3 CHEMICAL AND BIOLOGICAL CONTAMINATION AVOIDANCE

FM 3-5 NBC DECONTAMINATION

Collective Task: 03-3-C226.34-0001 Cross a Chemically Contaminated Area

Reference(s)

FM 3-3 CHEMICAL AND BIOLOGICAL CONTAMINATION AVOIDANCE

Collective Task: 05-2-C301.34-0001 Camouflage Vehicles and Equipment

Reference(s)

FM 20-3 CAMOUFLAGE

Collective Task: 05-3-0210.34-0001 Disable Critical Equipment/Material

Reference(s)

GTA 5-2-XX-10 DESTROY EQUIPMENT TO PREVENT ENEMY USE

Collective Task: 05-3-0301.34-0001 Construct Wire Entanglements

Reference(s)

5660-00-921-5561 CONCERTINA TAPE

FM 5-100 ENGINEER OPERATIONS

FM 5-102 COUNTERMOBILITY

FM 5-34 ENGINEER FIELD DATA

Collective Task: 05-3-C230.34-0001 Construct a Protective Obstacle

Reference(s)

FM 17-15 TANK PLATOON

FM 5-100 ENGINEER OPERATIONS

FM 5-102 COUNTERMOBILITY

FM 5-34 ENGINEER FIELD DATA

Collective Task: 05-5-0302.34-0001 Prepare Crew Served Weapons Fighting Positions

Reference(s)

FM 23-67 MACHINE GUN, 7.62-MM M60

FM 7-20 THE INFANTRY BATTALION

FM 7-7 THE MECHANIZED INFANTRY PLATOON AND SQUAD (APC)

**Collective Task:** 11-5-0201.34-0001 Operate/Maintain/Troubleshoot Platform with Applique, Precision

Lightweight GPS Receiver (PLGR) and SINCGARS System Improvement Program (SIP)

Reference(s)

FM 11-50 COMBAT COMMUNICATIONS WITHIN THE DIVISION (HEAVY AND LIGHT)

FM 20-3 CAMOUFLAGE

FM 24-19 RADIO OPERATOR'S HANDBOOK

FM 24-35 COMMUNICATION-ELECTRONICS OPERATIONS INSTRUCTIONS (CEOI)

FM 24-35-1 SIGNAL SUPPLEMENTAL INSTRUCTIONS

FM 25-100 TRAINING THE FORCE

FM 3-4 NBC PROTECTION

FM 3-5 NBC DECONTAMINATION

Collective Task: 11-5-0202.34-0001 Operate/Maintain/Troubleshoot Platform with Applique, EPLRS,

Precision Lightweight (GPS) Receiver (PLGR, and SINCGARS System Improvement Program

(SIP)

Reference(s)

FM 11-50 COMBAT COMMUNICATIONS WITHIN THE DIVISION (HEAVY AND LIGHT)

FM 20-3 CAMOUFLAGE

FM 24-19 RADIO OPERATOR'S HANDBOOK

FM 24-35 COMMUNICATION-ELECTRONICS OPERATIONS INSTRUCTIONS (CEOI)

FM 24-35-1 SIGNAL SUPPLEMENTAL INSTRUCTIONS

FM 25-100 TRAINING THE FORCE

FM 3-4 NBC PROTECTION

FM 3-5 NBC DECONTAMINATION

Collective Task: 19-3-3105.34-0001 Process Captured Documents and Equipment

Reference(s)

AR 380-20 THE ARMY COUNTERINTELLIGENCE PROGRAM

STANAG 2084 HANDLING AND REPORTING OF CAPTURED ENEMY EQUIPMENT AND

**DOCUMENTS** 

STP 34-97B14-SM-TG SOLDIER'S MANUAL AND TRAINER'S GUIDE MOS 97B

COUNTERINTELLIGENCE ASSISTANT/AGENT SKILL LEVEL 1/2/3/4

Collective Task: 19-3-3106.34-0001 Handle Enemy Prisoners of War

Reference(s)

AR 380-20 THE ARMY COUNTERINTELLIGENCE PROGRAM

AR 381-20 US ARMY COUNTERINTELLIGENCE ACTVITIES

STP 34-97B14-SM-TG SOLDIER'S MANUAL AND TRAINER'S GUIDE MOS 97B

COUNTERINTELLIGENCE ASSISTANT/AGENT SKILL LEVEL 1/2/3/4

STP 34-97E1-SM SOLDIER'S MANUAL MOS 97E INTERROGATOR SKILL LEVEL 1

STP 34-97E24-SM-TG SOLDIER'S MANUAL AND TRAINER'S GUIDE MOS 97E INTERROGATOR

SKILL LEVELS 2/3/4

Collective Task: 44-3-C220.34-0001 Use Passive Air Defense Measures

Reference(s)

FM 101-5-1 OPERATIONAL TERMS AND GRAPHICS

FM 20-3 CAMOUFLAGE

FM 44-30 VISUAL AIRCRAFT RECOGNITION

FM 44-8 COMBINED ARMS FOR AIR DEFENSE

FM 55-30 ARMY MOTOR TRANSPORT UNITS AND OPERATIONS

Collective Task: 44-3-C221.34-0001 Take Active Combined Arms Air Defense Measures Against Hostile

Aerial Platforms

Reference(s)

FM 44-30 VISUAL AIRCRAFT RECOGNITION

FM 44-8 COMBINED ARMS FOR AIR DEFENSE

**Collective Task:** 07-2-C314.34-0001 Establish Company Defensive Position

Reference(s)

FM 7-10 THE INFANTRY RIFLE COMPANY

FM 7-8 INFANTRY RIFLE PLATOON AND SQUAD (HOW TO FIGHT)

Collective Task: 07-3-C212.34-0001 Defend Unit Position

Reference(s)

FM 7-7 THE MECHANIZED INFANTRY PLATOON AND SQUAD (APC)

FM 7-70 LIGHT INFANTRY PLATOON/SQUAD

FM 7-8 INFANTRY RIFLE PLATOON AND SQUAD (HOW TO FIGHT)

Collective Task: 07-3-C219.34-0001 Establish Unit Defense

Reference(s)

FM 7-7 THE MECHANIZED INFANTRY PLATOON AND SQUAD (APC)

FM 7-70 LIGHT INFANTRY PLATOON/SQUAD

FM 7-8 INFANTRY RIFLE PLATOON AND SQUAD (HOW TO FIGHT)

#### **BOS: Perform CSS and Sustainment**

Collective Task: 08-2-0003.34-0001 Treat Casualties

Reference(s)

AR 350-41 TRAINING IN UNITS

AR 600-8-1 ARMY CASUALTY OPERATIONS/ ASSISTANCE/ INSURANCE

FM 21-11 FIRST AID FOR SOLDIERS

FM 3-4 NBC PROTECTION

FM 3-5 NBC DECONTAMINATION

STP 21-1-SMCT SOLDIER'S MANUAL OF COMMON TASKS (SMCT) SKILL LEVEL 1

STP 21-24-SMCT SOLDIER'S MANUAL OF COMMON TASKS (SMCT) SKILL LEVEL 2-4

Collective Task: 08-2-C316.34-0001 Transport Casualties

Reference(s)

051-E-0006 ENFORCE COMPANY COMPLIANCE WITH HOST-NATION, FEDERAL,

STATE, AND LOCAL ENVIRONMENTAL LAWS AND REGULATIONS

AR 385-10 THE ARMY SAFETY PROGRAM

AR 600-8-1 ARMY CASUALTY OPERATIONS/ ASSISTANCE/ INSURANCE

FM 100-5 OPERATIONS

FM 12-6 PERSONNEL DOCTRINE

FM 20-400 MILITARY ENVIRONMENTAL PROTECTION

FM 21-11 FIRST AID FOR SOLDIERS

FM 3-4 NBC PROTECTION

FM 3-5 NBC DECONTAMINATION

FM 57-38 PATHFINDER OPERATIONS

FM 8-10 HEALTH SERVICE SUPPORT IN A THEATER OF OPERATIONS

Collective Task: 08-2-R303.34-0001 Conduct Battlefield Stress Reduction and Prevention Procedures

Reference(s)

158-M-1385 IMPLEMENT MEASURES TO REDUCE OPERATIONAL STRESS

DA PAM 600-63-10 STRESS MANAGEMENT MODULE FOR "FIT TO WIN" PROGRAM

FM 22-51 LEADERS' MANUAL FOR COMBAT STRESS CONTROL

FM 26-2 MANAGEMENT OF STRESS IN ARMY OPERATIONS

FM 3-4 NBC PROTECTION

FM 3-5 NBC DECONTAMINATION

Collective Task: 08-2-R315.34-0001 Perform Field Sanitation Functions

Reference(s)

AR 385-10 THE ARMY SAFETY PROGRAM

AR 40-5 PREVENTIVE MEDICINE

FM 21-10 FIELD HYGIENE AND SANITATION

FM 21-10-1 UNIT FIELD SANITATION TEAM

FM 3-4 NBC PROTECTION

FM 3-5 NBC DECONTAMINATION

Collective Task: 10-2-C317.34-0001 Provide Food Service Support

Reference(s)

FM 10-23 BASIC DOCTRINE FOR ARMY FIELD FEEDING AND CLASS I OPERATIONS

**MANAGEMENT** 

FM 10-23-1 COMMANDER'S GUIDE TO FOOD SERVICE OPERATIONS

Collective Task: 10-2-C318.34-0001 Perform Unit Graves Registration (GRREG) Operations

Reference(s)

FM 10-63 HANDLING OF DECEASED PERSONNEL IN THEATERS OF OPERATIONS

FM 10-63-1 GRAVES REGISTRATION HANDBOOK

FM 3-4 NBC PROTECTION

FM 3-5 NBC DECONTAMINATION

Collective Task: 10-2-C319.34-0001 Receive Airdrop Resupply

Reference(s)

FM 100-27 US ARMY/US AIR FORCE FOR JOINT AIRBORNE AND TACTICAL AIRLIFT

**OPERATIONS** 

FM 10-27 GENERAL SUPPLY IN THEATERS OF OPERATIONS

FM 10-500-1 AIRDROP SUPPORT OPERATIONS IN A THEATER OF OPERATIONS

FM 10-500-7 AIRDROP DERIGGING AND RECOVERY PROCEDURES

Collective Task: 10-2-C320.34-0001 Provide Company Supply Support

Reference(s)

AR 710-2 INVENTORY MANAGEMENT SUPPLY POLICY BELOW THE WHOLESALE

**LEVEL** 

DA PAM 710-2-1 USING UNIT SUPPLY SYSTEM (MANUAL PROCEDURES)

FM 3-4 NBC PROTECTION

FM 34-35 ARMORED CAVALRY REGIMENT AND SEPERATE BRIGADE INTELLIGENCE

AND ELECTRONIC WARFARE OPERATIONS

FM 3-5 NBC DECONTAMINATION

Collective Task: 12-1-C401.34-0001 Prevent Battlefield Stress

Reference(s)

FM 22-9 SOLDIER PERFORMANCE IN CONTINUOUS OPERATIONS

FM 26-2 MANAGEMENT OF STRESS IN ARMY OPERATIONS

Collective Task: 12-1-C402.34-0001 Provide Morale, Welfare, and Recreation (MWR) Support

Reference(s)

FM 100-5 OPERATIONS

FM 21-20 PHYSICAL FITNESS TRAINING

TC 12-17 ADJUTANT'S CALL / THE S-1 HANDBOOK

Collective Task: 12-1-C403.34-0001 Report Casualties

Reference(s)

AR 600-8-1 ARMY CASUALTY OPERATIONS/ ASSISTANCE/ INSURANCE

FM 12-6 PERSONNEL DOCTRINE

Collective Task: 12-1-C404.34-0001 Perform Strength Accounting

Reference(s)

DA PAM 600-8-1 STANDARD INSTALLATION/DIVISION PERSONNEL SYSTEM (SIDPERS)

**BATTALION S1 LEVEL PROCEDURES** 

FM 12-6 PERSONNEL DOCTRINE

TC 12-16 PAC NONCOMMISSIONED OFFICER'S GUIDE

Collective Task: 12-1-C405.34-0001 Process Replacements

Reference(s)

FM 12-6 PERSONNEL DOCTRINE

TC 12-16 PAC NONCOMMISSIONED OFFICER'S GUIDE

Collective Task: 12-1-C406.34-0001 Perform Administrative Functions

Reference(s)

AR 25-400-2 THE MODERN ARMY RECORDKEEPING SYSTEM (MARKS)

AR 27-10 MILITARY JUSTICE

DA PAM 600-8 MANAGEMENT AND ADMINISTRATIVE PROCEDURES

FM 12-6 PERSONNEL DOCTRINE

TC 12-16 PAC NONCOMMISSIONED OFFICER'S GUIDE

Collective Task: 12-1-C409.34-0001 Prepare Personnel for Deployment

Reference(s)

AR 220-10 PREPARATION FOR OVERSEAS MOVEMENT OF UNITS (POM)

AR 600-38 THE MEAL CARD MANAGEMENT SYSTEM

AR 600-8-14 IDENTIFICATION CARDS, TAGS, AND BADGES

TC 12-16 PAC NONCOMMISSIONED OFFICER'S GUIDE

Collective Task: 12-2-C321.34-0001 Maintain Company Strength

Reference(s)

FM 101-5 STAFF ORGANIZATION AND OPERATIONS

FM 12-15 WARTIME CASUALTY REPORTING

FM 12-6 PERSONNEL DOCTRINE

TC 12-16 PAC NONCOMMISSIONED OFFICER'S GUIDE

Collective Task: 12-2-C338.34-0001 Maintain Troop Morale and Combat Capability

Reference(s)

FM 21-20 PHYSICAL FITNESS TRAINING

FM 22-9 SOLDIER PERFORMANCE IN CONTINUOUS OPERATIONS

FM 26-2 MANAGEMENT OF STRESS IN ARMY OPERATIONS

Collective Task: 12-3-C215.34-0001 Combat Battlefield Stress

Reference(s)

FM 22-9 SOLDIER PERFORMANCE IN CONTINUOUS OPERATIONS

FM 26-2 MANAGEMENT OF STRESS IN ARMY OPERATIONS

Collective Task: 12-3-C216.34-0001 Maintain Platoon Strength

Reference(s)

FM 12-15 WARTIME CASUALTY REPORTING

FM 12-6 PERSONNEL DOCTRINE

FM 3-3 CHEMICAL AND BIOLOGICAL CONTAMINATION AVOIDANCE

FM 3-5 NBC DECONTAMINATION

TC 12-16 PAC NONCOMMISSIONED OFFICER'S GUIDE

Collective Task: 16-1-C410.34-0001 Conduct the Command Religious Support Program

Reference(s)

FM 16-1 RELIGIOUS SUPPORT

Collective Task: 34-1-0006 Prepare the Logistic Plan

Reference(s)

FM 100-5 OPERATIONS

FM 101-5 STAFF ORGANIZATION AND OPERATIONS

FM 34-10 Division Intelligence and Electronic Warfare Operations

FM 6-20-1 TACTICS, TECHNIQUES, AND PROCEDURES FOR THE FIELD ARTILLERY

**CANNON BATTALION** 

FM 6-60 TACTICS, TECHNIQUES, AND PROCEDURES FOR MULTIPLE LAUNCH

ROCKET SYSTEM (MLRS) OPERATIONS

Collective Task: 34-1-0007 Establish and Maintain Combat Service Support (CSS) Situational Awareness

Reference(s)

FM 100-15 CORPS OPERATIONS

FM 101-5 STAFF ORGANIZATION AND OPERATIONS

FM 6-20-1 TACTICS, TECHNIQUES, AND PROCEDURES FOR THE FIELD ARTILLERY

**CANNON BATTALION** 

FM 6-20-2 TACTICS, TECHNIQUES, AND PROCEDURES FOR CORPS ARTILLERY,

DIVISION ARTILLERY, AND FIELD ARTILLERY BRIGADE HEADQUARTERS

FM 6-60 TACTICS, TECHNIQUES, AND PROCEDURES FOR MULTIPLE LAUNCH

**ROCKET SYSTEM (MLRS) OPERATIONS** 

FM 71-100 DIVISION OPERATIONS

Collective Task: 34-1-0008 Supervise Sustainment Operations

Reference(s)

FM 34-10 Division Intelligence and Electronic Warfare Operations

**Collective Task:** 34-1-0009 Manage and Coordinate Battalion Supply Operations

Reference(s)

FM 34-10 Division Intelligence and Electronic Warfare Operations

FM 6-20-1 TACTICS, TECHNIQUES, AND PROCEDURES FOR THE FIELD ARTILLERY

**CANNON BATTALION** 

FM 6-60 TACTICS, TECHNIQUES, AND PROCEDURES FOR MULTIPLE LAUNCH

**ROCKET SYSTEM (MLRS) OPERATIONS** 

Collective Task: 34-1-0423 Establish the Administration and Logistics Center Site

Reference(s)

FM 100-5 OPERATIONS

FM 101-5 STAFF ORGANIZATION AND OPERATIONS

FM 34-10 Division Intelligence and Electronic Warfare Operations

Conduct Administration and Logistics Center Operations

Reference(s)

FM 34-10 Division Intelligence and Electronic Warfare Operations

Collective Task: 34-2-9012 Execute Headquarters & Headquarters Operations Company (HHOC)

Operations

Reference(s)

FM 100-16 ARMY OPERATIONAL SUPPORT

FM 100-34 Command and Control

FM 100-5 OPERATIONS

FM 34-1 INTELLIGENCE AND ELECTRONIC WARFARE OPERATIONS

Collective Task: 34-3-9019 Execute Communications Electronics/Intelligence Electronic Warfare (CE/IEW)

Maintenance Platoon Operations

Reference(s)

FM 11-41 SIGNAL SUPPORT: ECHELON CORPS AND BELOW (ECB)

FM 11-490-2 ARMY COMMUNICATIONS FACILITIES: TELECOMMUNICATIONS CENTER

**OPERATING PROCEDURES** 

FM 11-50 COMBAT COMMUNICATIONS WITHIN THE DIVISION (HEAVY AND LIGHT)

**Collective Task:** 34-3-9020 Execute Service Support Platoon Operations

Reference(s)

FM 11-41 SIGNAL SUPPORT: ECHELON CORPS AND BELOW (ECB)

FM 11-490-2 ARMY COMMUNICATIONS FACILITIES: TELECOMMUNICATIONS CENTER

**OPERATING PROCEDURES** 

FM 11-50 COMBAT COMMUNICATIONS WITHIN THE DIVISION (HEAVY AND LIGHT)

Collective Task: 34-4-0301 Repair IEW Equipment in a Unit/DS/GS Maintenance Facility

Reference(s)

AR 710-2 INVENTORY MANAGEMENT SUPPLY POLICY BELOW THE WHOLESALE

**LEVEL** 

AR 725-50 REQUISITIONING, RECEIPT, & ISSUE SYSTEM (NG AND USAR ONLY)

AR 750-1 ARMY MATERIAL MAINTENANCE POLICY AND RETAIL MAINTENANCE

**OPERATIONS** 

Collective Task: 34-4-0302 Control Intelligence and Electronic Warfare Equipment Repair Process in a

Unit/Direct Support/General Support Facility

Reference(s)

AR 710-2 INVENTORY MANAGEMENT SUPPLY POLICY BELOW THE WHOLESALE

**LEVEL** 

AR 750-1 ARMY MATERIAL MAINTENANCE POLICY AND RETAIL MAINTENANCE

**OPERATIONS** 

STP 34-33W14-SM-STP SOLDIER'S MANUAL OF COMMON TASKS SKILL LEVEL 1

Collective Task: 34-4-0303 Perform Material Technical Inspection (TI) and Evacuation Operations of IEW

Equipment

Reference(s)

AR 700-138 ARMY LOGISTICS READINESS AND SUSTAINABILITY

AR 725-50 REQUISITIONING, RECEIPT, & ISSUE SYSTEM (NG AND USAR ONLY)

AR 735-5 POLICIES AND PROCEDURES FOR PROPERTY ACCOUNTABILITY

AR 750-1 ARMY MATERIAL MAINTENANCE POLICY AND RETAIL MAINTENANCE

**OPERATIONS** 

Collective Task: 34-4-0304 Repair Intelligence and Electronic Warfare Systems/Equipment at a Forward-

**Deployed Location** 

Reference(s)

AR 700-138 ARMY LOGISTICS READINESS AND SUSTAINABILITY

AR 725-50 REQUISITIONING, RECEIPT, & ISSUE SYSTEM (NG AND USAR ONLY)

AR 750-1 ARMY MATERIAL MAINTENANCE POLICY AND RETAIL MAINTENANCE

**OPERATIONS** 

DA PAM 710-2-1 USING UNIT SUPPLY SYSTEM (MANUAL PROCEDURES)

DA PAM 710-2-2 SUPPLY SUPPORT ACTIVITY SUPPLY SYSTEM: MANUAL PROCEDURES

DA PAM 750-1 LEADER'S UNIT LEVEL MAINTENANCE HANDBOOK

FM 21-26 MAP READING AND LAND NAVIGATION

FM 24-18 TACTICAL SINGLE-CHANNEL RADIO COMMUNICATIONS TECHNIQUES

FM 24-35 COMMUNICATION-ELECTRONICS OPERATIONS INSTRUCTIONS (CEOI)

FM 43-11 INTERMEDIATE MAINTENANCE OPERATIONS

FM 43-5 UNIT MAINTENANCE OPERATIONS

STP 21-1-SMCT SOLDIER'S MANUAL OF COMMON TASKS (SMCT) SKILL LEVEL 1

STP 21-24-SMCT SOLDIER'S MANUAL OF COMMON TASKS (SMCT) SKILL LEVEL 2-4

STP 34-33W14-SM-STP SOLDIER'S MANUAL OF COMMON TASKS SKILL LEVEL 1

Collective Task: 34-4-0305

Operations

Conduct Intelligence and Electronic Warfare (IEW) Systems Integration

Reference(s)

AR 750-1 ARMY MATERIAL MAINTENANCE POLICY AND RETAIL MAINTENANCE

**OPERATIONS** 

Collective Task: 34-4-0306 Perform Quality Assurance on IEW Systems Maintenance Operations

Reference(s)

AR 385-10 THE ARMY SAFETY PROGRAM

AR 750-1 ARMY MATERIAL MAINTENANCE POLICY AND RETAIL MAINTENANCE

**OPERATIONS** 

FM 24-18 TACTICAL SINGLE-CHANNEL RADIO COMMUNICATIONS TECHNIQUES

FM 24-35 COMMUNICATION-ELECTRONICS OPERATIONS INSTRUCTIONS (CEOI)

FM 3-100 NBC OPERATIONS

FM 3-4 NBC PROTECTION

FM 3-5 NBC DECONTAMINATION

FM 43-5 UNIT MAINTENANCE OPERATIONS

STP 21-24-SMCT SOLDIER'S MANUAL OF COMMON TASKS (SMCT) SKILL LEVEL 2-4

Collective Task: 43-2-C322.34-0001 Perform Unit Level Maintenance

Reference(s)

AR 220-1 UNIT STATUS REPORTING

AR 385-10 THE ARMY SAFETY PROGRAM

AR 385-30 SAFETY COLOR CODE MARKINGS AND SIGNS

AR 385-40 ACCIDENT REPORTING AND RECORDS

AR 700-138 ARMY LOGISTICS READINESS AND SUSTAINABILITY

AR 750-1 ARMY MATERIAL MAINTENANCE POLICY AND RETAIL MAINTENANCE

**OPERATIONS** 

DA PAM 738-750 THE ARMY MAINTENANCE MANAGEMENT SYSTEM (TAMMS)

DA PAM 750-35 FUNCTIONAL USER'S GUIDE FOR MOTOR POOL OPERATIONS

FM 20-22 VEHICLE RECOVERY OPERATIONS

FM 43-5 UNIT MAINTENANCE OPERATIONS

Collective Task: 43-2-C323.34-0001 Manage Unit Maintenance Operations

Reference(s)

FM 43-5 UNIT MAINTENANCE OPERATIONS

Collective Task: 55-2-C325.34-0001 Receive External Sling Load Resupply

Reference(s)

101-Y-0003 SUPERVISE SUPPLY OPERATIONS AT THE COMPANY LEVEL

DA PAM 710-2-1 USING UNIT SUPPLY SYSTEM (MANUAL PROCEDURES)

FM 10-15 BASIC DOCTRINE MANUAL FOR SUPPLY AND STORAGE

FM 10-27 GENERAL SUPPLY IN THEATERS OF OPERATIONS

FM 10-27-4 ORGANIZATIONAL SUPPLY FOR UNIT LEADERS

FM 10-60 SUBSISTANCE SUPPLY AND MANAGEMENT IN THEATERS OF

**OPERATIONS** 

SUPPLY UPDATE UNIT SUPPLY UPDATE

SUPPLY UPDATE SB 708-48 UNIT SUPPLY UPDATE SB 708-48

UPDATE 13 UNIT SUPPLY UPDATE

UPDATE 2-14 UNIT SUPPLY UPDATE 2-14

Collective Task: 71-3-C231.34-0001 Perform Risk Management Procedures

Reference(s)

154-R-6667 SUPERVISE THE IMPLEMENTATION OF THE RISK MANAGEMENT

PROCESS AT COMPANY LEVEL

AR 385-10 THE ARMY SAFETY PROGRAM

FM 100-14 RISK MANAGEMENT

#### **BOS: Exercise Command and Control**

**Collective Task:** 11-2-C302.34-0001 Establish and Operate a Single Channel Voice Radio Net with Single

Channel Ground and Airborne Radio System (SINCGARS) System Implementation Program

(SIP)

Reference(s)

FM 20-3 CAMOUFLAGE

FM 24-1 SIGNAL SUPPORT IN THE AIRLAND BATTLE

FM 24-18 TACTICAL SINGLE-CHANNEL RADIO COMMUNICATIONS TECHNIQUES

FM 24-33 COMMUNICATIONS TECHNIQUES: ELECTRONIC COUNTER-

**COUNTERMEASURES** 

FM 24-35 COMMUNICATION-ELECTRONICS OPERATIONS INSTRUCTIONS (CEOI)

FM 24-35-1 SIGNAL SUPPLEMENTAL INSTRUCTIONS

FM 3-4 NBC PROTECTION

FM 3-5 NBC DECONTAMINATION

Collective Task: 11-3-1102.34-0001 Install/Operate/Maintain a Single Channel Ground and Airborne Radio

System (SINCGARS) Frequency Hopping (FH) Net

Reference(s)

FM 20-3 CAMOUFLAGE

FM 24-18 TACTICAL SINGLE-CHANNEL RADIO COMMUNICATIONS TECHNIQUES

FM 24-19 RADIO OPERATOR'S HANDBOOK COMMUNICATIONS TECHNIQUES: ELECTRONIC COUNTER-FM 24-33 COUNTERMEASURES FM 24-35 COMMUNICATION-ELECTRONICS OPERATIONS INSTRUCTIONS (CEOI) FM 24-35-1 SIGNAL SUPPLEMENTAL INSTRUCTIONS FM 3-4 **NBC PROTECTION** 

**NBC DECONTAMINATION** Collective Task: 11-3-C302.34-0001 Establish and Operate a Single Channel Voice Radio Net

Reference(s)

FM 3-5

FM 24-1 SIGNAL SUPPORT IN THE AIRLAND BATTLE TACTICAL SINGLE-CHANNEL RADIO COMMUNICATIONS TECHNIQUES FM 24-18 RADIO OPERATOR'S HANDBOOK FM 24-19 COMMUNICATIONS TECHNIQUES: ELECTRONIC COUNTER-FM 24-33

**COUNTERMEASURES** 

Collective Task: 11-5-0102.34-0001 Install/Operate/Maintain a Single Channel Voice Radio Station (FM)

Reference(s)

FM 20-3 **CAMOUFLAGE** TACTICAL SINGLE-CHANNEL RADIO COMMUNICATIONS TECHNIQUES FM 24-18 FM 24-19 RADIO OPERATOR'S HANDBOOK FM 24-33 COMMUNICATIONS TECHNIQUES: ELECTRONIC COUNTER-**COUNTERMEASURES** FM 24-35 COMMUNICATION-ELECTRONICS OPERATIONS INSTRUCTIONS (CEOI) FM 24-35-1 SIGNAL SUPPLEMENTAL INSTRUCTIONS FM 3-4 **NBC PROTECTION** FM 3-5 **NBC DECONTAMINATION** 

Collective Task: 17-2-3808.34-0002 Operate the Company Command Post

Reference(s)

FM 100-1 THE ARMY FM 100-34 Command and Control FM 100-34-1 Tactics, Techniques, and Procedures for Command Post Operations FM 100-5 **OPERATIONS** ARMORED CAVALRY REGIMENT AND SEPERATE BRIGADE INTELLIGENCE FM 34-35

AND ELECTRONIC WARFARE OPERATIONS

Collective Task: 34-1-0001 Develop the Commander's Estimate

Reference(s)

FM 100-5 OPERATIONS

FM 101-5 STAFF ORGANIZATION AND OPERATIONS

FM 34-10 Division Intelligence and Electronic Warfare Operations

FM 6-20-1 TACTICS, TECHNIQUES, AND PROCEDURES FOR THE FIELD ARTILLERY

CANNON BATTALION

FM 6-71 TACTICS, TECHNIQUES, AND PROCEDURES FOR FIRE SUPPORT FOR

THE COMBINED ARMS COMMANDER

FM 71-3 THE ARMORED AND MECHANIZED INFANTRY BRIGADE

**Collective Task:** 34-1-0002 Develop the Battalion Communications Plan

Reference(s)

FM 100-5 OPERATIONS

FM 101-5 STAFF ORGANIZATION AND OPERATIONS

FM 34-10 Division Intelligence and Electronic Warfare Operations

FM 6-20-1 TACTICS, TECHNIQUES, AND PROCEDURES FOR THE FIELD ARTILLERY

**CANNON BATTALION** 

FM 6-60 TACTICS, TECHNIQUES, AND PROCEDURES FOR MULTIPLE LAUNCH

ROCKET SYSTEM (MLRS) OPERATIONS

Collective Task: 34-1-0003 Establish and Maintain Situational Awareness within the MI Battalion

Reference(s)

FM 100-5 OPERATIONS

FM 101-5 STAFF ORGANIZATION AND OPERATIONS

FM 34-10 Division Intelligence and Electronic Warfare Operations

FM 34-130 INTELLIGENCE PREPARATION OF THE BATTLEFIELD

FM 6-20-1 TACTICS, TECHNIQUES, AND PROCEDURES FOR THE FIELD ARTILLERY

**CANNON BATTALION** 

FM 6-60 TACTICS, TECHNIQUES, AND PROCEDURES FOR MULTIPLE LAUNCH

**ROCKET SYSTEM (MLRS) OPERATIONS** 

Collective Task: 34-1-0004 Establish and Maintain MI Situational Awareness (MI Commander)

Reference(s)

FM 100-15 CORPS OPERATIONS

FM 101-5 STAFF ORGANIZATION AND OPERATIONS

FM 6-20-1 TACTICS, TECHNIQUES, AND PROCEDURES FOR THE FIELD ARTILLERY

**CANNON BATTALION** 

FM 6-20-2 TACTICS, TECHNIQUES, AND PROCEDURES FOR CORPS ARTILLERY,

DIVISION ARTILLERY, AND FIELD ARTILLERY BRIGADE HEADQUARTERS

FM 6-20-30 TACTICS, TECHNIQUES, AND PROCEDURES FOR FIRE SUPPORT FOR

CORPS AND DIVISION OPERATIONS

FM 6-60 TACTICS, TECHNIQUES, AND PROCEDURES FOR MULTIPLE LAUNCH

**ROCKET SYSTEM (MLRS) OPERATIONS** 

FM 71-100 DIVISION OPERATIONS

FM 71-3 THE ARMORED AND MECHANIZED INFANTRY BRIGADE

**Collective Task:** 34-1-0005 Coordinate and Control Battalion Moves

Reference(s)

FM 101-5 STAFF ORGANIZATION AND OPERATIONS

FM 34-10 Division Intelligence and Electronic Warfare Operations

FM 6-20-1 TACTICS, TECHNIQUES, AND PROCEDURES FOR THE FIELD ARTILLERY

**CANNON BATTALION** 

FM 6-50 TACTICS, TECHNIQUES, AND PROCEDURES FOR THE FIELD ARTILLERY

**CANNON BATTERY** 

FM 6-60 TACTICS, TECHNIQUES, AND PROCEDURES FOR MULTIPLE LAUNCH

**ROCKET SYSTEM (MLRS) OPERATIONS** 

**Collective Task:** 34-1-0010 Participate in the Operation Order Process (S-1)

Reference(s)

FM 101-5 STAFF ORGANIZATION AND OPERATIONS

FM 34-10 Division Intelligence and Electronic Warfare Operations

Collective Task: 34-1-0406 Develop the Battalion OPORD

Reference(s)

FM 101-5 STAFF ORGANIZATION AND OPERATIONS

FM 34-10 Division Intelligence and Electronic Warfare Operations

FM 34-25 CORPS INTELLIGENCE AND ELECTRONIC WARFARE OPERATIONS

Collective Task: 34-1-0407 Establish the Battalion Tactical Operations Center

Reference(s)

FM 101-5 STAFF ORGANIZATION AND OPERATIONS

FM 34-10 Division Intelligence and Electronic Warfare Operations

FM 34-25 CORPS INTELLIGENCE AND ELECTRONIC WARFARE OPERATIONS

Collective Task: 34-1-2032 Conduct Intelligence Functions for Deployment

Reference(s)

FM 101-5 STAFF ORGANIZATION AND OPERATIONS

FM 34-1 INTELLIGENCE AND ELECTRONIC WARFARE OPERATIONS

FM 34-10 Division Intelligence and Electronic Warfare Operations

FM 34-130 INTELLIGENCE PREPARATION OF THE BATTLEFIELD

FM 34-25 CORPS INTELLIGENCE AND ELECTRONIC WARFARE OPERATIONS

FM 34-3 Intelligence Analysis and Synthesis

FM 71-100 DIVISION OPERATIONS

Collective Task: 34-1-9011 Supervise MI Battalion IEW Operations During Mission Execution

Reference(s)

FM 100-5 OPERATIONS

FM 101-5 STAFF ORGANIZATION AND OPERATIONS

FM 34-10 Division Intelligence and Electronic Warfare Operations

FM 34-13 MILITARY INTELLIGENCE (MI) BATTALION, COMBAT ELECTRONIC

WARFARE INTELLIGENCE (CEWI) (DIV) LEADER'S HANDBOOK FOR

PLATOONS AND TEAMS

Collective Task: 34-7-2032 Conduct Intelligence Functions for Deployment (DIV)

Reference(s)

FM 101-5 STAFF ORGANIZATION AND OPERATIONS

FM 34-1 INTELLIGENCE AND ELECTRONIC WARFARE OPERATIONS

FM 34-10 Division Intelligence and Electronic Warfare Operations

FM 34-130 INTELLIGENCE PREPARATION OF THE BATTLEFIELD

FM 34-25 CORPS INTELLIGENCE AND ELECTRONIC WARFARE OPERATIONS

FM 34-3 Intelligence Analysis and Synthesis

FM 71-100 DIVISION OPERATIONS

Collective Task: 55-2-C324.34-0001 Conduct a Convoy

Reference(s)

FM 55-30 ARMY MOTOR TRANSPORT UNITS AND OPERATIONS

FM 9-16 EXPLOSIVE ORDNANCE RECONNAISSANCE

Collective Task: 71-3-C232.34-0001 Maintain Operations Security

Reference(s)

AR 380-5 DEPARTMENT OF THE ARMY INFORMATION SECURITY PROGRAM

AR 530-1 OPERATIONS SECURITY

FM 19-30 PHYSICAL SECURITY

FM 20-3 CAMOUFLAGE

FM 24-18	TACTICAL SINGLE-CHANNEL RADIO COMMUNICATIONS TECHNIQUES
FM 34-60	COUNTERINTELLIGENCE
FM 34-62	COUNTER SIGNAL INTELLIGENCE OPERATIONS
TM 11-5810-256-OP-2	OPERATING PROCEDURES FOR COMMUNICATIONS SECURITY EQUIPMENT TSEC/KY-57 IN WHEEL VEHICLES
TM 11-5810-256-OP-5	OPERATING PROCEDURES FOR COMMUNICATIONS SECURITY EQUIPMENT TSEC/KY-57 IN RETRANS

Figure 2-3. Collective Task to Supporting References.

## 03-2-C310.34-0001 Conduct a Chemical Survey

#### Enlisted MOS: COM Skill Level: 1

Individual Task(s)	
031-503-1013(SL1)	DECONTAMINATE YOURSELF AND INDIVIDUAL EQUIPMENT USING
	CHEMICAL DECONTAMINATING KITS
031-503-1015(SL1)	PROTECT YOURSELF FROM NBC INJURY/CONTAMINATION WITH THE
	APPROPRIATE MISSION-ORIENTED PROTECTIVE POSTURE (MOPP) GEAR
031-503-1035(SL1)	PROTECT YOURSELF FROM CHEMICAL/BIOLOGICAL CONTAMINATION
	USING YOUR ASSIGNED PROTECTIVE MASK
031-503-1037(SL1)	DETECT CHEMICAL AGENTS USING M8 OR M9 DETECTOR PAPER
071-326-0503(SL1)	Move Over, Through, or Around Obstacles (Except Minefields)

## Enlisted MOS: COM Skill Level: 2

Individual Task(s)	
031-503-1023(SL2)	PROTECT YOURSELF FROM NBC INJURY/CONTAMINATION WHEN CHANGING MISSION-ORIENTED PROTECTIVE POSTURE (MOPP) GEAR
031-503-2001(SL2)	IDENTIFY CHEMICAL AGENTS USING M256-SERIES CHEMICAL AGENT DETECTOR KIT
031-503-3002(SL2)	CONDUCT UNMASKING PROCEDURES
031-503-3004(SL2)	SUPERVISE THE CROSSING OF A CONTAMINATED AREA
031-503-3008(SL2)	IMPLEMENT MISSION-ORIENTED PROTECTIVE POSTURE
031-506-2061(SL2)	CONDUCT A MASK FIT TEST
850-001-2000(SL2)	Employ Accident Prevention Measures and Risk Mgt Process

#### Enlisted MOS: COM Skill Level: 3

Individual Task(s)

850-001-3001(SL3) Control Mission Safety Hazard

## Enlisted MOS: COM Skill Level: 4

Individual Task(s)

<sup>2-4. &</sup>lt;u>Individual Task to Collective Task Listing</u>. This listing (Figure 2-4), identifies the relationship that exists between the Collective Tasks in this publication and the Individual Tasks that support them.

850-001-4001(SL4) Integrate Risk Mgt Into Platoon

## 03-2-C312.34-0001 Conduct Thorough Decontamination Operations

## Enlisted MOS: COM Skill Level: 1

Individual Task(s)	
031-503-1013(SL1)	DECONTAMINATE YOURSELF AND INDIVIDUAL EQUIPMENT USING CHEMICAL DECONTAMINATING KITS
031-503-1015(SL1)	PROTECT YOURSELF FROM NBC INJURY/CONTAMINATION WITH THE APPROPRIATE MISSION-ORIENTED PROTECTIVE POSTURE (MOPP) GEAR
031-503-1019(SL1)	REACT TO CHEMICAL OR BIOLOGICAL HAZARD OR ATTACK
031-503-1035(SL1)	PROTECT YOURSELF FROM CHEMICAL/BIOLOGICAL CONTAMINATION USING YOUR ASSIGNED PROTECTIVE MASK
031-503-1036(SL1)	MAINTAIN YOUR ASSIGNED PROTECTIVE MASK
031-503-1037(SL1)	DETECT CHEMICAL AGENTS USING M8 OR M9 DETECTOR PAPER

## Enlisted MOS: COM Skill Level: 2

Individual Task(s)	
031-503-1023(SL2)	PROTECT YOURSELF FROM NBC INJURY/CONTAMINATION WHEN CHANGING MISSION-ORIENTED PROTECTIVE POSTURE (MOPP) GEAR
031-503-2001(SL2)	IDENTIFY CHEMICAL AGENTS USING M256-SERIES CHEMICAL AGENT DETECTOR KIT
031-503-3002(SL2)	CONDUCT UNMASKING PROCEDURES
031-503-3010(SL2)	SUPERVISE EMPLOYMENT OF NUCLEAR, BIOLOGICAL, OR CHEMICAL MARKERS
031-506-1053(SL2)	REPORT NBC INFORMATION USING NBC 4 REPORT
850-001-2000(SL2)	Employ Accident Prevention Measures and Risk Mgt Process

# Enlisted MOS: COM Skill Level: 3

Individual Task(s)

850-001-3001(SL3) Control Mission Safety Hazard

## Enlisted MOS: COM Skill Level: 4

Individual Task(s)

850-001-4001(SL4) Integrate Risk Mgt Into Platoon

## 03-3-C201.34-0001 Prepare for Operations Under Nuclear, Biological, and Chemical Conditions

# Enlisted MOS: COM Skill Level: 1

Individual Task(s)	
031-503-1015(SL1)	PROTECT YOURSELF FROM NBC INJURY/CONTAMINATION WITH THE
	APPROPRIATE MISSION-ORIENTED PROTECTIVE POSTURE (MOPP) GEAR
031-503-1035(SL1)	PROTECT YOURSELF FROM CHEMICAL/BIOLOGICAL CONTAMINATION
	USING YOUR ASSIGNED PROTECTIVE MASK
031-503-1036(SL1)	MAINTAIN YOUR ASSIGNED PROTECTIVE MASK
031-503-1037(SL1)	DETECT CHEMICAL AGENTS USING M8 OR M9 DETECTOR PAPER

Individual Task(s)	
031-503-1023(SL2)	PROTECT YOURSELF FROM NBC INJURY/CONTAMINATION WHEN
	CHANGING MISSION-ORIENTED PROTECTIVE POSTURE (MOPP) GEAR
031-503-3004(SL2)	SUPERVISE THE CROSSING OF A CONTAMINATED AREA
031-503-3008(SL2)	IMPLEMENT MISSION-ORIENTED PROTECTIVE POSTURE
031-503-3010(SL2)	SUPERVISE EMPLOYMENT OF NUCLEAR, BIOLOGICAL, OR CHEMICAL MARKERS
031-503-4002(SL2)	SUPERVISE UNIT PREPARATION FOR NBC ATTACK
850-001-2000(SL2)	Employ Accident Prevention Measures and Risk Mgt Process

## Enlisted MOS: COM Skill Level: 3

Individual Task(s)

850-001-3001(SL3) Control Mission Safety Hazard

## Enlisted MOS: COM Skill Level: 4

Individual Task(s)

850-001-4001(SL4) Integrate Risk Mgt Into Platoon

## 03-3-C202.34-0001 Prepare for a Chemical Attack

#### Enlisted MOS: COM Skill Level: 1

Individual Task(s)	
031-503-1015(SL1)	PROTECT YOURSELF FROM NBC INJURY/CONTAMINATION WITH THE APPROPRIATE MISSION-ORIENTED PROTECTIVE POSTURE (MOPP) GEAR
031-503-1019(SL1)	REACT TO CHEMICAL OR BIOLOGICAL HAZARD OR ATTACK
031-503-1035(SL1)	PROTECT YOURSELF FROM CHEMICAL/BIOLOGICAL CONTAMINATION USING YOUR ASSIGNED PROTECTIVE MASK
031-503-1037(SL1)	DETECT CHEMICAL AGENTS USING M8 OR M9 DETECTOR PAPER

## Enlisted MOS: COM Skill Level: 2

Individual Task(s)	
031-503-1023(SL2)	PROTECT YOURSELF FROM NBC INJURY/CONTAMINATION WHEN CHANGING MISSION-ORIENTED PROTECTIVE POSTURE (MOPP) GEAR
031-503-2001(SL2)	IDENTIFY CHEMICAL AGENTS USING M256-SERIES CHEMICAL AGENT DETECTOR KIT
031-503-3008(SL2)	IMPLEMENT MISSION-ORIENTED PROTECTIVE POSTURE
031-503-3010(SL2)	SUPERVISE EMPLOYMENT OF NUCLEAR, BIOLOGICAL, OR CHEMICAL MARKERS
031-503-4002(SL2)	SUPERVISE UNIT PREPARATION FOR NBC ATTACK
850-001-2000(SL2)	Employ Accident Prevention Measures and Risk Mgt Process

#### Enlisted MOS: COM Skill Level: 3

Individual Task(s)

850-001-3001(SL3) Control Mission Safety Hazard

Individual Task(s)

850-001-4001(SL4) Integrate Risk Mgt Into Platoon

## 03-3-C203.34-0001 Respond to a Chemical Attack

## Enlisted MOS: COM Skill Level: 1

Individual Task(s)	
031-503-1013(SL1)	DECONTAMINATE YOURSELF AND INDIVIDUAL EQUIPMENT USING CHEMICAL DECONTAMINATING KITS
031-503-1015(SL1)	PROTECT YOURSELF FROM NBC INJURY/CONTAMINATION WITH THE APPROPRIATE MISSION-ORIENTED PROTECTIVE POSTURE (MOPP) GEAR
031-503-1019(SL1)	REACT TO CHEMICAL OR BIOLOGICAL HAZARD OR ATTACK
031-503-1035(SL1)	PROTECT YOURSELF FROM CHEMICAL/BIOLOGICAL CONTAMINATION USING YOUR ASSIGNED PROTECTIVE MASK
031-503-1037(SL1)	DETECT CHEMICAL AGENTS USING M8 OR M9 DETECTOR PAPER
081-831-1000(SL1)	EVALUATE A CASUALTY
081-831-1044(SL1)	PERFORM FIRST AID FOR NERVE AGENT INJURY
081-831-1046(SL1)	TRANSPORT A CASUALTY

#### Enlisted MOS: COM Skill Level: 2

Individual Task(s)	
031-503-2001(SL2)	IDENTIFY CHEMICAL AGENTS USING M256-SERIES CHEMICAL AGENT DETECTOR KIT
031-503-3002(SL2)	CONDUCT UNMASKING PROCEDURES
031-503-3004(SL2)	SUPERVISE THE CROSSING OF A CONTAMINATED AREA
031-503-3005(SL2)	SUBMIT NBC 1 REPORT
031-503-3008(SL2)	IMPLEMENT MISSION-ORIENTED PROTECTIVE POSTURE
031-503-3010(SL2)	SUPERVISE EMPLOYMENT OF NUCLEAR, BIOLOGICAL, OR CHEMICAL MARKERS
081-831-0101(SL2)	REQUEST MEDICAL EVACUATION
081-831-1054(SL2)	EVACUATE CASUALTIES
805C-PAD-2060(SL2	Report Casualties
850-001-2000(SL2)	Employ Accident Prevention Measures and Risk Mgt Process

## Enlisted MOS: COM Skill Level: 3

Individual Task(s)

850-001-3001(SL3) Control Mission Safety Hazard

## Enlisted MOS: COM Skill Level: 4

Individual Task(s)

850-001-4001(SL4) Integrate Risk Mgt Into Platoon

## 03-3-C205.34-0001 Prepare for a Friendly Nuclear Strike

Individual Task(s)

031-503-1015(SL1) PROTECT YOURSELF FROM NBC INJURY/CONTAMINATION WITH THE

APPROPRIATE MISSION-ORIENTED PROTECTIVE POSTURE (MOPP) GEAR

031-503-1018(SL1) REACT TO NUCLEAR HAZARD OR ATTACK

#### Enlisted MOS: COM Skill Level: 2

Individual Task(s)

031-503-1023(SL2) PROTECT YOURSELF FROM NBC INJURY/CONTAMINATION WHEN

CHANGING MISSION-ORIENTED PROTECTIVE POSTURE (MOPP) GEAR

031-503-3010(SL2) SUPERVISE EMPLOYMENT OF NUCLEAR, BIOLOGICAL, OR CHEMICAL

**MARKERS** 

031-503-4002(SL2) SUPERVISE UNIT PREPARATION FOR NBC ATTACK

850-001-2000(SL2) Employ Accident Prevention Measures and Risk Mgt Process

#### Enlisted MOS: COM Skill Level: 3

Individual Task(s)

031-503-3006 SUPERVISE RADIATION MONITORING

850-001-3001(SL3) Control Mission Safety Hazard

#### Enlisted MOS: COM Skill Level: 4

Individual Task(s)

850-001-4001(SL4) Integrate Risk Mgt Into Platoon

## 03-3-C206.34-0001 Prepare for Nuclear Attack

#### Enlisted MOS: COM Skill Level: 1

Individual Task(s)

031-503-1015(SL1) PROTECT YOURSELF FROM NBC INJURY/CONTAMINATION WITH THE

APPROPRIATE MISSION-ORIENTED PROTECTIVE POSTURE (MOPP) GEAR

031-503-1018(SL1) REACT TO NUCLEAR HAZARD OR ATTACK

071-326-0513(SL1) Select Temporary Fighting Positions 081-831-1007(SL1) PERFORM FIRST AID FOR BURNS

#### Enlisted MOS: COM Skill Level: 2

Individual Task(s)

031-503-1023(SL2) PROTECT YOURSELF FROM NBC INJURY/CONTAMINATION WHEN

CHANGING MISSION-ORIENTED PROTECTIVE POSTURE (MOPP) GEAR

031-503-2023(SL2) MEASURE RADIATION DOSE RATE AND TOTAL DOSE

031-503-3005(SL2) SUBMIT NBC 1 REPORT

031-503-3010(SL2) SUPERVISE EMPLOYMENT OF NUCLEAR, BIOLOGICAL, OR CHEMICAL

**MARKERS** 

031-503-4002(SL2) SUPERVISE UNIT PREPARATION FOR NBC ATTACK

031-506-1053(SL2) REPORT NBC INFORMATION USING NBC 4 REPORT

850-001-2000(SL2) Employ Accident Prevention Measures and Risk Mgt Process

Individual Task(s)

850-001-3001(SL3) Control Mission Safety Hazard

## Enlisted MOS: COM Skill Level: 4

Individual Task(s)

850-001-4001(SL4) Integrate Risk Mgt Into Platoon

## 03-3-C208.34-0001 Cross a Radiologically Contaminated Area

#### Enlisted MOS: COM Skill Level: 1

Individual Task(s)	
031-503-1015(SL1)	PROTECT YOURSELF FROM NBC INJURY/CONTAMINATION WITH THE APPROPRIATE MISSION-ORIENTED PROTECTIVE POSTURE (MOPP) GEAR
031-503-1018(SL1)	REACT TO NUCLEAR HAZARD OR ATTACK
,	
071-326-0503(SL1)	Move Over, Through, or Around Obstacles (Except Minefields)
071-329-1006(SL1)	Navigate from One Point on the Ground to Another Point While Dismounted
071-329-1030(SL1)	Navigate from One Point on the Ground to Another Point While Mounted

#### Enlisted MOS: COM Skill Level: 2

Individual Task(s)	
031-503-1023(SL2)	PROTECT YOURSELF FROM NBC INJURY/CONTAMINATION WHEN
	CHANGING MISSION-ORIENTED PROTECTIVE POSTURE (MOPP) GEAR
031-503-2023(SL2)	MEASURE RADIATION DOSE RATE AND TOTAL DOSE
031-503-3004(SL2)	SUPERVISE THE CROSSING OF A CONTAMINATED AREA
031-503-3010(SL2)	SUPERVISE EMPLOYMENT OF NUCLEAR, BIOLOGICAL, OR CHEMICAL MARKERS
805C-PAD-2060(SL2	Report Casualties
850-001-2000(SL2)	Employ Accident Prevention Measures and Risk Mgt Process

# Enlisted MOS: COM Skill Level: 3

Individual Task(s)

850-001-3001(SL3) Control Mission Safety Hazard

## Enlisted MOS: COM Skill Level: 4

Individual Task(s)

850-001-4001(SL4) Integrate Risk Mgt Into Platoon

# 03-3-C209.34-0001 React to Smoke Operations

#### Enlisted MOS: COM Skill Level: 1

Individual Task(s)

071-326-0503(SL1) Move Over, Through, or Around Obstacles (Except Minefields)

071-326-0510(SL1) React to Indirect Fire While Dismounted

React to Indirect Fire While Mounted 071-326-3002(SL1)

Enlisted MOS: COM Skill Level: 2

Individual Task(s)

850-001-2000(SL2) Employ Accident Prevention Measures and Risk Mgt Process

Enlisted MOS: COM Skill Level: 3

Individual Task(s)

850-001-3001(SL3) Control Mission Safety Hazard

Enlisted MOS: COM Skill Level: 4

Individual Task(s)

850-001-4001(SL4) Integrate Risk Mgt Into Platoon

#### 03-3-C222.34-0001 Respond to the Residual Effects of a Nuclear Attack

#### Enlisted MOS: COM Skill Level: 1

Individual Task(s) 031-503-1015(SL1) PROTECT YOURSELF FROM NBC INJURY/CONTAMINATION WITH THE APPROPRIATE MISSION-ORIENTED PROTECTIVE POSTURE (MOPP) GEAR 031-503-1018(SL1) REACT TO NUCLEAR HAZARD OR ATTACK 081-831-1005(SL1) PERFORM FIRST AID TO PREVENT OR CONTROL SHOCK 081-831-1007(SL1) PERFORM FIRST AID FOR BURNS

#### Enlisted MOS: COM Skill Level: 2

Individual Task(s) MEASURE RADIATION DOSE RATE AND TOTAL DOSE 031-503-2023(SL2) 031-503-4002(SL2) SUPERVISE UNIT PREPARATION FOR NBC ATTACK REPORT NBC INFORMATION USING NBC 4 REPORT 031-506-1053(SL2) 805C-PAD-2060(SL2 Report Casualties 805C-PAD-2461(SL2 Maintain Accountability of Personnel (Status Report)

850-001-2000(SL2) Employ Accident Prevention Measures and Risk Mgt Process

## Enlisted MOS: COM Skill Level: 3

Individual Task(s)

SUPERVISE RADIATION MONITORING 031-503-3006

Control Mission Safety Hazard 850-001-3001(SL3)

#### Enlisted MOS: COM Skill Level: 4

Individual Task(s)

CONTROL UNIT RADIATION EXPOSURE 031-503-4003

850-001-4001(SL4) Integrate Risk Mgt Into Platoon

## 03-3-C223.34-0001 Respond to the Initial Effects of a Nuclear Attack

## Enlisted MOS: COM Skill Level: 1

Individual Task(s)	
031-503-1013(SL1)	DECONTAMINATE YOURSELF AND INDIVIDUAL EQUIPMENT USING CHEMICAL DECONTAMINATING KITS
031-503-1015(SL1)	PROTECT YOURSELF FROM NBC INJURY/CONTAMINATION WITH THE APPROPRIATE MISSION-ORIENTED PROTECTIVE POSTURE (MOPP) GEAR
031-503-1018(SL1)	REACT TO NUCLEAR HAZARD OR ATTACK
081-831-1000(SL1)	EVALUATE A CASUALTY
081-831-1005(SL1)	PERFORM FIRST AID TO PREVENT OR CONTROL SHOCK
081-831-1007(SL1)	PERFORM FIRST AID FOR BURNS
081-831-1016	PUT ON A FIELD OR PRESSURE DRESSING
081-831-1017	PUT ON A TOURNIQUET
081-831-1025(SL1)	PERFORM FIRST AID FOR AN OPEN ABDOMINAL WOUND
081-831-1033(SL1)	PERFORM FIRST AID FOR AN OPEN HEAD WOUND
081-831-1034(SL1)	PERFORM FIRST AID FOR A SUSPECTED FRACTURE
081-831-1042(SL1)	PERFORM MOUTH-TO-MOUTH RESUSCITATION
081-831-1046(SL1)	TRANSPORT A CASUALTY

## Enlisted MOS: COM Skill Level: 2

Individual Task(s)	
031-503-1023(SL2)	PROTECT YOURSELF FROM NBC INJURY/CONTAMINATION WHEN
	CHANGING MISSION-ORIENTED PROTECTIVE POSTURE (MOPP) GEAR
031-503-2023(SL2)	MEASURE RADIATION DOSE RATE AND TOTAL DOSE
031-503-3005(SL2)	SUBMIT NBC 1 REPORT
031-503-3008(SL2)	IMPLEMENT MISSION-ORIENTED PROTECTIVE POSTURE
031-503-3010(SL2)	SUPERVISE EMPLOYMENT OF NUCLEAR, BIOLOGICAL, OR CHEMICAL MARKERS
031-503-4002(SL2)	SUPERVISE UNIT PREPARATION FOR NBC ATTACK
081-831-0101(SL2)	REQUEST MEDICAL EVACUATION
081-831-1054(SL2)	EVACUATE CASUALTIES
091-CLT-4029(SL2)	Supervise Preventive Maintenance Checks and Services (PMCS)
101-92Y-0006(SL2)	Inspect equipment for accountability, cleanliness, and serviceability
805C-PAD-2060(SL2	Report Casualties
805C-PAD-2461(SL2	Maintain Accountability of Personnel (Status Report)
850-001-2000(SL2)	Employ Accident Prevention Measures and Risk Mgt Process

## Enlisted MOS: COM Skill Level: 3

Individual Task(s)

031-503-3006 SUPERVISE RADIATION MONITORING

850-001-3001(SL3) Control Mission Safety Hazard

#### Enlisted MOS: COM Skill Level: 4

Individual Task(s)

031-503-4003 CONTROL UNIT RADIATION EXPOSURE

091-CLT-3009(SL4) Supervise Maintenance Operations 850-001-4001(SL4) Integrate Risk Mgt Into Platoon

## 03-3-C224.34-0001 Conduct Operational Decontamination

#### Enlisted MOS: COM Skill Level: 1

Individual Task(s)	
031-503-1013(SL1)	DECONTAMINATE YOURSELF AND INDIVIDUAL EQUIPMENT USING CHEMICAL DECONTAMINATING KITS
031-503-1015(SL1)	PROTECT YOURSELF FROM NBC INJURY/CONTAMINATION WITH THE APPROPRIATE MISSION-ORIENTED PROTECTIVE POSTURE (MOPP) GEAR
031-503-1024	REPLACE CANISTER ON YOUR M40-SERIES PROTECTIVE MASK
031-503-1034	DECONTAMINATE YOUR INDIVIDUAL EQUIPMENT USING THE M295 INDIVIDUAL EQUIPMENT DECONTAMINATION KIT (IEDK)
031-503-1035(SL1)	PROTECT YOURSELF FROM CHEMICAL/BIOLOGICAL CONTAMINATION USING YOUR ASSIGNED PROTECTIVE MASK
031-503-1036(SL1)	MAINTAIN YOUR ASSIGNED PROTECTIVE MASK
031-503-1037(SL1)	DETECT CHEMICAL AGENTS USING M8 OR M9 DETECTOR PAPER
071-329-1000	IDENTIFY TOPOGRAPHIC SYMBOLS ON A MILITARY MAP
071-329-1001	IDENTIFY TERRAIN FEATURES ON A MAP
071-329-1008	MEASURE DISTANCE ON A MAP
081-831-1044(SL1)	PERFORM FIRST AID FOR NERVE AGENT INJURY
113-571-1022	PERFORM VOICE COMMUNICATIONS
113-600-2001(SL1)	Communicate Via a Tactical Telephone
113-637-2001(SL1)	Communicate via a Tactical Radio

#### Enlisted MOS: COM Skill Level: 2

Individual Task(s)	
031-503-1023(SL2)	PROTECT YOURSELF FROM NBC INJURY/CONTAMINATION WHEN CHANGING MISSION-ORIENTED PROTECTIVE POSTURE (MOPP) GEAR
031-503-2001(SL2)	IDENTIFY CHEMICAL AGENTS USING M256-SERIES CHEMICAL AGENT DETECTOR KIT
031-503-3002(SL2)	CONDUCT UNMASKING PROCEDURES
031-503-3008(SL2)	IMPLEMENT MISSION-ORIENTED PROTECTIVE POSTURE
031-503-3010(SL2)	SUPERVISE EMPLOYMENT OF NUCLEAR, BIOLOGICAL, OR CHEMICAL MARKERS
031-506-1053(SL2)	REPORT NBC INFORMATION USING NBC 4 REPORT
071-329-1004	DETERMINE THE ELEVATION OF A POINT ON THE GROUND USING A MAP
091-CLT-4029(SL2)	Supervise Preventive Maintenance Checks and Services (PMCS)
101-92Y-0006(SL2)	Inspect equipment for accountability, cleanliness, and serviceability
113-573-8006	USE AN AUTOMATED SIGNAL OPERATION INSTRUCTION (SOI)
850-001-2000(SL2)	Employ Accident Prevention Measures and Risk Mgt Process

## Enlisted MOS: COM Skill Level: 3

Individual Task(s)

031-503-3006 SUPERVISE RADIATION MONITORING
031-507-3003 SUPERVISE HASTY DECONTAMINATION

850-001-3001(SL3) Control Mission Safety Hazard

Enlisted MOS: COM Skill Level: 4

Individual Task(s)

091-CLT-3009(SL4) Supervise Maintenance Operations 850-001-4001(SL4) Integrate Risk Mgt Into Platoon

## 03-3-C225.34-0001 Conduct Chemical Reconnaissance

#### Enlisted MOS: COM Skill Level: 1

Individual Task(s)	
031-503-1013(SL1)	DECONTAMINATE YOURSELF AND INDIVIDUAL EQUIPMENT USING CHEMICAL DECONTAMINATING KITS
031-503-1015(SL1)	PROTECT YOURSELF FROM NBC INJURY/CONTAMINATION WITH THE APPROPRIATE MISSION-ORIENTED PROTECTIVE POSTURE (MOPP) GEAR
031-503-1019(SL1)	REACT TO CHEMICAL OR BIOLOGICAL HAZARD OR ATTACK
031-503-1035(SL1)	PROTECT YOURSELF FROM CHEMICAL/BIOLOGICAL CONTAMINATION USING YOUR ASSIGNED PROTECTIVE MASK
031-503-1036(SL1)	MAINTAIN YOUR ASSIGNED PROTECTIVE MASK
031-503-1037(SL1)	DETECT CHEMICAL AGENTS USING M8 OR M9 DETECTOR PAPER
071-326-0503(SL1)	Move Over, Through, or Around Obstacles (Except Minefields)

#### Enlisted MOS: COM Skill Level: 2

Individual Task(s)	
031-503-1023(SL2)	PROTECT YOURSELF FROM NBC INJURY/CONTAMINATION WHEN CHANGING MISSION-ORIENTED PROTECTIVE POSTURE (MOPP) GEAR
031-503-2001(SL2)	IDENTIFY CHEMICAL AGENTS USING M256-SERIES CHEMICAL AGENT DETECTOR KIT
031-503-3002(SL2)	CONDUCT UNMASKING PROCEDURES
031-503-3004(SL2)	SUPERVISE THE CROSSING OF A CONTAMINATED AREA
031-503-3008(SL2)	IMPLEMENT MISSION-ORIENTED PROTECTIVE POSTURE
031-503-3010(SL2)	SUPERVISE EMPLOYMENT OF NUCLEAR, BIOLOGICAL, OR CHEMICAL MARKERS
031-506-1053(SL2)	REPORT NBC INFORMATION USING NBC 4 REPORT
850-001-2000(SL2)	Employ Accident Prevention Measures and Risk Mgt Process

# Enlisted MOS: COM Skill Level: 3

Individual Task(s)

850-001-3001(SL3) Control Mission Safety Hazard

Enlisted MOS: COM Skill Level: 4

Individual Task(s)

850-001-4001(SL4) Integrate Risk Mgt Into Platoon

# 03-3-C226.34-0001 Cross a Chemically Contaminated Area

#### Enlisted MOS: COM Skill Level: 1

Individual Task(s)

031-503-1013(SL1) DECONTAMINATE YOURSELF AND INDIVIDUAL EQUIPMENT USING

CHEMICAL DECONTAMINATING KITS

031-503-1015(SL1)	PROTECT YOURSELF FROM NBC INJURY/CONTAMINATION WITH THE APPROPRIATE MISSION-ORIENTED PROTECTIVE POSTURE (MOPP) GEAR
031-503-1019(SL1)	REACT TO CHEMICAL OR BIOLOGICAL HAZARD OR ATTACK
031-503-1035(SL1)	PROTECT YOURSELF FROM CHEMICAL/BIOLOGICAL CONTAMINATION USING YOUR ASSIGNED PROTECTIVE MASK
031-503-1036(SL1)	MAINTAIN YOUR ASSIGNED PROTECTIVE MASK
031-503-1037(SL1)	DETECT CHEMICAL AGENTS USING M8 OR M9 DETECTOR PAPER
071-326-0503(SL1)	Move Over, Through, or Around Obstacles (Except Minefields)
071-329-1006(SL1)	Navigate from One Point on the Ground to Another Point While Dismounted
071-329-1030(SL1)	Navigate from One Point on the Ground to Another Point While Mounted
081-831-1000(SL1)	EVALUATE A CASUALTY
081-831-1044(SL1)	PERFORM FIRST AID FOR NERVE AGENT INJURY

Individual Task(s)	
031-503-1023(SL2)	PROTECT YOURSELF FROM NBC INJURY/CONTAMINATION WHEN CHANGING MISSION-ORIENTED PROTECTIVE POSTURE (MOPP) GEAR
031-503-2001(SL2)	IDENTIFY CHEMICAL AGENTS USING M256-SERIES CHEMICAL AGENT DETECTOR KIT
031-503-3002(SL2)	CONDUCT UNMASKING PROCEDURES
031-503-3004(SL2)	SUPERVISE THE CROSSING OF A CONTAMINATED AREA
031-503-3008(SL2)	IMPLEMENT MISSION-ORIENTED PROTECTIVE POSTURE
031-503-3010(SL2)	SUPERVISE EMPLOYMENT OF NUCLEAR, BIOLOGICAL, OR CHEMICAL MARKERS
031-506-1053(SL2)	REPORT NBC INFORMATION USING NBC 4 REPORT
081-831-1054(SL2)	EVACUATE CASUALTIES
805C-PAD-2060(SL2	Report Casualties
850-001-2000(SL2)	Employ Accident Prevention Measures and Risk Mgt Process

# Enlisted MOS: COM Skill Level: 3

Individual Task(s)

031-503-3004 SUPERVISE THE CROSSING OF A CONTAMINATED AREA

850-001-3001(SL3) Control Mission Safety Hazard

## Enlisted MOS: COM Skill Level: 4

Individual Task(s)

850-001-4001(SL4) Integrate Risk Mgt Into Platoon

## Officer MOS: COM Skill Level: Pre-Commissioned

Individual Task(s)

04-3303.01-0034 Navigate Using a Map and Compass

# 05-2-C301.34-0001 Camouflage Vehicles and Equipment

## Enlisted MOS: COM Skill Level: 1

Individual Task(s)

052-191-1361(SL1) CAMOUFLAGE YOURSELF AND YOUR INDIVIDUAL EQUIPMENT

052-191-1362(SL1) CAMOUFLAGE EQUIPMENT

071-331-0815(SL1) Practice Noise, Light, and Litter Discipline

301-371-1050(SL1) IMPLEMENT OPERATIONS SECURITY (OPSEC) MEASURES

Enlisted MOS: COM Skill Level: 2

Individual Task(s)

850-001-2000(SL2) Employ Accident Prevention Measures and Risk Mgt Process

Enlisted MOS: COM Skill Level: 3

Individual Task(s)

850-001-3001(SL3) Control Mission Safety Hazard

Enlisted MOS: COM Skill Level: 4

Individual Task(s)

850-001-4001(SL4) Integrate Risk Mgt Into Platoon

05-3-0210.34-0001 Disable Critical Equipment/Material

Enlisted MOS: COM Skill Level: 1

Individual Task(s)

301-371-1050(SL1) IMPLEMENT OPERATIONS SECURITY (OPSEC) MEASURES

301-371-1052(SL1) PROTECT CLASSIFIED INFORMATION AND MATERIAL

Enlisted MOS: COM Skill Level: 2

Individual Task(s)

850-001-2000(SL2) Employ Accident Prevention Measures and Risk Mgt Process

Enlisted MOS: COM Skill Level: 3

Individual Task(s)

805C-PAD-3591(SL3 Protect Classified Information and Materials

850-001-3001(SL3) Control Mission Safety Hazard

Enlisted MOS: COM Skill Level: 4

Individual Task(s)

850-001-4001(SL4) Integrate Risk Mgt Into Platoon

05-3-0301.34-0001 Construct Wire Entanglements

Enlisted MOS: COM Skill Level: 2

Individual Task(s)

850-001-2000(SL2) Employ Accident Prevention Measures and Risk Mgt Process

Individual Task(s)

052-195-3066(SL3) DIRECT CONSTRUCTION OF NONEXPLOSIVE OBSTACLES

850-001-3001(SL3) Control Mission Safety Hazard

#### Enlisted MOS: COM Skill Level: 4

Individual Task(s)

159-200-2020(SL4) Integrate threat capabilities into mission planning.

850-001-4001(SL4) Integrate Risk Mgt Into Platoon

### Officer MOS: COM Skill Level: Pre-Commissioned

Individual Task(s)

01-1940.00-1001 Supervise Construction of Obstacles

#### 05-3-C230.34-0001 Construct a Protective Obstacle

### **Enlisted MOS: COM Skill Level: 1**

Individual	Task	S	)
------------	------	---	---

071-008-0007(SL1) Engage Targets with an M16A1 or M16A2 Rifle Using an AN/PAS-13 Series

Thermal Sight

071-010-0006(SL1) Engage Targets with an M249 Machine Gun

071-315-2308(SL1) Engage Targets with an M16A1 or M16A2 Rifle Using a Night Vision Sight

AN/PVS-4

071-325-4425(SL1) Employ an M18A1 Claymore Mine

071-326-5703(SL1) Construct Individual Fighting Positions

071-331-0804(SL1) Perform Surveillance Without the Aid of Electronic Devices

071-331-0852 CLEAR A FIELD OF FIRE

071-710-0006(SL1) Plan Use of Night Vision Devices

# Enlisted MOS: COM Skill Level: 2

Individual Task(s)

071-326-5704(SL2) Supervise Construction of a Fighting Position

071-326-5705(SL2) Establish an Observation Post 071-430-0002(SL2) Conduct a Defense by a Squad

850-001-2000(SL2) Employ Accident Prevention Measures and Risk Mgt Process

#### Enlisted MOS: COM Skill Level: 3

Individual Task(s)

052-195-3066(SL3) DIRECT CONSTRUCTION OF NONEXPLOSIVE OBSTACLES

071-410-0019(SL3) Control Organic Fires

850-001-3001(SL3) Control Mission Safety Hazard

#### Enlisted MOS: COM Skill Level: 4

Individual Task(s)

071-430-0006(SL4) Conduct a Defense by a Platoon

159-200-2020(SL4) Integrate threat capabilities into mission planning.

850-001-4001(SL4) Integrate Risk Mgt Into Platoon

#### Officer MOS: COM Skill Level: Pre-Commissioned

Individual Task(s)

01-1940.00-1001 Supervise Construction of Obstacles

#### 05-5-0302.34-0001 Prepare Crew Served Weapons Fighting Positions

#### Enlisted MOS: COM Skill Level: 1

Individual Task(s)

052-191-1361(SL1) CAMOUFLAGE YOURSELF AND YOUR INDIVIDUAL EQUIPMENT

071-022-0015(SL1) Prepare a Range Card for a Caliber .50 M2 Machine Gun

071-312-3007(SL1) Prepare a Range Card for an M60 Machine Gun 071-312-4032(SL1) Prepare a Range Card for an M249 Machine Gun

071-331-0852 CLEAR A FIELD OF FIRE

#### Enlisted MOS: COM Skill Level: 2

Individual Task(s)

071-326-5704(SL2) Supervise Construction of a Fighting Position

071-430-0002(SL2) Conduct a Defense by a Squad

850-001-2000(SL2) Employ Accident Prevention Measures and Risk Mgt Process

# Enlisted MOS: COM Skill Level: 3

Individual Task(s)

850-001-3001(SL3) Control Mission Safety Hazard

#### Enlisted MOS: COM Skill Level: 4

Individual Task(s)

071-430-0006(SL4) Conduct a Defense by a Platoon

159-200-2020(SL4) Integrate threat capabilities into mission planning.

850-001-4001(SL4) Integrate Risk Mgt Into Platoon

## 07-2-C314.34-0001 Establish Company Defensive Position

#### Enlisted MOS: COM Skill Level: 1

Individual Task(s)

071-008-0007(SL1) Engage Targets with an M16A1 or M16A2 Rifle Using an AN/PAS-13 Series

Thermal Sight

071-010-0006(SL1) Engage Targets with an M249 Machine Gun

071-022-0015(SL1) Prepare a Range Card for a Caliber .50 M2 Machine Gun

071-100-0003(SL1) Engage Targets with an M4 or M4A1 Carbine 071-311-2130(SL1) Engage Targets with an M203 Grenade Launcher

071-312-3007(SL1)	Prepare a Range Card for an M60 Machine Gun
071-312-3031(SL1)	Engage Targets with an M60 Machine Gun
071-312-4032(SL1)	Prepare a Range Card for an M249 Machine Gun
071-315-2308(SL1)	Engage Targets with an M16A1 or M16A2 Rifle Using a Night Vision Sight AN/PVS-4
071-325-4407(SL1)	Employ Hand Grenades
071-325-4425(SL1)	Employ an M18A1 Claymore Mine
071-326-0510(SL1)	React to Indirect Fire While Dismounted
071-326-3002(SL1)	React to Indirect Fire While Mounted
071-326-5703(SL1)	Construct Individual Fighting Positions
071-331-0804(SL1)	Perform Surveillance Without the Aid of Electronic Devices
071-331-0815(SL1)	Practice Noise, Light, and Litter Discipline
071-710-0006(SL1)	Plan Use of Night Vision Devices
081-831-1000(SL1)	EVALUATE A CASUALTY
081-831-1005(SL1)	PERFORM FIRST AID TO PREVENT OR CONTROL SHOCK
081-831-1025(SL1)	PERFORM FIRST AID FOR AN OPEN ABDOMINAL WOUND
081-831-1026(SL1)	PERFORM FIRST AID FOR AN OPEN CHEST WOUND
081-831-1032(SL1)	PERFORM FIRST AID FOR BLEEDING OF AN EXTREMITY
081-831-1033(SL1)	PERFORM FIRST AID FOR AN OPEN HEAD WOUND
081-831-1034(SL1)	PERFORM FIRST AID FOR A SUSPECTED FRACTURE
081-831-1042(SL1)	PERFORM MOUTH-TO-MOUTH RESUSCITATION
081-831-1046(SL1)	TRANSPORT A CASUALTY

Individual Task(s)	
061-283-6003(SL2)	ADJUST INDIRECT FIRE
071-326-5704(SL2)	Supervise Construction of a Fighting Position
071-326-5705(SL2)	Establish an Observation Post
071-430-0002(SL2)	Conduct a Defense by a Squad
081-831-0101(SL2)	REQUEST MEDICAL EVACUATION
081-831-1054(SL2)	EVACUATE CASUALTIES
441-091-2000(SL2)	Defend Against Air Attack (Active)
805C-PAD-2060(SL2	Report Casualties
805C-PAD-2461(SL2	Maintain Accountability of Personnel (Status Report)
850-001-2000(SL2)	Employ Accident Prevention Measures and Risk Mgt Process

# Enlisted MOS: COM Skill Level: 3

Individual Task(s)	
052-195-3066(SL3)	DIRECT CONSTRUCTION OF NONEXPLOSIVE OBSTACLES
071-410-0019(SL3)	Control Organic Fires
071-430-0003(SL3)	Consolidate a Squad Following Enemy Contact While in the Defense
071-430-0004(SL3)	Reorganize a Squad Following Enemy Contact While in the Defense
101-92Y-0002(SL3)	Plan Tactical Re-Supply Operations
441-091-3000(SL3)	Supervise the Implementation of Air Defense Measures
850-001-3001(SL3)	Control Mission Safety Hazard

# Enlisted MOS: COM Skill Level: 4

Individual Task(s)

071-326-5775(SL4) Coordinate with an Adjacent Platoon

071-430-0006(SL4)	Conduct a Defense by a Platoon
071-430-0007(SL4)	Consolidate a Platoon Following Enemy Contact While in the Defense
071-430-0008(SL4)	Reorganize a Platoon Following Enemy Contact While in the Defense
159-200-2020(SL4)	Integrate threat capabilities into mission planning.
191-379-5402(SL4)	PREPARE A PATROL DISTRIBUTION PLAN
191-380-0109(SL4)	PLAN PATROL ACTIVITIES
850-001-4001(SL4)	Integrate Risk Mgt Into Platoon

## Officer MOS: COM Skill Level: Pre-Commissioned

Individual Task(s)	
01-3301.02-0011	Defend a Company Position
04-3302.01-0003	Conduct a Reconnaissance
04-3306.01-0008	Analyze Terrain

# 07-3-C211.34-0001 Move Tactically

#### Enlisted MOS: COM Skill Level: 1

Individual Task(s)	
071-326-0502(SL1)	Move Under Direct Fire
071-326-0503(SL1)	Move Over, Through, or Around Obstacles (Except Minefields)
071-326-0510(SL1)	React to Indirect Fire While Dismounted
071-326-3002(SL1)	React to Indirect Fire While Mounted
071-329-1006(SL1)	Navigate from One Point on the Ground to Another Point While Dismounted
071-329-1030(SL1)	Navigate from One Point on the Ground to Another Point While Mounted

## Enlisted MOS: COM Skill Level: 2

Inc	livic	lua	Γasl	k(	S	)

071-326-0515 SELECT A MOVEMENT ROUTE USING A MAP

850-001-2000(SL2) Employ Accident Prevention Measures and Risk Mgt Process

# Enlisted MOS: COM Skill Level: 3

Individual Task(s)

850-001-3001(SL3) Control Mission Safety Hazard

## Enlisted MOS: COM Skill Level: 4

Individual Task(s)

071-326-5630 CONDUCT MOVEMENT TECHNIQUES BY A PLATOON

191-380-0109(SL4) PLAN PATROL ACTIVITIES 850-001-4001(SL4) Integrate Risk Mgt Into Platoon

### Officer MOS: COM Skill Level: Pre-Commissioned

Individual Task(s)

04-3306.01-0001 Control Movement Techniques

# 07-3-C212.34-0001 Defend Unit Position

# Enlisted MOS: COM Skill Level: 1

Individual Task(s)	
071-008-0007(SL1)	Engage Targets with an M16A1 or M16A2 Rifle Using an AN/PAS-13 Series Thermal Sight
071-010-0006(SL1)	Engage Targets with an M249 Machine Gun
071-022-0015(SL1)	Prepare a Range Card for a Caliber .50 M2 Machine Gun
071-100-0003(SL1)	Engage Targets with an M4 or M4A1 Carbine
071-311-2130(SL1)	Engage Targets with an M203 Grenade Launcher
071-312-4032(SL1)	Prepare a Range Card for an M249 Machine Gun
071-313-3454(SL1)	Engage Targets with a Caliber .50 M2 Machine Gun
071-315-2308(SL1)	Engage Targets with an M16A1 or M16A2 Rifle Using a Night Vision Sight AN/PVS-4
071-325-4407(SL1)	Employ Hand Grenades
071-325-4425(SL1)	Employ an M18A1 Claymore Mine
071-326-0510(SL1)	React to Indirect Fire While Dismounted
071-326-0511(SL1)	React to Flares
071-326-3002(SL1)	React to Indirect Fire While Mounted
071-326-5703(SL1)	Construct Individual Fighting Positions
071-410-0002(SL1)	React to Direct Fire While Mounted

### Enlisted MOS: COM Skill Level: 2

Individual Task(s)	
061-283-6003(SL2)	ADJUST INDIRECT FIRE
071-326-5502(SL2)	Issue a Fragmentary Order
071-326-5505(SL2)	Issue an Oral Operation Order
071-326-5704(SL2)	Supervise Construction of a Fighting Position
071-326-5705(SL2)	Establish an Observation Post
071-430-0002(SL2)	Conduct a Defense by a Squad
805C-PAD-2060(SL2	Report Casualties
850-001-2000(SL2)	Employ Accident Prevention Measures and Risk Mgt Process

# Enlisted MOS: COM Skill Level: 3

Individual Task(s)	
071-430-0003(SL3)	Consolidate a Squad Following Enemy Contact While in the Defense
071-430-0004(SL3)	Reorganize a Squad Following Enemy Contact While in the Defense
850-001-3001(SL3)	Control Mission Safety Hazard

Individual Lask(s)	
071-326-5775(SL4)	Coordinate with an Adjacent Platoon
071-430-0006(SL4)	Conduct a Defense by a Platoon
071-430-0007(SL4)	Consolidate a Platoon Following Enemy Contact While in the Defense
071-430-0008(SL4)	Reorganize a Platoon Following Enemy Contact While in the Defense
850-001-4001(SL4)	Integrate Risk Mgt Into Platoon

# 07-3-C219.34-0001 Establish Unit Defense

# Enlisted MOS: COM Skill Level: 1

Individual Task(s)	
052-191-1361(SL1)	CAMOUFLAGE YOURSELF AND YOUR INDIVIDUAL EQUIPMENT
052-191-1362(SL1)	CAMOUFLAGE EQUIPMENT
071-022-0015(SL1)	Prepare a Range Card for a Caliber .50 M2 Machine Gun
071-030-0002(SL1)	Prepare a Range Card for an MK19 Machine Gun
071-312-4032(SL1)	Prepare a Range Card for an M249 Machine Gun
071-325-4407(SL1)	Employ Hand Grenades
071-325-4425(SL1)	Employ an M18A1 Claymore Mine
071-326-0513(SL1)	Select Temporary Fighting Positions
071-326-5703(SL1)	Construct Individual Fighting Positions
071-331-0804(SL1)	Perform Surveillance Without the Aid of Electronic Devices
071-710-0006(SL1)	Plan Use of Night Vision Devices
113-600-2001(SL1)	Communicate Via a Tactical Telephone

## Enlisted MOS: COM Skill Level: 2

Individual Task(s)	
061-283-6003(SL2)	ADJUST INDIRECT FIRE
071-326-5704(SL2)	Supervise Construction of a Fighting Position
071-326-5705(SL2)	Establish an Observation Post
071-430-0002(SL2)	Conduct a Defense by a Squad
850-001-2000(SL2)	Employ Accident Prevention Measures and Risk Mgt Process

# Enlisted MOS: COM Skill Level: 3

Individual Task(s)	
052-195-3066(SL3)	DIRECT CONSTRUCTION OF NONEXPLOSIVE OBSTACLES
071-720-0015(SL3)	Conduct an Area Reconnaissance by a Platoon
850-001-3001(SL3)	Control Mission Safety Hazard

## Enlisted MOS: COM Skill Level: 4

Individual Task(s)	
071-326-5775(SL4)	Coordinate with an Adjacent Platoon
071-430-0006(SL4)	Conduct a Defense by a Platoon
159-200-2020(SL4)	Integrate threat capabilities into mission planning.
191-380-0109(SL4)	PLAN PATROL ACTIVITIES
850-001-4001(SL4)	Integrate Risk Mgt Into Platoon

## 07-3-C227.34-0001 Perform a Tactical Road March

Individual Task(s)	
071-326-0510(SL1)	React to Indirect Fire While Dismounted
071-326-3002(SL1)	React to Indirect Fire While Mounted
071-329-1006(SL1)	Navigate from One Point on the Ground to Another Point While Dismounted

071-329-1030(SL1)	Navigate from One Point on the Ground to Another Point While Mounted
113-637-2001(SL1)	Communicate via a Tactical Radio
551-88M-0005(SL1)	Operate a Vehicle in a Convoy

Individual Task(s)	
071-326-0608(SL2)	Use Visual Signaling Techniques
071-329-1019(SL2)	Use a Map Overlay
191-379-4407(SL2)	PLAN CONVOY SECURITY OPERATIONS
850-001-2000(SL2)	Employ Accident Prevention Measures and Risk Mgt Process

## Enlisted MOS: COM Skill Level: 3

Individual Task(s)	
071-326-3013(SL3)	CONDUCT A TACTICAL ROAD MARCH
071-326-5805(SL3)	Conduct a Route Reconnaissance Mission
551-88M-0001(SL3)	Lead a Convoy Serial/March Unit
850-001-3001(SL3)	Control Mission Safety Hazard

# Enlisted MOS: COM Skill Level: 4

Individual Task(s) 850-001-4001(SL4) Integrate Risk Mgt Into Platoon

#### 

## Enlisted MOS: COM Skill Level: 1

Individual Task(s)	
052-191-1361(SL1)	CAMOUFLAGE YOURSELF AND YOUR INDIVIDUAL EQUIPMENT
052-191-1362(SL1)	CAMOUFLAGE EQUIPMENT
052-192-1135(SL1)	LOCATE MINES BY PROBING
071-022-0015(SL1)	Prepare a Range Card for a Caliber .50 M2 Machine Gun
071-030-0002(SL1)	Prepare a Range Card for an MK19 Machine Gun
071-312-4032(SL1)	Prepare a Range Card for an M249 Machine Gun
071-326-0503(SL1)	Move Over, Through, or Around Obstacles (Except Minefields)
071-326-0513(SL1)	Select Temporary Fighting Positions
071-326-5703(SL1)	Construct Individual Fighting Positions
071-329-1006(SL1)	Navigate from One Point on the Ground to Another Point While Dismounted
071-329-1030(SL1)	Navigate from One Point on the Ground to Another Point While Mounted
071-331-0815(SL1)	Practice Noise, Light, and Litter Discipline
071-710-0006(SL1)	Plan Use of Night Vision Devices
113-600-2001(SL1)	Communicate Via a Tactical Telephone
113-637-2001(SL1)	Communicate via a Tactical Radio

Individual Task(s)	
031-503-3008(SL2)	IMPLEMENT MISSION-ORIENTED PROTECTIVE POSTURE
071-326-5704(SL2)	Supervise Construction of a Fighting Position

071-326-5705(SL2) Establish an Observation Post 071-430-0002(SL2) Conduct a Defense by a Squad

805C-PAD-2461(SL2 Maintain Accountability of Personnel (Status Report)

850-001-2000(SL2) Employ Accident Prevention Measures and Risk Mgt Process

### Enlisted MOS: COM Skill Level: 3

Individual Task(s)

071-410-0012(SL3) Conduct Occupation of an Assembly Area

850-001-3001(SL3) Control Mission Safety Hazard

#### Enlisted MOS: COM Skill Level: 4

Individual Task(s)

071-326-5775(SL4) Coordinate with an Adjacent Platoon 071-430-0006(SL4) Conduct a Defense by a Platoon 850-001-4001(SL4) Integrate Risk Mgt Into Platoon

#### 07-3-C229.34-0001 Perform Passage of Lines

#### Enlisted MOS: COM Skill Level: 1

Individual Task(s)

071-329-1006(SL1) Navigate from One Point on the Ground to Another Point While Dismounted 071-329-1030(SL1) Navigate from One Point on the Ground to Another Point While Mounted 113-637-2001(SL1) Communicate via a Tactical Radio REPORT INTELLIGENCE INFORMATION 901-371-1052(SL1) PROTECT CLASSIFIED INFORMATION AND MATERIAL

#### Enlisted MOS: COM Skill Level: 2

Individual Task(s)

071-326-5502(SL2) Issue a Fragmentary Order
071-326-5505(SL2) Issue an Oral Operation Order
551-88N-0002(SL2) Prepare for Unit Movement

850-001-2000(SL2) Employ Accident Prevention Measures and Risk Mgt Process

#### Enlisted MOS: COM Skill Level: 3

Individual Task(s)

071-326-3013(SL3) CONDUCT A TACTICAL ROAD MARCH
071-326-5805(SL3) Conduct a Route Reconnaissance Mission
551-88N-0004(SL3) Coordinate Unit Movement

850-001-3001(SL3) Control Mission Safety Hazard

### Enlisted MOS: COM Skill Level: 4

Individual Task(s)

071-326-5775(SL4) Coordinate with an Adjacent Platoon

551-88N-0003(SL4) Plan Unit Move

850-001-4001(SL4) Integrate Risk Mgt Into Platoon

## 08-2-0003.34-0001 Treat Casualties

## Enlisted MOS: COM Skill Level: 1

Individual Task(s)	
081-831-1000(SL1)	EVALUATE A CASUALTY
081-831-1003(SL1)	PERFORM FIRST AID TO CLEAR AN OBJECT STUCK IN THE THROAT OF A CONSCIOUS CASUALTY
081-831-1005(SL1)	PERFORM FIRST AID TO PREVENT OR CONTROL SHOCK
081-831-1007(SL1)	PERFORM FIRST AID FOR BURNS
081-831-1008(SL1)	PERFORM FIRST AID FOR HEAT INJURIES
081-831-1025(SL1)	PERFORM FIRST AID FOR AN OPEN ABDOMINAL WOUND
081-831-1026(SL1)	PERFORM FIRST AID FOR AN OPEN CHEST WOUND
081-831-1032(SL1)	PERFORM FIRST AID FOR BLEEDING OF AN EXTREMITY
081-831-1033(SL1)	PERFORM FIRST AID FOR AN OPEN HEAD WOUND
081-831-1034(SL1)	PERFORM FIRST AID FOR A SUSPECTED FRACTURE
081-831-1042(SL1)	PERFORM MOUTH-TO-MOUTH RESUSCITATION
081-831-1044(SL1)	PERFORM FIRST AID FOR NERVE AGENT INJURY
081-831-1045(SL1)	PERFORM FIRST AID FOR COLD INJURIES
081-831-1046(SL1)	TRANSPORT A CASUALTY

### Enlisted MOS: COM Skill Level: 2

Individual	Tack	(c)	١
IIIuiviuuai	ιαοκι	О,	,

081-831-0101(SL2) REQUEST MEDICAL EVACUATION

081-831-1054(SL2) EVACUATE CASUALTIES

805C-PAD-2060(SL2 Report Casualties

850-001-2000(SL2) Employ Accident Prevention Measures and Risk Mgt Process

## Enlisted MOS: COM Skill Level: 3

Individual Task(s)

850-001-3001(SL3) Control Mission Safety Hazard

# Enlisted MOS: COM Skill Level: 4

Individual Task(s)

850-001-4001(SL4) Integrate Risk Mgt Into Platoon

# 08-2-C316.34-0001 Transport Casualties

Individual Task(s)	
031-503-1015(SL1)	PROTECT YOURSELF FROM NBC INJURY/CONTAMINATION WITH THE
	APPROPRIATE MISSION-ORIENTED PROTECTIVE POSTURE (MOPP) GEAR
031-503-1035(SL1)	PROTECT YOURSELF FROM CHEMICAL/BIOLOGICAL CONTAMINATION
	USING YOUR ASSIGNED PROTECTIVE MASK
081-831-1000(SL1)	EVALUATE A CASUALTY
081-831-1046(SL1)	TRANSPORT A CASUALTY

Individual Task(s) 031-503-1023(SL2) PROTECT YOURSELF FROM NBC INJURY/CONTAMINATION WHEN CHANGING MISSION-ORIENTED PROTECTIVE POSTURE (MOPP) GEAR 031-503-3008(SL2) IMPLEMENT MISSION-ORIENTED PROTECTIVE POSTURE 081-831-0101(SL2) REQUEST MEDICAL EVACUATION **EVACUATE CASUALTIES** 081-831-1054(SL2) 191-376-4102(SL2) Escort EPW/CI to Rear Areas 441-091-2000(SL2) Defend Against Air Attack (Active) 805C-PAD-2060(SL2 Report Casualties

Employ Accident Prevention Measures and Risk Mgt Process

Enlisted MOS: COM Skill Level: 3

Individual Task(s)

850-001-2000(SL2)

441-091-3000(SL3) Supervise the Implementation of Air Defense Measures

850-001-3001(SL3) Control Mission Safety Hazard

Enlisted MOS: COM Skill Level: 4

Individual Task(s)

850-001-4001(SL4) Integrate Risk Mgt Into Platoon

## 08-2-R303.34-0001 Conduct Battlefield Stress Reduction and Prevention Procedures

## Enlisted MOS: COM Skill Level: 2

Individual Task(s)

071-326-5502(SL2) Issue a Fragmentary Order
071-326-5503(SL2) Issue a Warning Order
071-326-5505(SL2) Issue a Warning Order
071-326-5505(SL2) Issue an Oral Operation Order
850-001-2000(SL2) Employ Accident Prevention Measures and Risk Mgt Process

Enlisted MOS: COM Skill Level: 3

Individual Task(s)

850-001-3001(SL3) Control Mission Safety Hazard

Enlisted MOS: COM Skill Level: 4

Individual Task(s)

805C-PAD-4595(SL4 Supervise Cross-leveling of Personnel 850-001-4001(SL4) Integrate Risk Mgt Into Platoon

## Officer MOS: COM Skill Level: Pre-Commissioned

Individual Task(s)

S3-9001.18-0001 Manage Organizational Stress
S3-9001.18-0002 Minimize Combat Stress

#### 08-2-R315.34-0001 Perform Field Sanitation Functions

### Enlisted MOS: COM Skill Level: 1

Individual Task(s)

081-831-1008(SL1) PERFORM FIRST AID FOR HEAT INJURIES 081-831-1045(SL1) PERFORM FIRST AID FOR COLD INJURIES

081-831-1053(SL1) PRACTICE INDIVIDUAL PREVENTIVE MEDICINE COUNTERMEASURES

### Enlisted MOS: COM Skill Level: 2

Individual Task(s)

081-831-9000(SL2) IMPLEMENT PREVENTIVE MEDICINE MEASURES (PMM) 850-001-2000(SL2) Employ Accident Prevention Measures and Risk Mgt Process

## Enlisted MOS: COM Skill Level: 3

Individual Task(s)

850-001-3001(SL3) Control Mission Safety Hazard

#### Enlisted MOS: COM Skill Level: 4

Individual Task(s)

081-831-0102 SUPERVISE UNIT PREVENTIVE MEDICINE AND FIELD SANITATION

**PROCEDURES** 

081-831-1047(SL4) SUPERVISE THE IMPLEMENTATION OF PREVENTIVE MEDICINE POLICIES

081-831-1055(SL4) ENSURE UNIT COMBAT LIFESAVER REQUIREMENTS ARE MET

850-001-4001(SL4) Integrate Risk Mgt Into Platoon

## Officer MOS: COM Skill Level: Pre-Commissioned

Individual Task(s)	
03-8310.00-3021	Protect Yourself Against Biting Insects
03-8310.00-3022	Protect Yourself Against Diarrhea and Dysentery
03-8310.00-3023	Practice Personal Hygiene to Maintain Fitness
04-3304.01-0002	Conduct Inspection
04-8310.00-3017	Protect Yourself Against Cold
04-8310.00-3018	Give First Aid for Frostbite
04-8310.00-3019	Protect Yourself Against Heat
04-8310.00-3020	Give First Aid for Heat Injuries

## 10-2-C317.34-0001 Provide Food Service Support

# Enlisted MOS: COM Skill Level: 1

Individual Task(s)

031-503-1013(SL1) DECONTAMINATE YOURSELF AND INDIVIDUAL EQUIPMENT USING

CHEMICAL DECONTAMINATING KITS

081-831-1053(SL1) PRACTICE INDIVIDUAL PREVENTIVE MEDICINE COUNTERMEASURES

Individual Task(s)

081-831-9000(SL2) IMPLEMENT PREVENTIVE MEDICINE MEASURES (PMM)

091-CLT-4029(SL2) Supervise Preventive Maintenance Checks and Services (PMCS)

101-92Y-0003(SL2) Enforce Compliance with Supply Discipline Procedures

101-92Y-0006(SL2) Inspect equipment for accountability, cleanliness, and serviceability

850-001-2000(SL2) Employ Accident Prevention Measures and Risk Mgt Process

#### Enlisted MOS: COM Skill Level: 3

Individual Task(s)

101-92Y-0002(SL3) Plan Tactical Re-Supply Operations 850-001-3001(SL3) Control Mission Safety Hazard

#### Enlisted MOS: COM Skill Level: 4

Individual Task(s)

081-831-1047(SL4) SUPERVISE THE IMPLEMENTATION OF PREVENTIVE MEDICINE POLICIES

101-92Y-0001(SL4) Supervise Supply Activities

101-CLT-0198(SL4) Supervise Tactical Feeding Operation 850-001-4001(SL4) Integrate Risk Mgt Into Platoon

#### Officer MOS: COM Skill Level: Pre-Commissioned

Individual Task(s)

03-8310.00-3022 Protect Yourself Against Diarrhea and Dysentery

S3-5101.00-0269 The US Army Supply System

## 10-2-C318.34-0001 Perform Unit Graves Registration (GRREG) Operations

# Enlisted MOS: COM Skill Level: 1

Individual Task(s)

071-329-1006(SL1)

Navigate from One Point on the Ground to Another Point While Dismounted

Navigate from One Point on the Ground to Another Point While Mounted

Navigate from One Point on the Ground to Another Point While Mounted

Inter Isolated Remains (after receiving authorization)

Evacuate Isolated Remains

Recover Isolated Remains

# Enlisted MOS: COM Skill Level: 2

Individual Task(s)

071-329-1019(SL2) Use a Map Overlay

091-CLT-4029(SL2) Supervise Preventive Maintenance Checks and Services (PMCS) 850-001-2000(SL2) Employ Accident Prevention Measures and Risk Mgt Process

### Enlisted MOS: COM Skill Level: 3

Individual Task(s)

850-001-3001(SL3) Control Mission Safety Hazard

Enlisted MOS: COM Skill Level: 4

Individual Task(s)

850-001-4001(SL4) Integrate Risk Mgt Into Platoon

10-2-C319.34-0001 Receive Airdrop Resupply

Enlisted MOS: COM Skill Level: 1

Individual Task(s)

113-637-2001(SL1) Communicate via a Tactical Radio

Enlisted MOS: COM Skill Level: 2

Individual Task(s)

850-001-2000(SL2) Employ Accident Prevention Measures and Risk Mgt Process

Enlisted MOS: COM Skill Level: 3

Individual Task(s)

101-92Y-0002(SL3) Plan Tactical Re-Supply Operations 850-001-3001(SL3) Control Mission Safety Hazard

Enlisted MOS: COM Skill Level: 4

Individual Task(s)

101-92Y-0001(SL4) Supervise Supply Activities

151-357-0001(SL4) Supervise CSS Functions During Platoon Operations

850-001-4001(SL4) Integrate Risk Mgt Into Platoon

10-2-C320.34-0001 Provide Company Supply Support

Enlisted MOS: COM Skill Level: 2

Individual Task(s)

101-92Y-0003(SL2) Enforce Compliance with Supply Discipline Procedures

101-92Y-0004(SL2) Enforce Property Accountability Policies

101-92Y-0005(SL2) Enforce Compliance with Property Accountability Policies 850-001-2000(SL2) Employ Accident Prevention Measures and Risk Mgt Process

Enlisted MOS: COM Skill Level: 3

Individual Task(s)

101-92Y-0002(SL3) Plan Tactical Re-Supply Operations 850-001-3001(SL3) Control Mission Safety Hazard

Individual Task(s)

101-92Y-0001(SL4) Supervise Supply Activities

151-357-0001(SL4) Supervise CSS Functions During Platoon Operations

850-001-4001(SL4) Integrate Risk Mgt Into Platoon

## Officer MOS: COM Skill Level: Pre-Commissioned

Individual Task(s)
03-5101.00-0281 Direct the Preparation and Maintenance of Unit Supply Records
03-5101.00-0282 Direct the Storage of Unit Supplies, Weapons, Equipment, and Ammunition
03-5101.00-0284 Inspect Unit Supply Records
03-5101.00-0225 Discuss Command Supply Discipline Program
The US Army Supply System

# 11-2-C302.34-0001 Establish and Operate a Single Channel Voice Radio Net with Single Channel Ground and Airborne Radio System (SINCGARS) System Implementation Program (SIP)

## Enlisted MOS: 31C Skill Level: 1

Individual Task(s)

113-573-4003 ENCODE AND DECODE MESSAGE USING KTC 600(\*) TACTICAL

**OPERATIONS CODE** 

# 11-3-1102.34-0001 Install/Operate/Maintain a Single Channel Ground and Airborne Radio System (SINCGARS) Frequency Hopping (FH) Net

### Enlisted MOS: COM Skill Level: 1

Individual Task(s)

113-571-1022 PERFORM VOICE COMMUNICATIONS 113-637-2001(SL1) Communicate via a Tactical Radio

### Enlisted MOS: COM Skill Level: 2

Individual Task(s)

113-573-8006 USE AN AUTOMATED SIGNAL OPERATION INSTRUCTION (SOI) 850-001-2000(SL2) Employ Accident Prevention Measures and Risk Mgt Process

## Enlisted MOS: COM Skill Level: 3

Individual Task(s)

850-001-3001(SL3) Control Mission Safety Hazard

# Enlisted MOS: COM Skill Level: 4

Individual Task(s)

850-001-4001(SL4) Integrate Risk Mgt Into Platoon

# Officer MOS: COM Skill Level: Pre-Commissioned

Individual Task(s)

01-5700.01-0001	Communicate on a Tactical Radio
01-5700.01-0002	Determine Call Signs, Frequencies, and Item Numbers
01-5700.01-0003	Employ a Numeral Cipher Authentication System
01-5767.02-0001	Conduct Electronic Counter-Counter Measures

### 11-3-C302.34-0001 Establish and Operate a Single Channel Voice Radio Net

Enlisted MOS: 96R Skill Level: 1

Individual Task(s)

113-573-4003 ENCODE AND DECODE MESSAGE USING KTC 600(\*) TACTICAL

**OPERATIONS CODE** 

113-573-4006 USE THE KTC 1400(\*) NUMERAL CIPHER/AUTHENTICATION SYSTEM

Enlisted MOS: COM Skill Level: 1

Individual Task(s)

113-637-2001(SL1) Communicate via a Tactical Radio

Enlisted MOS: COM Skill Level: 2

Individual Task(s)

113-573-8006 USE AN AUTOMATED SIGNAL OPERATION INSTRUCTION (SOI) 850-001-2000(SL2) Employ Accident Prevention Measures and Risk Mgt Process

Enlisted MOS: COM Skill Level: 3

Individual Task(s)

850-001-3001(SL3) Control Mission Safety Hazard

Enlisted MOS: COM Skill Level: 4

Individual Task(s)

850-001-4001(SL4) Integrate Risk Mgt Into Platoon

Officer MOS: COM Skill Level: Pre-Commissioned

Individual Task(s)

01-5700.01-0001 Communicate on a Tactical Radio

01-5700.01-0002 Determine Call Signs, Frequencies, and Item Numbers 01-5700.01-0003 Employ a Numeral Cipher Authentication System

11-5-0102.34-0001 Install/Operate/Maintain a Single Channel Voice Radio Station (FM)

Enlisted MOS: 96R Skill Level: 1

Individual Task(s)

113-573-4003 ENCODE AND DECODE MESSAGE USING KTC 600(\*) TACTICAL

**OPERATIONS CODE** 

113-573-4006 USE THE KTC 1400(\*) NUMERAL CIPHER/AUTHENTICATION SYSTEM

Individual Task(s)

113-637-2001(SL1) Communicate via a Tactical Radio

Enlisted MOS: COM Skill Level: 2

Individual Task(s)

113-573-8006 USE AN AUTOMATED SIGNAL OPERATION INSTRUCTION (SOI) 850-001-2000(SL2) Employ Accident Prevention Measures and Risk Mgt Process

Enlisted MOS: COM Skill Level: 3

Individual Task(s)

850-001-3001(SL3) Control Mission Safety Hazard

Enlisted MOS: COM Skill Level: 4

Individual Task(s)

850-001-4001(SL4) Integrate Risk Mgt Into Platoon

Officer MOS: COM Skill Level: Pre-Commissioned

Individual Task(s)

01-5700.01-0001 Communicate on a Tactical Radio

01-5700.01-0002 Determine Call Signs, Frequencies, and Item Numbers 01-5700.01-0003 Employ a Numeral Cipher Authentication System

11-5-0201.34-0001 Operate/Maintain/Troubleshoot Platform with Applique, Precision Lightweight GPS Receiver (PLGR) and SINCGARS System Improvement Program (SIP)

Enlisted MOS: COM Skill Level: 1

Individual Task(s)

071-329-1006(SL1) Navigate from One Point on the Ground to Another Point While Dismounted 071-329-1030(SL1) Navigate from One Point on the Ground to Another Point While Mounted

Enlisted MOS: COM Skill Level: 2

Individual Task(s)

091-CLT-4029(SL2) Supervise Preventive Maintenance Checks and Services (PMCS) 850-001-2000(SL2) Employ Accident Prevention Measures and Risk Mgt Process

Enlisted MOS: COM Skill Level: 3

Individual Task(s)

850-001-3001(SL3) Control Mission Safety Hazard

Individual Task(s)

850-001-4001(SL4) Integrate Risk Mgt Into Platoon

# 11-5-0202.34-0001 Operate/Maintain/Troubleshoot Platform with Applique, EPLRS, Precision Lightweight (GPS) Receiver (PLGR, and SINCGARS System Improvement Program (SIP)

#### Enlisted MOS: COM Skill Level: 1

Individual Task(s)

071-329-1006(SL1) Navigate from One Point on the Ground to Another Point While Dismounted 071-329-1030(SL1) Navigate from One Point on the Ground to Another Point While Mounted

#### Enlisted MOS: COM Skill Level: 2

Individual Task(s)

091-CLT-4029(SL2) Supervise Preventive Maintenance Checks and Services (PMCS) 850-001-2000(SL2) Employ Accident Prevention Measures and Risk Mgt Process

#### Enlisted MOS: COM Skill Level: 3

Individual Task(s)

850-001-3001(SL3) Control Mission Safety Hazard

#### Enlisted MOS: COM Skill Level: 4

Individual Task(s)

850-001-4001(SL4) Integrate Risk Mgt Into Platoon

## 12-1-C401.34-0001 Prevent Battlefield Stress

## Enlisted MOS: COM Skill Level: 1

Individual Task(s)

805C-0EO-1391(SL1 Comply with the Army's Equal Opportunity and Sexual Harassment Policies

## Enlisted MOS: COM Skill Level: 2

Individual Task(s)

071-326-5502(SL2) Issue a Fragmentary Order
071-326-5503(SL2) Issue a Warning Order
071-326-5505(SL2) Issue an Oral Operation Order
805C-0EO-2503(SL2) Enforce Compliance with the Army's Equal Opportunity and Sexual Harassment Policies
805C-PAD-2402(SL2) Provide Input on Personnel Actions Affecting Subordinates
850-001-2000(SL2) Employ Accident Prevention Measures and Risk Mgt Process

#### Enlisted MOS: COM Skill Level: 3

Individual Task(s)

071-430-0003(SL3) Consolidate a Squad Following Enemy Contact While in the Defense

071-430-0004(SL3) Reorganize a Squad Following Enemy Contact While in the Defense

805C-0EO-3238(SL3 Enforce the Equal Opportunity Program

850-001-3001(SL3) Control Mission Safety Hazard

### Enlisted MOS: COM Skill Level: 4

Individual Task(s)

071-430-0007(SL4) Consolidate a Platoon Following Enemy Contact While in the Defense 071-430-0008(SL4) Reorganize a Platoon Following Enemy Contact While in the Defense

805C-PAD-4595(SL4 Supervise Cross-leveling of Personnel

850-001-4001(SL4) Integrate Risk Mgt Into Platoon

### Officer MOS: COM Skill Level: Pre-Commissioned

Individual Task(s)	
01-9001.17-0003	Build a Cohesive Unit or Organization
03-9001.10-0004	Apply the Ethical Decision-Making Process as a Commander or Staff Officer
03-9001.11-0002	Establish a Positive Command Climate
03-9001.12-0002	Communicate Effectively
03-9001.12-0003	Communicate Effectively as a Commander or Staff Officer
03-9001.13-0001	Solve Problems Using the Military Problem Solving Process
03-9001.14-0002	Motivate Subordinates to Accomplish Unit Missions
03-9003.02-0001	Manage Accident Risk in Unit Operations
03-9003.03-0001	Supervise the Management of Accident Risk in Unit Operations
S3-9001.18-0001	Manage Organizational Stress
S3-9001.18-0002	Minimize Combat Stress

# 12-1-C402.34-0001 Provide Morale, Welfare, and Recreation (MWR) Support

#### Enlisted MOS: COM Skill Level: 2

Individual Task(s)

805C-PAD-2044(SL2 Recommend Individual for Award and/or Decoration

850-001-2000(SL2) Employ Accident Prevention Measures and Risk Mgt Process

# Enlisted MOS: COM Skill Level: 3

Individual Task(s)

850-001-3001(SL3) Control Mission Safety Hazard

## Enlisted MOS: COM Skill Level: 4

Individual Task(s)

805C-PAD-1245(SL4 Support Unit And Family Readiness Through The Army Family Team Building

(AFTB) Program

850-001-4001(SL4) Integrate Risk Mgt Into Platoon

## 12-1-C403.34-0001 Report Casualties

Individual Task(s)

805C-PAD-2060(SL2 Report Casualties

805C-PAD-2461(SL2 Maintain Accountability of Personnel (Status Report)

850-001-2000(SL2) Employ Accident Prevention Measures and Risk Mgt Process

Enlisted MOS: COM Skill Level: 3

Individual Task(s)

850-001-3001(SL3) Control Mission Safety Hazard

# 12-1-C404.34-0001 Perform Strength Accounting

Enlisted MOS: COM Skill Level: 2

Individual Task(s)

805C-PAD-2402(SL2 Provide Input on Personnel Actions Affecting Subordinates

805C-PAD-2461(SL2 Maintain Accountability of Personnel (Status Report)

850-001-2000(SL2) Employ Accident Prevention Measures and Risk Mgt Process

Enlisted MOS: COM Skill Level: 3

Individual Task(s)

850-001-3001(SL3) Control Mission Safety Hazard

Enlisted MOS: COM Skill Level: 4

Individual Task(s)

850-001-4001(SL4) Integrate Risk Mgt Into Platoon

# 12-1-C405.34-0001 Process Replacements

Enlisted MOS: COM Skill Level: 2

Individual Task(s)

805C-PAD-2461(SL2 Maintain Accountability of Personnel (Status Report)

850-001-2000(SL2) Employ Accident Prevention Measures and Risk Mgt Process

Enlisted MOS: COM Skill Level: 3

Individual Task(s)

850-001-3001(SL3) Control Mission Safety Hazard

Enlisted MOS: COM Skill Level: 4

Individual Task(s)

850-001-4001(SL4) Integrate Risk Mgt Into Platoon

#### 12-1-C406.34-0001 Perform Administrative Functions

Individual Task(s)

181-101-2023(SL2) Enforce the Uniform Code of Military Justice (UCMJ)
805C-PAD-2044(SL2 Recommend Individual for Award and/or Decoration
805C-PAD-2402(SL2 Provide Input on Personnel Actions Affecting Subordinates
805C-PAD-2461(SL2 Maintain Accountability of Personnel (Status Report)

850-001-2000(SL2) Employ Accident Prevention Measures and Risk Mgt Process

#### Enlisted MOS: COM Skill Level: 3

Individual Task(s)

850-001-3001(SL3) Control Mission Safety Hazard

#### Enlisted MOS: COM Skill Level: 4

Individual Task(s)

805C-PAD-1001(SL4 Prepare a Standing Operating Procedure (SOP)

805C-PAD-1245(SL4 Support Unit And Family Readiness Through The Army Family Team Building

(AFTB) Program

805C-PAD-4357(SL4 Manage Subordinate Soldier's Deployment Requirements

850-001-4001(SL4) Integrate Risk Mgt Into Platoon

### 12-1-C409.34-0001 Prepare Personnel for Deployment

## Enlisted MOS: COM Skill Level: 2

Individual Task(s)

850-001-2000(SL2) Employ Accident Prevention Measures and Risk Mgt Process

## Enlisted MOS: COM Skill Level: 3

Individual Task(s)

850-001-3001(SL3) Control Mission Safety Hazard

## Enlisted MOS: COM Skill Level: 4

Individual Task(s)

805C-PAD-1245(SL4 Support Unit And Family Readiness Through The Army Family Team Building

(AFTB) Program

805C-PAD-4357(SL4 Manage Subordinate Soldier's Deployment Requirements

850-001-4001(SL4) Integrate Risk Mgt Into Platoon

#### 12-2-C321.34-0001 Maintain Company Strength

#### Enlisted MOS: COM Skill Level: 2

Individual Task(s)

805C-PAD-2461(SL2 Maintain Accountability of Personnel (Status Report)

850-001-2000(SL2) Employ Accident Prevention Measures and Risk Mgt Process

Enlisted MOS: COM Skill Level: 3

Individual Task(s)

850-001-3001(SL3) Control Mission Safety Hazard

Enlisted MOS: COM Skill Level: 4

Individual Task(s)

805C-PAD-4595(SL4 Supervise Cross-leveling of Personnel 850-001-4001(SL4) Integrate Risk Mgt Into Platoon

### Officer MOS: COM Skill Level: Pre-Commissioned

Individual Task(s)	
01-9001.17-0003	Build a Cohesive Unit or Organization
01-9001.19-0002	Take Charge of a Company, Staff Section, or Equivalent Sized Organization
03-0170.01-1005	Perform Wartime Strength Accounting at Unit Level
03-9001.11-0002	Establish a Positive Command Climate
03-9001.12-0003	Communicate Effectively as a Commander or Staff Officer
03-9001.14-0002	Motivate Subordinates to Accomplish Unit Missions

## 12-2-C338.34-0001 Maintain Troop Morale and Combat Capability

Enlisted MOS: COM Skill Level: 2

Individual Task(s)

181-101-2023(SL2) Enforce the Uniform Code of Military Justice (UCMJ)
805C-PAD-2044(SL2) Recommend Individual for Award and/or Decoration
850,001,2000(SL2)

850-001-2000(SL2) Employ Accident Prevention Measures and Risk Mgt Process

Enlisted MOS: COM Skill Level: 3

Individual Task(s)

850-001-3001(SL3) Control Mission Safety Hazard

Enlisted MOS: COM Skill Level: 4

Individual Task(s)

805C-PAD-1245(SL4 Support Unit And Family Readiness Through The Army Family Team Building

(AFTB) Program

805C-PAD-4595(SL4 Supervise Cross-leveling of Personnel

850-001-4001(SL4) Integrate Risk Mgt Into Platoon

# Officer MOS: COM Skill Level: Pre-Commissioned

Individual	Task/	's'	١
marvidua	i asin	v,	,

01-9001.17-0003 Build a Cohesive Unit or Organization

01-9001.19-0002 Take Charge of a Company, Staff Section, or Equivalent Sized Organization

01-9007.01-0250 Brief to Inform, Persuade, or Direct

01-9080.10-3001	Administer Military Justice at Company Level
03-0001.00-0028	Develop a Physical Fitness Program at the Company or Battalion Level
03-0150.00-1003	Recommend Enlisted Personnel for Reduction for Inefficiency or Misconduct
03-9001.11-0002	Establish a Positive Command Climate
03-9001.12-0003	Communicate Effectively as a Commander or Staff Officer
03-9001.14-0002	Motivate Subordinates to Accomplish Unit Missions
03-9001.15-0002	Conduct Subordinate Counseling
03-9001.15-0003	Develop a Unit Counseling Program
03-9003.02-0001	Manage Accident Risk in Unit Operations
03-9003.03-0001	Supervise the Management of Accident Risk in Unit Operations
S1-0150.00-1001	Monitor the Suspension of Favorable Personnel Actions - FLAG
S3-0150.00-1002	Process Administrative Discharges
S3-9001.18-0002	Minimize Combat Stress

### 12-3-C215.34-0001 Combat Battlefield Stress

## Enlisted MOS: COM Skill Level: 1

Individual Task(s)

081-831-1000(SL1) EVALUATE A CASUALTY

081-831-1053(SL1) PRACTICE INDIVIDUAL PREVENTIVE MEDICINE COUNTERMEASURES

## Enlisted MOS: COM Skill Level: 2

Individual Task(s)	
071-326-5502(SL2)	Issue a Fragmentary Order
071-326-5503(SL2)	Issue a Warning Order
071-326-5505(SL2)	Issue an Oral Operation Order
081-831-1054(SL2)	EVACUATE CASUALTIES
081-831-9000(SL2)	IMPLEMENT PREVENTIVE MEDICINE MEASURES (PMM)
850-001-2000(SL2)	Employ Accident Prevention Measures and Risk Mgt Process

## Enlisted MOS: COM Skill Level: 3

Individual Task(s)

850-001-3001(SL3) Control Mission Safety Hazard

#### Enlisted MOS: COM Skill Level: 4

Individual Task(s)

081-831-1047(SL4) SUPERVISE THE IMPLEMENTATION OF PREVENTIVE MEDICINE POLICIES

805C-PAD-4595(SL4 Supervise Cross-leveling of Personnel 850-001-4001(SL4) Integrate Risk Mgt Into Platoon

, ...**.** 

# Officer MOS: COM Skill Level: Pre-Commissioned

Individual Task(s)	
04 5020 00 2019	

04-5030.00-2018 Check Soldiers Sleeping in Mission-Oriented Protective Posture 4

S3-9001.18-0001 Manage Organizational Stress
S3-9001.18-0002 Minimize Combat Stress

### 12-3-C216.34-0001 Maintain Platoon Strength

#### Enlisted MOS: COM Skill Level: 1

Individual Task(s)	
081-831-1000(SL1)	EVALUATE A CASUALTY
081-831-1003(SL1)	PERFORM FIRST AID TO CLEAR AN OBJECT STUCK IN THE THROAT OF A CONSCIOUS CASUALTY
081-831-1005(SL1)	PERFORM FIRST AID TO PREVENT OR CONTROL SHOCK
081-831-1007(SL1)	PERFORM FIRST AID FOR BURNS
081-831-1025(SL1)	PERFORM FIRST AID FOR AN OPEN ABDOMINAL WOUND
081-831-1026(SL1)	PERFORM FIRST AID FOR AN OPEN CHEST WOUND
081-831-1032(SL1)	PERFORM FIRST AID FOR BLEEDING OF AN EXTREMITY
081-831-1033(SL1)	PERFORM FIRST AID FOR AN OPEN HEAD WOUND
081-831-1034(SL1)	PERFORM FIRST AID FOR A SUSPECTED FRACTURE
081-831-1042(SL1)	PERFORM MOUTH-TO-MOUTH RESUSCITATION
081-831-1044(SL1)	PERFORM FIRST AID FOR NERVE AGENT INJURY
081-831-1046(SL1)	TRANSPORT A CASUALTY

#### Enlisted MOS: COM Skill Level: 2

Indi	vi	du	al	T	6	as	k	(s)	
				_		_			

081-831-0101(SL2) REQUEST MEDICAL EVACUATION

081-831-1054(SL2) EVACUATE CASUALTIES

805C-PAD-2060(SL2 Report Casualties

805C-PAD-2461(SL2 Maintain Accountability of Personnel (Status Report)

850-001-2000(SL2) Employ Accident Prevention Measures and Risk Mgt Process

## Enlisted MOS: COM Skill Level: 3

Individual Task(s)

850-001-3001(SL3) Control Mission Safety Hazard

# Enlisted MOS: COM Skill Level: 4

Individ	lual i	Task	(م)	۱
munit	luai	ı asr	(O)	,

071-430-0007(SL4) Consolidate a Platoon Following Enemy Contact While in the Defense Reorganize a Platoon Following Enemy Contact While in the Defense 805C-PAD-4595(SL4) Supervise Cross-leveling of Personnel

850-001-4001(SL4) Integrate Risk Mgt Into Platoon

## Officer MOS: COM Skill Level: Pre-Commissioned

#### Individual Task(s)

01-9001.17-0002 Develop a Cohesive Platoon Sized Organization

01-9007.01-0250 Brief to Inform, Persuade, or Direct

03-9007.01-0020 Give Briefings

# 16-1-C410.34-0001 Conduct the Command Religious Support Program

Individual Task(s)

181-105-2001(SL2) Enforce the Law of War and the Geneva and Hague Conventions 850-001-2000(SL2) Employ Accident Prevention Measures and Risk Mgt Process

### Enlisted MOS: COM Skill Level: 3

Individual Task(s)

850-001-3001(SL3) Control Mission Safety Hazard

## Enlisted MOS: COM Skill Level: 4

Individual Task(s)

805C-PAD-1245(SL4 Support Unit And Family Readiness Through The Army Family Team Building

(AFTB) Program

850-001-4001(SL4) Integrate Risk Mgt Into Platoon

# Officer MOS: COM Skill Level: Pre-Commissioned

Individual Task(s)	
01-9001.17-0003	Build a Cohesive Unit or Organization
01-9007.01-0250	Brief to Inform, Persuade, or Direct
03-9001.10-0003	Apply the Ethical Decision-Making Process
03-9001.11-0002	Establish a Positive Command Climate
03-9001.12-0002	Communicate Effectively
03-9001.13-0001	Solve Problems Using the Military Problem Solving Process
03-9001.14-0002	Motivate Subordinates to Accomplish Unit Missions
S3-9001.18-0001	Manage Organizational Stress
S3-9001.18-0002	Minimize Combat Stress

## 17-2-2000.34-0001 Conduct Assembly Area Activities

Individual Task(s)	
031-503-1037(SL1)	DETECT CHEMICAL AGENTS USING M8 OR M9 DETECTOR PAPER
052-191-1361(SL1)	CAMOUFLAGE YOURSELF AND YOUR INDIVIDUAL EQUIPMENT
052-191-1362(SL1)	CAMOUFLAGE EQUIPMENT
071-022-0015(SL1)	Prepare a Range Card for a Caliber .50 M2 Machine Gun
071-312-4032(SL1)	Prepare a Range Card for an M249 Machine Gun
071-325-4425(SL1)	Employ an M18A1 Claymore Mine
071-326-0513(SL1)	Select Temporary Fighting Positions
071-326-5703(SL1)	Construct Individual Fighting Positions
071-329-1006(SL1)	Navigate from One Point on the Ground to Another Point While Dismounted
071-329-1030(SL1)	Navigate from One Point on the Ground to Another Point While Mounted
071-331-0815(SL1)	Practice Noise, Light, and Litter Discipline
071-710-0006(SL1)	Plan Use of Night Vision Devices
081-831-1053(SL1)	PRACTICE INDIVIDUAL PREVENTIVE MEDICINE COUNTERMEASURES
113-600-2001(SL1)	Communicate Via a Tactical Telephone
113-637-2001(SL1)	Communicate via a Tactical Radio

Individual Task(s)	
071-326-5704(SL2)	Supervise Construction of a Fighting Position
071-326-5705(SL2)	Establish an Observation Post
071-329-1019(SL2)	Use a Map Overlay
081-831-9000(SL2)	IMPLEMENT PREVENTIVE MEDICINE MEASURES (PMM)
091-CLT-4029(SL2)	Supervise Preventive Maintenance Checks and Services (PMCS)
850-001-2000(SL2)	Employ Accident Prevention Measures and Risk Mgt Process

# Enlisted MOS: COM Skill Level: 3

Individual Task(s)	
052-195-3066(SL3)	DIRECT CONSTRUCTION OF NONEXPLOSIVE OBSTACLES
071-326-5805(SL3)	Conduct a Route Reconnaissance Mission
071-410-0012(SL3)	Conduct Occupation of an Assembly Area
101-92Y-0002(SL3)	Plan Tactical Re-Supply Operations
441-091-3000(SL3)	Supervise the Implementation of Air Defense Measures
850-001-3001(SL3)	Control Mission Safety Hazard

# Enlisted MOS: COM Skill Level: 4

Individual Task(s)	
071-326-5775(SL4)	Coordinate with an Adjacent Platoon
081-831-1047(SL4)	SUPERVISE THE IMPLEMENTATION OF PREVENTIVE MEDICINE POLICIES
101-92Y-0001(SL4)	Supervise Supply Activities
101-CLT-0198(SL4)	Supervise Tactical Feeding Operation
151-357-0001(SL4)	Supervise CSS Functions During Platoon Operations
805C-PAD-4595(SL4	Supervise Cross-leveling of Personnel
850-001-4001(SL4)	Integrate Risk Mgt Into Platoon

# 17-2-3808.34-0002 Operate the Company Command Post

# Enlisted MOS: COM Skill Level: 1

Individual Task(s)	
031-503-1018(SL1)	REACT TO NUCLEAR HAZARD OR ATTACK
031-503-1019(SL1)	REACT TO CHEMICAL OR BIOLOGICAL HAZARD OR ATTACK
071-329-1006(SL1)	Navigate from One Point on the Ground to Another Point While Dismounted
071-329-1030(SL1)	Navigate from One Point on the Ground to Another Point While Mounted
301-371-1000(SL1)	REPORT INTELLIGENCE INFORMATION
301-371-1050(SL1)	IMPLEMENT OPERATIONS SECURITY (OPSEC) MEASURES

Individual Task(s)	
031-503-3005(SL2)	SUBMIT NBC 1 REPORT
031-503-3008(SL2)	IMPLEMENT MISSION-ORIENTED PROTECTIVE POSTURE
031-503-4002(SL2)	SUPERVISE UNIT PREPARATION FOR NBC ATTACK
031-506-1053(SL2)	REPORT NBC INFORMATION USING NBC 4 REPORT

071-326-0515 SELECT A MOVEMENT ROUTE USING A MAP

071-329-1019(SL2) Use a Map Overlay

441-091-1040 VISUALLY IDENTIFY THREAT AIRCRAFT

805C-PAD-2060(SL2 Report Casualties

850-001-2000(SL2) Employ Accident Prevention Measures and Risk Mgt Process

#### Enlisted MOS: COM Skill Level: 3

Individual Task(s)

071-326-3013(SL3) CONDUCT A TACTICAL ROAD MARCH 071-326-5805(SL3) Conduct a Route Reconnaissance Mission

071-331-0820 ANALYZE TERRAIN

071-332-5000(SL3) Prepare an Operation Overlay 071-332-5021(SL3) Prepare a Situation Map

441-091-3000(SL3) Supervise the Implementation of Air Defense Measures

551-721-3352 DIRECT CONVOY DEFENSE OPERATIONS

551-88M-0001(SL3) Lead a Convoy Serial/March Unit 850-001-3001(SL3) Control Mission Safety Hazard

#### Enlisted MOS: COM Skill Level: 4

Individual Task(s)

052-196-3065 PREPARE A ROUTE RECONNAISSANCE OVERLAY

551-721-3359 PREPARE A STRIP MAP

551-721-4326(SL4) PERFORM DUTIES AS CONVOY COMMANDER

850-001-4001(SL4) Integrate Risk Mgt Into Platoon

# Officer MOS: COM Skill Level: Pre-Commissioned

Individual Task(s)	
01-5700.02-0001	Enforce Platoon and Company Communications Security Measures
01-9017.02-0002	Conduct a Battle Analysis
03-0170.01-1005	Perform Wartime Strength Accounting at Unit Level
03-9001.13-0001	Solve Problems Using the Military Problem Solving Process
03-9001.14-0002	Motivate Subordinates to Accomplish Unit Missions
04-5030.00-2006	Supervise Unit Response to a Chemical or Biological Attack
04-5030.00-2007	Supervise Unit Response to Nuclear Attack or Radiological Hazard
O4-3303.02-0040	Navigate with a Compass and Map
S1-9011.07-0001	Describe the Brigade Fight
S1-9060.00-3000	Conduct Company and Battalion Operations According to the Laws of War

# 17-3-0065.34-0001 Conduct Troop-Leading Procedures

#### Enlisted MOS: COM Skill Level: 2

Individual Task(s)

850-001-2000(SL2) Employ Accident Prevention Measures and Risk Mgt Process

# Enlisted MOS: COM Skill Level: 3

Individual Task(s)

# 850-001-3001(SL3) Control Mission Safety Hazard

# Enlisted MOS: COM Skill Level: 4

Individual Task(s)

850-001-4001(SL4) Integrate Risk Mgt Into Platoon

# Officer MOS: COM Skill Level: Pre-Commissioned

Individual Task(s)	
01-5700.02-0001	Enforce Platoon and Company Communications Security Measures
01-7200.75-0100	Conduct Convoy Operations
01-7300.75-0500	Plan Convoy Operations
01-9001.17-0002	Develop a Cohesive Platoon Sized Organization
01-9001.19-0001	Take Charge of a Platoon or Equivalent Organization
01-9017.02-0002	Conduct a Battle Analysis
03-0170.01-1005	Perform Wartime Strength Accounting at Unit Level
03-9001.11-0002	Establish a Positive Command Climate
03-9001.12-0002	Communicate Effectively
03-9001.14-0002	Motivate Subordinates to Accomplish Unit Missions
03-9001.16-0002	Develop Subordinate Leaders in a Platoon or Equivalent Sized Organization
03-9003.02-0001	Manage Accident Risk in Unit Operations
03-9003.03-0001	Supervise the Management of Accident Risk in Unit Operations
04-3303.02-0014	Prepare Platoon or Company Combat Orders
04-3303.02-0037	Navigate While Mounted
04-5030.00-2006	Supervise Unit Response to a Chemical or Biological Attack
04-5030.00-2007	Supervise Unit Response to Nuclear Attack or Radiological Hazard
04-5030.00-2008	Prepare and Submit Nuclear, Biological, or Chemical 1 Report
04-5030.00-2013	Implement Mission-Oriented Protective Posture Based on Threat or Direction
04-5030.00-2017	Prepare for Nuclear, Biological, or Chemical Attack
O4-3303.02-0040	Navigate with a Compass and Map
S1-9011.07-0001	Describe the Brigade Fight
S3-9001.18-0002	Minimize Combat Stress
S3-9060.00-1000	Conduct Small Unit Combat Operations According to the Law of War

# 17-3-1021.34-0001 Execute Actions on Contact

Individual Task(s)	
071-008-0007(SL1)	Engage Targets with an M16A1 or M16A2 Rifle Using an AN/PAS-13 Series
	Thermal Sight
071-010-0006(SL1)	Engage Targets with an M249 Machine Gun
071-030-0004(SL1)	Engage Targets with an MK19 Machine Gun
071-100-0003(SL1)	Engage Targets with an M4 or M4A1 Carbine
071-311-2130(SL1)	Engage Targets with an M203 Grenade Launcher
071-315-2308(SL1)	Engage Targets with an M16A1 or M16A2 Rifle Using a Night Vision Sight AN/PVS-4
071-325-4407(SL1)	Employ Hand Grenades
071-326-0502(SL1)	Move Under Direct Fire
071-326-0511(SL1)	React to Flares

071-326-0513(SL1)	Select Temporary Fighting Positions
071-329-1006(SL1)	Navigate from One Point on the Ground to Another Point While Dismounted
071-329-1030(SL1)	Navigate from One Point on the Ground to Another Point While Mounted
071-410-0002(SL1)	React to Direct Fire While Mounted
071-710-0006(SL1)	Plan Use of Night Vision Devices

Individual Task(s)	
071-326-5502(SL2)	Issue a Fragmentary Order
071-430-0002(SL2)	Conduct a Defense by a Squad
850-001-2000(SL2)	Employ Accident Prevention Measures and Risk Mgt Process

# Enlisted MOS: COM Skill Level: 3

Individual Task(s)	
071-410-0019(SL3)	Control Organic Fires
071-430-0003(SL3)	Consolidate a Squad Following Enemy Contact While in the Defense
071-430-0004(SL3)	Reorganize a Squad Following Enemy Contact While in the Defense
071-720-0015(SL3)	Conduct an Area Reconnaissance by a Platoon
850-001-3001(SL3)	Control Mission Safety Hazard

## Enlisted MOS: COM Skill Level: 4

Individual Task(s)	
071-326-5775(SL4)	Coordinate with an Adjacent Platoon
071-430-0006(SL4)	Conduct a Defense by a Platoon
071-430-0007(SL4)	Consolidate a Platoon Following Enemy Contact While in the Defense
071-430-0008(SL4)	Reorganize a Platoon Following Enemy Contact While in the Defense
850-001-4001(SL4)	Integrate Risk Mgt Into Platoon

## Officer MOS: COM Skill Level: Pre-Commissioned

Individual Task(s)	
01-9017.02-0002	Conduct a Battle Analysis
03-0170.01-1005	Perform Wartime Strength Accounting at Unit Level
04-3303.02-0014	Prepare Platoon or Company Combat Orders

# 17-3-1030.34-0001 Rearm/Resupply

# Enlisted MOS: COM Skill Level: 1

Individual Task(s)	
071-329-1006(SL1)	Navigate from One Point on the Ground to Another Point While Dismounted
071-329-1030(SL1)	Navigate from One Point on the Ground to Another Point While Mounted
113-637-2001(SL1)	Communicate via a Tactical Radio

Individual Task(s)	
850-001-2000(SL2)	Employ Accident Prevention Measures and Risk Mgt Process

Individual Task(s)

101-92Y-0002(SL3) Plan Tactical Re-Supply Operations 551-88M-0001(SL3) Lead a Convoy Serial/March Unit 850-001-3001(SL3) Control Mission Safety Hazard

## Enlisted MOS: COM Skill Level: 4

Individual Task(s)

In all vial to all (a)

101-92Y-0001(SL4) Supervise Supply Activities

151-357-0001(SL4) Supervise CSS Functions During Platoon Operations

805C-PAD-4595(SL4 Supervise Cross-leveling of Personnel

850-001-4001(SL4) Integrate Risk Mgt Into Platoon

### Officer MOS: COM Skill Level: Pre-Commissioned

01-9001.19-0001 Take Charge of a Platoon or Equivalent Organization 03-0170.01-1005 Perform Wartime Strength Accounting at Unit Level 04-3303.02-0014 Prepare Platoon or Company Combat Orders	individual Task(s)	
03-0170.01-1005 Perform Wartime Strength Accounting at Unit Level 04-3303.02-0014 Prepare Platoon or Company Combat Orders	01-5700.02-0001	Enforce Platoon and Company Communications Security Measures
04-3303.02-0014 Prepare Platoon or Company Combat Orders	01-9001.19-0001	Take Charge of a Platoon or Equivalent Organization
	03-0170.01-1005	Perform Wartime Strength Accounting at Unit Level
04.0000.00.0007	04-3303.02-0014	Prepare Platoon or Company Combat Orders
04-3303.02-0037 Navigate while Mounted	04-3303.02-0037	Navigate While Mounted

## 19-3-3105.34-0001 Process Captured Documents and Equipment

#### Enlisted MOS: COM Skill Level: 1

Individual Task(s)

301-371-1000(SL1) REPORT INTELLIGENCE INFORMATION

### Enlisted MOS: COM Skill Level: 2

Individual Task(s)

301-371-1200(SL2) PROCESS CAPTURED MATERIEL

850-001-2000(SL2) Employ Accident Prevention Measures and Risk Mgt Process

## Enlisted MOS: COM Skill Level: 3

Individual Task(s)

850-001-3001(SL3) Control Mission Safety Hazard

#### Enlisted MOS: COM Skill Level: 4

Individual Task(s)

850-001-4001(SL4) Integrate Risk Mgt Into Platoon

### 19-3-3106.34-0001 Handle Enemy Prisoners of War

Individual Task(s)

181-105-1001(SL1) Comply with the Law of War and the Geneva and Hague Conventions

### Enlisted MOS: COM Skill Level: 2

Individual	Task(s)
181-105-	2001/91

181-105-2001(SL2) Enforce the Law of War and the Geneva and Hague Conventions
181-105-2002(SL2) Conduct Combat Operations According to the Law of War
191-376-4102(SL2) Escort EPW/CI to Rear Areas
191-379-4405(SL2) PLAN MOVEMENT OF EPW/CI

850-001-2000(SL2) Employ Accident Prevention Measures and Risk Mgt Process

#### Enlisted MOS: COM Skill Level: 3

Individual Task(s)

191-378-6079(SL3) SUPERVISE THE ESCORT OF EPWCI TO COLLECTING POINT/HOLDING

AREA ENCLOSURE

850-001-3001(SL3) Control Mission Safety Hazard

#### Enlisted MOS: COM Skill Level: 4

Individual Task(s)

850-001-4001(SL4) Integrate Risk Mgt Into Platoon

### Officer MOS: COM Skill Level: Pre-Commissioned

Individual Task(s)

S1-9060.00-3000 Conduct Company and Battalion Operations According to the Laws of War S3-9060.00-1000 Conduct Small Unit Combat Operations According to the Law of War

#### 34-1-0002 Develop the Battalion Communications Plan

## Enlisted MOS: COM Skill Level: 2

Individual Task(s)

850-001-2000(SL2) Employ Accident Prevention Measures and Risk Mgt Process

## Enlisted MOS: COM Skill Level: 3

Individual Task(s)

850-001-3001(SL3) Control Mission Safety Hazard

## Enlisted MOS: COM Skill Level: 4

Individual Task(s)

850-001-4001(SL4) Integrate Risk Mgt Into Platoon

# Officer MOS: COM Skill Level: Pre-Commissioned

Individual Task(s)	
01-3303.03-0013	Prepare Battalion Combat Orders
01-9001.19-0002	Take Charge of a Company, Staff Section, or Equivalent Sized Organization
01-9007.01-0130	Write to Persuade a Decision Maker to Choose a Course of Action
01-9007.01-0250	Brief to Inform, Persuade, or Direct
03-9001.10-0003	Apply the Ethical Decision-Making Process
03-9001.12-0003	Communicate Effectively as a Commander or Staff Officer
03-9001.13-0001	Solve Problems Using the Military Problem Solving Process
04-9007.01-0220	Write to Inform or Direct

### 34-1-0003 Establish and Maintain Situational Awareness within the MI Battalion

## Enlisted MOS: COM Skill Level: 2

Individual Task(s)

850-001-2000(SL2) Employ Accident Prevention Measures and Risk Mgt Process

#### Enlisted MOS: COM Skill Level: 3

Individual Task(s)

850-001-3001(SL3) Control Mission Safety Hazard

## Enlisted MOS: COM Skill Level: 4

Individual Task(s)

850-001-4001(SL4) Integrate Risk Mgt Into Platoon

## Officer MOS: COM Skill Level: Pre-Commissioned

Individual Task(s)	
01-3303.03-0013	Prepare Battalion Combat Orders
01-9001.19-0002	Take Charge of a Company, Staff Section, or Equivalent Sized Organization
01-9007.01-0130	Write to Persuade a Decision Maker to Choose a Course of Action
01-9007.01-0250	Brief to Inform, Persuade, or Direct
03-9001.10-0003	Apply the Ethical Decision-Making Process
03-9001.10-0004	Apply the Ethical Decision-Making Process as a Commander or Staff Officer
03-9001.12-0003	Communicate Effectively as a Commander or Staff Officer
03-9001.13-0001	Solve Problems Using the Military Problem Solving Process
04-9007.01-0220	Write to Inform or Direct

### 34-1-0005 Coordinate and Control Battalion Moves

#### Enlisted MOS: COM Skill Level: 2

Individual Task(s)

850-001-2000(SL2) Employ Accident Prevention Measures and Risk Mgt Process

## Enlisted MOS: COM Skill Level: 3

Individual Task(s)

551-721-3348 PERFORM DUTIES AS SERIAL/MARCH UNIT COMMANDER

850-001-3001(SL3) Control Mission Safety Hazard

#### Enlisted MOS: COM Skill Level: 4

Individual Task(s)

551-721-4326 PERFORM DUTIES AS CONVOY COMMANDER

850-001-4001(SL4) Integrate Risk Mgt Into Platoon

### Officer MOS: COM Skill Level: Pre-Commissioned

Individual Task(s)	
01-3303.03-0013	Prepare Battalion Combat Orders
01-9001.19-0002	Take Charge of a Company, Staff Section, or Equivalent Sized Organization
01-9007.01-0130	Write to Persuade a Decision Maker to Choose a Course of Action
01-9007.01-0250	Brief to Inform, Persuade, or Direct
03-9001.10-0004	Apply the Ethical Decision-Making Process as a Commander or Staff Officer
03-9001.12-0003	Communicate Effectively as a Commander or Staff Officer
03-9001.13-0001	Solve Problems Using the Military Problem Solving Process
04-9007.01-0220	Write to Inform or Direct

### 34-1-0006 Prepare the Logistic Plan

### Enlisted MOS: COM Skill Level: 2

Individual Task(s)

850-001-2000(SL2) Employ Accident Prevention Measures and Risk Mgt Process

## Enlisted MOS: COM Skill Level: 3

Individual Task(s)

850-001-3001(SL3) Control Mission Safety Hazard

#### Enlisted MOS: COM Skill Level: 4

Individual Task(s)

101-92Y-0001(SL4) Supervise Supply Activities

151-357-0002(SL4) Coordinate Combat Service Support (CSS) Operations

850-001-4001(SL4) Integrate Risk Mgt Into Platoon

## Officer MOS: COM Skill Level: Pre-Commissioned

Individual Task(s)	
01-3303.03-0013	Prepare Battalion Combat Orders
01-9001.19-0002	Take Charge of a Company, Staff Section, or Equivalent Sized Organization
01-9007.01-0130	Write to Persuade a Decision Maker to Choose a Course of Action
01-9007.01-0250	Brief to Inform, Persuade, or Direct
03-5101.00-0281	Direct the Preparation and Maintenance of Unit Supply Records
03-5101.00-0284	Inspect Unit Supply Records
03-9001.10-0004	Apply the Ethical Decision-Making Process as a Commander or Staff Officer
03-9001.12-0003	Communicate Effectively as a Commander or Staff Officer

03-9001.13-0001 Solve Problems Using the Military Problem Solving Process

04-9007.01-0220 Write to Inform or Direct

### 34-1-0007 Establish and Maintain Combat Service Support (CSS) Situational Awareness

Enlisted MOS: COM Skill Level: 2

Individual Task(s)

850-001-2000(SL2) Employ Accident Prevention Measures and Risk Mgt Process

Enlisted MOS: COM Skill Level: 3

Individual Task(s)

850-001-3001(SL3) Control Mission Safety Hazard

Enlisted MOS: COM Skill Level: 4

Individual Task(s)

091-CLT-3009(SL4) Supervise Maintenance Operations

101-92Y-0001(SL4) Supervise Supply Activities 850-001-4001(SL4) Integrate Risk Mgt Into Platoon

#### Officer MOS: COM Skill Level: Pre-Commissioned

Individual Task(s)	
01-4965.90-0001	Supervise Unit Maintenance Operations
01-9001.19-0002	Take Charge of a Company, Staff Section, or Equivalent Sized Organization
01-9007.01-0130	Write to Persuade a Decision Maker to Choose a Course of Action
01-9007.01-0250	Brief to Inform, Persuade, or Direct
03-5101.00-0281	Direct the Preparation and Maintenance of Unit Supply Records
03-9001.10-0004	Apply the Ethical Decision-Making Process as a Commander or Staff Officer
03-9001.12-0003	Communicate Effectively as a Commander or Staff Officer
03-9001.13-0001	Solve Problems Using the Military Problem Solving Process
04-9007.01-0220	Write to Inform or Direct

# 34-1-0008 Supervise Sustainment Operations

Enlisted MOS: COM Skill Level: 2

Individual Task(s)

850-001-2000(SL2) Employ Accident Prevention Measures and Risk Mgt Process

# 34-1-0009 Manage and Coordinate Battalion Supply Operations

Enlisted MOS: COM Skill Level: 2

Individual Task(s)

101-92Y-0003(SL2) Enforce Compliance with Supply Discipline Procedures

101-92Y-0004(SL2) Enforce Property Accountability Policies

101-92Y-0005(SL2) Enforce Compliance with Property Accountability Policies
850-001-2000(SL2) Employ Accident Prevention Measures and Risk Mgt Process

#### Enlisted MOS: COM Skill Level: 3

Individual Task(s)

101-92Y-0002(SL3) Plan Tactical Re-Supply Operations 850-001-3001(SL3) Control Mission Safety Hazard

### Enlisted MOS: COM Skill Level: 4

Individual Task(s)

091-CLT-3009(SL4) Supervise Maintenance Operations

101-92Y-0001(SL4) Supervise Supply Activities 850-001-4001(SL4) Integrate Risk Mgt Into Platoon

### Officer MOS: COM Skill Level: Pre-Commissioned

Individual Task(s)

01-4965.90-0001 Supervise Unit Maintenance Operations

03-5101.00-0281 Direct the Preparation and Maintenance of Unit Supply Records

### 34-1-0010 Participate in the Operation Order Process (S-1)

#### Enlisted MOS: COM Skill Level: 2

Individual Task(s)

850-001-2000(SL2) Employ Accident Prevention Measures and Risk Mgt Process

# Enlisted MOS: COM Skill Level: 3

Individual Task(s)

850-001-3001(SL3) Control Mission Safety Hazard

#### Enlisted MOS: COM Skill Level: 4

Individual Task(s)

850-001-4001(SL4) Integrate Risk Mgt Into Platoon

# Officer MOS: COM Skill Level: Pre-Commissioned

Individual Task(s)	
01-3303.03-0013	Prepare Battalion Combat Orders
01-9001.19-0002	Take Charge of a Company, Staff Section, or Equivalent Sized Organization
01-9007.01-0130	Write to Persuade a Decision Maker to Choose a Course of Action
01-9007.01-0250	Brief to Inform, Persuade, or Direct
03-9001.10-0004	Apply the Ethical Decision-Making Process as a Commander or Staff Officer
03-9001.12-0003	Communicate Effectively as a Commander or Staff Officer
03-9001.13-0001	Solve Problems Using the Military Problem Solving Process
03-9007.01-0010	Write in the Army Style
04-9007.01-0220	Write to Inform or Direct

## 34-1-0400 Plan Battalion Intelligence and Electronic Warfare (IEW) Operations

Enlisted MOS: COM Skill Level: 2

Individual Task(s)

850-001-2000(SL2) Employ Accident Prevention Measures and Risk Mgt Process

Enlisted MOS: COM Skill Level: 3

Individual Task(s)

850-001-3001(SL3) Control Mission Safety Hazard

Enlisted MOS: COM Skill Level: 4

Individual Task(s)

850-001-4001(SL4) Integrate Risk Mgt Into Platoon

#### Officer MOS: COM Skill Level: Pre-Commissioned

Prepare Battalion Combat Orders
Take Charge of a Company, Staff Section, or Equivalent Sized Organization
Write to Persuade a Decision Maker to Choose a Course of Action
Brief to Inform, Persuade, or Direct
Apply the Ethical Decision-Making Process as a Commander or Staff Officer
Communicate Effectively as a Commander or Staff Officer
Solve Problems Using the Military Problem Solving Process
Write to Inform or Direct

## 34-1-0405 Employ Security Measures

Enlisted MOS: COM Skill Level: 1

Individual Task(s)

301-371-1052(SL1) PROTECT CLASSIFIED INFORMATION AND MATERIAL

Enlisted MOS: COM Skill Level: 2

Individual Task(s)

850-001-2000(SL2) Employ Accident Prevention Measures and Risk Mgt Process

Enlisted MOS: COM Skill Level: 3

Individual Task(s)

805C-PAD-3591(SL3 Protect Classified Information and Materials 805C-PAD-3594(SL3 Store Classified Information and Materials

850-001-3001(SL3) Control Mission Safety Hazard

Individual Task(s)

850-001-4001(SL4) Integrate Risk Mgt Into Platoon

#### 34-1-0406 **Develop the Battalion OPORD**

#### Enlisted MOS: COM Skill Level: 2

Individual Task(s)

Employ Accident Prevention Measures and Risk Mgt Process 850-001-2000(SL2)

### Enlisted MOS: COM Skill Level: 3

Individual Task(s)

850-001-3001(SL3) Control Mission Safety Hazard

## Enlisted MOS: COM Skill Level: 4

Individual Task(s)

850-001-4001(SL4) Integrate Risk Mgt Into Platoon

#### Officer MOS: COM Skill Level: Pre-Commissioned

Individual Task(s)	
01-3303.03-0013	Prepare Battalion Combat Orders
01-9001.19-0002	Take Charge of a Company, Staff Section, or Equivalent Sized Organization
01-9007.01-0130	Write to Persuade a Decision Maker to Choose a Course of Action
01-9007.01-0250	Brief to Inform, Persuade, or Direct
03-9001.10-0004	Apply the Ethical Decision-Making Process as a Commander or Staff Officer
03-9001.12-0003	Communicate Effectively as a Commander or Staff Officer
03-9001.13-0001	Solve Problems Using the Military Problem Solving Process
04-9007.01-0220	Write to Inform or Direct

#### 34-1-0407 **Establish the Battalion Tactical Operations Center**

#### Enlisted MOS: COM Skill Level: 1

Individual Task(s)

113-637-2001(SL1) Communicate via a Tactical Radio

181-105-1001(SL1) Comply with the Law of War and the Geneva and Hague Conventions

301-371-1050(SL1) IMPLEMENT OPERATIONS SECURITY (OPSEC) MEASURES

#### Enlisted MOS: COM Skill Level: 2

Individual Task(s)

181-105-2001(SL2) Enforce the Law of War and the Geneva and Hague Conventions

181-105-2002(SL2) Conduct Combat Operations According to the Law of War 850-001-2000(SL2) Employ Accident Prevention Measures and Risk Mgt Process

Individual Task(s)

071-332-5000(SL3) Prepare an Operation Overlay 071-332-5021(SL3) Prepare a Situation Map 850-001-3001(SL3) Control Mission Safety Hazard

#### Enlisted MOS: COM Skill Level: 4

Individual Task(s)

850-001-4001(SL4) Integrate Risk Mgt Into Platoon

### Officer MOS: COM Skill Level: Pre-Commissioned

Take Charge of a Company, Staff Section, or Equivalent Sized Organization
Brief to Inform, Persuade, or Direct
Conduct a Battle Analysis
Perform Wartime Strength Accounting at Unit Level
Communicate Effectively as a Commander or Staff Officer
Solve Problems Using the Military Problem Solving Process
Motivate Subordinates to Accomplish Unit Missions
Implement Mission-Oriented Protective Posture Based on Threat or Direction
Operate Communications Security Equipment VINSON
Describe the Brigade Fight

# 34-1-0408 Manage Intelligence and Electronic Warfare Assets

### Enlisted MOS: COM Skill Level: 1

Individual Task(s)

113-637-2001(SL1) Communicate via a Tactical Radio
301-371-1000(SL1) REPORT INTELLIGENCE INFORMATION
301-371-1050(SL1) IMPLEMENT OPERATIONS SECURITY (OPSEC) MEASURES
301-371-1052(SL1) PROTECT CLASSIFIED INFORMATION AND MATERIAL

# Enlisted MOS: COM Skill Level: 2

Individual Task(s)

850-001-2000(SL2) Employ Accident Prevention Measures and Risk Mgt Process

### Enlisted MOS: COM Skill Level: 3

Individual Task(s)

071-332-5000(SL3) Prepare an Operation Overlay
071-332-5021(SL3) Prepare a Situation Map
301-371-1150(SL3) IDENTIFY INTELLIGENCE AND ELECTRONIC WARFARE (IEW) ASSETS

850-001-3001(SL3) Control Mission Safety Hazard

### Enlisted MOS: COM Skill Level: 4

Individual Task(s)

850-001-4001(SL4) Integrate Risk Mgt Into Platoon

### Officer MOS: COM Skill Level: Pre-Commissioned

Individual Task(s)	
01-3303.03-0013	Prepare Battalion Combat Orders
01-9001.19-0002	Take Charge of a Company, Staff Section, or Equivalent Sized Organization
01-9007.01-0130	Write to Persuade a Decision Maker to Choose a Course of Action
01-9007.01-0250	Brief to Inform, Persuade, or Direct
01-9017.02-0002	Conduct a Battle Analysis
03-9001.12-0003	Communicate Effectively as a Commander or Staff Officer
03-9001.13-0001	Solve Problems Using the Military Problem Solving Process
03-9003.02-0001	Manage Accident Risk in Unit Operations
04-9007.01-0220	Write to Inform or Direct

# 34-1-0418 Perform Communications Electronics (C-E) Functions

### Enlisted MOS: COM Skill Level: 1

Individual Task(s)

113-637-2001(SL1) Communicate via a Tactical Radio

# Enlisted MOS: COM Skill Level: 2

Individual Task(s)

850-001-2000(SL2) Employ Accident Prevention Measures and Risk Mgt Process

# Enlisted MOS: COM Skill Level: 3

Individual Task(s)

850-001-3001(SL3) Control Mission Safety Hazard

# Enlisted MOS: COM Skill Level: 4

Individual Task(s)

850-001-4001(SL4) Integrate Risk Mgt Into Platoon

Individual Task(s)	
01-3303.03-0013	Prepare Battalion Combat Orders
01-9001.19-0002	Take Charge of a Company, Staff Section, or Equivalent Sized Organization
01-9007.01-0130	Write to Persuade a Decision Maker to Choose a Course of Action
01-9007.01-0250	Brief to Inform, Persuade, or Direct
03-9001.10-0004	Apply the Ethical Decision-Making Process as a Commander or Staff Officer
03-9001.12-0003	Communicate Effectively as a Commander or Staff Officer
03-9001.13-0001	Solve Problems Using the Military Problem Solving Process
03-9003.02-0001	Manage Accident Risk in Unit Operations
04-9007.01-0220	Write to Inform or Direct

### 34-1-0420 Maintain Equipment and Maintenance Status

### Enlisted MOS: COM Skill Level: 2

Individual Task(s)

850-001-2000(SL2) Employ Accident Prevention Measures and Risk Mgt Process

### Enlisted MOS: COM Skill Level: 3

Individual Task(s)

850-001-3001(SL3) Control Mission Safety Hazard

### Enlisted MOS: COM Skill Level: 4

Individual Task(s)

091-CLT-3009(SL4) Supervise Maintenance Operations
101-92Y-0001(SL4) Supervise Supply Activities

151-357-0002(SL4) Coordinate Combat Service Support (CSS) Operations

850-001-4001(SL4) Integrate Risk Mgt Into Platoon

### Officer MOS: COM Skill Level: Pre-Commissioned

Individual Task(s)	
01-4965.90-0001	Supervise Unit Maintenance Operations
01-9001.19-0002	Take Charge of a Company, Staff Section, or Equivalent Sized Organization
03-4995.90-0010	Direct Vehicle and Equipment Recovery Operations
03-5101.00-0281	Direct the Preparation and Maintenance of Unit Supply Records
03-5101.00-0284	Inspect Unit Supply Records
03-9001.10-0004	Apply the Ethical Decision-Making Process as a Commander or Staff Officer
03-9001.12-0003	Communicate Effectively as a Commander or Staff Officer
03-9001.13-0001	Solve Problems Using the Military Problem Solving Process
03-9003.03-0001	Supervise the Management of Accident Risk in Unit Operations

# 34-1-0421 Procure and Dispatch all Classes of Supplies

### Enlisted MOS: COM Skill Level: 2

Individual Task(s)

101-92Y-0003(SL2) Enforce Compliance with Supply Discipline Procedures 101-92Y-0004(SL2) Enforce Property Accountability Policies

101-92Y-0005(SL2) Enforce Compliance with Property Accountability Policies

850-001-2000(SL2) Employ Accident Prevention Measures and Risk Mgt Process

# Enlisted MOS: COM Skill Level: 3

Individual Task(s)

101-92Y-0002(SL3) Plan Tactical Re-Supply Operations 850-001-3001(SL3) Control Mission Safety Hazard

# Individual Task(s)

101-92Y-0001(SL4) Supervise Supply Activities

151-357-0002(SL4) Coordinate Combat Service Support (CSS) Operations

850-001-4001(SL4) Integrate Risk Mgt Into Platoon

# Officer MOS: COM Skill Level: Pre-Commissioned

Take Charge of a Company, Staff Section, or Equivalent Sized Organization
Brief to Inform, Persuade, or Direct
Direct the Preparation and Maintenance of Unit Supply Records
Inspect Unit Supply Records
Communicate Effectively as a Commander or Staff Officer
Solve Problems Using the Military Problem Solving Process
Manage Accident Risk in Unit Operations
Write to Inform or Direct

# 34-1-0423 Establish the Administration and Logistics Center Site

# Enlisted MOS: COM Skill Level: 1

Individual Task(s)	
052-191-1361(SL1)	CAMOUFLAGE YOURSELF AND YOUR INDIVIDUAL EQUIPMENT
052-191-1362(SL1)	CAMOUFLAGE EQUIPMENT
071-022-0015(SL1)	Prepare a Range Card for a Caliber .50 M2 Machine Gun
071-030-0002(SL1)	Prepare a Range Card for an MK19 Machine Gun
071-312-4032(SL1)	Prepare a Range Card for an M249 Machine Gun
071-325-4425(SL1)	Employ an M18A1 Claymore Mine
071-326-0513(SL1)	Select Temporary Fighting Positions
071-326-5703(SL1)	Construct Individual Fighting Positions
071-329-1006(SL1)	Navigate from One Point on the Ground to Another Point While Dismounted
071-329-1008	MEASURE DISTANCE ON A MAP
071-329-1030(SL1)	Navigate from One Point on the Ground to Another Point While Mounted
071-331-0815	PRACTICE NOISE, LIGHT, AND LITTER DISCIPLINE
071-331-0815(SL1)	Practice Noise, Light, and Litter Discipline
071-331-0852	CLEAR A FIELD OF FIRE
071-710-0006(SL1)	Plan Use of Night Vision Devices
113-637-2001(SL1)	Communicate via a Tactical Radio
551-721-1363	DRIVE VEHICLE WITH OR WITHOUT TRAILER/SEMITRAILER IN BLACKOUT CONDITIONS
551-88M-0005(SL1)	Operate a Vehicle in a Convoy

Individual Task(s)	
071-326-0515	SELECT A MOVEMENT ROUTE USING A MAP
071-326-5704(SL2)	Supervise Construction of a Fighting Position
071-326-5705(SL2)	Establish an Observation Post
071-329-1019(SL2)	Use a Map Overlay
071-430-0002(SL2)	Conduct a Defense by a Squad
091-CLT-4029(SL2)	Supervise Preventive Maintenance Checks and Services (PMCS)

850-001-2000(SL2) Employ Accident Prevention Measures and Risk Mgt Process

# Enlisted MOS: COM Skill Level: 3

Individual Task(s)	
052-195-3066(SL3)	DIRECT CONSTRUCTION OF NONEXPLOSIVE OBSTACLES
071-326-3013(SL3)	CONDUCT A TACTICAL ROAD MARCH
071-326-5805(SL3)	Conduct a Route Reconnaissance Mission
071-410-0012(SL3)	Conduct Occupation of an Assembly Area
101-92Y-0002(SL3)	Plan Tactical Re-Supply Operations
441-091-3000(SL3)	Supervise the Implementation of Air Defense Measures
551-721-3352	DIRECT CONVOY DEFENSE OPERATIONS
551-88M-0001(SL3)	Lead a Convoy Serial/March Unit
850-001-3001(SL3)	Control Mission Safety Hazard

# Enlisted MOS: COM Skill Level: 4

Individual Task(s)	
052-196-3065 PREPARE A ROUTE RECONNAISSANCE OVERLA	ΑY
071-326-5770 PREPARE A PLATOON SECTOR SKETCH	
071-326-5775(SL4) Coordinate with an Adjacent Platoon	
071-430-0006(SL4) Conduct a Defense by a Platoon	
101-CLT-0198(SL4) Supervise Tactical Feeding Operation	
551-721-3359 PREPARE A STRIP MAP	
551-721-4326(SL4) PERFORM DUTIES AS CONVOY COMMANDER	
850-001-4001(SL4) Integrate Risk Mgt Into Platoon	

# Officer MOS: COM Skill Level: Pre-Commissioned

Individual Task(s)	
01-0401.20-0001	Direct Unit Air Defense
01-1940.00-1001	Supervise Construction of Obstacles
01-3301.02-0011	Defend a Company Position
01-7200.75-0100	Conduct Convoy Operations
01-7300.75-0500	Plan Convoy Operations
01-9001.19-0002	Take Charge of a Company, Staff Section, or Equivalent Sized Organization
01-9017.02-0002	Conduct a Battle Analysis
03-0170.01-1005	Perform Wartime Strength Accounting at Unit Level
03-4966.90-0010	Supervise Preventive Maintenance Checks and Services
03-5105.00-0002	Direct Field Feeding Operations
03-9001.10-0004	Apply the Ethical Decision-Making Process as a Commander or Staff Officer
03-9001.13-0001	Solve Problems Using the Military Problem Solving Process
03-9001.14-0002	Motivate Subordinates to Accomplish Unit Missions
03-9003.02-0001	Manage Accident Risk in Unit Operations
03-9003.03-0001	Supervise the Management of Accident Risk in Unit Operations
04-3303.02-0037	Navigate While Mounted
O4-3303.02-0040	Navigate with a Compass and Map
S3-8961.00-0001	Describe Rear Operations Doctrine Leadership
S3-9001.18-0002	Minimize Combat Stress

# 34-1-0424 Conduct Administration and Logistics Center Operations

Individual Task(s)

113-637-2001(SL1) Communicate via a Tactical Radio

301-371-1050(SL1) IMPLEMENT OPERATIONS SECURITY (OPSEC) MEASURES

### Enlisted MOS: COM Skill Level: 2

The alternations			۱ _ ۱	ı.
Individu	บลเ เ	asku	S	١

071-329-1019(SL2) Use a Map Overlay

101-92Y-0003(SL2) Enforce Compliance with Supply Discipline Procedures
181-105-2002(SL2) Conduct Combat Operations According to the Law of War
805C-PAD-2461(SL2) Maintain Accountability of Personnel (Status Report)
850-001-2000(SL2) Employ Accident Prevention Measures and Risk Mgt Process

### Enlisted MOS: COM Skill Level: 3

### Individual Task(s)

071-332-5000(SL3) Prepare an Operation Overlay

071-332-5021(SL3) Prepare a Situation Map

101-92Y-0002(SL3) Plan Tactical Re-Supply Operations 850-001-3001(SL3) Control Mission Safety Hazard

# Enlisted MOS: COM Skill Level: 4

### Individual Task(s)

091-CLT-3009(SL4) Supervise Maintenance Operations

101-92Y-0001(SL4) Supervise Supply Activities

101-CLT-0198(SL4) Supervise Tactical Feeding Operation

151-357-0002(SL4) Coordinate Combat Service Support (CSS) Operations 159-200-2020(SL4) Integrate threat capabilities into mission planning.

850-001-4001(SL4) Integrate Risk Mgt Into Platoon

anization
aff Officer

# 34-1-2032 Conduct Intelligence Functions for Deployment

# Enlisted MOS: COM Skill Level: 1

Individual Task(s)

113-637-2001(SL1) Communicate via a Tactical Radio

301-371-1000(SL1) REPORT INTELLIGENCE INFORMATION

301-371-1052(SL1) PROTECT CLASSIFIED INFORMATION AND MATERIAL

# Enlisted MOS: COM Skill Level: 2

Individua	l Task(s)
-----------	-----------

071-326-5502(SL2)	Issue a Fragmentary Order
071-326-5503(SL2)	Issue a Warning Order
071-326-5505(SL2)	Issue an Oral Operation Order
071-326-5705(SL2)	Establish an Observation Post
071-329-1019(SL2)	Use a Map Overlay
181-105-2002(SL2)	Conduct Combat Operations According to the Law of War
301-371-1200(SL2)	PROCESS CAPTURED MATERIEL
805C-PAD-2461(SL2	Maintain Accountability of Personnel (Status Report)
850-001-2000(SL2)	Employ Accident Prevention Measures and Risk Mgt Process

### Enlisted MOS: COM Skill Level: 3

# Individual Task(s)

Prepare an Operation Overlay
Prepare a Situation Map
Conduct Occupation of an Assembly Area
Plan Tactical Re-Supply Operations
IDENTIFY INTELLIGENCE AND ELECTRONIC WARFARE (IEW) ASSETS
Supervise the Implementation of Air Defense Measures
Protect Classified Information and Materials
Store Classified Information and Materials
Control Mission Safety Hazard

# Enlisted MOS: COM Skill Level: 4

Individual	Task(s)
------------	---------

081-831-1047(SL4)	SUPERVISE THE IMPLEMENTATION OF PREVENTIVE MEDICINE POLICIES
091-CLT-3009(SL4)	Supervise Maintenance Operations
101-92Y-0001(SL4)	Supervise Supply Activities
101-CLT-0198(SL4)	Supervise Tactical Feeding Operation
151-357-0002(SL4)	Coordinate Combat Service Support (CSS) Operations
159-200-2020(SL4)	Integrate threat capabilities into mission planning.
805C-PAD-4595(SL4	Supervise Cross-leveling of Personnel
850-001-4001(SL4)	Integrate Risk Mgt Into Platoon

# Officer MOS: COM Skill Level: Pre-Commissioned

Individual Task(s)

01-0401.20-0001	Direct Unit Air Defense
01-1940.00-1001	Supervise Construction of Obstacles
01-3301.02-0011	Defend a Company Position
01-4965.90-0001	Supervise Unit Maintenance Operations
01-9001.17-0003	Build a Cohesive Unit or Organization
01-9001.19-0002	Take Charge of a Company, Staff Section, or Equivalent Sized Organization
01-9007.01-0250	Brief to Inform, Persuade, or Direct
01-9017.02-0002	Conduct a Battle Analysis
03-0170.01-1005	Perform Wartime Strength Accounting at Unit Level
03-4995.90-0010	Direct Vehicle and Equipment Recovery Operations
03-5105.00-0002	Direct Field Feeding Operations
03-8310.00-9000	Supervise Unit Preventive Medicine and Field Sanitation Procedures
03-9001.10-0004	Apply the Ethical Decision-Making Process as a Commander or Staff Officer
03-9001.11-0002	Establish a Positive Command Climate
03-9001.12-0003	Communicate Effectively as a Commander or Staff Officer
03-9001.13-0001	Solve Problems Using the Military Problem Solving Process
03-9001.14-0002	Motivate Subordinates to Accomplish Unit Missions
03-9003.02-0001	Manage Accident Risk in Unit Operations
03-9003.03-0001	Supervise the Management of Accident Risk in Unit Operations
04-3303.02-0014	Prepare Platoon or Company Combat Orders
04-3303.02-0037	Navigate While Mounted
04-5030.00-2013	Implement Mission-Oriented Protective Posture Based on Threat or Direction
S1-9011.07-0001	Describe the Brigade Fight
S3-9001.18-0002	Minimize Combat Stress
S3-9060.00-1000	Conduct Small Unit Combat Operations According to the Law of War

#### 34-1-9011 **Supervise MI Battalion IEW Operations During Mission Execution**

# Enlisted MOS: COM Skill Level: 1

Individual Task(s)

113-637-2001(SL1) Communicate via a Tactical Radio

301-371-1000(SL1) REPORT INTELLIGENCE INFORMATION

301-371-1052(SL1) PROTECT CLASSIFIED INFORMATION AND MATERIAL

# Enlisted MOS: COM Skill Level: 2

Individual Task(s)	Individual	Task(s)
--------------------	------------	---------

071-326-5502(SL2)	Issue a Fragmentary Order
071-326-5503(SL2)	Issue a Warning Order
071-326-5505(SL2)	Issue an Oral Operation Order
071-326-5705(SL2)	Establish an Observation Post
071-329-1019(SL2)	Use a Map Overlay
181-105-2002(SL2)	Conduct Combat Operations According to the Law of War
301-371-1200(SL2)	PROCESS CAPTURED MATERIEL
805C-PAD-2461(SL2	Maintain Accountability of Personnel (Status Report)
9E0 004 2000(SL2)	Employ Agaident Proyentian Maggures and Rick Mat Process

850-001-2000(SL2) Employ Accident Prevention Measures and Risk Mgt Process

# Enlisted MOS: COM Skill Level: 3

Individual Task(s)

ETS
E

Individual Task(s) 081-831-1047(SL4) 091-CLT-3009(SL4) 101-92Y-0001(SL4) 101-CLT-0198(SL4)	SUPERVISE THE IMPLEMENTATION OF PREVENTIVE MEDICINE POLICIES Supervise Maintenance Operations Supervise Supply Activities Supervise Tactical Feeding Operation
151-357-0002(SL4)	Coordinate Combat Service Support (CSS) Operations
159-200-2020(SL4)	Integrate threat capabilities into mission planning.
805C-PAD-4595(SL4	Supervise Cross-leveling of Personnel
850-001-4001(SL4)	Integrate Risk Mgt Into Platoon

# Officer MOS: COM Skill Level: Pre-Commissioned

Individual Task(s)	
01-0401.20-0001	Direct Unit Air Defense
01-1940.00-1001	Supervise Construction of Obstacles
01-3301.02-0011	Defend a Company Position
01-4965.90-0001	Supervise Unit Maintenance Operations
01-9001.17-0003	Build a Cohesive Unit or Organization
01-9001.19-0002	Take Charge of a Company, Staff Section, or Equivalent Sized Organization
01-9007.01-0250	Brief to Inform, Persuade, or Direct
01-9017.02-0002	Conduct a Battle Analysis
03-0170.01-1005	Perform Wartime Strength Accounting at Unit Level
03-4995.90-0010	Direct Vehicle and Equipment Recovery Operations
03-5105.00-0002	Direct Field Feeding Operations
03-8310.00-9000	Supervise Unit Preventive Medicine and Field Sanitation Procedures
03-9001.10-0004	Apply the Ethical Decision-Making Process as a Commander or Staff Officer
03-9001.11-0002	Establish a Positive Command Climate
03-9001.12-0003	Communicate Effectively as a Commander or Staff Officer
03-9001.13-0001	Solve Problems Using the Military Problem Solving Process
03-9001.14-0002	Motivate Subordinates to Accomplish Unit Missions
03-9003.02-0001	Manage Accident Risk in Unit Operations
03-9003.03-0001	Supervise the Management of Accident Risk in Unit Operations
04-3303.02-0014	Prepare Platoon or Company Combat Orders
04-3303.02-0037	Navigate While Mounted
04-5030.00-2013	Implement Mission-Oriented Protective Posture Based on Threat or Direction
S1-9011.07-0001	Describe the Brigade Fight
S3-9001.18-0002	Minimize Combat Stress
S3-9060.00-1000	Conduct Small Unit Combat Operations According to the Law of War

# 34-2-9012 Execute Headquarters & Headquarters Operations Company (HHOC) Operations

Individual Task(s)

113-637-2001(SL1) Communicate via a Tactical Radio

301-371-1000(SL1) REPORT INTELLIGENCE INFORMATION

301-371-1052(SL1) PROTECT CLASSIFIED INFORMATION AND MATERIAL

### Enlisted MOS: COM Skill Level: 2

Individual Task(s)	
071-326-5502(SL2)	Issue a Fragmentary Order
071-326-5503(SL2)	Issue a Warning Order
071-326-5505(SL2)	Issue an Oral Operation Order
071-326-5705(SL2)	Establish an Observation Post
071-329-1019(SL2)	Use a Map Overlay
181-105-2002(SL2)	Conduct Combat Operations According to the Law of War
301-371-1200(SL2)	PROCESS CAPTURED MATERIEL
805C-PAD-2461(SL2	Maintain Accountability of Personnel (Status Report)
850-001-2000(SL2)	Employ Accident Prevention Measures and Risk Mgt Process

# Enlisted MOS: COM Skill Level: 3

Prepare an Operation Overlay
Prepare a Situation Map
Conduct Occupation of an Assembly Area
Plan Tactical Re-Supply Operations
IDENTIFY INTELLIGENCE AND ELECTRONIC WARFARE (IEW) ASSETS
Supervise the Implementation of Air Defense Measures
Control Mission Safety Hazard

### Enlisted MOS: COM Skill Level: 4

Individual Task(s)	
081-831-1047(SL4)	SUPERVISE THE IMPLEMENTATION OF PREVENTIVE MEDICINE POLICIES
091-CLT-3009(SL4)	Supervise Maintenance Operations
101-92Y-0001(SL4)	Supervise Supply Activities
101-CLT-0198(SL4)	Supervise Tactical Feeding Operation
151-357-0002(SL4)	Coordinate Combat Service Support (CSS) Operations
159-200-2020(SL4)	Integrate threat capabilities into mission planning.
805C-PAD-4595(SL4	Supervise Cross-leveling of Personnel
850-001-4001(SL4)	Integrate Risk Mgt Into Platoon

Individual Task(s)	
01-0401.20-0001	Direct Unit Air Defense
01-1940.00-1001	Supervise Construction of Obstacles
01-3301.02-0011	Defend a Company Position
01-4965.90-0001	Supervise Unit Maintenance Operations
01-9001.17-0003	Build a Cohesive Unit or Organization
01-9001.19-0002	Take Charge of a Company, Staff Section, or Equivalent Sized Organization

01-9007.01-0250	Brief to Inform, Persuade, or Direct
01-9017.02-0002	Conduct a Battle Analysis
03-0170.01-1005	Perform Wartime Strength Accounting at Unit Level
03-4995.90-0010	Direct Vehicle and Equipment Recovery Operations
03-5105.00-0002	Direct Field Feeding Operations
03-8310.00-9000	Supervise Unit Preventive Medicine and Field Sanitation Procedures
03-9001.10-0004	Apply the Ethical Decision-Making Process as a Commander or Staff Officer
03-9001.11-0002	Establish a Positive Command Climate
03-9001.12-0003	Communicate Effectively as a Commander or Staff Officer
03-9001.13-0001	Solve Problems Using the Military Problem Solving Process
03-9001.14-0002	Motivate Subordinates to Accomplish Unit Missions
03-9003.02-0001	Manage Accident Risk in Unit Operations
03-9003.03-0001	Supervise the Management of Accident Risk in Unit Operations
04-3303.02-0014	Prepare Platoon or Company Combat Orders
04-3303.02-0037	Navigate While Mounted
04-5030.00-2013	Implement Mission-Oriented Protective Posture Based on Threat or Direction
S1-9011.07-0001	Describe the Brigade Fight
S3-9001.18-0002	Minimize Combat Stress
S3-9060.00-1000	Conduct Small Unit Combat Operations According to the Law of War

# 34-3-0001 Monitor Platoon Operational Status

### Enlisted MOS: COM Skill Level: 1

Individual	Task(s)
------------	---------

113-637-2001(SL1) Communicate via a Tactical Radio

301-371-1000(SL1) REPORT INTELLIGENCE INFORMATION

301-371-1052(SL1) PROTECT CLASSIFIED INFORMATION AND MATERIAL

### Enlisted MOS: COM Skill Level: 2

Individual Task(s)

181-105-2002(SL2) Conduct Combat Operations According to the Law of War 805C-PAD-2461(SL2 Maintain Accountability of Personnel (Status Report)

850-001-2000(SL2) Employ Accident Prevention Measures and Risk Mgt Process

### Enlisted MOS: COM Skill Level: 3

Individual Task(s)

071-332-5000(SL3) Prepare an Operation Overlay
071-332-5021(SL3) Prepare a Situation Map
101-92Y-0002(SL3) Plan Tactical Re-Supply Operations
441-091-3000(SL3) Supervise the Implementation of Air Defense Measures
850-001-3001(SL3) Control Mission Safety Hazard

### Enlisted MOS: COM Skill Level: 4

Individual Task(s)

101-92Y-0001(SL4) Supervise Supply Activities

101-CLT-0198(SL4) Supervise Tactical Feeding Operation

151-357-0001(SL4) Supervise CSS Functions During Platoon Operations

805C-PAD-4595(SL4 Supervise Cross-leveling of Personnel 850-001-4001(SL4) Integrate Risk Mgt Into Platoon

#### Officer MOS: COM Skill Level: Pre-Commissioned

Individual Task(s)	
01-9001.17-0003	Build a Cohesive Unit or Organization
01-9001.19-0002	Take Charge of a Company, Staff Section, or Equivalent Sized Organization
01-9007.01-0250	Brief to Inform, Persuade, or Direct
01-9017.02-0002	Conduct a Battle Analysis
03-5105.00-0002	Direct Field Feeding Operations
03-8310.00-9000	Supervise Unit Preventive Medicine and Field Sanitation Procedures
03-9001.10-0004	Apply the Ethical Decision-Making Process as a Commander or Staff Officer
03-9001.12-0003	Communicate Effectively as a Commander or Staff Officer
03-9001.13-0001	Solve Problems Using the Military Problem Solving Process
03-9001.14-0002	Motivate Subordinates to Accomplish Unit Missions
03-9003.02-0001	Manage Accident Risk in Unit Operations
04-3303.02-0014	Prepare Platoon or Company Combat Orders
04-3303.02-0037	Navigate While Mounted
04-5030.00-2013	Implement Mission-Oriented Protective Posture Based on Threat or Direction
04-5030.00-2017	Prepare for Nuclear, Biological, or Chemical Attack
S1-9011.07-0001	Describe the Brigade Fight
S3-9001.18-0002	Minimize Combat Stress
S3-9060.00-1000	Conduct Small Unit Combat Operations According to the Law of War

# 34-3-9018 Execute Communications Platoon Operations

### Enlisted MOS: COM Skill Level: 1

Individual Task(s)

113-637-2001(SL1) Communicate via a Tactical Radio

301-371-1000(SL1) REPORT INTELLIGENCE INFORMATION

301-371-1052(SL1) PROTECT CLASSIFIED INFORMATION AND MATERIAL

### Enlisted MOS: COM Skill Level: 2

Individual Task(s)

181-105-2002(SL2) Conduct Combat Operations According to the Law of War 805C-PAD-2461(SL2 Maintain Accountability of Personnel (Status Report)

850-001-2000(SL2) Employ Accident Prevention Measures and Risk Mgt Process

# Enlisted MOS: COM Skill Level: 3

Individual Task(s)

071-332-5000(SL3) Prepare an Operation Overlay 071-332-5021(SL3) Prepare a Situation Map

101-92Y-0002(SL3) Plan Tactical Re-Supply Operations

441-091-3000(SL3) Supervise the Implementation of Air Defense Measures

850-001-3001(SL3) Control Mission Safety Hazard

Individual Task(s)	
101-92Y-0001(SL4)	Supervise Supply Activities
101-CLT-0198(SL4)	Supervise Tactical Feeding Operation
151-357-0001(SL4)	Supervise CSS Functions During Platoon Operations
805C-PAD-4595(SL4	Supervise Cross-leveling of Personnel
850-001-4001(SL4)	Integrate Risk Mgt Into Platoon

# Officer MOS: COM Skill Level: Pre-Commissioned

Individual Task(s)	
01-9001.17-0003	Build a Cohesive Unit or Organization
01-9001.19-0002	Take Charge of a Company, Staff Section, or Equivalent Sized Organization
01-9007.01-0250	Brief to Inform, Persuade, or Direct
01-9017.02-0002	Conduct a Battle Analysis
03-5105.00-0002	Direct Field Feeding Operations
03-8310.00-9000	Supervise Unit Preventive Medicine and Field Sanitation Procedures
03-9001.10-0004	Apply the Ethical Decision-Making Process as a Commander or Staff Officer
03-9001.12-0003	Communicate Effectively as a Commander or Staff Officer
03-9001.13-0001	Solve Problems Using the Military Problem Solving Process
03-9001.14-0002	Motivate Subordinates to Accomplish Unit Missions
03-9003.02-0001	Manage Accident Risk in Unit Operations
04-3303.02-0014	Prepare Platoon or Company Combat Orders
04-3303.02-0037	Navigate While Mounted
04-5030.00-2013	Implement Mission-Oriented Protective Posture Based on Threat or Direction
04-5030.00-2017	Prepare for Nuclear, Biological, or Chemical Attack
S1-9011.07-0001	Describe the Brigade Fight
S3-9001.18-0002	Minimize Combat Stress
S3-9060.00-1000	Conduct Small Unit Combat Operations According to the Law of War

# 34-3-9019 Execute Communications Electronics/Intelligence Electronic Warfare (CE/IEW) Maintenance Platoon Operations

# Enlisted MOS: COM Skill Level: 1

Individual Task(s)	
113-637-2001(SL1)	Communicate via a Tactical Radio
301-371-1000(SL1)	REPORT INTELLIGENCE INFORMATION
301-371-1052(SL1)	PROTECT CLASSIFIED INFORMATION AND MATERIAL

# Enlisted MOS: COM Skill Level: 2

Individual Task(s)	
181-105-2002(SL2)	Conduct Combat Operations According to the Law of War
805C-PAD-2461(SL2	Maintain Accountability of Personnel (Status Report)
850-001-2000(SL2)	Employ Accident Prevention Measures and Risk Mgt Process

Individual Task(s)	
071-332-5000(SL3)	Prepare an Operation Overlay

071-332-5021(SL3)	Prepare a Situation Map
101-92Y-0002(SL3)	Plan Tactical Re-Supply Operations
441-091-3000(SL3)	Supervise the Implementation of Air Defense Measures
850-001-3001(SL3)	Control Mission Safety Hazard

Individual Task(s)	
101-92Y-0001(SL4)	Supervise Supply Activities
101-CLT-0198(SL4)	Supervise Tactical Feeding Operation
151-357-0001(SL4)	Supervise CSS Functions During Platoon Operations
805C-PAD-4595(SL4	Supervise Cross-leveling of Personnel
850-001-4001(SL4)	Integrate Risk Mgt Into Platoon

# Officer MOS: COM Skill Level: Pre-Commissioned

Individual Task(s)	
01-9001.17-0003	Build a Cohesive Unit or Organization
01-9001.19-0002	Take Charge of a Company, Staff Section, or Equivalent Sized Organization
01-9007.01-0250	Brief to Inform, Persuade, or Direct
01-9017.02-0002	Conduct a Battle Analysis
03-5105.00-0002	Direct Field Feeding Operations
03-8310.00-9000	Supervise Unit Preventive Medicine and Field Sanitation Procedures
03-9001.10-0004	Apply the Ethical Decision-Making Process as a Commander or Staff Officer
03-9001.12-0003	Communicate Effectively as a Commander or Staff Officer
03-9001.13-0001	Solve Problems Using the Military Problem Solving Process
03-9001.14-0002	Motivate Subordinates to Accomplish Unit Missions
03-9003.02-0001	Manage Accident Risk in Unit Operations
04-3303.02-0014	Prepare Platoon or Company Combat Orders
04-3303.02-0037	Navigate While Mounted
04-5030.00-2013	Implement Mission-Oriented Protective Posture Based on Threat or Direction
04-5030.00-2017	Prepare for Nuclear, Biological, or Chemical Attack
S1-9011.07-0001	Describe the Brigade Fight
S3-9001.18-0002	Minimize Combat Stress
S3-9060.00-1000	Conduct Small Unit Combat Operations According to the Law of War

# 34-3-9020 Execute Service Support Platoon Operations

# Enlisted MOS: COM Skill Level: 1

Individual Task(s)	
113-637-2001(SL1)	Communicate via a Tactical Radio
301-371-1000(SL1)	REPORT INTELLIGENCE INFORMATION
301-371-1052(SL1)	PROTECT CLASSIFIED INFORMATION AND MATERIAL

Individual Task(s)	
181-105-2002(SL2)	Conduct Combat Operations According to the Law of War
805C-PAD-2461(SL2	Maintain Accountability of Personnel (Status Report)
850-001-2000(SL2)	Employ Accident Prevention Measures and Risk Mgt Process

Individual Task(s)	
071-332-5000(SL3)	Prepare an Operation Overlay
071-332-5021(SL3)	Prepare a Situation Map
101-92Y-0002(SL3)	Plan Tactical Re-Supply Operations
441-091-3000(SL3)	Supervise the Implementation of Air Defense Measures
850-001-3001(SL3)	Control Mission Safety Hazard

### Enlisted MOS: COM Skill Level: 4

Individual Task(s)	
101-92Y-0001(SL4)	Supervise Supply Activities
101-CLT-0198(SL4)	Supervise Tactical Feeding Operation
151-357-0001(SL4)	Supervise CSS Functions During Platoon Operations
805C-PAD-4595(SL4	Supervise Cross-leveling of Personnel
850-001-4001(SL4)	Integrate Risk Mgt Into Platoon

### Officer MOS: COM Skill Level: Pre-Commissioned

Individual Task(s)	
01-9001.17-0003	Build a Cohesive Unit or Organization
01-9001.19-0002	Take Charge of a Company, Staff Section, or Equivalent Sized Organization
01-9007.01-0250	Brief to Inform, Persuade, or Direct
01-9017.02-0002	Conduct a Battle Analysis
03-5105.00-0002	Direct Field Feeding Operations
03-8310.00-9000	Supervise Unit Preventive Medicine and Field Sanitation Procedures
03-9001.10-0004	Apply the Ethical Decision-Making Process as a Commander or Staff Officer
03-9001.12-0003	Communicate Effectively as a Commander or Staff Officer
03-9001.13-0001	Solve Problems Using the Military Problem Solving Process
03-9001.14-0002	Motivate Subordinates to Accomplish Unit Missions
03-9003.02-0001	Manage Accident Risk in Unit Operations
04-3303.02-0014	Prepare Platoon or Company Combat Orders
04-3303.02-0037	Navigate While Mounted
04-5030.00-2013	Implement Mission-Oriented Protective Posture Based on Threat or Direction
04-5030.00-2017	Prepare for Nuclear, Biological, or Chemical Attack
S1-9011.07-0001	Describe the Brigade Fight
S3-9001.18-0002	Minimize Combat Stress
S3-9060.00-1000	Conduct Small Unit Combat Operations According to the Law of War

# 34-4-0301 Repair IEW Equipment in a Unit/DS/GS Maintenance Facility

# Enlisted MOS: COM Skill Level: 1

Individual Task(s)

301-371-1052(SL1) PROTECT CLASSIFIED INFORMATION AND MATERIAL

Enlisted MOS: COM Skill Level: 2

Individual Task(s)

091-CLT-4029(SL2) Supervise Preventive Maintenance Checks and Services (PMCS)
101-92Y-0006(SL2) Inspect equipment for accountability, cleanliness, and serviceability
850-001-2000(SL2) Employ Accident Prevention Measures and Risk Mgt Process

Enlisted MOS: COM Skill Level: 3

Individual Task(s)

301-371-1150(SL3) IDENTIFY INTELLIGENCE AND ELECTRONIC WARFARE (IEW) ASSETS

850-001-3001(SL3) Control Mission Safety Hazard

Enlisted MOS: COM Skill Level: 4

Individual Task(s)

091-CLT-3009(SL4) Supervise Maintenance Operations

151-357-0002(SL4) Coordinate Combat Service Support (CSS) Operations

850-001-4001(SL4) Integrate Risk Mgt Into Platoon

34-4-0302 Control Intelligence and Electronic Warfare Equipment Repair Process in a Unit/Direct Support/General Support Facility

Enlisted MOS: COM Skill Level: 1

Individual Task(s)

301-371-1052(SL1) PROTECT CLASSIFIED INFORMATION AND MATERIAL

Enlisted MOS: COM Skill Level: 2

Individual Task(s)

091-CLT-4029(SL2) Supervise Preventive Maintenance Checks and Services (PMCS)
101-92Y-0006(SL2) Inspect equipment for accountability, cleanliness, and serviceability
850-001-2000(SL2) Employ Accident Prevention Measures and Risk Mgt Process

Enlisted MOS: COM Skill Level: 3

Individual Task(s)

301-371-1150(SL3) IDENTIFY INTELLIGENCE AND ELECTRONIC WARFARE (IEW) ASSETS

850-001-3001(SL3) Control Mission Safety Hazard

Enlisted MOS: COM Skill Level: 4

Individual Task(s)

091-CLT-3009(SL4) Supervise Maintenance Operations

151-357-0002(SL4) Coordinate Combat Service Support (CSS) Operations

850-001-4001(SL4) Integrate Risk Mgt Into Platoon

34-4-0303 Perform Material Technical Inspection (TI) and Evacuation Operations of IEW Equipment

Enlisted MOS: COM Skill Level: 1

Individual Task(s)

301-371-1052(SL1) PROTECT CLASSIFIED INFORMATION AND MATERIAL

### Enlisted MOS: COM Skill Level: 2

Individual Task(s)

091-CLT-4029(SL2) Supervise Preventive Maintenance Checks and Services (PMCS)
101-92Y-0006(SL2) Inspect equipment for accountability, cleanliness, and serviceability
850-001-2000(SL2) Employ Accident Prevention Measures and Risk Mgt Process

### Enlisted MOS: COM Skill Level: 3

Individual Task(s)

301-371-1150(SL3) IDENTIFY INTELLIGENCE AND ELECTRONIC WARFARE (IEW) ASSETS

850-001-3001(SL3) Control Mission Safety Hazard

### Enlisted MOS: COM Skill Level: 4

Individual Task(s)

091-CLT-3009(SL4) Supervise Maintenance Operations

151-357-0002(SL4) Coordinate Combat Service Support (CSS) Operations

850-001-4001(SL4) Integrate Risk Mgt Into Platoon

# 34-4-0304 Repair Intelligence and Electronic Warfare Systems/Equipment at a Forward-Deployed Location

### Enlisted MOS: COM Skill Level: 1

Individual Task(s)

301-371-1052(SL1) PROTECT CLASSIFIED INFORMATION AND MATERIAL

### Enlisted MOS: COM Skill Level: 2

Individual Task(s)

091-CLT-4029(SL2) Supervise Preventive Maintenance Checks and Services (PMCS)
101-92Y-0006(SL2) Inspect equipment for accountability, cleanliness, and serviceability
850-001-2000(SL2) Employ Accident Prevention Measures and Risk Mgt Process

### Enlisted MOS: COM Skill Level: 3

Individual Task(s)

031-503-3004 SUPERVISE THE CROSSING OF A CONTAMINATED AREA

301-371-1150(SL3) IDENTIFY INTELLIGENCE AND ELECTRONIC WARFARE (IEW) ASSETS

850-001-3001(SL3) Control Mission Safety Hazard

### Enlisted MOS: COM Skill Level: 4

Individual Task(s)

091-CLT-3009(SL4) Supervise Maintenance Operations

151-357-0002(SL4) Coordinate Combat Service Support (CSS) Operations

850-001-4001(SL4) Integrate Risk Mgt Into Platoon

### 34-4-0305 Conduct Intelligence and Electronic Warfare (IEW) Systems Integration Operations

#### Enlisted MOS: COM Skill Level: 1

Individual Task(s)

301-371-1052(SL1) PROTECT CLASSIFIED INFORMATION AND MATERIAL

### Enlisted MOS: COM Skill Level: 2

Individual Task(s)

091-CLT-4029(SL2) Supervise Preventive Maintenance Checks and Services (PMCS)
101-92Y-0006(SL2) Inspect equipment for accountability, cleanliness, and serviceability
850-001-2000(SL2) Employ Accident Prevention Measures and Risk Mgt Process

# Enlisted MOS: COM Skill Level: 3

Individual Task(s)

301-371-1150(SL3) IDENTIFY INTELLIGENCE AND ELECTRONIC WARFARE (IEW) ASSETS

850-001-3001(SL3) Control Mission Safety Hazard

### Enlisted MOS: COM Skill Level: 4

Individual Task(s)

091-CLT-3009(SL4) Supervise Maintenance Operations

151-357-0002(SL4) Coordinate Combat Service Support (CSS) Operations

850-001-4001(SL4) Integrate Risk Mgt Into Platoon

### 34-4-0306 Perform Quality Assurance on IEW Systems Maintenance Operations

### Enlisted MOS: COM Skill Level: 1

Individual Task(s)

301-371-1052(SL1) PROTECT CLASSIFIED INFORMATION AND MATERIAL

### Enlisted MOS: COM Skill Level: 2

Individual Task(s)

071-326-0515 SELECT A MOVEMENT ROUTE USING A MAP

071-329-1006 NAVIGATE FROM ONE POINT ON THE GROUND TO ANOTHER POINT

WHILE DISMOUNTED

091-CLT-4029(SL2) Supervise Preventive Maintenance Checks and Services (PMCS)
101-92Y-0006(SL2) Inspect equipment for accountability, cleanliness, and serviceability
113-573-8006 USE AN AUTOMATED SIGNAL OPERATION INSTRUCTION (SOI)

850-001-2000(SL2) Employ Accident Prevention Measures and Risk Mgt Process

# Enlisted MOS: COM Skill Level: 3

Individual Task(s)

031-503-3004 SUPERVISE THE CROSSING OF A CONTAMINATED AREA

071-328-5301 INSPECT PERSONNEL/EQUIPMENT

301-371-1150(SL3) IDENTIFY INTELLIGENCE AND ELECTRONIC WARFARE (IEW) ASSETS

850-001-3001(SL3) Control Mission Safety Hazard

#### Enlisted MOS: COM Skill Level: 4

Individual Task(s)

071-326-5626 PREPARE AN ORAL OPERATION ORDER

091-CLT-3009(SL4) Supervise Maintenance Operations

151-357-0002(SL4) Coordinate Combat Service Support (CSS) Operations

551-721-3359 PREPARE A STRIP MAP 850-001-4001(SL4) Integrate Risk Mgt Into Platoon

### 34-4-0600 Prepare the All Source Analysis System (ASAS) for Redeployment

### Enlisted MOS: COM Skill Level: 1

Individual Task(s)

071-329-1030(SL1) Navigate from One Point on the Ground to Another Point While Mounted

301-371-1052(SL1) PROTECT CLASSIFIED INFORMATION AND MATERIAL

### Enlisted MOS: COM Skill Level: 2

Individual Task(s)

071-326-5502(SL2) Issue a Fragmentary Order 071-326-5503(SL2) Issue a Warning Order 071-329-1019(SL2) Use a Map Overlay

091-CLT-4029(SL2) Supervise Preventive Maintenance Checks and Services (PMCS)
101-92Y-0006(SL2) Inspect equipment for accountability, cleanliness, and serviceability
850-001-2000(SL2) Employ Accident Prevention Measures and Risk Mgt Process

# Enlisted MOS: COM Skill Level: 3

Individual Task(s)

071-326-3013(SL3) CONDUCT A TACTICAL ROAD MARCH

850-001-3001(SL3) Control Mission Safety Hazard

### 34-4-0601 Establish an Operational All Source Analysis System (ASAS) After a Move

# Enlisted MOS: COM Skill Level: 1

Individual Task(s)

071-329-1030(SL1) Navigate from One Point on the Ground to Another Point While Mounted

113-637-2001(SL1) Communicate via a Tactical Radio

301-371-1000(SL1) REPORT INTELLIGENCE INFORMATION

### Enlisted MOS: COM Skill Level: 2

Individual Task(s)

071-326-5502(SL2) Issue a Fragmentary Order 071-326-5503(SL2) Issue a Warning Order

071-329-1019(SL2) Use a Map Overlay
091-CLT-4029(SL2) Supervise Preventive Maintenance Checks and Services (PMCS)
101-92Y-0006(SL2) Inspect equipment for accountability, cleanliness, and serviceability
850-001-2000(SL2) Employ Accident Prevention Measures and Risk Mgt Process

### Enlisted MOS: COM Skill Level: 3

Individual Task(s)

850-001-3001(SL3) Control Mission Safety Hazard

### 34-4-0602 Conduct All Source Analysis System (ASAS) Operations

### Enlisted MOS: COM Skill Level: 1

Individual Task(s)

113-600-2001(SL1) Communicate Via a Tactical Telephone
113-637-2001(SL1) Communicate via a Tactical Radio
301-371-1000(SL1) REPORT INTELLIGENCE INFORMATION

### Enlisted MOS: COM Skill Level: 2

Individual Task(s)

850-001-2000(SL2) Employ Accident Prevention Measures and Risk Mgt Process

### Enlisted MOS: COM Skill Level: 3

Individual Task(s)

850-001-3001(SL3) Control Mission Safety Hazard

# 34-4-1200 Prepare the AN/TSQ-190 (V) Trojan Spirit for Deployment

### Enlisted MOS: COM Skill Level: 1

Individual Task(s)

071-329-1030(SL1) Navigate from One Point on the Ground to Another Point While Mounted

071-710-0006(SL1) Plan Use of Night Vision Devices 113-637-2001(SL1) Communicate via a Tactical Radio

551-721-1352 PERFORM VEHICLE PREVENTIVE MAINTENANCE CHECKS AND SERVICES

Employ Accident Prevention Measures and Risk Mgt Process

(PMCS)

### Enlisted MOS: COM Skill Level: 2

Individual Task(s)

850-001-2000(SL2)

071-326-5502(SL2) Issue a Fragmentary Order
071-326-5503(SL2) Issue a Warning Order
071-329-1019(SL2) Use a Map Overlay
091-CLT-4029(SL2) Supervise Preventive Maintenance Checks and Services (PMCS)
101-92Y-0006(SL2) Inspect equipment for accountability, cleanliness, and serviceability

Individual Task(s)

071-326-3013(SL3) CONDUCT A TACTICAL ROAD MARCH

850-001-3001(SL3) Control Mission Safety Hazard

### 34-4-1201 Establish the Operational Site (Trojan Spirit)

### Enlisted MOS: COM Skill Level: 1

Individual Task(s)

052-191-1362(SL1) CAMOUFLAGE EQUIPMENT

071-329-1030(SL1) Navigate from One Point on the Ground to Another Point While Mounted

### Enlisted MOS: COM Skill Level: 2

Individual Task(s)

071-329-1019(SL2) Use a Map Overlay

091-CLT-4029(SL2) Supervise Preventive Maintenance Checks and Services (PMCS)
101-92Y-0006(SL2) Inspect equipment for accountability, cleanliness, and serviceability
850-001-2000(SL2) Employ Accident Prevention Measures and Risk Mgt Process

### Enlisted MOS: COM Skill Level: 3

Individual Task(s)

071-326-3013(SL3) CONDUCT A TACTICAL ROAD MARCH

850-001-3001(SL3) Control Mission Safety Hazard

# 34-4-1202 Prepare the AN/TSQ-190 (V) for Operation (Trojan Spirit)

### Enlisted MOS: COM Skill Level: 2

Individual Task(s)

850-001-2000(SL2) Employ Accident Prevention Measures and Risk Mgt Process

# Enlisted MOS: COM Skill Level: 3

Individual Task(s)

850-001-3001(SL3) Control Mission Safety Hazard

# 34-4-1700 Conduct Mobile Integrated Tactical Terminal (MITT) Operations Within the ACE

# Enlisted MOS: COM Skill Level: 2

Individual Task(s)

850-001-2000(SL2) Employ Accident Prevention Measures and Risk Mgt Process

Individual Task(s)

850-001-3001(SL3) Control Mission Safety Hazard

### 34-4-1701 Emplace the Mobile Integrated Tactical Terminal (MITT) Within the ACE

#### Enlisted MOS: COM Skill Level: 1

Individual Task(s)

071-329-1030(SL1) Navigate from One Point on the Ground to Another Point While Mounted

113-637-2001(SL1) Communicate via a Tactical Radio

### Enlisted MOS: COM Skill Level: 2

Individual Task(s)

071-329-1019(SL2) Use a Map Overlay

091-CLT-4029(SL2) Supervise Preventive Maintenance Checks and Services (PMCS)
101-92Y-0006(SL2) Inspect equipment for accountability, cleanliness, and serviceability
850-001-2000(SL2) Employ Accident Prevention Measures and Risk Mgt Process

### Enlisted MOS: COM Skill Level: 3

Individual Task(s)

071-326-3013(SL3) CONDUCT A TACTICAL ROAD MARCH

850-001-3001(SL3) Control Mission Safety Hazard

# 34-4-1702 Displace the Mobile Integrated Tactical Terminal (MITT)

# Enlisted MOS: COM Skill Level: 1

Individual Task(s)

301-371-1050(SL1) IMPLEMENT OPERATIONS SECURITY (OPSEC) MEASURES

301-371-1052(SL1) PROTECT CLASSIFIED INFORMATION AND MATERIAL

551-88M-0005(SL1) Operate a Vehicle in a Convoy

# Enlisted MOS: COM Skill Level: 2

Individual Task(s)

850-001-2000(SL2) Employ Accident Prevention Measures and Risk Mgt Process

# Enlisted MOS: COM Skill Level: 3

Individual Task(s)

850-001-3001(SL3) Control Mission Safety Hazard

### Enlisted MOS: COM Skill Level: 4

Individual Task(s)

850-001-4001(SL4) Integrate Risk Mgt Into Platoon

### 34-5-0051 Conduct Common Ground Station (CGS) Pre-Mission Activities

Enlisted MOS: COM Skill Level: 1

Individual Task(s)

113-637-2001(SL1) Communicate via a Tactical Radio

Enlisted MOS: COM Skill Level: 2

Individual Task(s)

113-573-8006 USE AN AUTOMATED SIGNAL OPERATION INSTRUCTION (SOI)

# 34-5-0052 Conduct Common Ground Station (CGS) Mission Activities

Enlisted MOS: COM Skill Level: 1

Individual Task(s)

113-637-2001(SL1) Communicate via a Tactical Radio

301-371-1052(SL1) PROTECT CLASSIFIED INFORMATION AND MATERIAL

### 34-5-0053 Conduct Common Ground Station (CGS) Post-Mission Activities

Enlisted MOS: COM Skill Level: 1

Individual Task(s)

301-371-1052(SL1) PROTECT CLASSIFIED INFORMATION AND MATERIAL

# 34-5-0054 Prepare the Common Ground Station (CGS) for Redeployment

Enlisted MOS: COM Skill Level: 2

Individual Task(s)

551-88N-0002(SL2) Prepare for Unit Movement

850-001-2000(SL2) Employ Accident Prevention Measures and Risk Mgt Process

Enlisted MOS: COM Skill Level: 3

Individual Task(s)

551-88N-0004(SL3) Coordinate Unit Movement 850-001-3001(SL3) Control Mission Safety Hazard

Enlisted MOS: COM Skill Level: 4

Individual Task(s)

551-88N-0003(SL4) Plan Unit Move

850-001-4001(SL4) Integrate Risk Mgt Into Platoon

### 34-5-C501 Implement Information Security Procedures

Individual Task(s)

191-376-4114(SL1) Control Entry to and Exit From a Restricted Area

301-371-1050(SL1) IMPLEMENT OPERATIONS SECURITY (OPSEC) MEASURES

301-371-1052(SL1) PROTECT CLASSIFIED INFORMATION AND MATERIAL

### Enlisted MOS: COM Skill Level: 3

Individual Task(s)

805C-PAD-3591(SL3 Protect Classified Information and Materials

805C-PAD-3594(SL3 Store Classified Information and Materials

### 34-5-C502 Perform Personnel Security Functions

# Enlisted MOS: COM Skill Level: 1

Individual Task(s)

191-376-4114(SL1) Control Entry to and Exit From a Restricted Area

301-371-1050(SL1) IMPLEMENT OPERATIONS SECURITY (OPSEC) MEASURES

301-371-1052(SL1) PROTECT CLASSIFIED INFORMATION AND MATERIAL

### Enlisted MOS: COM Skill Level: 3

Individual Task(s)

805C-PAD-3591(SL3 Protect Classified Information and Materials

# 34-5-C503 Prepare for Electronic Security (ELSEC) Operations

### Enlisted MOS: COM Skill Level: 1

Individual Task(s)

052-191-1362(SL1) CAMOUFLAGE EQUIPMENT

301-371-1050(SL1) IMPLEMENT OPERATIONS SECURITY (OPSEC) MEASURES

301-371-1052(SL1) PROTECT CLASSIFIED INFORMATION AND MATERIAL

### Enlisted MOS: COM Skill Level: 4

Individual Task(s)

159-200-2020(SL4) Integrate threat capabilities into mission planning.

# 34-5-C504 Prepare for Communications Security (COMSEC) Operations

### Enlisted MOS: COM Skill Level: 1

Individual Task(s)

301-371-1050(SL1) IMPLEMENT OPERATIONS SECURITY (OPSEC) MEASURES

301-371-1052(SL1) PROTECT CLASSIFIED INFORMATION AND MATERIAL

Individual Task(s)

805C-PAD-3591(SL3 Protect Classified Information and Materials

34-5-C505 Implement Information Systems Security Procedures

Enlisted MOS: COM Skill Level: 1

Individual Task(s)

301-371-1050(SL1) IMPLEMENT OPERATIONS SECURITY (OPSEC) MEASURES 301-371-1052(SL1) PROTECT CLASSIFIED INFORMATION AND MATERIAL

Enlisted MOS: COM Skill Level: 3

Individual Task(s)

805C-PAD-3591(SL3 Protect Classified Information and Materials

Enlisted MOS: COM Skill Level: 4

Individual Task(s)

850-001-4001(SL4) Integrate Risk Mgt Into Platoon

34-7-2003 Conduct Intelligence Preparation of the Battlefield (IPB) (DIV)

Enlisted MOS: COM Skill Level: 2

Individual Task(s)

071-329-1019(SL2) Use a Map Overlay

Enlisted MOS: COM Skill Level: 3

Individual Task(s)

071-332-5000(SL3) Prepare an Operation Overlay

Officer MOS: COM Skill Level: Pre-Commissioned

Individual Task(s)
01-9001.19-0002
01-9007.01-0130
01-9007.01-0130
01-9007.01-0250
01-9007.01-0250
01-9017.02-0002
03-9001.10-0004
03-9001.12-0003
03-9001.13-0001
Urite to Persuade a Decision Maker to Choose a Course of Action
Brief to Inform, Persuade, or Direct
Conduct a Battle Analysis
Apply the Ethical Decision-Making Process as a Commander or Staff Officer
Communicate Effectively as a Commander or Staff Officer
Solve Problems Using the Military Problem Solving Process

34-7-2004 Produce Intelligence Products (DIV)

# Officer MOS: COM Skill Level: Pre-Commissioned

Individual Task(s	
01-9001.19-000	Take Charge of a Company, Staff Section, or Equivalent Sized Organization
01-9007.01-013	Write to Persuade a Decision Maker to Choose a Course of Action
01-9007.01-025	Brief to Inform, Persuade, or Direct
01-9017.02-000	Conduct a Battle Analysis
03-9001.10-000	Apply the Ethical Decision-Making Process as a Commander or Staff Officer
03-9001.12-000	Communicate Effectively as a Commander or Staff Officer
03-9001.13-000	Solve Problems Using the Military Problem Solving Process
04-9007.01-022	Write to Inform or Direct

# 34-7-2005 Disseminate Combat Information and Intelligence (DIV)

# Enlisted MOS: COM Skill Level: 1

Individual Task(s)

113-637-2001(SL1) Communicate via a Tactical Radio

# Officer MOS: COM Skill Level: Pre-Commissioned

Individual Task(s)	
01-9001.19-0002	Take Charge of a Company, Staff Section, or Equivalent Sized Organization
01-9007.01-0130	Write to Persuade a Decision Maker to Choose a Course of Action
01-9007.01-0250	Brief to Inform, Persuade, or Direct
01-9017.02-0002	Conduct a Battle Analysis
03-9001.10-0004	Apply the Ethical Decision-Making Process as a Commander or Staff Officer
03-9001.12-0003	Communicate Effectively as a Commander or Staff Officer
03-9001.13-0001	Solve Problems Using the Military Problem Solving Process
04-9007.01-0220	Write to Inform or Direct

# 34-7-2006 Develop the Collection Management Plan

# Officer MOS: COM Skill Level: Pre-Commissioned

Individual Task(s)	
01-9001.19-0002	Take Charge of a Company, Staff Section, or Equivalent Sized Organization
01-9007.01-0130	Write to Persuade a Decision Maker to Choose a Course of Action
01-9007.01-0250	Brief to Inform, Persuade, or Direct
01-9017.02-0002	Conduct a Battle Analysis
03-9001.10-0004	Apply the Ethical Decision-Making Process as a Commander or Staff Officer
03-9001.12-0003	Communicate Effectively as a Commander or Staff Officer
03-9001.13-0001	Solve Problems Using the Military Problem Solving Process
04-9007.01-0220	Write to Inform or Direct

# 34-7-2009 Direct Intelligence Operations (DIV)

Individual Task(s)	
01-9001.19-0002	Take Charge of a Company, Staff Section, or Equivalent Sized Organization
01-9007.01-0130	Write to Persuade a Decision Maker to Choose a Course of Action
01-9007.01-0250	Brief to Inform, Persuade, or Direct
01-9017.02-0002	Conduct a Battle Analysis
03-9001.10-0004	Apply the Ethical Decision-Making Process as a Commander or Staff Officer
03-9001.12-0003	Communicate Effectively as a Commander or Staff Officer
03-9001.13-0001	Solve Problems Using the Military Problem Solving Process
03-9001.14-0002	Motivate Subordinates to Accomplish Unit Missions
03-9003.02-0001	Manage Accident Risk in Unit Operations
03-9003.03-0001	Supervise the Management of Accident Risk in Unit Operations
04-9007.01-0220	Write to Inform or Direct

# 34-7-2010 Maintain the Current Enemy Situation (DIV)

### Enlisted MOS: COM Skill Level: 2

Individual Task(s)

071-329-1019(SL2) Use a Map Overlay

# Enlisted MOS: COM Skill Level: 3

Individual Task(s)

071-332-5000(SL3) Prepare an Operation Overlay 071-332-5021(SL3) Prepare a Situation Map

# Officer MOS: COM Skill Level: Pre-Commissioned

Individual Task(s)	
01-9001.19-0002	Take Charge of a Company, Staff Section, or Equivalent Sized Organization
01-9007.01-0130	Write to Persuade a Decision Maker to Choose a Course of Action
01-9007.01-0250	Brief to Inform, Persuade, or Direct
01-9017.02-0002	Conduct a Battle Analysis
03-9001.10-0004	Apply the Ethical Decision-Making Process as a Commander or Staff Officer
03-9001.12-0003	Communicate Effectively as a Commander or Staff Officer
03-9001.13-0001	Solve Problems Using the Military Problem Solving Process
04-9007.01-0220	Write to Inform or Direct

# 34-7-2012 Supervise Intelligence Operations (DIV)

Individual Task(s)	
01-9001.19-0002	Take Charge of a Company, Staff Section, or Equivalent Sized Organization
01-9007.01-0130	Write to Persuade a Decision Maker to Choose a Course of Action
01-9007.01-0250	Brief to Inform, Persuade, or Direct
01-9017.02-0002	Conduct a Battle Analysis
03-9001.10-0004	Apply the Ethical Decision-Making Process as a Commander or Staff Officer
03-9001.12-0003	Communicate Effectively as a Commander or Staff Officer
03-9001.13-0001	Solve Problems Using the Military Problem Solving Process
03-9001.13-0001	Solve Problems Using the Millitary Problem Solving Process

03-9001.14-0002	Motivate Subordinates to Accomplish Unit Missions
03-9003.02-0001	Manage Accident Risk in Unit Operations
03-9003.03-0001	Supervise the Management of Accident Risk in Unit Operations
04-9007.01-0220	Write to Inform or Direct

# 34-7-2013 Process Specific Information Requirements (SIR) Data (DIV)

# Officer MOS: COM Skill Level: Pre-Commissioned

Individual Task(s)	
01-9001.19-0002	Take Charge of a Company, Staff Section, or Equivalent Sized Organization
01-9007.01-0130	Write to Persuade a Decision Maker to Choose a Course of Action
01-9007.01-0250	Brief to Inform, Persuade, or Direct
01-9017.02-0002	Conduct a Battle Analysis
03-9001.10-0004	Apply the Ethical Decision-Making Process as a Commander or Staff Officer
03-9001.12-0003	Communicate Effectively as a Commander or Staff Officer
03-9001.13-0001	Solve Problems Using the Military Problem Solving Process

# 34-7-2014 Conduct Command and Control Warfare (C2W)

### Officer MOS: COM Skill Level: Pre-Commissioned

Individual Task(s)	
01-9001.19-0002 Take Charge of a Company, Staff Section, or Equivalent Sized Organizati	on
01-9007.01-0130 Write to Persuade a Decision Maker to Choose a Course of Action	
01-9007.01-0250 Brief to Inform, Persuade, or Direct	
01-9017.02-0002 Conduct a Battle Analysis	
03-9001.10-0004 Apply the Ethical Decision-Making Process as a Commander or Staff Office	er
03-9001.12-0003 Communicate Effectively as a Commander or Staff Officer	
03-9001.13-0001 Solve Problems Using the Military Problem Solving Process	
03-9003.02-0001 Manage Accident Risk in Unit Operations	
03-9003.03-0001 Supervise the Management of Accident Risk in Unit Operations	
04-9007.01-0220 Write to Inform or Direct	

# 34-7-2015 Provide Intelligence Support to Targeting (DIV)

Enlisted MOS: COM Skill Level: 2

Individual Task(s)

071-329-1019(SL2) Use a Map Overlay

Enlisted MOS: COM Skill Level: 3

Individual Task(s)

071-332-5000(SL3) Prepare an Operation Overlay 071-332-5021(SL3) Prepare a Situation Map

Individual Task(s)	
01-9001.19-0002	Take Charge of a Company, Staff Section, or Equivalent Sized Organization
01-9007.01-0130	Write to Persuade a Decision Maker to Choose a Course of Action
01-9007.01-0250	Brief to Inform, Persuade, or Direct
01-9017.02-0002	Conduct a Battle Analysis
03-9001.10-0004	Apply the Ethical Decision-Making Process as a Commander or Staff Officer
03-9001.12-0003	Communicate Effectively as a Commander or Staff Officer
03-9001.13-0001	Solve Problems Using the Military Problem Solving Process

# 34-7-2016 Displace the Analysis Control Element (ACE)

# Enlisted MOS: COM Skill Level: 1

Individual Task(s)	
071-326-3002(SL1)	React to Indirect Fire While Mounted
071-329-1030(SL1)	Navigate from One Point on the Ground to Another Point While Mounted
071-410-0002(SL1)	React to Direct Fire While Mounted
071-710-0006(SL1)	Plan Use of Night Vision Devices
113-637-2001(SL1)	Communicate via a Tactical Radio
551-88M-0005(SL1)	Operate a Vehicle in a Convoy

# Enlisted MOS: COM Skill Level: 2

Individual	Task(s)
------------	---------

091-CLT-4029(SL2) Supervise Preventive Maintenance Checks and Services (PMCS) 850-001-2000(SL2) Employ Accident Prevention Measures and Risk Mgt Process

# Enlisted MOS: COM Skill Level: 3

Individual Task(s)	
071-326-3013(SL3)	CONDUCT A TACTICAL ROAD MARCH
071-326-5805(SL3)	Conduct a Route Reconnaissance Mission
071-410-0012(SL3)	Conduct Occupation of an Assembly Area
551-88M-0001(SL3)	Lead a Convoy Serial/March Unit
850-001-3001(SL3)	Control Mission Safety Hazard

# Enlisted MOS: COM Skill Level: 4

Individual Task(s)

850-001-4001(SL4) Integrate Risk Mgt Into Platoon

# Officer MOS: COM Skill Level: Pre-Commissioned

Individual Task(s)	
03-9003.02-0001	Manage Accident Risk in Unit Operations
03-9003.03-0001	Supervise the Management of Accident Risk in Unit Operations
04-3303.02-0037	Navigate While Mounted

# 34-7-2017 Emplace the Analysis Control Element (ACE) (DIV)

Individual Task(s)

113-637-2001(SL1) Communicate via a Tactical Radio

Enlisted MOS: COM Skill Level: 2

Individual Task(s)

850-001-2000(SL2) Employ Accident Prevention Measures and Risk Mgt Process

Enlisted MOS: COM Skill Level: 3

Individual Task(s)

850-001-3001(SL3) Control Mission Safety Hazard

Enlisted MOS: COM Skill Level: 4

Individual Task(s)

850-001-4001(SL4) Integrate Risk Mgt Into Platoon

# 34-7-2032 Conduct Intelligence Functions for Deployment (DIV)

### Officer MOS: COM Skill Level: Pre-Commissioned

Individual Task(s)	
01-9001.19-0002	Take Charge of a Company, Staff Section, or Equivalent Sized Organization
01-9007.01-0130	Write to Persuade a Decision Maker to Choose a Course of Action
01-9007.01-0250	Brief to Inform, Persuade, or Direct
01-9017.02-0002	Conduct a Battle Analysis
03-9001.10-0004	Apply the Ethical Decision-Making Process as a Commander or Staff Officer
03-9001.12-0003	Communicate Effectively as a Commander or Staff Officer
03-9001.13-0001	Solve Problems Using the Military Problem Solving Process
03-9003.02-0001	Manage Accident Risk in Unit Operations
03-9003.03-0001	Supervise the Management of Accident Risk in Unit Operations
04-9007.01-0220	Write to Inform or Direct

### 43-2-C322.34-0001 Perform Unit Level Maintenance

Enlisted MOS: COM Skill Level: 2

Individual Task(s)

091-CLT-4029(SL2) Supervise Preventive Maintenance Checks and Services (PMCS) 850-001-2000(SL2) Employ Accident Prevention Measures and Risk Mgt Process

Enlisted MOS: COM Skill Level: 3

Individual Task(s)

850-001-3001(SL3) Control Mission Safety Hazard

Individual Task(s)

091-CLT-3009(SL4) Supervise Maintenance Operations 850-001-4001(SL4) Integrate Risk Mgt Into Platoon

# Officer MOS: COM Skill Level: Pre-Commissioned

Individual Task(s)	
01-4965.90-0001	Supervise Unit Maintenance Operations
03-4651.90-0001	Supervise Training and Licensing of Unit Equipment Operators
03-4966.90-0010	Supervise Preventive Maintenance Checks and Services
03-4976.90-0501	Prepare a Materiel Condition Status Report
03-4995.90-0010	Direct Vehicle and Equipment Recovery Operations
03-5101.00-0283	Supervise the Maintenance of Unit Prescribed Load List
03-9003.02-0001	Manage Accident Risk in Unit Operations
03-9003.03-0001	Supervise the Management of Accident Risk in Unit Operations

# 43-2-C323.34-0001 Manage Unit Maintenance Operations

### Enlisted MOS: COM Skill Level: 2

Individual Task(s)

091-CLT-4029(SL2) Supervise Preventive Maintenance Checks and Services (PMCS) 850-001-2000(SL2) Employ Accident Prevention Measures and Risk Mgt Process

# Enlisted MOS: COM Skill Level: 3

Individual Task(s)

850-001-3001(SL3) Control Mission Safety Hazard

# Enlisted MOS: COM Skill Level: 4

Individual Task(s)

091-CLT-3009(SL4) Supervise Maintenance Operations 850-001-4001(SL4) Integrate Risk Mgt Into Platoon

# Officer MOS: COM Skill Level: Pre-Commissioned

Individual Task(s)	
01-4965.90-0001	Supervise Unit Maintenance Operations
03-4651.90-0001	Supervise Training and Licensing of Unit Equipment Operators
03-4966.90-0010	Supervise Preventive Maintenance Checks and Services
03-4976.90-0501	Prepare a Materiel Condition Status Report
03-4995.90-0010	Direct Vehicle and Equipment Recovery Operations
03-5101.00-0283	Supervise the Maintenance of Unit Prescribed Load List
03-9003.02-0001	Manage Accident Risk in Unit Operations
03-9003.03-0001	Supervise the Management of Accident Risk in Unit Operations

### 44-3-C220.34-0001 Use Passive Air Defense Measures

Individual Task(s)	
052-191-1361(SL1)	CAMOUFLAGE YOURSELF AND YOUR INDIVIDUAL EQUIPMENT
052-191-1362(SL1)	CAMOUFLAGE EQUIPMENT
071-326-5703(SL1)	Construct Individual Fighting Positions
071-331-0804(SL1)	Perform Surveillance Without the Aid of Electronic Devices
071-331-0815(SL1)	Practice Noise, Light, and Litter Discipline
113-637-2001(SL1)	Communicate via a Tactical Radio

### Enlisted MOS: COM Skill Level: 2

Individual Task(s)

071-326-5704(SL2) Supervise Construction of a Fighting Position

071-326-5705(SL2) Establish an Observation Post

850-001-2000(SL2) Employ Accident Prevention Measures and Risk Mgt Process

# Enlisted MOS: COM Skill Level: 3

Individual Task(s)

071-326-3013(SL3) CONDUCT A TACTICAL ROAD MARCH

850-001-3001(SL3) Control Mission Safety Hazard

### Enlisted MOS: COM Skill Level: 4

Individual Task(s)

850-001-4001(SL4) Integrate Risk Mgt Into Platoon

# Officer MOS: COM Skill Level: Pre-Commissioned

Individual Task(s)	
01-9001.19-0001	Take Charge of a Platoon or Equivalent Organization
03-9003.02-0001	Manage Accident Risk in Unit Operations
03-9003.03-0001	Supervise the Management of Accident Risk in Unit Operations
04-3303.02-0014	Prepare Platoon or Company Combat Orders

# 44-3-C221.34-0001 Take Active Combined Arms Air Defense Measures Against Hostile Aerial Platforms

Individual Task(s)	
071-008-0007(SL1)	Engage Targets with an M16A1 or M16A2 Rifle Using an AN/PAS-13 Series Thermal Sight
071-010-0006(SL1)	Engage Targets with an M249 Machine Gun
071-022-0003(SL1)	Load a Caliber .50 M2 Machine Gun
071-100-0003(SL1)	Engage Targets with an M4 or M4A1 Carbine
071-100-0006(SL1)	Load an M4 or M4A1 Carbine
071-312-4027(SL1)	Load an M249 Machine Gun
071-313-3454(SL1)	Engage Targets with a Caliber .50 M2 Machine Gun
071-315-2308(SL1)	Engage Targets with an M16A1 or M16A2 Rifle Using a Night Vision Sight AN/PVS-4

071-326-0513(SL1) Select Temporary Fighting Positions

071-331-0804(SL1) Perform Surveillance Without the Aid of Electronic Devices

113-637-2001(SL1) Communicate via a Tactical Radio

### Enlisted MOS: COM Skill Level: 2

Individual Task(s)

441-091-2000(SL2) Defend Against Air Attack (Active)

805C-PAD-2060(SL2 Report Casualties

850-001-2000(SL2) Employ Accident Prevention Measures and Risk Mgt Process

#### Enlisted MOS: COM Skill Level: 3

Individual Task(s)

071-326-3013(SL3) CONDUCT A TACTICAL ROAD MARCH

071-410-0019(SL3) Control Organic Fires

850-001-3001(SL3) Control Mission Safety Hazard

### Enlisted MOS: COM Skill Level: 4

Individual Task(s)

850-001-4001(SL4) Integrate Risk Mgt Into Platoon

### Officer MOS: COM Skill Level: Pre-Commissioned

Individual Task(s)

01-9001.19-0001 Take Charge of a Platoon or Equivalent Organization

03-9003.02-0001 Manage Accident Risk in Unit Operations

03-9003.03-0001 Supervise the Management of Accident Risk in Unit Operations

04-3303.02-0014 Prepare Platoon or Company Combat Orders

# 55-2-C324.34-0001 Conduct a Convoy

# Enlisted MOS: COM Skill Level: 1

Individual Task(s)

071-329-1030(SL1) Navigate from One Point on the Ground to Another Point While Mounted

071-710-0006(SL1) Plan Use of Night Vision Devices
113-637-2001(SL1) Communicate via a Tactical Radio

551-88M-0005(SL1) Operate a Vehicle in a Convoy

# Enlisted MOS: COM Skill Level: 2

Individual Task(s)

031-503-3008(SL2) IMPLEMENT MISSION-ORIENTED PROTECTIVE POSTURE

071-326-5502(SL2) Issue a Fragmentary Order 071-326-5503(SL2) Issue a Warning Order

071-326-5505(SL2) Issue an Oral Operation Order

091-CLT-4029(SL2) Supervise Preventive Maintenance Checks and Services (PMCS) 850-001-2000(SL2) Employ Accident Prevention Measures and Risk Mgt Process

Individual Task(s)

071-326-5805(SL3) Conduct a Route Reconnaissance Mission

441-091-3000(SL3) Supervise the Implementation of Air Defense Measures

551-88M-0001(SL3) Lead a Convoy Serial/March Unit 850-001-3001(SL3) Control Mission Safety Hazard

# Enlisted MOS: COM Skill Level: 4

Individual Task(s)

151-357-0001(SL4) Supervise CSS Functions During Platoon Operations 551-721-4326(SL4) PERFORM DUTIES AS CONVOY COMMANDER

850-001-4001(SL4) Integrate Risk Mgt Into Platoon

### Officer MOS: COM Skill Level: Pre-Commissioned

Individual Task(s)	
01-7200.75-0100	Conduct Convoy Operations
01-7300.75-0500	Plan Convoy Operations
01-9001.19-0002	Take Charge of a Company, Staff Section, or Equivalent Sized Organization
03-4651.90-0001	Supervise Training and Licensing of Unit Equipment Operators
03-4966.90-0010	Supervise Preventive Maintenance Checks and Services
03-4995.90-0010	Direct Vehicle and Equipment Recovery Operations
03-9003.02-0001	Manage Accident Risk in Unit Operations
03-9003.03-0001	Supervise the Management of Accident Risk in Unit Operations
04-5030.00-2013	Implement Mission-Oriented Protective Posture Based on Threat or Direction
O4-3303.02-0040	Navigate with a Compass and Map

# 55-2-C325.34-0001 Receive External Sling Load Resupply

Enlisted MOS: COM Skill Level: 2

Individual Task(s)

850-001-2000(SL2) Employ Accident Prevention Measures and Risk Mgt Process

Enlisted MOS: COM Skill Level: 3

Individual Task(s)

101-92Y-0002(SL3) Plan Tactical Re-Supply Operations 850-001-3001(SL3) Control Mission Safety Hazard

Enlisted MOS: COM Skill Level: 4

Individual Task(s)

101-92Y-0001(SL4) Supervise Supply Activities

151-357-0001(SL4) Supervise CSS Functions During Platoon Operations

850-001-4001(SL4) Integrate Risk Mgt Into Platoon

Individual Task(s)

01-9001.19-0002 Take Charge of a Company, Staff Section, or Equivalent Sized Organization

03-9003.02-0001 Manage Accident Risk in Unit Operations

03-9003.03-0001 Supervise the Management of Accident Risk in Unit Operations

### 63-1-8050.34-0001 Direct Deployment Alert Activities

# Enlisted MOS: COM Skill Level: 1

Individual Task(s)

301-371-1050(SL1) IMPLEMENT OPERATIONS SECURITY (OPSEC) MEASURES

### Enlisted MOS: COM Skill Level: 2

Individual Task(s)

805C-PAD-2461(SL2 Maintain Accountability of Personnel (Status Report)

### Enlisted MOS: COM Skill Level: 4

Individual Task(s)

805C-PAD-1245(SL4 Support Unit And Family Readiness Through The Army Family Team Building

(AFTB) Program

805C-PAD-4357(SL4 Manage Subordinate Soldier's Deployment Requirements

### Officer MOS: COM Skill Level: Pre-Commissioned

Individual Task(s)	
01-5700.02-0001	Enforce Platoon and Company Communications Security Measures
03-0170.01-1005	Perform Wartime Strength Accounting at Unit Level
03-3751.02-5800	Develop Unit Physical Security and Crime Prevention Standing Operating Procedures
03-3751.02-5801	Administer Unit Crime Prevention and Physical Security Programs

# 63-1-8051.34-0001 Establish the Emergency Operations Center

### Enlisted MOS: COM Skill Level: 1

Individual Task(s)

113-600-2001(SL1) Communicate Via a Tactical Telephone 113-637-2001(SL1) Communicate via a Tactical Radio

301-371-1050(SL1) IMPLEMENT OPERATIONS SECURITY (OPSEC) MEASURES

### Enlisted MOS: COM Skill Level: 2

Individual Task(s)

805C-PAD-2461(SL2 Maintain Accountability of Personnel (Status Report)

### Enlisted MOS: COM Skill Level: 4

Individual Task(s)

805C-PAD-1001(SL4 Prepare a Standing Operating Procedure (SOP)

### Officer MOS: COM Skill Level: Pre-Commissioned

Brief to Inform, Persuade, or Direct
Perform Wartime Strength Accounting at Unit Level
Apply the Ethical Decision-Making Process as a Commander or Staff Officer
Communicate Effectively as a Commander or Staff Officer
Solve Problems Using the Military Problem Solving Process

# 63-1-8052.34-0001 Operate the Emergency Operations Center

### Enlisted MOS: COM Skill Level: 1

Individual Task(s)

113-600-2001(SL1) Communicate Via a Tactical Telephone
113-637-2001(SL1) Communicate via a Tactical Radio

301-371-1050(SL1) IMPLEMENT OPERATIONS SECURITY (OPSEC) MEASURES

### Enlisted MOS: COM Skill Level: 2

Individual Task(s)

805C-PAD-2461(SL2 Maintain Accountability of Personnel (Status Report)

### Enlisted MOS: COM Skill Level: 4

Individual Task(s)

805C-PAD-1001(SL4 Prepare a Standing Operating Procedure (SOP)

### Officer MOS: COM Skill Level: Pre-Commissioned

Individual Task(s)	
01-9007.01-0250	Brief to Inform, Persuade, or Direct
03-0170.01-1005	Perform Wartime Strength Accounting at Unit Level
03-9001.10-0004	Apply the Ethical Decision-Making Process as a Commander or Staff Officer
03-9001.12-0003	Communicate Effectively as a Commander or Staff Officer
03-9001.13-0001	Solve Problems Using the Military Problem Solving Process

# 63-1-8053.34-0001 Supervise Battalion Deployment/Redeployment Activities

#### Enlisted MOS: COM Skill Level: 1

Individual Task(s)

301-371-1050(SL1) IMPLEMENT OPERATIONS SECURITY (OPSEC) MEASURES 301-371-1052(SL1) PROTECT CLASSIFIED INFORMATION AND MATERIAL

### Enlisted MOS: COM Skill Level: 2

Individual Task(s)

805C-PAD-2461(SL2 Maintain Accountability of Personnel (Status Report)

## Enlisted MOS: COM Skill Level: 4

Individual Task(s)

151-357-0002(SL4) Coordinate Combat Service Support (CSS) Operations 805C-PAD-4357(SL4 Manage Subordinate Soldier's Deployment Requirements

# Officer MOS: COM Skill Level: Pre-Commissioned

Individual Task(s)	
01-3303.03-0013	Prepare Battalion Combat Orders
01-9007.01-0130	Write to Persuade a Decision Maker to Choose a Course of Action
01-9007.01-0250	Brief to Inform, Persuade, or Direct
03-0170.01-1005	Perform Wartime Strength Accounting at Unit Level
03-9001.10-0004	Apply the Ethical Decision-Making Process as a Commander or Staff Officer
03-9001.12-0003	Communicate Effectively as a Commander or Staff Officer
03-9001.13-0001	Solve Problems Using the Military Problem Solving Process

# 63-1-8054.34-0001 Update Movement Plan/Order

#### Enlisted MOS: COM Skill Level: 2

Individual Task(s)

850-001-2000(SL2) Employ Accident Prevention Measures and Risk Mgt Process

# Enlisted MOS: COM Skill Level: 3

Individual Task(s)

551-88N-0004(SL3) Coordinate Unit Movement 850-001-3001(SL3) Control Mission Safety Hazard

# Enlisted MOS: COM Skill Level: 4

Individual Task(s)

551-88N-0003(SL4) Plan Unit Move

850-001-4001(SL4) Integrate Risk Mgt Into Platoon

## Officer MOS: COM Skill Level: Pre-Commissioned

Individual Task(s)	
01-3303.03-0013	Prepare Battalion Combat Orders
01-7300.75-0500	Plan Convoy Operations
01-9007.01-0130	Write to Persuade a Decision Maker to Choose a Course of Action
01-9007.01-0250	Brief to Inform, Persuade, or Direct
03-9001.10-0004	Apply the Ethical Decision-Making Process as a Commander or Staff Officer
03-9001.12-0003	Communicate Effectively as a Commander or Staff Officer
03-9001.13-0001	Solve Problems Using the Military Problem Solving Process
03-9003.03-0001	Supervise the Management of Accident Risk in Unit Operations
04-9007.01-0220	Write to Inform or Direct

## 63-1-8055.34-0001 Coordinate Soldier Readiness Program Processing Support

#### Enlisted MOS: COM Skill Level: 4

Individual Task(s)

805C-PAD-4357(SL4 Manage Subordinate Soldier's Deployment Requirements

# Officer MOS: COM Skill Level: Pre-Commissioned

Individual Task(s)	
03-9001.10-0004	Apply the Ethical Decision-Making Process as a Commander or Staff Officer
03-9001.12-0003	Communicate Effectively as a Commander or Staff Officer
03-9001.13-0001	Solve Problems Using the Military Problem Solving Process

# 63-1-8056.34-0001 Provide Deployment Personnel and Administrative Services Support

#### Enlisted MOS: COM Skill Level: 2

Individual Task(s)

181-101-2023(SL2) Enforce the Uniform Code of Military Justice (UCMJ) 805C-PAD-2461(SL2 Maintain Accountability of Personnel (Status Report)

#### Enlisted MOS: COM Skill Level: 4

Individual Task(s)

805C-PAD-4357(SL4 Manage Subordinate Soldier's Deployment Requirements 805C-PAD-4595(SL4 Supervise Cross-leveling of Personnel

# Officer MOS: COM Skill Level: Pre-Commissioned

Take Charge of a Company, Staff Section, or Equivalent Sized Organization
Perform Wartime Strength Accounting at Unit Level
Apply the Ethical Decision-Making Process as a Commander or Staff Officer
Communicate Effectively as a Commander or Staff Officer
Solve Problems Using the Military Problem Solving Process
Monitor the Suspension of Favorable Personnel Actions - FLAG
Process Administrative Discharges

# 63-1-8057.34-0001 Coordinate Family Assistance Support

### Enlisted MOS: COM Skill Level: 4

Individual Task(s)

805C-PAD-1001(SL4 Prepare a Standing Operating Procedure (SOP)

805C-PAD-1245(SL4 Support Unit And Family Readiness Through The Army Family Team Building

(AFTB) Program

805C-PAD-4357(SL4 Manage Subordinate Soldier's Deployment Requirements

## Officer MOS: COM Skill Level: Pre-Commissioned

Individual Task(s)	
03-9001.10-0004	Apply the Ethical Decision-Making Process as a Commander or Staff Officer
03-9001.11-0002	Establish a Positive Command Climate
03-9001.12-0003	Communicate Effectively as a Commander or Staff Officer
03-9001.13-0001	Solve Problems Using the Military Problem Solving Process
S3-0320.00-0011	Describe Elements of Army Family Programs

## 63-1-8058.34-0001 Coordinate Deployment Training Support

# Officer MOS: COM Skill Level: Pre-Commissioned

Individual Task(s)	
01-8951.00-8958	Apply the Battle Focused Training Management Process at Company Level
01-8951.00-8959	Conduct Training at Company Level
01-8951.00-8960	Apply the Battle Focused Training Management Process at Battalion Level
S1-8951.00-8956	Explain the Training Roles and Responsibilities of Leaders

# 63-1-8059.34-0001 Perform Deployment Intelligence Support Functions

# Enlisted MOS: COM Skill Level: 1

Individual Task(s)
301-371-1050(SL1) IMPLEMENT OPERATIONS SECURITY (OPSEC) MEASURES
301-371-1052(SL1) PROTECT CLASSIFIED INFORMATION AND MATERIAL

# Enlisted MOS: COM Skill Level: 4

Individual Task(s)

159-200-2020(SL4) Integrate threat capabilities into mission planning.

## Officer MOS: COM Skill Level: Pre-Commissioned

Individual Task(s)	
01-5700.02-0001	Enforce Platoon and Company Communications Security Measures
01-5767.02-0001	Conduct Electronic Counter-Counter Measures
03-3751.02-5801	Administer Unit Crime Prevention and Physical Security Programs
S3-8988.01-0001	Describe Regional and Special Threats

# 63-1-8060.34-0001 Provide Deployment Logistics Support

Individual Task(s)	
091-CLT-4029(SL2)	Supervise Preventive Maintenance Checks and Services (PMCS)
101-92Y-0003(SL2)	Enforce Compliance with Supply Discipline Procedures
101-92Y-0004(SL2)	Enforce Property Accountability Policies
101-92Y-0005(SL2)	Enforce Compliance with Property Accountability Policies

Individual Task(s)

551-88N-0004(SL3) Coordinate Unit Movement

#### Enlisted MOS: COM Skill Level: 4

Individual Task(s)	
091-CLT-3009(SL4)	Supervise Maintenance Operations
101-92Y-0001(SL4)	Supervise Supply Activities

151-357-0001(SL4) Supervise CSS Functions During Platoon Operations 151-357-0002(SL4) Coordinate Combat Service Support (CSS) Operations

551-88N-0003(SL4) Plan Unit Move

#### Officer MOS: COM Skill Level: Pre-Commissioned

Individual Task(s)	
01-4965.90-0001	Supervise Unit Maintenance Operations
01-7300.75-0500	Plan Convoy Operations
03-4976.90-0501	Prepare a Materiel Condition Status Report
03-5101.00-0281	Direct the Preparation and Maintenance of Unit Supply Records
03-5101.00-0282	Direct the Storage of Unit Supplies, Weapons, Equipment, and Ammunition
03-5101.00-0283	Supervise the Maintenance of Unit Prescribed Load List

## 63-1-8061.34-0001 Perform Deployment Advance Party Activities

### Enlisted MOS: COM Skill Level: 1

Individual Task(s)

551-88M-0005(SL1) Operate a Vehicle in a Convoy

#### Enlisted MOS: COM Skill Level: 2

Individual Task(s)

091-CLT-4029(SL2) Supervise Preventive Maintenance Checks and Services (PMCS)

551-88N-0002(SL2) Prepare for Unit Movement

850-001-2000(SL2) Employ Accident Prevention Measures and Risk Mgt Process

# Enlisted MOS: COM Skill Level: 3

Individual Task(s)

101-92Y-0002(SL3) Plan Tactical Re-Supply Operations 551-88M-0001(SL3) Lead a Convoy Serial/March Unit 551-88N-0004(SL3) Coordinate Unit Movement 850-001-3001(SL3) Control Mission Safety Hazard

## Enlisted MOS: COM Skill Level: 4

Individual Task(s)

091-CLT-3009(SL4) Supervise Maintenance Operations

101-92Y-0001(SL4)	Supervise Supply Activities
551-721-4326(SL4)	PERFORM DUTIES AS CONVOY COMMANDER
551-88N-0003(SL4)	Plan Unit Move
850-001-4001(SL4)	Integrate Risk Mgt Into Platoon

# Officer MOS: COM Skill Level: Pre-Commissioned

Individual Task(s)	
01-3303.03-0013	Prepare Battalion Combat Orders
01-7200.75-0100	Conduct Convoy Operations
01-7300.75-0500	Plan Convoy Operations
01-9001.19-0002	Take Charge of a Company, Staff Section, or Equivalent Sized Organization
03-0170.01-1005	Perform Wartime Strength Accounting at Unit Level
03-4966.90-0010	Supervise Preventive Maintenance Checks and Services
03-9001.10-0004	Apply the Ethical Decision-Making Process as a Commander or Staff Officer
03-9001.12-0003	Communicate Effectively as a Commander or Staff Officer
03-9001.13-0001	Solve Problems Using the Military Problem Solving Process
03-9003.02-0001	Manage Accident Risk in Unit Operations
03-9003.03-0001	Supervise the Management of Accident Risk in Unit Operations
04-3303.02-0037	Navigate While Mounted
04-9007.01-0220	Write to Inform or Direct

## 63-1-8062.34-0001 Coordinate Onward Movement

# Enlisted MOS: COM Skill Level: 1

Individual Task(s)

551-88M-0005(SL1) Operate a Vehicle in a Convoy

## Enlisted MOS: COM Skill Level: 2

Individual Task(s)

091-CLT-4029(SL2) Supervise Preventive Maintenance Checks and Services (PMCS)

551-88N-0002(SL2) Prepare for Unit Movement

850-001-2000(SL2) Employ Accident Prevention Measures and Risk Mgt Process

# Enlisted MOS: COM Skill Level: 3

Individual Task(s)

551-88M-0001(SL3) Lead a Convoy Serial/March Unit 551-88N-0004(SL3) Coordinate Unit Movement 850-001-3001(SL3) Control Mission Safety Hazard

Individual Task(s)	
004 OLT 0000(OL4)	

091-CLT-3009(SL4)	Supervise Maintenance Operations
101-92Y-0001(SL4)	Supervise Supply Activities
151-357-0002(SL4)	Coordinate Combat Service Support (CSS) Operations
159-200-2020(SL4)	Integrate threat capabilities into mission planning.
551-721-4326(SL4)	PERFORM DUTIES AS CONVOY COMMANDER

551-88N-0003(SL4) Plan Unit Move

850-001-4001(SL4) Integrate Risk Mgt Into Platoon

#### Officer MOS: COM Skill Level: Pre-Commissioned

Individual Task(s)	
01-3303.03-0013	Prepare Battalion Combat Orders
01-4965.90-0001	Supervise Unit Maintenance Operations
01-7200.75-0100	Conduct Convoy Operations
01-7300.75-0500	Plan Convoy Operations
01-9001.19-0002	Take Charge of a Company, Staff Section, or Equivalent Sized Organization
01-9007.01-0130	Write to Persuade a Decision Maker to Choose a Course of Action
01-9007.01-0250	Brief to Inform, Persuade, or Direct
03-4966.90-0010	Supervise Preventive Maintenance Checks and Services
03-9001.10-0004	Apply the Ethical Decision-Making Process as a Commander or Staff Officer
03-9001.12-0003	Communicate Effectively as a Commander or Staff Officer
03-9003.02-0001	Manage Accident Risk in Unit Operations
03-9003.03-0001	Supervise the Management of Accident Risk in Unit Operations
04-3303.02-0037	Navigate While Mounted
04-9007.01-0220	Write to Inform or Direct

#### 63-1-8063.34-0001 Coordinate Rear Detachment Support

#### Enlisted MOS: COM Skill Level: 1

Individual Task(s)

301-371-1052(SL1) PROTECT CLASSIFIED INFORMATION AND MATERIAL

# Enlisted MOS: COM Skill Level: 2

Individual Task(s)

805C-PAD-2461(SL2 Maintain Accountability of Personnel (Status Report)

850-001-2000(SL2) Employ Accident Prevention Measures and Risk Mgt Process

## Enlisted MOS: COM Skill Level: 3

Individual Task(s)

850-001-3001(SL3) Control Mission Safety Hazard

### Enlisted MOS: COM Skill Level: 4

Individual Task(s)

091-CLT-3009(SL4) Supervise Maintenance Operations

151-357-0002(SL4) Coordinate Combat Service Support (CSS) Operations

805C-PAD-1001(SL4 Prepare a Standing Operating Procedure (SOP)

805C-PAD-1245(SL4 Support Unit And Family Readiness Through The Army Family Team Building

(AFTB) Program

# Officer MOS: COM Skill Level: Pre-Commissioned

Individual Task(s)

01-4965.90-0001	Supervise Unit Maintenance Operations
03-9001.10-0004	Apply the Ethical Decision-Making Process as a Commander or Staff Officer
03-9001.12-0003	Communicate Effectively as a Commander or Staff Officer
03-9001.13-0001	Solve Problems Using the Military Problem Solving Process
03-9003.02-0001	Manage Accident Risk in Unit Operations
03-9003.03-0001	Supervise the Management of Accident Risk in Unit Operations

# 63-1-8064.34-0001 Perform Home Station Rear Detachment Activities

#### Enlisted MOS: COM Skill Level: 2

Individual Task(s)

101-92Y-0004(SL2) Enforce Property Accountability Policies

805C-PAD-2461(SL2 Maintain Accountability of Personnel (Status Report)

## Enlisted MOS: COM Skill Level: 4

Individual Task(s)	
091-CLT-3009(SL4)	Supervise Maintenance Operations
101-92Y-0001(SL4)	Supervise Supply Activities
805C-PAD-1001(SL4	Prepare a Standing Operating Procedure (SOP)
805C-PAD-1245(SL4	Support Unit And Family Readiness Through The Army Family Team Building (AFTB) Program
805C-PAD-4595(SL4	Supervise Cross-leveling of Personnel

## Officer MOS: COM Skill Level: Pre-Commissioned

Individual Task(s)	
01-4965.90-0001	Supervise Unit Maintenance Operations
01-9001.19-0002	Take Charge of a Company, Staff Section, or Equivalent Sized Organization
03-9001.10-0004	Apply the Ethical Decision-Making Process as a Commander or Staff Officer
03-9001.12-0003	Communicate Effectively as a Commander or Staff Officer
03-9001.13-0001	Solve Problems Using the Military Problem Solving Process
S3-0320.00-0011	Describe Elements of Army Family Programs

# 63-1-8065.34-0001 Coordinate Reconstitution for Redeployment

# Enlisted MOS: COM Skill Level: 2

Individual Task(s)

101-92Y-0006(SL2) Inspect equipment for accountability, cleanliness, and serviceability

805C-PAD-2461(SL2 Maintain Accountability of Personnel (Status Report)

# Enlisted MOS: COM Skill Level: 4

Individual Task(s)

805C-PAD-4357(SL4 Manage Subordinate Soldier's Deployment Requirements

805C-PAD-4595(SL4 Supervise Cross-leveling of Personnel

## 63-1-8066.34-0001 Prepare Redeployment Movement Plan/Order

Enlisted MOS: COM Skill Level: 1

Individual Task(s)

301-371-1050(SL1) IMPLEMENT OPERATIONS SECURITY (OPSEC) MEASURES

Enlisted MOS: COM Skill Level: 2

Individual Task(s)

071-326-5503(SL2) Issue a Warning Order 551-88N-0002(SL2) Prepare for Unit Movement

850-001-2000(SL2) Employ Accident Prevention Measures and Risk Mgt Process

Enlisted MOS: COM Skill Level: 3

Individual Task(s)

071-410-0012(SL3) Conduct Occupation of an Assembly Area

850-001-3001(SL3) Control Mission Safety Hazard

Enlisted MOS: COM Skill Level: 4

Individual Task(s)

551-88N-0003(SL4) Plan Unit Move

850-001-4001(SL4) Integrate Risk Mgt Into Platoon

# 63-1-8067.34-0001 Provide Redeployment Support

# Enlisted MOS: COM Skill Level: 2

Individual Task(s)

091-CLT-4029(SL2) Supervise Preventive Maintenance Checks and Services (PMCS)

101-92Y-0003(SL2) Enforce Compliance with Supply Discipline Procedures

101-92Y-0004(SL2) Enforce Property Accountability Policies

101-92Y-0005(SL2) Enforce Compliance with Property Accountability Policies

101-92Y-0006(SL2) Inspect equipment for accountability, cleanliness, and serviceability

850-001-2000(SL2) Employ Accident Prevention Measures and Risk Mgt Process

# Enlisted MOS: COM Skill Level: 3

Individual Task(s)

850-001-3001(SL3) Control Mission Safety Hazard

### Enlisted MOS: COM Skill Level: 4

Individual Task(s)

091-CLT-3009(SL4) Supervise Maintenance Operations

101-92Y-0001(SL4) Supervise Supply Activities

101-CLT-0198(SL4) Supervise Tactical Feeding Operation

850-001-4001(SL4) Integrate Risk Mgt Into Platoon

## 63-1-8068.34-0001 Perform Redeployment Advance Party Activities

# Enlisted MOS: COM Skill Level: 1

Individual Task(s)

551-88M-0005(SL1) Operate a Vehicle in a Convoy

# Enlisted MOS: COM Skill Level: 2

Individual Task(s)	
091-CLT-4029(SL2)	Supervise Preventive Maintenance Checks and Services (PMCS)
101-92Y-0006(SL2)	Inspect equipment for accountability, cleanliness, and serviceability
191-379-4407(SL2)	PLAN CONVOY SECURITY OPERATIONS
191-379-4412(SL2)	PLAN STRAGGLER CONTROL OPERATIONS
551-88N-0002(SL2)	Prepare for Unit Movement
850-001-2000(SL2)	Employ Accident Prevention Measures and Risk Mgt Process

#### Enlisted MOS: COM Skill Level: 3

Individual Task(s)

551-88M-0001(SL3) Lead a Convoy Serial/March Unit 551-88N-0004(SL3) Coordinate Unit Movement 850-001-3001(SL3) Control Mission Safety Hazard

## Enlisted MOS: COM Skill Level: 4

Individual Task(s)

551-88N-0003(SL4) Plan Unit Move

850-001-4001(SL4) Integrate Risk Mgt Into Platoon

## 63-1-8070.34-0001 Coordinate Home Station Activities

### Enlisted MOS: COM Skill Level: 1

Individual Task(s)

191-376-4114(SL1) Control Entry to and Exit From a Restricted Area

551-88M-0005(SL1) Operate a Vehicle in a Convoy

### Enlisted MOS: COM Skill Level: 2

Individual Task(s)	
101-92Y-0004(SL2)	Enforce Property Accountability Policies
101-92Y-0005(SL2)	Enforce Compliance with Property Accountability Policies
101-92Y-0006(SL2)	Inspect equipment for accountability, cleanliness, and serviceability
191-376-4110(SL2)	Provide In-Transit Security
191-379-4407(SL2)	PLAN CONVOY SECURITY OPERATIONS
805C-PAD-2461(SL2	Maintain Accountability of Personnel (Status Report)
850-001-2000(SL2)	Employ Accident Prevention Measures and Risk Mgt Process

551-88M-0001(SL3) Lead a Convoy Serial/March Unit 551-88N-0004(SL3) Coordinate Unit Movement 850-001-3001(SL3) Control Mission Safety Hazard

#### Enlisted MOS: COM Skill Level: 4

Individual Task(s)

551-721-4326(SL4) PERFORM DUTIES AS CONVOY COMMANDER

551-88N-0003(SL4) Plan Unit Move

850-001-4001(SL4) Integrate Risk Mgt Into Platoon

## 63-1-8071.34-0001 Direct Integration Activities

## Enlisted MOS: COM Skill Level: 1

Individual Task(s)

113-600-2001(SL1) Communicate Via a Tactical Telephone
113-637-2001(SL1) Communicate via a Tactical Radio
191-376-4114(SL1) Control Entry to and Exit From a Restricted Area

301-371-1050(SL1) IMPLEMENT OPERATIONS SECURITY (OPSEC) MEASURES

#### Enlisted MOS: COM Skill Level: 2

Individual Task(s)

071-326-5503(SL2) Issue a Warning Order

850-001-2000(SL2) Employ Accident Prevention Measures and Risk Mgt Process

# Enlisted MOS: COM Skill Level: 3

Individual Task(s)

071-332-5000(SL3) Prepare an Operation Overlay
071-332-5021(SL3) Prepare a Situation Map
071-410-0012(SL3) Conduct Occupation of an Assembly Area
101-92Y-0002(SL3) Plan Tactical Re-Supply Operations
805C-PAD-3591(SL3) Protect Classified Information and Materials
850-001-3001(SL3) Control Mission Safety Hazard

# Enlisted MOS: COM Skill Level: 4

Individual Task(s)

081-831-1055(SL4)ENSURE UNIT COMBAT LIFESAVER REQUIREMENTS ARE MET101-92Y-0001(SL4)Supervise Supply Activities151-357-0001(SL4)Supervise CSS Functions During Platoon Operations151-357-0002(SL4)Coordinate Combat Service Support (CSS) Operations805C-PAD-4357(SL4)Manage Subordinate Soldier's Deployment Requirements805C-PAD-4595(SL4)Supervise Cross-leveling of Personnel850-001-4001(SL4)Integrate Risk Mgt Into Platoon

## 63-1-8072.34-0001 Plan Battalion Deployment in a Peacetime Environment

#### Enlisted MOS: COM Skill Level: 1

Individual Task(s)

071-710-0006(SL1) Plan Use of Night Vision Devices

### Enlisted MOS: COM Skill Level: 2

Individual Task(s)

071-326-5503(SL2) Issue a Warning Order

191-379-4407(SL2) PLAN CONVOY SECURITY OPERATIONS 191-379-4412(SL2) PLAN STRAGGLER CONTROL OPERATIONS

850-001-2000(SL2) Employ Accident Prevention Measures and Risk Mgt Process

## Enlisted MOS: COM Skill Level: 3

Individual Task(s)

071-332-5000(SL3) Prepare an Operation Overlay 071-332-5021(SL3) Prepare a Situation Map

101-92Y-0002(SL3) Plan Tactical Re-Supply Operations 850-001-3001(SL3) Control Mission Safety Hazard

#### Enlisted MOS: COM Skill Level: 4

Individual Task(s)

551-88N-0003(SL4) Plan Unit Move

805C-PAD-1245(SL4 Support Unit And Family Readiness Through The Army Family Team Building

(AFTB) Program

850-001-4001(SL4) Integrate Risk Mgt Into Platoon

### 63-1-8073.34-0001 Plan Battalion Deployment Upon Receipt of a Warning Order

# Enlisted MOS: COM Skill Level: 1

Individual Task(s)

224-176-1425(SL1) INTERACT WITH NEWS MEDIA

301-371-1050(SL1) IMPLEMENT OPERATIONS SECURITY (OPSEC) MEASURES

## Enlisted MOS: COM Skill Level: 2

Individual Task(s)

071-326-5503(SL2) Issue a Warning Order

191-379-4407(SL2) PLAN CONVOY SECURITY OPERATIONS 191-379-4412(SL2) PLAN STRAGGLER CONTROL OPERATIONS

850-001-2000(SL2) Employ Accident Prevention Measures and Risk Mgt Process

# Enlisted MOS: COM Skill Level: 3

Individual Task(s)

551-88N-0004(SL3) Coordinate Unit Movement

850-001-3001(SL3) Control Mission Safety Hazard

Enlisted MOS: COM Skill Level: 4

Individual Task(s)

551-88N-0003(SL4) Plan Unit Move

850-001-4001(SL4) Integrate Risk Mgt Into Platoon

## 63-1-8074.34-0001 Plan Battalion Redeployment

Enlisted MOS: COM Skill Level: 1

Individual Task(s)

224-176-1425(SL1) INTERACT WITH NEWS MEDIA

Enlisted MOS: COM Skill Level: 2

Individual Task(s)

071-326-5503(SL2) Issue a Warning Order

071-326-5505(SL2) Issue an Oral Operation Order

191-379-4407(SL2) PLAN CONVOY SECURITY OPERATIONS

191-379-4412(SL2) PLAN STRAGGLER CONTROL OPERATIONS

850-001-2000(SL2) Employ Accident Prevention Measures and Risk Mgt Process

#### Enlisted MOS: COM Skill Level: 3

Individual Task(s)

551-88N-0004(SL3) Coordinate Unit Movement 850-001-3001(SL3) Control Mission Safety Hazard

Enlisted MOS: COM Skill Level: 4

Individual Task(s)

551-88N-0003(SL4) Plan Unit Move

850-001-4001(SL4) Integrate Risk Mgt Into Platoon

# 63-2-8001.34-0001 Perform Deployment Alert Activities

Enlisted MOS: COM Skill Level: 1

Individual Task(s)

071-331-1004(SL1) Perform Duty as a Guard

301-371-1050(SL1) IMPLEMENT OPERATIONS SECURITY (OPSEC) MEASURES

## Enlisted MOS: COM Skill Level: 2

Individual Task(s)

101-92Y-0006(SL2) Inspect equipment for accountability, cleanliness, and serviceability

805C-PAD-2461(SL2 Maintain Accountability of Personnel (Status Report)

850-001-2000(SL2) Employ Accident Prevention Measures and Risk Mgt Process

Individual Task(s)

850-001-3001(SL3) Control Mission Safety Hazard

Enlisted MOS: COM Skill Level: 4

Individual Task(s)

805C-PAD-1245(SL4 Support Unit And Family Readiness Through The Army Family Team Building

(AFTB) Program

805C-PAD-4357(SL4 Manage Subordinate Soldier's Deployment Requirements

850-001-4001(SL4) Integrate Risk Mgt Into Platoon

63-2-8002.34-0001 Perform Personnel and Administrative Predeployment Activities

Enlisted MOS: COM Skill Level: 2

Individual Task(s)

850-001-2000(SL2) Employ Accident Prevention Measures and Risk Mgt Process

Enlisted MOS: COM Skill Level: 3

Individual Task(s)

850-001-3001(SL3) Control Mission Safety Hazard

Enlisted MOS: COM Skill Level: 4

Individual Task(s)

805C-PAD-1245(SL4 Support Unit And Family Readiness Through The Army Family Team Building

(AFTB) Program

805C-PAD-4357(SL4 Manage Subordinate Soldier's Deployment Requirements

850-001-4001(SL4) Integrate Risk Mgt Into Platoon

63-2-8003.34-0001 Perform Predeployment Training Activities

Enlisted MOS: COM Skill Level: 2

Individual Task(s)

850-001-2000(SL2) Employ Accident Prevention Measures and Risk Mgt Process

Enlisted MOS: COM Skill Level: 3

Individual Task(s)

850-001-3001(SL3) Control Mission Safety Hazard

Enlisted MOS: COM Skill Level: 4

Individual Task(s)

850-001-4001(SL4) Integrate Risk Mgt Into Platoon

63-2-8004.34-0001 Perform Predeployment Supply Activities

Enlisted MOS: COM Skill Level: 2

Individual Task(s)

850-001-2000(SL2) Employ Accident Prevention Measures and Risk Mgt Process

Enlisted MOS: COM Skill Level: 3

Individual Task(s)

850-001-3001(SL3) Control Mission Safety Hazard

Enlisted MOS: COM Skill Level: 4

Individual Task(s)

850-001-4001(SL4) Integrate Risk Mgt Into Platoon

63-2-8005.34-0001 Perform Predeployment Maintenance Activities

Enlisted MOS: COM Skill Level: 2

Individual Task(s)

091-CLT-4029(SL2) Supervise Preventive Maintenance Checks and Services (PMCS) 850-001-2000(SL2) Employ Accident Prevention Measures and Risk Mgt Process

Enlisted MOS: COM Skill Level: 3

Individual Task(s)

850-001-3001(SL3) Control Mission Safety Hazard

Enlisted MOS: COM Skill Level: 4

Individual Task(s)

091-CLT-3009(SL4) Supervise Maintenance Operations 850-001-4001(SL4) Integrate Risk Mgt Into Platoon

63-2-8006.34-0001 Prepare Vehicles and Equipment for Deployment

Enlisted MOS: COM Skill Level: 2

Individual Task(s)

551-88N-0002(SL2) Prepare for Unit Movement

850-001-2000(SL2) Employ Accident Prevention Measures and Risk Mgt Process

Enlisted MOS: COM Skill Level: 3

Individual Task(s)

551-88N-0004(SL3) Coordinate Unit Movement

850-001-3001(SL3) Control Mission Safety Hazard

#### Enlisted MOS: COM Skill Level: 4

Individual Task(s)

551-88N-0003(SL4) Plan Unit Move

850-001-4001(SL4) Integrate Risk Mgt Into Platoon

## 63-2-8007.34-0001 Prepare Unit for Nontactical Move

#### Enlisted MOS: COM Skill Level: 1

Individual Task(s)

071-329-1030(SL1) Navigate from One Point on the Ground to Another Point While Mounted

551-88M-0005(SL1) Operate a Vehicle in a Convoy

## Enlisted MOS: COM Skill Level: 2

Individual Task(s)

091-CLT-4029(SL2) Supervise Preventive Maintenance Checks and Services (PMCS) 101-92Y-0006(SL2) Inspect equipment for accountability, cleanliness, and serviceability

191-379-4407(SL2) PLAN CONVOY SECURITY OPERATIONS 191-379-4412(SL2) PLAN STRAGGLER CONTROL OPERATIONS

551-88N-0002(SL2) Prepare for Unit Movement

850-001-2000(SL2) Employ Accident Prevention Measures and Risk Mgt Process

# Enlisted MOS: COM Skill Level: 3

Individual Task(s)

551-88M-0001(SL3) Lead a Convoy Serial/March Unit 551-88N-0004(SL3) Coordinate Unit Movement 850-001-3001(SL3) Control Mission Safety Hazard

### Enlisted MOS: COM Skill Level: 4

Individual Task(s)

091-CLT-3009(SL4) Supervise Maintenance Operations

551-721-4326(SL4) PERFORM DUTIES AS CONVOY COMMANDER

551-88N-0003(SL4) Plan Unit Move

850-001-4001(SL4) Integrate Risk Mgt Into Platoon

#### 63-2-8008.34-0001 Conduct Nontactical Road March

# Enlisted MOS: COM Skill Level: 1

Individual Task(s)

071-329-1030(SL1) Navigate from One Point on the Ground to Another Point While Mounted

113-637-2001(SL1) Communicate via a Tactical Radio 551-88M-0005(SL1) Operate a Vehicle in a Convoy

Individual Task(s)

091-CLT-4029(SL2) Supervise Preventive Maintenance Checks and Services (PMCS)

191-376-4110(SL2) Provide In-Transit Security

191-379-4407(SL2) PLAN CONVOY SECURITY OPERATIONS

191-379-4412(SL2) PLAN STRAGGLER CONTROL OPERATIONS

850-001-2000(SL2) Employ Accident Prevention Measures and Risk Mgt Process

#### Enlisted MOS: COM Skill Level: 3

Individual Task(s)

551-88M-0001(SL3) Lead a Convoy Serial/March Unit 850-001-3001(SL3) Control Mission Safety Hazard

#### Enlisted MOS: COM Skill Level: 4

Individual Task(s)

091-CLT-3009(SL4) Supervise Maintenance Operations

551-721-4326(SL4) PERFORM DUTIES AS CONVOY COMMANDER

850-001-4001(SL4) Integrate Risk Mgt Into Platoon

#### 63-2-8009.34-0001 Perform Sea Port of Embarkation Activities for Deployment

#### Enlisted MOS: COM Skill Level: 2

Individual Task(s)

101-92Y-0006(SL2) Inspect equipment for accountability, cleanliness, and serviceability

551-88N-0002(SL2) Prepare for Unit Movement

850-001-2000(SL2) Employ Accident Prevention Measures and Risk Mgt Process

## Enlisted MOS: COM Skill Level: 3

Individual Task(s)

551-88N-0004(SL3) Coordinate Unit Movement 850-001-3001(SL3) Control Mission Safety Hazard

### Enlisted MOS: COM Skill Level: 4

Individual Task(s)

850-001-4001(SL4) Integrate Risk Mgt Into Platoon

### 63-2-8010.34-0001 Perform Aerial Port of Embarkation Activities for Deployment

#### Enlisted MOS: COM Skill Level: 2

Individual Task(s)

101-92Y-0006(SL2) Inspect equipment for accountability, cleanliness, and serviceability

551-88N-0002(SL2) Prepare for Unit Movement

850-001-2000(SL2) Employ Accident Prevention Measures and Risk Mgt Process

Individual Task(s)

551-88N-0004(SL3) Coordinate Unit Movement 850-001-3001(SL3) Control Mission Safety Hazard

Enlisted MOS: COM Skill Level: 4

Individual Task(s)

551-88N-0003(SL4) Plan Unit Move

850-001-4001(SL4) Integrate Risk Mgt Into Platoon

63-2-8011.34-0001 Perform Aerial Port of Debarkation Activities for Deployment

Enlisted MOS: COM Skill Level: 2

Individual Task(s)

101-92Y-0006(SL2) Inspect equipment for accountability, cleanliness, and serviceability

551-88N-0002(SL2) Prepare for Unit Movement

850-001-2000(SL2) Employ Accident Prevention Measures and Risk Mgt Process

Enlisted MOS: COM Skill Level: 3

Individual Task(s)

551-88N-0004(SL3) Coordinate Unit Movement 850-001-3001(SL3) Control Mission Safety Hazard

Enlisted MOS: COM Skill Level: 4

Individual Task(s)

850-001-4001(SL4) Integrate Risk Mgt Into Platoon

63-2-8012.34-0001 Perform Seaport of Debarkation Activities for Deployment

Enlisted MOS: COM Skill Level: 2

Individual Task(s)

101-92Y-0006(SL2) Inspect equipment for accountability, cleanliness, and serviceability

551-88N-0002(SL2) Prepare for Unit Movement

Enlisted MOS: COM Skill Level: 3

Individual Task(s)

551-88N-0004(SL3) Coordinate Unit Movement

63-2-8013.34-0001 Prepare Equipment Reception Team for Tactical Road March

551-88N-0002(SL2) Prepare for Unit Movement

850-001-2000(SL2) Employ Accident Prevention Measures and Risk Mgt Process

Enlisted MOS: COM Skill Level: 3

Individual Task(s)

551-88N-0004(SL3) Coordinate Unit Movement

## 63-2-8014.34-0001 Perform Redeployment Personnel and Administrative Actions

Enlisted MOS: COM Skill Level: 2

Individual Task(s)

805C-PAD-2044(SL2 Recommend Individual for Award and/or Decoration 805C-PAD-2461(SL2 Maintain Accountability of Personnel (Status Report)

# 63-2-8015.34-0001 Perform Redeployment Training Activities

Enlisted MOS: COM Skill Level: 2

Individual Task(s)

805C-PAD-2461(SL2 Maintain Accountability of Personnel (Status Report)

Enlisted MOS: COM Skill Level: 4

Individual Task(s)

805C-PAD-1245(SL4 Support Unit And Family Readiness Through The Army Family Team Building (AFTB) Program

# 63-2-8016.34-0001 Perform Redeployment Supply Activities

Enlisted MOS: COM Skill Level: 2

Individual Task(s)

091-CLT-4029(SL2) Supervise Preventive Maintenance Checks and Services (PMCS)

Enlisted MOS: COM Skill Level: 4

Individual Task(s)

091-CLT-3009(SL4) Supervise Maintenance Operations

101-92Y-0001(SL4) Supervise Supply Activities

## 63-2-8017.34-0001 Perform Redeployment Maintenance Activities

091-CLT-4029(SL2) Supervise Preventive Maintenance Checks and Services (PMCS) 850-001-2000(SL2) Employ Accident Prevention Measures and Risk Mgt Process

Enlisted MOS: COM Skill Level: 4

Individual Task(s)

091-CLT-3009(SL4) Supervise Maintenance Operations

#### 63-2-8018.34-0001 Prepare Vehicles and Equipment for Redeployment

Enlisted MOS: COM Skill Level: 2

Individual Task(s)

091-CLT-4029(SL2) Supervise Preventive Maintenance Checks and Services (PMCS)
101-92Y-0006(SL2) Inspect equipment for accountability, cleanliness, and serviceability
850-001-2000(SL2) Employ Accident Prevention Measures and Risk Mgt Process

Enlisted MOS: COM Skill Level: 4

Individual Task(s)

091-CLT-3009(SL4) Supervise Maintenance Operations

## 63-2-8019.34-0001 Perform Sea Port of Embarkation Activities for Redeployment

Enlisted MOS: COM Skill Level: 2

Individual Task(s)

091-CLT-4029(SL2)
 101-92Y-0004(SL2)
 101-92Y-0005(SL2)
 101-92Y-0006(SL2)
 Supervise Preventive Maintenance Checks and Services (PMCS)
 Enforce Property Accountability Policies
 101-92Y-0006(SL2)
 Inspect equipment for accountability, cleanliness, and serviceability

850-001-2000(SL2) Employ Accident Prevention Measures and Risk Mgt Process

Enlisted MOS: COM Skill Level: 3

Individual Task(s)

850-001-3001(SL3) Control Mission Safety Hazard

Enlisted MOS: COM Skill Level: 4

Individual Task(s)

091-CLT-3009(SL4) Supervise Maintenance Operations 850-001-4001(SL4) Integrate Risk Mgt Into Platoon

# 63-2-8020.34-0001 Perform Aerial Port of Embarkation Activities for Redeployment

091-CLT-4029(SL2) Supervise Preventive Maintenance Checks and Services (PMCS) 850-001-2000(SL2) Employ Accident Prevention Measures and Risk Mgt Process

Enlisted MOS: COM Skill Level: 3

Individual Task(s)

551-88N-0004(SL3) Coordinate Unit Movement 850-001-3001(SL3) Control Mission Safety Hazard

Enlisted MOS: COM Skill Level: 4

Individual Task(s)

091-CLT-3009(SL4) Supervise Maintenance Operations 850-001-4001(SL4) Integrate Risk Mgt Into Platoon

63-2-8021.34-0001 Perform Aerial Port of Debarkation Activities for Redeployment

Enlisted MOS: COM Skill Level: 2

Individual Task(s)

101-92Y-0006(SL2) Inspect equipment for accountability, cleanliness, and serviceability

551-88N-0002(SL2) Prepare for Unit Movement

850-001-2000(SL2) Employ Accident Prevention Measures and Risk Mgt Process

Enlisted MOS: COM Skill Level: 3

Individual Task(s)

551-88N-0004(SL3) Coordinate Unit Movement 850-001-3001(SL3) Control Mission Safety Hazard

Enlisted MOS: COM Skill Level: 4

Individual Task(s)

850-001-4001(SL4) Integrate Risk Mgt Into Platoon

63-2-8022.34-0001 Perform Home Station Activities

Enlisted MOS: COM Skill Level: 2

Individual Task(s)

091-CLT-4029(SL2) Supervise Preventive Maintenance Checks and Services (PMCS)

101-92Y-0004(SL2) Enforce Property Accountability Policies

101-92Y-0005(SL2) Enforce Compliance with Property Accountability Policies

101-92Y-0006(SL2) Inspect equipment for accountability, cleanliness, and serviceability

63-2-8023.34-0001 Perform Sea Port of Debarkation Activities for Redeployment

101-92Y-0006(SL2) Inspect equipment for accountability, cleanliness, and serviceability

551-88N-0002(SL2) Prepare for Unit Movement

850-001-2000(SL2) Employ Accident Prevention Measures and Risk Mgt Process

Enlisted MOS: COM Skill Level: 3

Individual Task(s)

551-88N-0004(SL3) Coordinate Unit Movement 850-001-3001(SL3) Control Mission Safety Hazard

Enlisted MOS: COM Skill Level: 4

Individual Task(s)

850-001-4001(SL4) Integrate Risk Mgt Into Platoon

63-2-8024.34-0001 Perform Demobilization Station Activities

Enlisted MOS: COM Skill Level: 2

Individual Task(s)

101-92Y-0004(SL2) Enforce Property Accountability Policies

101-92Y-0006(SL2) Inspect equipment for accountability, cleanliness, and serviceability

551-88N-0002(SL2) Prepare for Unit Movement

805C-PAD-2461(SL2 Maintain Accountability of Personnel (Status Report)

Enlisted MOS: COM Skill Level: 3

Individual Task(s)

551-88N-0004(SL3) Coordinate Unit Movement

Enlisted MOS: COM Skill Level: 4

Individual Task(s)

551-88N-0003(SL4) Plan Unit Move

63-2-8025.34-0001 Conduct Integration Activities

Enlisted MOS: COM Skill Level: 1

Individual Task(s)

113-637-2001(SL1) Communicate via a Tactical Radio

Enlisted MOS: COM Skill Level: 2

Individual Task(s)

805C-PAD-2461(SL2 Maintain Accountability of Personnel (Status Report)

151-357-0002(SL4) Coordinate Combat Service Support (CSS) Operations

159-200-2020(SL4) Integrate threat capabilities into mission planning.

## 63-2-8026.34-0001 Conduct Staging Activities

Enlisted MOS: COM Skill Level: 1

Individual Task(s)

071-331-0815(SL1) Practice Noise, Light, and Litter Discipline

Enlisted MOS: COM Skill Level: 2

Individual Task(s)

805C-PAD-2461(SL2 Maintain Accountability of Personnel (Status Report)

#### 63-2-8027.34-0001 Plan Unit Mobilization in a Peacetime Environment

Enlisted MOS: COM Skill Level: 2

Individual Task(s)

551-88N-0002(SL2) Prepare for Unit Movement

850-001-2000(SL2) Employ Accident Prevention Measures and Risk Mgt Process

Enlisted MOS: COM Skill Level: 3

Individual Task(s)

551-88N-0004(SL3) Coordinate Unit Movement

Enlisted MOS: COM Skill Level: 4

Individual Task(s)

551-88N-0003(SL4) Plan Unit Move

850-001-4001(SL4) Integrate Risk Mgt Into Platoon

# 63-2-8028.34-0001 Plan Unit Deployment Activities Upon Receipt of a Warning Order

Enlisted MOS: COM Skill Level: 2

Individual Task(s)

101-92Y-0006(SL2) Inspect equipment for accountability, cleanliness, and serviceability

551-88N-0002(SL2) Prepare for Unit Movement

850-001-2000(SL2) Employ Accident Prevention Measures and Risk Mgt Process

Enlisted MOS: COM Skill Level: 3

Individual Task(s)

551-88N-0004(SL3) Coordinate Unit Movement

Individual Task(s)

101-92Y-0001(SL4) Supervise Supply Activities

551-88N-0003(SL4) Plan Unit Move

850-001-4001(SL4) Integrate Risk Mgt Into Platoon

63-2-8029.34-0001 Plan Unit Redeployment

Enlisted MOS: COM Skill Level: 2

Individual Task(s)

850-001-2000(SL2) Employ Accident Prevention Measures and Risk Mgt Process

Enlisted MOS: COM Skill Level: 3

Individual Task(s)

551-88N-0004(SL3) Coordinate Unit Movement 850-001-3001(SL3) Control Mission Safety Hazard

Enlisted MOS: COM Skill Level: 4

Individual Task(s)

551-88N-0003(SL4) Plan Unit Move

850-001-4001(SL4) Integrate Risk Mgt Into Platoon

71-3-C231.34-0001 Perform Risk Management Procedures

Enlisted MOS: COM Skill Level: 2

Individual Task(s)

850-001-2000(SL2) Employ Accident Prevention Measures and Risk Mgt Process

Enlisted MOS: COM Skill Level: 3

Individual Task(s)

850-001-3001(SL3) Control Mission Safety Hazard

Enlisted MOS: COM Skill Level: 4

Individual Task(s)

850-001-4001(SL4) Integrate Risk Mgt Into Platoon

71-3-C232.34-0001 Maintain Operations Security

Enlisted MOS: COM Skill Level: 1

Individual Task(s)

052-191-1361(SL1)	CAMOUFLAGE YOURSELF AND YOUR INDIVIDUAL EQUIPMENT
052-191-1362(SL1)	CAMOUFLAGE EQUIPMENT
071-331-0815(SL1)	Practice Noise, Light, and Litter Discipline
113-637-2001(SL1)	Communicate via a Tactical Radio
301-371-1050(SL1)	IMPLEMENT OPERATIONS SECURITY (OPSEC) MEASURES

Individual Task(s)

052-195-3066(SL3) DIRECT CONSTRUCTION OF NONEXPLOSIVE OBSTACLES

551-88M-0001(SL3) Lead a Convoy Serial/March Unit

# Enlisted MOS: COM Skill Level: 4

Individual Task(s)

551-721-4326(SL4) PERFORM DUTIES AS CONVOY COMMANDER

Figure 2-4. Individual Task to Collective Task.

## **CHAPTER 3**

# **Mission Outlines / Training Plans**

- 3-1. <u>General.</u> The mission outline illustrates the relationships between the missions and their supporting tasks. The outline provides the trainer a diagram of the unit mission, example FTX and STXs, and the collective tasks that comprise them.
- 3-2. <u>Long-range planning.</u> Long-range planning allows commanders to provide timely input to the Army's various training resource systems and to provide a general direction for the training programs. The long-range plan consists of a calendar covering the planning period and the commander's formal guidance. To develop a long-range plan, the commander must first develop the unit's METL and conduct a training assessment. These two actions are the two principal inputs at the beginning of the planning process. FM 25-100 and other FM 25-Series manuals provide guidance on developing a unit's METL.
- a. Develop Unit METL. The first step in developing a METL is analyzing all specified and implied missions and other guidance. Next, the unit's wartime mission is restated. After analyzing the unit's missions and external directives, a list of tasks is identified that must be accomplished if the unit is to successfully accomplish its wartime mission. Subordinate commanders and key NCOs participate in selecting the tasks. The task list is developed using the missions contained in Chapter 2 of the MTP; missions assigned to the battalion by contingency plans; and missions directed by higher headquarters' guidance. The commander reviews the task list and selects tasks essential to the unit's wartime mission. The selected tasks are forwarded to the next higher headquarters for approval. The tasks selected are the unit's METL, Figure 3-1.

<b>(1)</b>	INT	ELLIGENCE.
	1.	Develop intelligence estimates.
<b>(2)</b>	MA	NEUVER.
	1.	Perform advance and quartering party activities.
	2.	Establish battalion command post (forward).
	3.	Coordinate movement of subordinate elements.
	4.	Supervise establishment of subordinate elements and battalion headquarters.
	5.	Establish logistics operations centers and administrative areas.
<b>(3)</b>	MO	BILITY AND SURVIVABILITY.
	1.	Supervise operations security program.
	2.	Supervise nuclear, biological, and chemical defense operations.
<b>(4)</b>	CON	MBAT SERVICE SUPPORT.
	1.	Coordinate internal logistics.
	2.	Combat battlefield stress.
	3.	Perform risk management procedures.
	4.	Provide personnel service support.
	5.	Provide administrative service support.
	6.	Conduct command religious support program.
<b>(5)</b>	COM	MMAND AND CONTROL.
	1.	Conduct mission analysis.
	2.	Conduct intelligence preparation of the battlefield.
	3.	Formulate feasible courses of action (S2/S3 Section).
	4.	Provide intelligence support (S2/S3 Section).
	5.	Develop personnel estimate (S1 Section).

6. Develop logistics estimate.	
7. Develop support operations estimate.	
8. Develop supporting commander's operations estimate. Conduct hasty risk management	
(general assessment to support estimate).	
9. Prepare OPLAN/OPORD and annexes. Conduct deliberate risk management (detailed	
assessment to support OPLAN/OPORD).	
10. Develop road movement order.	
11. Develop occupation plan.	
12. Plan battalion area tactical operations.	
13. Plan rear area operations.	
14. Establish communications.	
15. Maintain communications.	
16. Provide command and control.	
17. Operate base cluster operations.	
18. Direct response to threat actions.	
19. Direct area damage control operations.	

Figure 3-1. Example Battalion METL.

- b. Establish Training Objectives. After the METL is identified, the commander establishes training objectives. The training objectives are conditions and standards which describe the situation or environment and ultimate outcome criteria the unit must meet to successfully perform the tasks. Training objectives and standards for METL can be obtained from the MTP, STP, higher headquarters command guidance, and local SOP.
- c. Conduct Training Assessment. The training assessment is the commander's continuous comparison of the unit's current proficiency with the proficiency required to fight and win on the battlefield. The commander, his staff, and subordinate commanders assess the organization's current proficiency on mission essential tasks against the required standard. The commander then indicates the current proficiency by rating each task as "T" (Trained), "P" (Practice Needed), "U" (Untrained), or "?" (Unknown). The outcome of the training assessment identifies the unit's training requirements, Figure 3-2.

		CURRENT TRAINING STATUS BATTLEFIELD OPERATING SYSTEMS						TRA ININ G STR ATE GY	
	Intel	Maneuver	Fire Support	Mob & Surv	Air Defense	CSS	C2	Overall	
Mission Essential Tasks									
Supervise operations security program	P	Т	P	P	T	U	U	P	
Coordinate internal logistics	Р	T	Т	P	U	Т	T	Т	
Conduct mission analysis	U	P	T	T	T	P	T	T	
Conduct intelligence preparation of the battlefield	?	U	?	?	?	?	?	?	
Legend: T	- Trained	P - Practi	ce Needed	U - Uı	ntrained	? - Status	Unkno	wn	*

Figure 3-2. Sample Commander's Training Assessment.

- d. Develop Training Strategy and Commander's Guidance. The training strategy is developed using the outcome from the training assessment. With the training strategy, the commander and his staff establish training priorities by determining the minimum frequency each mission essential task will be trained during the upcoming planning period. It includes the commander's guidance which incorporates the commander's training vision. To develop unit goals, the commander must:
  - (1) Review higher commander's goals.
- (2) Spell out in real-world terms what his unit will do to comply with the goals of higher commanders.
- (3) List in broad terms his own goals for the unit. Figure 3-3 provides a sample of battalion goals.

Attain and sustain proficiency in all MTP missions.

Maintain a 90 percent OR rate.

Attain and sustain a 100 percent crew gunnery qualification.

Figure 3-3. Example Battalion and Company Goals.

e. Establish Training Priorities. Priorities are established for training METL tasks by basing the priorities on training status, the criticality of the task and the relative training emphasis the task should receive. Figure 3-4 provides a sample training priority list.

TASK	SOURCE	TRAINING PRIORITY
Conduct Mission Analysis	MTP	2
Formulate Feasible Courses of Action	MTP	3
Develop Intelligence Estimate	MTP	4
Develop Personnel Estimate	MTP	5
Command and Control	MTP	1

Figure 3-4. Example Training Priority

- f. Prepare long-range Planning Calendar. The long-range planning calendar is the coordinating tool for long-range planning. It is structured by long-range training events to identify time periods available for training mission essential tasks. The long-range planning calendar projects training events and activities of the unit for the upcoming 12 to 18 months. To prepare a long-range calendar, follow the steps outlined below:
- (1) Select training events and activities to train the missions. At battalion level, the commander must project events that will enable him to achieve his goals.
- (2) Assign time for subordinate units to train. Subordinate leaders must be allowed to develop their training programs in support of the battalion training program.

- (3) Examine various training alternatives to make optimum use of the training support available to the unit. Available training resources must be compared against higher headquarters directed training, battalion directed training events, and subordinate level projected training events.
  - (4) Obtain approval of long-range plans from petroleum group.
- (5) Issue guidance. Training guidance is issued to the staff and subordinate units with the long-range training calendar. This training guidance supplements the long-range training calendar and generally includes:
  - (a) Training policies.
  - (b) Types of mandatory training.
  - (c) Training resource guidance.
  - (d) Quotas for centralized training (schools).
  - (e) Training goals.
- 3-3. <u>Short-range planning.</u> A short-range plan is prepared to address the immediate future (3 months). Short-range planning develops specific training objectives based on the goals and guidance prepared during long-range planning. The short-range plan adds more detail and may modify the long-range plan based on current assessments. Prepare the short-range plan as described below:
- a. Review the training program, current unit proficiency, resources, and training environment.
- (1) Review the training program described in the long-range planning process. This review determines if assessments made during long-range planning are still valid.
- (2) Review previous short-range planning calendars for training accomplished, training preempted and lessons learned.
  - (3) Review current unit proficiency to update priorities.
- (4) Review resources to determine if it is still possible to execute the program described on the long-range planning calendar.
- (5) Review training environment again in this phase of planning because it takes on added importance as training events and activities approach. Factors that affect the training environment and that collectively impact on the training program are:
  - (a) Personnel assigned.
  - (b) Personnel turbulence.
  - (c) Morale.

- (d) Education programs.
- (e) Mandatory training.
- (f) Visits, inspections, and tests.
- (g) Supplies and equipment.
- (h) Non-mission related activities.
- (i) Other programs.
- b. Develop a detailed plan of action for short-range training plans. Prepare the detailed plan of action as described below:
- (1) Examine events scheduled on the long-range training plan to determine if they are still valid.
  - (2) Transfer valid events to a short-range training planning calendar.
  - (3) Determine desired outcomes for scheduled events.
  - (4) Analyze missions to determine related individual, leader, and collective tasks.
- (5) Determine if there are any weaknesses. Select tasks to correct these identified weaknesses and to sustain selected individual, leader and unit strengths, as necessary.
- (6) Select the specific training objectives for missions and tasks to be trained. The T&EOs in Chapter 5 provide the commander with the training objectives.
- (7) Prepare a short-range training planning calendar or 3 monthly schedules. The short-range training planning calendar provides a detailed plan of action for the specified period.
  - (8) Review short-range plans with higher HQ.
- (9) Issue guidance. This guidance specifically addresses how training will be accomplished.
- 3-4. <u>Near-term planning.</u> The final phase of planning is the execution of training. Using the short-range plan, prepare weekly training schedules.
- a. Review the training program, unit proficiency, resources, and training environment. As in long-range and short-range planning, this review determines if previous assessments are still valid.
- b. Finalize plans based upon the review of the training program. Determine the best sequence for training tasks, and complete the final coordination of the training events and activities.
- c. Prepare trainers, O/Cs, OPFOR, and support personnel to know what is being trained, why it is being trained, and what their role in the training will be.

- 3-5. <u>Training the HHOC.</u> Planning training for the HHOC provides the commander with unique challenges. The most severe challenges are those that have to do with time and availability of personnel. The staff and headquarters detachment are involved in day-to-day operations and support of subordinate unit training. It is difficult to find the time to adequately address the training needs of these elements. These elements must be capable of fulfilling their roles in order for the battalion to perform its wartime missions. The strategy selected by the commander for training these elements must include an effective method of training individuals, staffs, leaders, and units.
  - a. Training the Battalion (Staff Training).
- (1) Training of the staff presents the greatest challenge within a constrained training environment. This MTP identifies the training objectives for the staff. The staff has numerous tasks to master to be effective. Examples of tasks that any staff must be able to perform are:
  - (a) Analyze terrain.
  - (b) Function as an effective team.
  - (c) Exchange information.
  - (d) Prepare estimates.
  - (e) Give appraisals.
  - (f) Make recommendations and decisions.
  - (g) Prepare plans.
  - (h) Issue orders.
  - (i) Coordinate and control unit operations.
  - (j) Supervise subordinate units.
- (2) The strategy used to train the staff will vary based on the considerations used in planning training (such as level of proficiency and training support available). FM 25-101 contains detailed information on the conduct of exercises. Some methods of staff training include the following exercises.
- (a) TEWT. Tactical Exercise Without Troops (TEWT) are low-cost, low-overhead exercises conducted in the field on actual terrain suitable for training units for specific missions. TEWTs are used by commanders to train subordinate leaders and staffs to analyze terrain and plan for the conduct of unit missions.
- (b) MAPEX. Map Exercises (MAPEX) are low-cost, low-overhead training exercises that allow commanders to train their staffs to perform essential integrating and control functions to support their decisions under wartime conditions. MAPEXs may be used to train the staff to exchange information, prepare estimates, give appraisals, make recommendations and decisions, prepare plans, and issue orders.

- (c) CPX. Command Post Exercises (CPX) are medium-cost, medium-overhead training exercises that may be conducted in garrison or a field location. CPXs normally use a battle simulation to drive the staff actions.
- (d) FTX. Field Training Exercises (FTX) are high-cost, high-overhead exercises conducted in the field under simulated combat conditions. Unit-conducted FTXs exercise the staff in coordination, control, and supervision of unit operations. They normally require the staff planning tasks to be completed before the exercise begins. FTXs provide the best opportunity for the staff to combine all of its skills and perform as they would in wartime, responding to both higher and lower levels.
- (3) At battalion level, a method to optimize staff and unit training is to integrate TEWTs, MAPEXs, CPXs, CFXs, and Combined Arms Live Fire Exercises (CALFEX) to prepare the orders and plans for upcoming battalion FTXs. This exercises the entire spectrum of the staff effectively and also makes optimum use of unit field training time. Each unit is different and only the commander can determine the best method of training his staff.
- b. Training the Battalion. Training the battalion is a complex task requiring both unit and staff training programs. Normal day-to-day operations place a unique burden on the battalion commander to accomplish training. Elements cross staff lines and responsibilities. The battalion XO coordinates with the battalion commander to ensure individual soldiering tasks are being mastered.
- 3-6. <u>Developing training exercises.</u> This section provides general procedures for the battalion staff to use for FTX preparation and for the battalion supporting STXs. Exercise plans are normally prepared during preparation of the short-range plan. Prepare the exercises as described below:
- a. Selection of Missions and Tasks for Training. This was accomplished during the development of the long-range plan and refined during the development of the short-range plan.
  - b. Site Selection. Confirm selection of a training area.
- c. Scenario Development. After missions and tasks are selected, prepare a detailed scenario for the exercise.
  - (1) List the missions, tasks, and events in the preferred sequence of occurrence.
- (2) Identify events necessary for the control of the exercise. These events would normally include issuance of orders, AARs, and any other administrative or logistics action necessary to conduct the exercise.
- (3) Prepare the exercise overlays which show the sequence of actions and terrain to be used for each event.
- (4) Determine the estimated time for each event using the overlay and scenario. The total time is determined to ensure that the scenario can be completed in the time allocated for the exercise.

- d. Selection of O/Cs and OPFOR. O/Cs and OPFOR are normally required for every FTX and STX when MILES is used. It is difficult for a battalion to provide these from its own resources. When O/Cs and OPFOR must be provided from within the battalion, unit leaders may have to serve as the O/Cs for their units and the OPFOR may be selected from personnel or units not essential for attainment of the exercise objectives. Ideally, the higher headquarters should provide O/Cs and OPFOR.
- e. Preparation of the Control Plan. Control plans are developed to coordinate the actions of the training units, OPFOR, and O/Cs. The scenario is used and a detailed control plan is prepared. The control plan consist of:
  - (1) Detailed schedules of OPFOR actions.
  - (2) Detailed instructions for the OPFOR.
  - (3) Detailed schedule of activities for units.
- (4) OPORDs and FRAGOs for friendly units. Normally, friendly unit actions are controlled through the issuance of OPORDs and FRAGOs.
- f. Preparation of the Evaluation Plan. All training is evaluated, either internally or externally. The evaluation plan identifies the tasks to be evaluated, by whom, and at what time. The evaluation will consist of:
  - (1) Specific instructions for the O/Cs.
  - (2) A sequential list of T&EOs to be evaluated by each O/C.
  - (3) Detailed time schedules for evaluation and AARs.
- 3-7. <u>Mission Outline</u>. Since unit training is mission oriented, the mission outline shows how task training contributes to the ability of the unit to perform its missions. The mission outline, Figure 3-5, provides the commander with a visual outline of a unit mission in the format that facilitates the planning and management of training.

MILITARY INTELLIGENCE COMPANY
MISSION OUTLINE
PROVIDE INTELLIGENCE SUPPORT

FTX <u>CONDUCT COMPANY OPERATIONS</u> 34-1-E0001

STX STX STX STX

PROVIDE INTELLIGENCE DEPLOY/REDEPLOY PROTECT THE FORCE

34-1-E0009	34-1-E0010	34-1-E0011
Plan Battalion Intelligence and Electronic Warfare Operations 34-1-0400	Plan Battalion Deployment Upon Receipt of a Warning Order 63-1-8073.34-0001	Prepare For Operations Under NBC Conditions 03-3-C201.34-0001
Conduct Intelligence Functions for Deployment 34-1-2032	Provide Redeployment Support 63-1-8067.34-0001	Prepare For a Chemical Attack 03-3-C202.34-0001
Establish an Operational All Source Analysis System 34-4-0601	Prepare Redeployment Movement Plan/Order 63-1-8066.34-0001	Use Passive Air Defense Measures 44-3-C220.34-0001
Prepare the Trojan Spirit for Operation 34-4-1202	Coordinate Reconstitution for Redeployment 63-1-8065.34-0001	Take Active Combined Arms Air Defense Measures Against Hostile Aerial Platforms 44-3-C221.34-0001
Establish the Trojan Spirit Operational Site 34-4-1201	Coordinate Rear Detachment Support 63-1-8063.34-0001	Prepare For a Nuclear Attack 03-3-C206.34-0001

Figure 3-5. Provide Intelligence Support Mission Outline

Provide Intelligence Support to Targeting (DIV) 34-7-2015	Perform Deployment Advance Party Activities 63-1-8061.34-0001	Respond To a Chemical Attack 03-3-C203.34-0001
Displace the Analysis Control Element (ACE) 34-7-2016		Prepare For a Friendly Nuclear Strike 03-3-C205.34-0001
Emplace the Analysis Control Element (ACE) (DIV) 34-7-2017		Cross a Radiologically Contaminated Area 03-3-C208.34-0001

**Employ Security Measures** React to Smoke Operations 34-1-0405 03-3-C209.34-0001 Manage Intelligence and Respond to the Initial Effects of **Electronic Warfare Assets** a Nuclear Attack 34-1-0408 03-3-C223.34-0001 Perform Communications Respond to the Residual Electronics (C-E) Functions Effects of a Nuclear Attack 34-1-0418 03-3-C222.34-0001 Monitor Platoon Operational Cross a Chemically Status Contaminated Area 34-3-0001 03-3-C226.34-0001 **Execute Communications Construct Wire Entanglements Platoon Operations** 05-3-0301.34-0001 34-3-9018 Prepare the All Source Construct a Protective Analysis System (ASAS) for Obstacle Redeployment 05-3-C230.34-0001 34-4-0600 Conduct All Source Analysis Conduct a Chemical Survey System (ASAS) Operations 03-2-C310.34-0001 34-4-0602 Prepare the AN/TSQ-190 (V) Conduct Thorough Trojan Spirit for Deployment **Decontamination Operations** 34-4-1200 03-2-C312.34-0001 Conduct Mobile Integrated **Conduct Operational** Tactical Terminal (MITT) Decontamination Operations Within the Ace 03-3-C224.34-0001 34-4-1700 **Emplace the Mobile Integrated** Conduct Chemical Tactical Terminal (MITT) Reconnaissance Within the Ace 03-3-C225.34-0001 34-4-1701 Displace the Mobile Integrated Camouflage Vehicles and Tactical Terminal (MITT) Equipment 34-4-1702 05-2-C301.34-0001 Establish the Ground Station Disable Critical Module (GSM) Site Equipment/Material 34-5-1800 05-3-0210.34-0001 Conduct Pre-Mission Prepare Crew Served

Preparation [Ground Station Module (GSM)] 34-5-1801

Conduct Mission Activities [Ground Station Module (GSM)] 34-5-1802

Conduct Post-Mission Activities [Ground Station Module (GSM)] 34-5-1803

Prepare the Ground Station Module (GSM) for Redeployment 34-5-1804

Implement Information Security Procedures 34-5-C501

Perform Personnel Security Functions 34-5-C502

Prepare for Electronic Security (ELSEC) Operations 34-5-C503

Prepare for Communications Security (COMSEC) Operations 34-5-C504

Implement Information
Systems Security Procedures
34-5-C505

Conduct Intelligence Preparation of the Battlefield (IPB) (DIV) 34-7-2003 Weapons Fighting Position 05-5-0302.34-0001

Operate/Maintain/Troubleshoot Platform with Applique, Precision Lightweight GPS Receiver (PLGR) and Singars System Improvement Program (SIP) 11-5-0201.34-0001

Operate/Maintain/Troubleshoot Platform with Applique, EPLRS, Precision Lightweight GPS Receiver (PLGR) and Singars System Improvement Program (SIP) 11-5-0202.34-0001 Produce Intelligence Products (DIV) 34-7-2004

Disseminate Combat Information and Intelligence (DIV) 34-7-2005

Develop the Collection Management Plan 34-7-2006

Direct Intelligence Operations (DIV) 34-7-2009

Maintain the Current Enemy Situation (DIV) 34-7-2010

> Supervise Intelligence Operations (DIV) 34-7-2012

Process Specific Information Requirements (SIR) Data (DIV) 34-7-2013

Conduct Command and Control Warfare (C2W) 34-7-2014

Figure 3-5. Provide Intelligence Support Mission Outline (continued)

STX COMMUNICATE 34-1-E0012	STX <u>MOVE</u> 34-1-E0013	STX <u>SUSTAIN/MAINTAIN/</u> <u>RESUPPLY</u> 34-1-E0014
Develop the Battalion Communications Plan 34-1-0002	Occupy Assembly Area 07-3-C228.34-0001	Prepare the Logistics Plan 34-1-0006
Install/Operate/Maintain a Single Channel Ground and Airborne Radio System	Perform a Tactical Road March 07-3-C227.34-0001	Establish the Administration and Logistics Center site 34-1-0423

(SINCGARS) Frequency Hopping (FH) Net 11-3-1102.34-0001		
Establish/Operate a Single- Channel Voice Radio Station 11-3-C302.34-0001	Perform Passage of Lines 07-3-C229.34-0001	Perform Administrative Functions 12-1-C406.34-0001
Install/Operate/Maintain a Single-Channel Voice Radio Net 11-5-0102.34-0001	Move Tactically 07-3-C211.34-0001	Manage and Coordinate Battalion Supply Operations 34-1-0009
	Conduct a Convoy 55-2-C324.34-0001	Supervise Sustainment Operations 34-1-0008
	Conduct Nontactical Road March 63-2-8008.34-0001	Maintain Equipment and Maintenance Status 34-1-0420
	Perform Sea Port of Embarkation Activities for Deployment 63-2-8009.34-0001	Procure and Dispatch All Classes of Supplies 34-1-0421
		Perform Strength Accounting 12-1-C404.34-0001

Figure 3-5. Provide Intelligence Support Mission Outline (continued)

STX COMMAND AND CONTROL 34-1-E0015	Process Replacements 12-1-C405.34-0001
Coordinate and Control Battalion Moves 34-1-0005	Provide Morale, Welfare, and Recreation Support 12-1-C403.34.0001
Establish and Maintain Situational Awareness Within the MI Battalion 34-1-0003	Perform Redeployment Supply Activities 63-2-8016.34-0001
Establish and Maintain MI	Perform Redeployment

Maintenance Activities Situational Awareness 63-2-8017.34-0001 (MI Commander) 34-1-0004 Prepare Personnel for Participate in the Operation **Order Process** Deployment 34-1-0010 (S-1) 12-1-C409.34-0001 Develop the Commander's Perform Risk Management **Estimate Procedures** 71-3-C231.34-0001 34-1-0001 Develop the Battalion OPORD **Treat Casualties** 34-1-0406 08-2-0003.34-0001 Establish the Battalion Transport Casualties 08-2-C316.34-0001 **Tactical Operations Center** 34-1-0407 Prevent Battlefield Stress Conduct Battlefield Stress 12-1-C401.34-0001 Reduction and Prevention Procedures 08-2-R303.34-0001 Perform Field Sanitation Coordinate Family Assistance Support **Functions** 63-1-8057.34-0001 08-2-R315.34-0001 Coordinate Deployment Provide Food Service Support **Training Support** 10-2-C317.34-0001 63-1-8058.34-0001 **Direct Deployment Alert** Perform Unit Graves Activities Registration (GRREG) 63-1-8050.34-0001 Operations 10-2-C318.34-0001 Establish Company Defensive Receive Airdrop Resupply Position 10-2-C319.34-0001 07-2-C314.34-0001 **Defend Unit Position** Provide Company Supply 07-3-C212.34-0001 Support 10-2-C320.34-0001 Establish Unit Defense **Report Casualties** 07-3-C219.34-0001 12-1-C403.34-0001

Maintain Company Strength

12-2-C321.34-0001

Conduct Troop-Leading

Procedures

17-3-0065.34-0001

Supervise MI Battalion IEW Operations During Mission Execution 34-1-9011 Maintain Troop Morale and Combat Capability 12-2-C338.34-0001

Conduct Intelligence Functions for Deployment (DIV) 34-7-2032 Combat Battlefield Stress 12-3-C215.34-0001

Operate the Emergency Operations Center 63-1-8052.34-0001 Maintain Platoon Strength 12-3-C216.34-0001

Supervise Battalion
Deployment/Redeployment
Activities
63-1-8053.34-0001

Conduct the Command Religious Support Program 16-1-C410.34-0001

Update Movement Plan/Order 63-1-8054.34-0001 Rearm/Resupply 17-3-1030.34-0001

Coordinate Soldier Readiness Program Processing Support 63-1-8055.34-0001 Process Captured Documents and Equipment 19-3-3105.34-0001

Provide Deployment
Personnel and Administrative
Services Support
63-1-8056.34-0001

Handle Enemy Prisoners of War 19-3-3106.34-0001

Perform Deployment Intelligence Support Functions 63-1-8059.34-0001 Establish and Maintain Combat Service Support (CSS) Situational Awareness 34-1-0007

Provide Deployment Logistics Support 63-1-8060.34-0001 Conduct Administration and Logistics Center Operations 34-1-0424

Coordinate Onward Movement 63-1-8062.34-0001

Execute Headquarters & Headquarters Operations Company (HHOC) Operations 34-2-9012

Perform Home Station Rear Detachment Activities 63-1-8064.34-0001 Execute Communications
Electronics/Intelligence
Electronic Warfare (CE/IEW)
Maintenance Platoon
Operations

34-3-9019

Perform Redeployment Advance Party Activities 63-1-8068.34-0001

Coordinate Home Station Activities 63-1-8070.34-0001

Direct Integration Activities 63-1-8071.34-0001

Plan Battalion Deployment in a Peacetime Environment 63-1-8072.34-0001

Plan Battalion Redeployment 63-1-8074.34-0001

Perform Deployment Alert Activities 63-2-8001.34-0001

Perform Personnel and Administrative Predeployment Activities 63-2-8002.34-0001

> Perform Predeployment Training Activities 63-2-8003.34-0001

Prepare Vehicles and Equipment for Deployment 63-2-8006.34-0001

Prepare Unit for Nontactical Move 63-2-8007.34-0001 Execute Service Support Platoon Operations 34-3-9020

Repair IEW Equipment in a Unit/DS/GS Maintenance Facility 34-4-0301

Control Intelligence and Electronic Warfare Equipment Repair Process in a Unit/Direct Support/General Support Facility 34-4-0302

Perform Material Technical Inspection (TI) and Evacuation Operation of IEW Equipment 34-4-0303

Repair Intelligence and Electronic Warfare Systems/Equipment at a Forward Deployed Location 34-4-0304

Conduct Intelligence and Electronic Warfare (IEW) Systems Integration Operations 34-4-0305

Perform Quality Assurance on IEW Systems Maintenance Operations 34-4-0306

> Perform Unit Level Maintenance 43-2-C322.34-0001

Manage Unit Maintenance Operations 43-2-C323.34-0001

Conduct Company-Level Maintenance Operations [For Unit without a Maintenance

Element] 43-2-C336.34-0001

Receive External Sling Load Resupply 55-2-C325.34-0001

Perform Predeployment Supply Activities 63-2-8004.34-0001

Perform Predeployment Maintenance Activities 63-2-8005.34-0001

Perform Aerial Port of Embarkation Activities for Deployment 63-2-8010.34-0001

Perform Aerial Port of Debarkation Activities for Deployment 63-2-8011.34-0001

Perform Seaport of Debarkation for Deployment 63-2-8012.34-0001

Prepare Equipment Reception Team for Tactical Road March 63-2-8013.34-0001

Perform Redeployment Personnel and Administrative Actions 63-2-8014.34-0001

Perform Redeployment Training Activities 63-2-8015.34-0001

Prepare Vehicles and Equipment for Redeployment 63-2-8018.34-0001

Perform Sea Port of Embarkation Activities for Redeployment 63-2-8019.34-0001

Perform Aerial Port of Embarkation Activities for Redeployment 63-2-8020.34-0001

Perform Aerial Port of Debarkation Activities for Redeployment 63-2-8021.34-0001

Perform Home Station Activities 63-2-8022.34-0001

Perform Sea Port of Debarkation Activities for Redeployment 63-2-8023.34-0001

Perform Demobilization Station Activities 63-2-8024.34-0001

Conduct Integration Activities 63-2-8025.34-0001

Conduct Staging Activities 63-2-8026.34-0001

Plan Unit Mobilization in a Peacetime Environment 63-2-8027.34-0001

Plan Unit Deployment Activities Upon Receipt of a Warning Order 63-2-8028.34-0001

Plan Unit Redeployment 63-2-8029.34-0001

Maintain Operations Security 71-3-C232.34-0001

Figure 3-5. Provide Intelligence Support Mission Outline (continued)

## **CHAPTER 4**

## **Training Exercise**

4-1. <u>General</u>. Training exercises are used to train and practice the performance of collective tasks. This MTP contains a sample Situational Training Exercise (STX). It is designed to assist in developing, sustaining, and evaluating the unit's mission proficiency. Table 4-1 lists an example STX by title, exercise number, and page number.

TITLE	EXERCISE NUMBER	PAGE
Move	STX 34-3-E0013	4-1

Table 4-1. Situational Training Exercise

- 4-2 <u>Situational Training Exercise</u>. STXs are short, scenario driven, mission-oriented, tactical exercises that train a group of closely related collective tasks. The STX provides the information for training the tasks that make up the critical wartime mission. The STX does the following important functions:
  - a. Provides repetitive training on the missions.
  - b. Allows training to focus on identified weaknesses.
- c. Allows the unit to practice the collective tasks before conducting a higher echelon FTX.
- d. Saves time by providing a majority of the information needed to develop a vehicle for training.

Military Intelligence Platoon STX 34-3-E0013 Move

- 1. Objective. This example STX trains individual, collective, and leader tasks in the unit. It is used for internal and external evaluations.
- 2. Interface. This STX supports the company FTX 34-2-E0001, Conduct Company Operations
- 3. Training.
- a. Guidance. The Trainer should review the individual, collective, and leader tasks performed during the STX. Then determine which tasks may require initial or refresher training.
- (1) Individual training. Individual training should be soldier's manual tasks required to support this STX. The Individual-to-Collective Task Matrix in Chapter 2 should be used as a source for these individual tasks. Training should be hands-on and performance-oriented. During training, leaders assess soldiers' proficiency by evaluating task performance against the soldiers' manual standards, and provide feedback to the soldier. The individual training and evaluation program includes things such as common task tests and commander's evaluations

- (2) Collective training. Collective training should be on the collective tasks required for the STX. Battle/crew drills and STXs are key tools for squad and platoon collective training. As with individual tasks, drills should be trained to standard with feedback provided as required. Collective tasks that could support this STX and mission, as well as other missions, are in the Mission-to-Collective Tasks Matrix in Chapter 2 and the Move outline in Chapter 3.
- (3) Leader training. Leader training should be on the leader tasks required for the exercise as well as the individual tasks. Leader tasks are trained in the same manner as stated in paragraph 3(1) or by one or all of the following methods:
- (a) Classroom discussion on how to plan the exercise and implement unit SOPs. (FM 25-4, Chapter 2)
- (b) Map reconnaissance that assists in terrain analysis and war-gaming. (Use map of the area where the STX will be conducted.)
- (c) Terrain board or sand table exercises that permit simulations or miniatures to be used to gain three-dimensional perspective in war-gaming and/or rehearsing the exercise. (Model the terrain board or sand table to match the terrain where the exercise will be conducted).
- (d) Tactical exercises without troops allow leaders to train on the ground, practicing land navigation movement, reporting, and other leader actions. (FM 25-4, pages 40 through 44).
- (e) Simulations and war-gaming teach leaders as part of a continuing officer and noncommissioned officer development program.
- (f) Training extension courses present information and demonstrate how tasks are performed to standard using audiovisual equipment. (DA Pam 350-100)
- b. Training tips. Tips for training and general instructions on how to prepare and accomplish the STX are:
- (1) Know the requirements for infiltration (FM 7-70, paragraph 3-5), tactical movement (FM 7-70, paragraph 3-2), and consolidation and reorganization (FM 7-70, paragraphs 5-10 and 8-14).
- (2) Conduct a leader's reconnaissance of the training area with squad leaders to ensure that you do not make time consuming mistakes.
  - (3) Review the standards for the T&EOs that support this exercise
- (4) The exercise may be conducted with blank ammunition, without ammunition, or live fire. The use of ammunition is encouraged to add more realism to the exercise.
- (5) The exercise may be conducted with or without Multiple Integrated Laser Engagement Systems (MILES). MILES provides better feedback and should be used if available.

(6) The exercise can be conducted under all environmental conditions, both day and night, with or without NBC. This scenario involves an active NBC environment.

## 4. General Situation.

- a. Contact with the enemy has been reestablished. Initial reports indicate that he is at 65 to 70 percent strength and has not been reinforced. His defensive positions are not well established. He has the capability for indirect fire and CAS. The enemy has used chemicals and will probably do so again. A move is ordered to assist elsewhere. The unit is acting as part of a larger force and has indirect fire available. Figure 4-1 illustrates the graphic scenario of task performance in this exercise.
- b. This exercise begins with the receipt of a company FRAGO and ends after consolidation and reorganization. An After Action Review (AAR) should be held after completing the reorganization. A final AAR should be conducted once all evaluation notes are compiled. If necessary, run portions of the exercise again until you are satisfied with your unit's performance. Table 4-2 provides a recommended sequence of T&EOs and time for each portion of the STX.

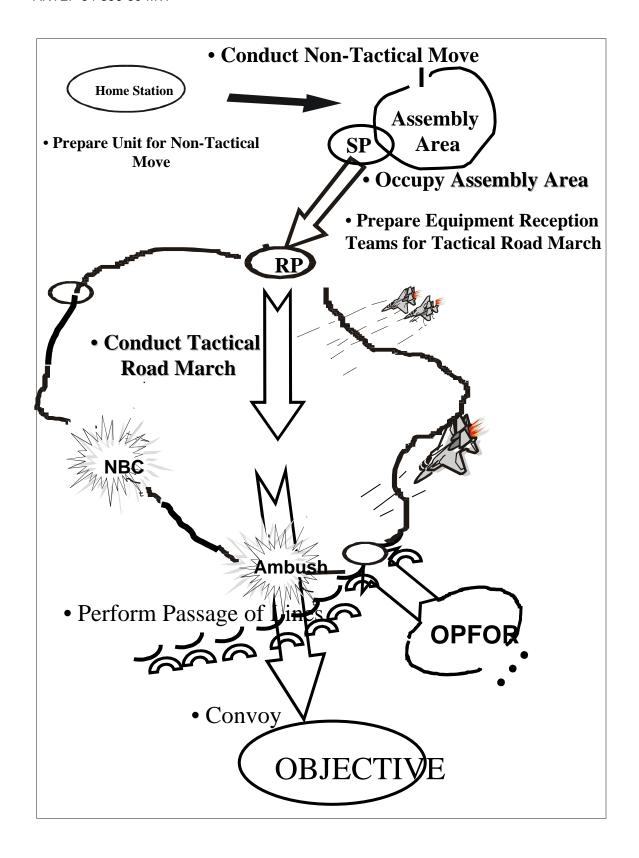


Figure 4-1. General FTX Scenario

SEQUENCE	EVENT	ESTIMATED TIME
1	Administrative Preparations	Pre FTX
2	Perform Risk Management	24 hrs.
3	Receive FRAGO	30 min
4	Conduct Mission Analysis	30 min.
5	Prepare Equipment	1 hr.
6	Occupy Assembly Area	30 min.
7	Issue Movement Order	20 min.
8	Intermediate AAR	30 min.
9	Conduct Non-Tactical Move	1 hr.
10	Intermediate AAR	1 hr.
11	Conduct Tactical Move	1 hr.
*12	React to Ambush	1 hr.
13	Final AAR	2 hrs.

<sup>\*</sup>Indicates these tasks are performed simultaneously with other tasks.

<u>NOTES</u>: Events are trained to standards, not time limitations. The time required to train an event varies based on METT-TC factors and the proficiency of the platoon. Additional time is required if large portions of the exercise are conducted at night, under limited visibility, or under MOPP conditions.

Table 4-2. Sequence of Events and Time for STX

## 5. Instructions for this STX are as follows:

- a. This STX should be initially trained and rehearsed slowly, on open terrain, during good visibility, and with frequent explanations and critiques by leaders. This simple execution, combined with a thorough prebrief and chalk talks, constitutes the "crawl" stage of STX training. The "walk" phase of this STX entails conducting the training at closer to normal rates, on more difficult terrain, and with stops for explanation and critiques only when problems occur (except for planned AARs). The STX is executed under conditions as close to those expected in combat as possible for the "run" phase. The run phase used should be full operational security, camouflage, realistic time frames, distances, challenging terrain, an aggressive OPFOR, NBC environment, and movement distances. This exercise is conducted at full speed after conducting building-block training (individual training, drills) to reach the run level of execution.
- b. The T&EO standards for this exercise are in Chapter 5. These standards must be met to obtain the maximum benefits from the training.

c. This exercise should be conducted on a recurring basis to sustain proficiency. However, since many of the T&EOs in this STX will be trained in other STXs, practice may occur through integration rather than retraining the STX.

## 6. Support Requirements.

- a. Ideally, the OPFOR replicates enemy forces in size and strength to realistically portray threat activities. (See Chapter 6).
- b. At least one evaluator should be assigned to control OPFOR activities. The evaluator evaluates OPFOR actions, ensures realism, stresses safety, and assesses loss and damage.
- c. OPFOR units should look and fight like the potential enemy. This assists soldiers in understanding threat tactics, doctrine, and weapons systems. (See Chapter 6)
- d. Minimum trainers/observer controllers: The company commander or platoon leader, who will be the trainer and primary evaluator, can conduct this exercise. At least one other observer controller is required with the OPFOR. Another platoon being trained or evaluated should be used as the platoon making the main attacks. This platoon will need an additional trainer or observer controller.

#### CHAPTER 5

## **Training and Evaluation Outlines**

- 5-1. <u>Introduction</u>. This chapter contains the training and evaluation outlines for the unit. T&EOs are the foundation of the MTP and the collective training of the units. T&EOs are training objectives (task, conditions, and standards) for the collective tasks which support critical wartime operations. The unit must master designated collective tasks to perform its critical wartime operations. T&EOs may be trained separately, in an STX, in an FTX, or in live-fire exercises. For collective live-fire standards, the trainer needs to refer to the applicable gunnery manual for the appropriate course of fire. Those standards and courses of fire need to be integrated into the training exercise.
- 5-2. <u>Structure</u>. The T&EOs in this chapter are listed in Table 5-1. The Mission-to-Collective Task Matrix in Chapter 2 lists the T&EOs required to train the critical wartime missions according to their specific BOS.
- 5-3. <u>Format</u>. The T&EOs are prepared for every collective task that supports critical wartime operation accomplishment. Each T&EO contains the following items:
  - a. Element. This identifies the unit or unit element(s) that performs the task.
- b. Task. This is a description of the action to be performed by the unit, and provides the task number.
- c. References. These are in parenthesis following the task number. The reference which contains the most information (primary reference) about the task is listed first and underlined. If there is only one reference do not underline the reference.
- d. Iteration. Used to identify how many times the task is performed and evaluated during training. The "M" identifies when the task is performed in MOPP4.
- e. Commander/Leader Assessment. This is used by the unit leadership to assess the proficiency of the unit in performing the task to standard. Assessments are subjective in nature and use all available evaluation data and submit leader input to develop an assessment of the organization's overall capability to accomplish the task. Use the following ratings:
- (1) T Trained. The unit is trained and has demonstrated its proficiency in accomplishing the task to wartime standards.
- (2) P Needs practice. The unit needs to practice the task. Performance has demonstrated that the unit does not achieve standard without some difficulty or has failed to perform some task steps to standard.
- (3) U Untrained. The unit can not demonstrate an ability to achieve wartime proficiency.
- f. Condition. A statement of the situation or environment in which the unit is to do the collective task.
  - g. Task standard.

- (1) The task standard states the performance criteria that a unit must achieve to successfully execute the task. This overall standard should be the focus of training. It should be understood by every soldier.
- (2) The trainer or evaluator determines the unit's training status using performance observation measurements (where applicable) and his judgment. The unit must be evaluated in the context of the METT-T conditions. These conditions should be as similar as possible for all evaluated elements. This will establish a common base line for unit performance.
- h. Task Steps and Performance Measures. This is a listing of actions that is required to complete the task. These actions are stated in terms of observable performance for evaluating training proficiency. The task steps are arranged sequentially along with supporting individual tasks and their reference. Leader tasks within each T&EO are indicated by an asterisk (\*). Under each task step are listed the performance measures that must be accomplished to correctly perform the task step. If the unit fails to correctly perform one of these task steps to standard, it has failed to achieve the overall task standard.
- i. GO/NO-GO column. This column is provided for annotating the platoon's performance of the task steps. Evaluate each performance measure for a task step and place an "X" in the appropriate column. A major portion of the performance measures must be marked a "GO" for the task step to be successfully performed.
- j. Task performance/evaluation summary block. This block provides the trainer a means of recording the total number of task steps and performance measures evaluated and those evaluated as "GO". It also provides the evaluator a means to rate the units demonstrated performance as a "GO" or "NO-GO". It also provides the leader with a historical record for five training iterations.
- k. Supporting Individual Tasks. This is a listing of all supporting individual tasks required to correctly perform the task. Listed are the reference, tasks number, and task title.
- I. OPFOR standards. These standards specify overall OPFOR performance for each collective task. These standards ensure that OPFOR soldiers accomplish meaningful training and force the training unit to perform its task to standard or "lose" to the OPFOR. The OPFOR standards specify <a href="https://www.what.nust.be//>
  what must be accomplished -- not <a href="https://www.how.nust.be//>
  how it must be accomplished.">https://www.how.nust.be//>
  how it must be accomplished. The OPFOR must always attain its task standards, using tactics consistent with the type of enemy they are portraying.
- 5-4. <u>Use</u>. The T&EOs can be used to train or evaluate a single task. Several T&EOs can be used to train or evaluate a group of tasks such as an STX or FTX.

# **Develop Intelligence**

Plan Battalion Intelligence and Electronic Warfare (IEW) Operations (34-1-0400)	5-7
Employ Security Measures (34-1-0405)	5-11
Manage Intelligence and Electronic Warfare Assets (34-1-0408)	5-14
Perform Communications Electronics (C-E) Functions (34-1-0418)	5-17
Maintain Equipment and Maintenance Status (34-1-0420)	5-20
Procure and Dispatch all Classes of Supplies (34-1-0421)	5-24
Implement Information Security Procedures (34-5-C501)	
, ,	

	Perform Personnel Security Functions (34-5-C502)	5-32
	Prepare for Electronic Security (ELSEC) Operations (34-5-C503)	5-34
	Prepare for Communications Security (COMSEC) Operations (34-5-C504)	
	Implement Information Systems Security Procedures (34-5-C505)	
	Monitor Platoon Operational Status (34-3-0001)	5-44
	Execute Communications Platoon Operations (34-3-9018)	5-47
	Prepare the All Source Analysis System (ASAS) for Redeployment (34-4-0600)	5-51
	Establish an Operational All Source Analysis System (ASAS) After a Move (34-4-0601)	
	Conduct All Source Analysis System (ASAS) Operations (34-4-0602)	
	Prepare the AN/TSQ-190 (V) Trojan Spirit for Deployment (34-4-1200)	
	Establish the Operational Site (Trojan Spirit) (34-4-1201)	5-67
	Prepare the AN/TSQ-190 (V) for Operation (Trojan Spirit) (34-4-1202)	5-71
	Conduct Mobile Integrated Tactical Terminal (MITT) Operations Within the ACE (34-4-1700)	
	Emplace the Mobile Integrated Tactical Terminal (MITT) Within the ACE (34-4-1701)	5-77
	Displace the Mobile Integrated Tactical Terminal (MITT) (34-4-1702)	5-81
	Establish the Common Ground Station (CGS) Site (34-5-0050)	5-84
	Conduct Common Ground Station (CGS) Pre-Mission Activities (34-5-0051)	5-89
	Conduct Common Ground Station (CGS) Mission Activities (34-5-0052)	
	Conduct Common Ground Station (CGS) Post-Mission Activities (34-5-0053)	5-95
	Prepare the Common Ground Station (CGS) for Redeployment (34-5-0054)	5-97
	Conduct Intelligence Preparation of the Battlefield (IPB) (DIV) (34-7-2003)	
	Produce Intelligence Products (DIV) (34-7-2004)	
	Disseminate Combat Information and Intelligence (DIV) (34-7-2005)	5-109
	Develop the Collection Management Plan (34-7-2006)	5-112
	Direct Intelligence Operations (DIV) (34-7-2009)	
	Maintain the Current Enemy Situation (DIV) (34-7-2010)	5-119
	Supervise Intelligence Operations (DIV) (34-7-2012)	5-122
	Process Specific Information Requirements (SIR) Data (DIV) (34-7-2013)	5-125
	Conduct Command and Control Warfare (C2W) (34-7-2014)	
	Provide Intelligence Support to Targeting (DIV) (34-7-2015)	5-132
	Displace the Analysis Control Element (ACE) (34-7-2016)	5-135
	Emplace the Analysis Control Element (ACE) (DIV) (34-7-2017)	5-139
Den	oloy/Conduct Maneuver	
БОР	Execute Actions on Contact (17-3-1021.34-0001)	5-142
	Establish the Emergency Operations Center (63-1-8051.34-0001)	
	Conduct Nontactical Road March (63-2-8008.34-0001)	
	Perform Sea Port of Embarkation Activities for Deployment (63-2-8009.34-0001)	
	Perform Predeployment Supply Activities (63-2-8004.34-0001)	
	Perform Predeployment Maintenance Activities (63-2-8005.34-0001)	
	Perform Redeployment Maintenance Activities (63-2-8017.34-0001)	
	Direct Deployment Alert Activities (63-1-8050.34-0001)	
	Operate the Emergency Operations Center (63-1-8052.34-0001)	
	Supervise Battalion Deployment/Redeployment Activities (63-1-8053.34-0001)	
	Update Movement Plan/Order (63-1-8054.34-0001)	
	Coordinate Soldier Readiness Program Processing Support (63-1-8055.34-0001)	5-178
	Provide Deployment Personnel and Administrative Services Support (63-1-8056.34-0001)	5-180
	Coordinate Family Assistance Support (63-1-8057.34-0001)	5-183
	Coordinate Deployment Training Support (63-1-8058.34-0001)	5-185
	Perform Deployment Intelligence Support Functions (63-1-8059.34-0001)	
	Provide Deployment Logistics Support (63-1-8060.34-0001)	
	Perform Deployment Advance Party Activities (63-1-8061.34-0001)	5-195
	Coordinate Onward Movement (63-1-8062.34-0001)	
	Coordinate Rear Detachment Support (63-1-8063.34-0001)	5-203
	Perform Home Station Rear Detachment Activities (63-1-8064.34-0001)	
	Coordinate Reconstitution for Redeployment (63-1-8065.34-0001)	
	, (,	

Prepare Redeployment Movement Plan/Order (63-1-8066.34-0001) Provide Redeployment Support (63-1-8067.34-0001)	
Perform Redeployment Advance Party Activities (63-1-8068.34-0001)	
Coordinate Home Station Activities (63-1-8070.34-0001)	
Direct Integration Activities (63-1-8071.34-0001)	
Plan Battalion Deployment in a Peacetime Environment (63-1-8072.34-0001)	5-227
Plan Battalion Deployment Upon Receipt of a Warning Order (63-1-8073.34-0001)	
Plan Battalion Redeployment (63-1-8074.34-0001)	
Perform Deployment Alert Activities (63-2-8001.34-0001)	
Perform Personnel and Administrative Predeployment Activities (63-2-8002.34-0001)	5-230 5 220
Perform Predeployment Training Activities (63-2-8003.34-0001)	5-242
Prepare Vehicles and Equipment for Deployment (63-2-8006.34-0001)	5-244
Prepare Unit for Nontactical Move (63-2-8007.34-0001)	
Perform Aerial Port of Embarkation Activities for Deployment (63-2-8010.34-0001)	
Perform Aerial Port of Debarkation Activities for Deployment (63-2-8011.34-0001)	
Perform Seaport of Debarkation Activities for Deployment (63-2-8012.34-0001)	
Prepare Equipment Reception Team for Tactical Road March (63-2-8013.34-0001)	
Perform Redeployment Personnel and Administrative Actions (63-2-8014.34-0001)	
Perform Redeployment Training Activities (63-2-8015.34-0001)	5-267
Perform Redeployment Supply Activities (63-2-8016.34-0001)	5-269
Prepare Vehicles and Equipment for Redeployment (63-2-8018.34-0001)	
Perform Sea Port of Embarkation Activities for Redeployment (63-2-8019.34-0001)	
Perform Aerial Port of Embarkation Activities for Redeployment (63-2-8020.34-0001)	5-281
Perform Aerial Port of Debarkation Activities for Redeployment (63-2-8021.34-0001)	
Perform Home Station Activities (63-2-8022.34-0001)	
Perform Sea Port of Debarkation Activities for Redeployment (63-2-8023.34-0001)	
Perform Demobilization Station Activities (63-2-8024.34-0001)	
Conduct Integration Activities (63-2-8025.34-0001)	
Conduct Staging Activities (63-2-8026.34-0001)	
Plan Unit Mobilization in a Peacetime Environment (63-2-8027.34-0001)	
Plan Unit Deployment Activities Upon Receipt of a Warning Order (63-2-8028.34-0001)	
Plan Unit Redeployment (63-2-8029.34-0001)	5-309
Move Tactically (07-3-C211.34-0001)	
Perform a Tactical Road March (07-3-C227.34-0001)	
Occupy Assembly Area (07-3-C228.34-0001)	5-323
Perform Passage of Lines (07-3-C229.34-0001)	5-328
· · · · · · · · · · · · · · · · · · ·	5-520
Protect the Force	
Conduct a Chemical Survey (03-2-C310.34-0001)	5-333
Conduct Thorough Decontamination Operations (03-2-C312.34-0001)	5-337
Prepare for Operations Under Nuclear, Biological, and Chemical Conditions (03-3-C20	1.34-
0001)	
Prepare for a Chemical Attack (03-3-C202.34-0001)	5-347
Respond to a Chemical Attack (03-3-C203.34-0001)	
Prepare for a Friendly Nuclear Strike (03-3-C205.34-0001)	
Prepare for Nuclear Attack (03-3-C206.34-0001)	5-357
Cross a Radiologically Contaminated Area (03-3-C208.34-0001)	
React to Smoke Operations (03-3-C209.34-0001)	
Respond to the Residual Effects of a Nuclear Attack (03-3-C222.34-0001)	
Respond to the Initial Effects of a Nuclear Attack (03-3-C223.34-0001)	
Conduct Operational Decontamination (03-3-C224.34-0001)	
Conduct Chemical Reconnaissance (03-3-C225.34-0001)	
Cross a Chemically Contaminated Area (03-3-C226.34-0001)	
Camouflage Vehicles and Equipment (05-2-C301.34-0001)	
Disable Critical Equipment/Material (05-3-0210.34-0001)	
Construct Wire Entanglements (05-3-0301.34-0001)	5-396

Construct a Protective Obstacle (05-3-C230.34-0001)	
Prepare Crew Served Weapons Fighting Positions (05-5-0302.34-0001)	5-404
Operate/Maintain/Troubleshoot Platform with Applique, Precision Lightweight GPS Received	
(PLGR) and SINCGARS System Improvement Program (SIP) (11-5-0201.34-0001)	5-408
Operate/Maintain/Troubleshoot Platform with Applique, EPLRS, Precision Lightweight (GPS	<b>()</b>
Receiver (PLGR, and SINCGARS System Improvement Program (SIP) (11-5-0202.34-	
0001)	5-412
Process Captured Documents and Equipment (19-3-3105.34-0001)	5-416
Handle Enemy Prisoners of War (19-3-3106.34-0001)	
Use Passive Air Defense Measures (44-3-C220.34-0001)	5-421
Take Active Combined Arms Air Defense Measures Against Hostile Aerial Platforms (44-3-	-
C221.34-0001)	5-425
Establish Company Defensive Position (07-2-C314.34-0001)	
Defend Unit Position (07-3-C212.34-0001)	
Establish Unit Defense (07-3-C219.34-0001)	5-442
Perform CSS and Sustainment	
Conduct Assembly Area Activities (17-2-2000.34-0001)	
Treat Casualties (08-2-0003.34-0001)	
Transport Casualties (08-2-C316.34-0001)	
Conduct Battlefield Stress Reduction and Prevention Procedures (08-2-R303.34-0001)	
Perform Field Sanitation Functions (08-2-R315.34-0001)	
Provide Food Service Support (10-2-C317.34-0001)	
Perform Unit Graves Registration (GRREG) Operations (10-2-C318.34-0001)	
Receive Airdrop Resupply (10-2-C319.34-0001)	
Provide Company Supply Support (10-2-C320.34-0001)	5-483
Prevent Battlefield Stress (12-1-C401.34-0001)	
Provide Morale, Welfare, and Recreation (MWR) Support (12-1-C402.34-0001)	
Report Casualties (12-1-C403.34-0001)	
Perform Strength Accounting (12-1-C404.34-0001)	
Process Replacements (12-1-C405.34-0001)	
Perform Administrative Functions (12-1-C406.34-0001)	
Prepare Personnel for Deployment (12-1-C409.34-0001)	
Maintain Company Strength (12-2-C321.34-0001)	
Maintain Troop Morale and Combat Capability (12-2-C338.34-0001)	
Combat Battlefield Stress (12-3-C215.34-0001)	
Maintain Platoon Strength (12-3-C216.34-0001)	
Conduct the Command Religious Support Program (16-1-C410.34-0001)	5-518
Rearm/Resupply (17-3-1030.34-0001)	
Prepare the Logistic Plan (34-1-0006)	
Establish and Maintain Combat Service Support (CSS) Situational Awareness (34-1-0007)	
Supervise Sustainment Operations (34-1-0008)	
Manage and Coordinate Battalion Supply Operations (34-1-0009)	
Establish the Administration and Logistics Center Site (34-1-0423)	
Conduct Administration and Logistics Center Operations (34-1-0424)	5-545
Execute Headquarters & Headquarters Operations Company (HHOC) Operations (34-2-	
9012)	
Execute Communications Electronics/Intelligence Electronic Warfare (CE/IEW) Maintenance Platoon Operations (34-3-9019)	
Execute Service Support Platoon Operations (34-3-9020)	
Repair IEW Equipment in a Unit/DS/GS Maintenance Facility (34-4-0301)	5-008
Control Intelligence and Electronic Warfare Equipment Repair Process in a Unit/Direct	
Support/General Support Facility (34-4-0302)	E E66
Perform Material Technical Inspection (TI) and Evacuation Operations of IEW Equipment	3-300
(34-4-0303)(34-4-0303)	5-560
Repair Intelligence and Electronic Warfare Systems/Equipment at a Forward-Deployed	

Location (34-4-0304)	5-572
Conduct Intelligence and Electronic Warfare (IEW) Systems Integration Operations (34-4-	
0305)	
Perform Quality Assurance on IEW Systems Maintenance Operations (34-4-0306)	5-579
Perform Unit Level Maintenance (43-2-C322.34-0001)	5-582
Manage Unit Maintenance Operations (43-2-C323.34-0001)	5-587
Receive External Sling Load Resupply (55-2-C325.34-0001)	
Perform Risk Management Procedures (71-3-C231.34-0001)	
Exercise Command and Control	
Establish and Operate a Single Channel Voice Radio Net with Single Channel Ground and	
Airborne Radio System (SINCGARS) System Implementation Program (SIP) (11-2-	
C302.34-0001)	5-597
Install/Operate/Maintain a Single Channel Ground and Airborne Radio System (SINCGARS)	
Frequency Hopping (FH) Net (11-3-1102.34-0001)	
Establish and Operate a Single Channel Voice Radio Net (11-3-C302.34-0001)	
Install/Operate/Maintain a Single Channel Voice Radio Station (FM) (11-5-0102.34-0001)	5-608
Operate the Company Command Post (17-2-3808.34-0002)	
Conduct Troop-Leading Procedures (17-3-0065.34-0001)	
Develop the Commander's Estimate (34-1-0001)	
Develop the Battalion Communications Plan (34-1-0002)	5-628
Establish and Maintain Situational Awareness within the MI Battalion (34-1-0003)	
Establish and Maintain MI Situational Awarenesss (MI Commander) (34-1-0004)	
Coordinate and Control Battalion Moves (34-1-0005)	
Participate in the Operation Order Process (S-1) (34-1-0010)	
Develop the Battalion OPORD (34-1-0406)	5-644
Establish the Battalion Tactical Operations Center (34-1-0407)	
Conduct Intelligence Functions for Deployment (34-1-2032)	
Supervise MI Battalion IEW Operations During Mission Execution (34-1-9011)	
Conduct Intelligence Functions for Deployment (DIV) (34-7-2032)	
Conduct a Convoy (55-2-C324.34-0001)	
Maintain Operations Security (71-3-C232.34-0001)	5-672

Figure 5-1. List of T&EO's

**ELEMENTS: COMMAND SECTION** 

S1 SECTION S2 SECTION S3 SECTION S4 SECTION CE OPS SECTION C-E OPS SECTION

TASK: Plan Battalion Intelligence and Electronic Warfare (IEW) Operations (34-1-0400)

(<u>FM 100-5</u>) (FM 34-10) (FM 34-25)

ITERATION: 1 2 3 4 5 M (Circle)

COMMANDER/LEADER ASSESSMENT: T P U (Circle)

**CONDITIONS:** The battalion is conducting intelligence, reconnaissance, and surveillance (ISR) operations and receives a division OPORD or FRAGO. Some iterations of this task should be performed in MOPP4.

**TASK STANDARDS:** The battalion staff planned, coordinated, supervised, and communicated to ensure accomplishment of the mission.

TASK STEPS AND PERFORMANCE MEASURES	GO	NO-GO
<ol> <li>Staff receives division mission.         <ul> <li>Commander is notified of mission.</li> <li>All primary staff are notified of receipt of mission.</li> <li>Operations and training officer (S3) and XO, working with the staff, prepare a time schedule that gives subordinates two-thirds of available time. Time available for battalion command and staff begins with receipt of order and ends when OPORD or FRAGO is issued to subordinate units.</li> <li>Staff is provided information on mission.</li> <li>Staff conducts mission analysis.</li> </ul> </li> </ol>		
<ul> <li>2. Staff receives commander's planning guidance consisting of: <ul> <li>a. Restated battalion mission.</li> <li>b. Division or higher commander's intent.</li> <li>c. Time schedule for the decision-making process.</li> <li>d. Requirement to begin movement of units before issuance of order.</li> <li>e. Assumptions.</li> </ul> </li> </ul>		
<ul> <li>* 3. Commander issues warning order by secure means to all subordinate elements within 30 minutes of planning guidance.</li> <li>a. Restates mission.</li> <li>b. Specifies time for initial unit movement.</li> <li>c. Specifies time and place for issuance of OPORD.</li> <li>d. Lists addressees.</li> <li>e. Requests acknowledgment.</li> </ul>		
<ul> <li>4. Staff prepares estimates.</li> <li>a. All primary staff members complete their staff estimates IAW time schedule in commander's planning guidance.</li> <li>b. Commander, intelligence officer (S2), or S3 conduct reconnaissance (time permitting, photographic and map).</li> </ul>		
5. Staff presents recommendation to commander.		

TASK STEPS AND PERFORMANCE MEASURES	GO	NO-GO
<ul><li>a. Recommends courses of action.</li><li>b. Presents primary reason for selection of the chosen course of action.</li></ul>		
<ul> <li>c. Presents major constraints in the execution of any proposed course of action.</li> </ul>		
d. S3 or XO provide commander with overall staff recommendation.		
6. Staff receives commander's decision and concept.		
Receives commander's decision or course of action.		
b. Receives battalion commander's intent.		
<ul> <li>Receives commander's concept for employment, allocation, maintenance, constraints, and priorities.</li> </ul>		
<ul> <li>d. Receives commander's priorities for development of contingency plans.</li> <li>e. Receives time and place of issuance of OPORD.</li> </ul>		
·		
7. Staff members prepare the plan or order.		
<ul> <li>a. Prepare plans or orders and annexes applicable to their areas of responsibility.</li> </ul>		
<ul> <li>b. Work together in the preparation process.</li> </ul>		
<ul> <li>c. Formally write plans or orders in note or template style.</li> </ul>		
d. Ensure the OPORD follows the five paragraph OPORD format and consists		
of, at a minimum, an overlay, task organization, mission statement, and		
concept of operation.		
e. Receive commander's approval of the OPLAN or OPORD.		
8. Staff issues the order.		
<ul> <li>a. Issues order at time and place described in warning order.</li> </ul>		
<ul> <li>b. Gives OPORD to subordinate elements (listed in task organization).</li> </ul>		
c. Disseminates OPORD by secure means.		
d. Disseminates copy of order to higher headquarters and units supported by		
deployed intelligence and electronic warfare assets.		
e. Ensures battalion mission is clear and concise and the order clearly		
specifies the intent of the battalion commander.		
<ul> <li>f. Ensures subordinate commanders clearly understand order.</li> </ul>		1

TASK PERFORMANCE / EVALUATION SUMMARY BLOCK							
ITERATION	1	2	3	4	5	M	TOTAL
TOTAL TASK STEPS EVALUATED							
TOTAL TASK STEPS "GO"							
TRAINING STATUS "GO"/"NO-GO"							

<sup>&</sup>quot;\*" indicates a leader task step.

Task Number	Task Title	References
01-3303.03-0013	Prepare Battalion Combat Orders	STP 21-II-MQS
		STP 21-I-MQS
01-9001.19-0002	Take Charge of a Company, Staff Section, or Equivalent Sized Organization	STP 21-II-MQS
		STP 21-I-MQS
01-9007.01-0130	Write to Persuade a Decision Maker to Choose a Course of Action	STP 21-II-MQS
		STP 21-I-MQS

Task Number	Task Title	References
01-9007.01-0250	Brief to Inform, Persuade, or Direct	STP 21-II-MQS
		STP 21-I-MQS
03-9001.10-0004	Apply the Ethical Decision-Making Process as a Commander or Staff Officer	STP 21-II-MQS
		STP 21-I-MQS
03-9001.12-0003	Communicate Effectively as a Commander or Staff Officer	STP 21-II-MQS
		STP 21-I-MQS
03-9001.13-0001	Solve Problems Using the Military Problem Solving Process	STP 21-II-MQS
	•	STP 21-I-MQS
04-9007.01-0220	Write to Inform or Direct	STP 21-II-MQS
		STP 21-I-MQS
850-001-2000(SL2)	Employ Accident Prevention Measures and Risk Mgt Process	STP 21-24-SMCT
850-001-3001(SL3)	Control Mission Safety Hazard	STP 21-24-SMCT
850-001-4001(SL4)	Integrate Risk Mgt Into Platoon	STP 21-24-SMCT

## SUPPORTING COLLECTIVE TASKS: NONE

## **OPFOR TASKS AND STANDARDS**

**TASK:** Disrupt Enemy Movement and Operations Using Tactical Nuclear Weapons (34-OPFOR-1002)

**CONDITION:** Orders have been received to use tactical nuclear weapons in the enemy's rear. Key locations have been identified.

**STANDARD:** Tactical nuclear missiles were delivered on target. Movement of equipment and supplies was disrupted or delayed to forward areas. Enemy equipment and supplies were destroyed. A high rate of nuclear casualties was inflicted among enemy troops.

TASK: Conduct Air Attacks (34-OPFOR-1006)

**CONDITION:** OPFOR elements in the rear area have forwarded the coordinates of enemy facilities/elements. OPFOR aircraft have been dispatched to attack enemy installations or convoys.

**STANDARD:** Support sites, command and control facilities, and/or convoys were located. Attack runs on designated targets were conducted. Enemy equipment, supplies, and vehicles were destroyed and enemy personnel were killed.

**TASK:** Disrupt Enemy Movement and Operations Using Persistent and Non-Persistent Chemical Weapons (34-OPFOR-1001)

**CONDITION:** Conventional artillery weapons or aircraft are available to deliver chemical weapons. Routes and key bases in the rear area have been selected.

**STANDARD:** Chemical agents were delivered into targeted areas. The movement of enemy supplies and equipment to forward areas was delayed by disrupting command and control systems. Enemy movement was successfully channeled into predesignated ambush areas. Enemy supplies and equipment were contaminated. A high rate of casualties were inflicted on enemy forces.

**ELEMENT: S2 SECTION** 

TASK: Employ Security Measures (34-1-0405)

(<u>AR 380-5</u>) (FM 34-10) (FM 34-8)

(FM 34-80)

**ITERATION:** 1 2 3 4 5 M (Circle)

COMMANDER/LEADER ASSESSMENT: T P U (Circle)

**CONDITIONS:** Classified reports and information from higher, lower, and adjacent units and elements have been received. The S2 has control of the reports and information. An emergency evacuation and destruction plan has been prepared. Security procedures for the handling and dissemination of classified materials are included in the standing operating procedures. Some iterations of this task should be performed in MOPP4.

**TASK STANDARDS:** Classified intelligence information was protected and access was denied to the threat.

TASK STEPS AND PERFORMANCE MEASURES	GO	NO-GO
<ul> <li>* 1. Coordinate the personnel security clearance program.</li> <li>a. Coordinate with the S1 and S3 to determine the degree of security clearance required for each duty position in the headquarters and subordinate units.</li> <li>b. Supervise the submission of appropriate forms, documents, and requests for security clearances.</li> <li>c. Maintain a roster of unit personnel which indicates their security clearance level. Distribute copies to headquarters and subordinate units, as required.</li> <li>d. Initiate and review security suspension and revocation.</li> </ul>		
<ul> <li>2. Administer the information security program.</li> <li>a. Ensure the classification of documents is monitored.</li> <li>b. Ensure access, dissemination, and accountability procedures for classified documents are established for the headquarters. Ensure these procedures are monitored in subordinate units.</li> <li>c. Supervise and monitor the storage and safekeeping of classified information in the headquarters and subordinate units.</li> <li>d. Submit reports of loss or compromise of classified information.</li> <li>e. Ensure the transfer and transmission of classified information in the headquarters and subordinate units is supervised and monitored.</li> <li>f. Establish classified information destruction and disposal procedures for the headquarters and supervise and monitor these procedures in subordinate units.</li> </ul>		
<ul> <li>3. Administer the sensitive compartmented intelligence security program.</li> <li>Note: For battalion S2s who are not holding sensitive compartmented intelligence material, subtasks 3a. through 3d. still apply for administering the battalion's physical security plan.</li> <li>a. Prepare, along with the headquarters commandant, a physical security plan for inside the battalion tactical operations center.</li> <li>b. Establish a program to control access to facilities.</li> <li>c. Advise the headquarter's commander on the threat to ensure an adequate security force is provided to the tactical operations center.</li> <li>d. Supervise security procedures for communications-electronic facilities.</li> <li>e. Supervise the tactical sensitive compartmented information facility.</li> </ul>		

TASK STEPS AND PERFORMANCE MEASURES	GO	NO-GO
f. Ensure battalion sensitive compartmented intelligence management, handling, production, and dissemination are consistent with national-level regulations and local procedures established by the division or corps special security officer.		

TASK PERFORMANCE / EVALUATION SUMMARY BLOCK							
ITERATION	1	2	3	4	5	М	TOTAL
TOTAL TASK STEPS EVALUATED							
TOTAL TASK STEPS "GO"							
TRAINING STATUS "GO"/"NO-GO"							

<sup>&</sup>quot;\*" indicates a leader task step.

Task Number	Task Title	References
301-371-1052(SL1)	PROTECT CLASSIFIED INFORMATION	STP 21-1-SMCT
	AND MATERIAL	
805C-PAD-3591(SL3	Protect Classified Information and Materials	STP 21-24-SMCT
805C-PAD-3594(SL3	Store Classified Information and Materials	STP 21-24-SMCT
850-001-2000(SL2)	Employ Accident Prevention Measures and	STP 21-24-SMCT
	Risk Mgt Process	
850-001-3001(SL3)	Control Mission Safety Hazard	STP 21-24-SMCT
850-001-4001(SL4)	Integrate Risk Mgt Into Platoon	STP 21-24-SMCT

## SUPPORTING COLLECTIVE TASKS: NONE

## **OPFOR TASKS AND STANDARDS**

TASK: Disrupt Enemy Movement and Operations Using Tactical Nuclear Weapons (34-OPFOR-1002)

**CONDITION:** Orders have been received to use tactical nuclear weapons in the enemy's rear. Key locations have been identified.

**STANDARD:** Tactical nuclear missiles were delivered on target. Movement of equipment and supplies was disrupted or delayed to forward areas. Enemy equipment and supplies were destroyed. A high rate of nuclear casualties was inflicted among enemy troops.

**TASK:** Disrupt Enemy Movement and Operations Using Persistent and Non-Persistent Chemical Weapons (34-OPFOR-1001)

**CONDITION:** Conventional artillery weapons or aircraft are available to deliver chemical weapons. Routes and key bases in the rear area have been selected.

**STANDARD:** Chemical agents were delivered into targeted areas. The movement of enemy supplies and equipment to forward areas was delayed by disrupting command and control systems. Enemy movement was successfully channeled into predesignated ambush areas. Enemy supplies and equipment were contaminated. A high rate of casualties were inflicted on enemy forces.

**TASK:** Conduct Hasty Ambush (34-OPFOR-1003)

**CONDITION:** OPFOR element is moving in a concealed area when an enemy element is reported moving along an adjacent route.

**STANDARD:** The ambush site was prepared before the arrival of enemy element. The enemy force was surprised and casualties were inflicted within the designated kill zone. Delayed enemy march element from reaching its specified destination. Withdrew, on order, within two minutes of ambush initiation. Reported results of mission to headquarters.

TASK: Maintain Contact (34-OPFOR-1011)

**CONDITION:** OPFOR element is tactically engaged with enemy base defense forces. Enemy forces are withdrawing under pressure.

**STANDARD:** The enemy forces were engaged decisively. As the enemy withdrew, the unit or force advanced maintaining contact.

TASK: Attack (34-OPFOR-1010)

**CONDITION:** Enemy rear area support base has been located. PIR's and other intelligence requirements have been obtained by OPFOR patrols. Element has automatic and anti-armor weapons, and light mortars. Element is approximately the size of two platoons.

**STANDARD:** An attack plan was developed. An attack was initiated using a scheme of maneuver that exploited enemy flanks, gaps, and weaknesses. Covered and concealed routes were used to approach enemy areas. Employed indirect fire to support attack. Penetrated enemy defenses. Destroyed equipment and supplies, inflicted casualties, isolated the support base, and blocked reinforcements. The enemy unit was forced to displace.

TASK: Conduct Raid (34-OPFOR-1009)

**CONDITION:** OPFOR element has occupied an objective rally point and has orders to conduct a raid on a rear area base.

**STANDARD:** Enemy forces were surprised. Assaulted enemy support base and accomplished assigned tasks. Specified equipment and supplies were destroyed. Decisive engagement was avoided. All personnel were withdrawn from the area within the prescribed time. The collected intelligence data satisfied the Priority Intelligence Requirements.

**ELEMENT: S3 SECTION** 

**TASK:** Manage Intelligence and Electronic Warfare Assets (34-1-0408)

(<u>FM 101-5</u>) (FM 34-25)

**ITERATION:** 1 2 3 4 5 M (Circle)

COMMANDER/LEADER ASSESSMENT: T P U (Circle)

**CONDITIONS:** The military intelligence battalion has deployed to an area of operations. The OPORD has been prepared and disseminated. Some iterations of this task should be performed in MOPP4.

**TASK STANDARDS:** The military intelligence battalion set up a tactical operations center from which they managed the deployed assets of the battalion in response to mission tasking received from higher headquarters. The S3 planned, coordinated, supervised, and communicated to make sure the mission was accomplished.

TASK STEPS AND PERFORMANCE MEASURES	GO	NO-GO
<ol> <li>Maintain continuous coordination with higher headquarters.         <ul> <li>Keep abreast of the current battlefield situation.</li> <li>Review missions received from higher headquarters.</li> <li>Develop tasking from missions received from higher headquarters.</li> <li>Establish priorities for tasking received.</li> <li>Disseminate taskings in accordance with TACSOP and ANNEX B in response to Division OPORD.</li> <li>Report mission accomplishment to higher headquarters.</li> </ul> </li> </ol>		
<ul> <li>* 2. Task organize battalion assets to best accomplish the mission.</li> <li>a. Consider mission, enemy, terrain, troops-time and civilian considerations.</li> <li>b. Consider the battalion and supported unit commander's intent.</li> <li>c. Advise the commander on attached, OPCON, TACON, or DS/GS support relationships best suited to accomplish the mission.</li> <li>d. Recommend priorities for allocating time, personnel, supplies, and equipment.</li> <li>e. Assign operating areas to subordinate units.</li> <li>f. Apply operations security measures and direct efforts to monitor their effectiveness.</li> </ul>		
<ul> <li>3. Maintain signals intelligence and electronic warfare asset status using resource status reports in accordance with the proper US Signals Intelligence Directives.</li> <li>a. Receive status reports from subordinate units.</li> <li>b. Evaluate status reports.</li> <li>c. Coordinate with appropriate staff element to correct reported equipment or personnel deficiencies.</li> <li>d. Maintain status report board.</li> <li>e. Report consolidated status to higher headquarters.</li> </ul>		
<ul> <li>4. Translate IMINT missions into tasking (aerial exploitation battalion only).</li> <li>a. Determine asset availability from daily status reports.</li> <li>b. Ensure previously scheduled missions do not conflict.</li> <li>c. Determine asset capability.</li> <li>d. Translate tasking message to aerial surveillance company imagery analysis section.</li> <li>e. Coordinate with air support operations center for air space.</li> </ul>		

TASK STEPS AND PERFORMANCE MEASURES	GO	NO-GO
<ul> <li>5. Establish and maintain frequency modulated secure communications with aerial surveillance company assets.</li> <li>a. Receive voice-collected intercept spot reports (tip-off target activity).</li> <li>b. Monitor mission status.</li> <li>c. Monitor tasking as necessary.</li> </ul>		

TASK PERFORMANCE / EVALUATION SUMMARY BLOCK							
ITERATION	1	2	3	4	5	M	TOTAL
TOTAL TASK STEPS EVALUATED							
TOTAL TASK STEPS "GO"							
TRAINING STATUS "GO"/"NO-GO"							

<sup>&</sup>quot;\*" indicates a leader task step.

Task Number	Task Title	References
01-3303.03-0013	Prepare Battalion Combat Orders	STP 21-II-MQS
		STP 21-I-MQS
01-9001.19-0002	Take Charge of a Company, Staff Section, or Equivalent Sized Organization	STP 21-II-MQS
		STP 21-I-MQS
01-9007.01-0130	Write to Persuade a Decision Maker to Choose a Course of Action	STP 21-II-MQS
		STP 21-I-MQS
01-9007.01-0250	Brief to Inform, Persuade, or Direct	STP 21-II-MQS
		STP 21-I-MQS
01-9017.02-0002	Conduct a Battle Analysis	STP 21-II-MQS
		STP 21-I-MQS
03-9001.12-0003	Communicate Effectively as a Commander or Staff Officer	STP 21-II-MQS
		STP 21-I-MQS
03-9001.13-0001	Solve Problems Using the Military Problem Solving Process	STP 21-II-MQS
		STP 21-I-MQS
03-9003.02-0001	Manage Accident Risk in Unit Operations	STP 21-II-MQS
		STP 21-I-MQS
04-9007.01-0220	Write to Inform or Direct	STP 21-II-MQS
		STP 21-I-MQS
071-332-5000(SL3)	Prepare an Operation Overlay	STP 21-24-SMCT
071-332-5021(SL3)	Prepare a Situation Map	STP 21-24-SMCT
113-637-2001(SL1)	Communicate via a Tactical Radio	STP 21-1-SMCT
301-371-1000(SL1)	REPORT INTELLIGENCE INFORMATION	STP 21-1-SMCT
301-371-1050(SL1)	IMPLEMENT OPERATIONS SECURITY (OPSEC) MEASURES	STP 21-1-SMCT
301-371-1052(SL1)	PROTECT CLASSIFIED INFORMATION AND MATERIAL	STP 21-1-SMCT
301-371-1150(SL3)	IDENTIFY INTELLIGENCE AND ELECTRONIC WARFARE (IEW) ASSETS	STP 21-24-SMCT
850-001-2000(SL2)	Employ Accident Prevention Measures and Risk Mgt Process	STP 21-24-SMCT

Task Number	Task Title	References
850-001-3001(SL3)	Control Mission Safety Hazard	STP 21-24-SMCT
850-001-4001(SL4)	Integrate Risk Mgt Into Platoon	STP 21-24-SMCT

#### SUPPORTING COLLECTIVE TASKS: NONE

## **OPFOR TASKS AND STANDARDS**

**TASK:** Disrupt Enemy Movement and Operations Using Tactical Nuclear Weapons (34-OPFOR-1002)

**CONDITION:** Orders have been received to use tactical nuclear weapons in the enemy's rear. Key locations have been identified.

**STANDARD:** Tactical nuclear missiles were delivered on target. Movement of equipment and supplies was disrupted or delayed to forward areas. Enemy equipment and supplies were destroyed. A high rate of nuclear casualties was inflicted among enemy troops.

**TASK:** Conduct Air Attacks (34-OPFOR-1006)

**CONDITION:** OPFOR elements in the rear area have forwarded the coordinates of enemy facilities/elements. OPFOR aircraft have been dispatched to attack enemy installations or convoys.

**STANDARD:** Support sites, command and control facilities, and/or convoys were located. Attack runs on designated targets were conducted. Enemy equipment, supplies, and vehicles were destroyed and enemy personnel were killed.

**TASK:** Disrupt Enemy Movement and Operations Using Persistent and Non-Persistent Chemical Weapons (34-OPFOR-1001)

**CONDITION:** Conventional artillery weapons or aircraft are available to deliver chemical weapons. Routes and key bases in the rear area have been selected.

**STANDARD:** Chemical agents were delivered into targeted areas. The movement of enemy supplies and equipment to forward areas was delayed by disrupting command and control systems. Enemy movement was successfully channeled into predesignated ambush areas. Enemy supplies and equipment were contaminated. A high rate of casualties were inflicted on enemy forces.

TASK: Conduct Electronic Warfare (34-OPFOR-1012)

**CONDITION:** OPFOR employs collection and direction finding assets (ground and air), to monitor and locate enemy forces.

**STANDARD:** The positions of enemy command, intelligence, and logistics units were located. The locations of the positions were forwarded to OPFOR headquarters. Jamming signals were used against enemy radio receivers. Enemy radio nets were monitored and all information of intelligence value was reported to OPFOR HQ.

**ELEMENTS:** CE OPS SECTION

**C-E OPS SECTION** 

TASK: Perform Communications Electronics (C-E) Functions (34-1-0418)

(FM 101-5) (FM 34-10)

**ITERATION:** 1 2 3 4 5 M (Circle)

COMMANDER/LEADER ASSESSMENT: T P U (Circle)

**CONDITIONS:** The unit has received a mission and is preparing to deploy or has deployed. The section is operational and has all of its required plans, standing operating procedures, forms, manuals, and equipment. Some iterations of this task should be performed in MOPP4.

**TASK STANDARDS:** The staff responsibilities for communications electronics were coordinated.

TASK STEPS AND PERFORMANCE MEASURES	GO	NO-GO
<ul> <li>* 1. Develop the unit's communications plan.</li> <li>a. Coordinate with unit S2 and S3 for mission, enemy, terrain, troops-time and civilian information.</li> <li>b. Publish the communications electronics annex to unit's OPLAN and OPORD.</li> </ul>		
<ul> <li>c. Supervise execution of the communications plan.</li> <li>2. Manage unit's communications and information flow.</li> <li>a. Set message and communications priorities.</li> <li>b. Maintain communications equipment status reports.</li> <li>c. Supervise communications maintenance effort.</li> </ul>		
<ul> <li>d. Supervise planning for and use of electronic counter countermeasures (electronic protection).</li> <li>e. Exercise staff supervision over communications and communication security assets.</li> </ul>		
<ul> <li>f. Coordinate with other signal units and elements of higher, lower, and adjacent units to facilitate effective communications.</li> </ul>		

TASK PERFORMANCE / EVALUATION SUMMARY BLOCK							
ITERATION	1	2	3	4	5	М	TOTAL
TOTAL TASK STEPS EVALUATED							
TOTAL TASK STEPS "GO"							
TRAINING STATUS "GO"/"NO-GO"							

<sup>&</sup>quot;\*" indicates a leader task step.

## SUPPORTING INDIVIDUAL TASKS

Task Number	Task Title	References
01-3303.03-0013	Prepare Battalion Combat Orders	STP 21-II-MQS
	·	STP 21-I-MQS
01-9001.19-0002	Take Charge of a Company, Staff Section, or Equivalent Sized Organization	STP 21-II-MQS
	·	STP 21-I-MQS

Task Number	Task Title	References
01-9007.01-0130	Write to Persuade a Decision Maker to Choose a Course of Action	STP 21-II-MQS
		STP 21-I-MQS
01-9007.01-0250	Brief to Inform, Persuade, or Direct	STP 21-II-MQS
		STP 21-I-MQS
03-9001.10-0004	Apply the Ethical Decision-Making Process as a Commander or Staff Officer	STP 21-II-MQS
		STP 21-I-MQS
03-9001.12-0003	Communicate Effectively as a Commander or Staff Officer	STP 21-II-MQS
		STP 21-I-MQS
03-9001.13-0001	Solve Problems Using the Military Problem Solving Process	STP 21-II-MQS
	•	STP 21-I-MQS
03-9003.02-0001	Manage Accident Risk in Unit Operations	STP 21-II-MQS
		STP 21-I-MQS
04-9007.01-0220	Write to Inform or Direct	STP 21-II-MQS
		STP 21-I-MQS
113-637-2001(SL1)	Communicate via a Tactical Radio	STP 21-1-SMCT
850-001-2000(SL2)	Employ Accident Prevention Measures and Risk Mgt Process	STP 21-24-SMCT
850-001-3001(SL3)	Control Mission Safety Hazard	STP 21-24-SMCT
850-001-4001(SL4)	Integrate Risk Mgt Into Platoon	STP 21-24-SMCT

## SUPPORTING COLLECTIVE TASKS: NONE

## **OPFOR TASKS AND STANDARDS**

TASK: Disrupt Enemy Movement and Operations Using Tactical Nuclear Weapons (34-OPFOR-1002)

**CONDITION:** Orders have been received to use tactical nuclear weapons in the enemy's rear. Key locations have been identified.

**STANDARD:** Tactical nuclear missiles were delivered on target. Movement of equipment and supplies was disrupted or delayed to forward areas. Enemy equipment and supplies were destroyed. A high rate of nuclear casualties was inflicted among enemy troops.

**TASK:** Disrupt Enemy Movement and Operations Using Persistent and Non-Persistent Chemical Weapons (34-OPFOR-1001)

**CONDITION:** Conventional artillery weapons or aircraft are available to deliver chemical weapons. Routes and key bases in the rear area have been selected.

**STANDARD:** Chemical agents were delivered into targeted areas. The movement of enemy supplies and equipment to forward areas was delayed by disrupting command and control systems. Enemy movement was successfully channeled into predesignated ambush areas. Enemy supplies and equipment were contaminated. A high rate of casualties were inflicted on enemy forces.

**TASK:** Conduct Hasty Ambush (34-OPFOR-1003)

**CONDITION:** OPFOR element is moving in a concealed area when an enemy element is reported moving along an adjacent route.

**STANDARD:** The ambush site was prepared before the arrival of enemy element. The enemy force was surprised and casualties were inflicted within the designated kill zone. Delayed enemy march element from reaching its specified destination. Withdrew, on order, within two minutes of ambush initiation. Reported results of mission to headquarters.

**ELEMENTS: SVC SPT PLT HQ** 

S4 SECTION

CE/IEW MAINT PLT HQ

**TASK:** Maintain Equipment and Maintenance Status (34-1-0420)

(<u>FM 34-10</u>) (FM 100-10) (FM 101-5)

(FM 34-25)

ITERATION: 1 2 3 4 5 M (Circle)

COMMANDER/LEADER ASSESSMENT: T P U (Circle)

**CONDITIONS:** The battalion is engaged in combat operations and has received a mission from higher headquarters. Some iterations of this task should be performed in MOPP4.

**TASK STANDARDS:** Equipment and maintenance status was maintained. Maintenance schedule priorities and specific maintenance requirements were established and subordinate elements were provided timely maintenance support.

TASK STEPS AND PERFORMANCE MEASURES	GO	NO-GO
<ol> <li>Provide current equipment and maintenance status.</li> <li>a. Receive equipment status reports from supported elements.</li> <li>b. Consolidate information and provide input to the S3.</li> <li>c. Inform the logistics officer (G4) about status of equipment.</li> </ol>		
<ol> <li>In conjunction with the battalion maintenance officer and communications and electronics technician, recommend maintenance schedule priorities and special maintenance requirements.         <ul> <li>a. Receive input from the S3 and supported elements.</li> <li>b. Provide mobile contact teams.</li> <li>c. Employ operational readiness floats.</li> </ul> </li> </ol>		
<ul><li>3. Establish and maintain the battalion property book.</li><li>a. Coordinate with the G4, division property book office, usually found in the division support command.</li><li>b. Update as required.</li></ul>		
<ol> <li>Establish and maintain DA Form 2062 (Hand Receipt/Annex Number).</li> <li>a. Issue hand receipts to battalion elements as required.</li> <li>b. Update hand receipts as required.</li> </ol>		
<ul><li>5. Establish and maintain a document register.</li><li>a. Include reportable items.</li><li>b. Include non reportable items.</li><li>c. Update as required.</li></ul>		
<ul><li>6. Establish and maintain DA Forms 2765 (Request for Issue or Turn-In) and 2765-1 (Request for Issue or Turn-In).</li><li>a. Coordinate with battalion elements.</li><li>b. Update as required.</li></ul>		
<ul><li>7. Establish and maintain DA Form 2402 (Exchange Tag).</li><li>a. Coordinate with battalion elements.</li><li>b. Update, as required.</li></ul>		
8. Establish and maintain a suspense and due-in log and file.		

TASK STEPS AND PERFORMANCE MEASURES	GO	NO-GO
<ul><li>a. Coordinate with battalion elements.</li><li>b. Update as required.</li></ul>		
9. Maintain shortage annexes. a. Coordinate with battalion elements. b. Update as required.		
<ul> <li>10. Assist supply and maintenance elements in preparing and maintaining supply and maintenance records.</li> <li>a. Coordinate with supply and maintenance elements.</li> <li>b. Update records as required.</li> <li>NOTE: Additionally, S4's are normally responsible for unit budgeting.</li> </ul>		

TASK PERFORMANCE / EVALUATION SUMMARY BLOCK							
ITERATION	1	2	3	4	5	М	TOTAL
TOTAL TASK STEPS EVALUATED							
TOTAL TASK STEPS "GO"							
TRAINING STATUS "GO"/"NO-GO"							

<sup>&</sup>quot;\*" indicates a leader task step.

Task Number	Task Title	References
01-4965.90-0001	Supervise Unit Maintenance Operations	STP 21-II-MQS
		STP 21-I-MQS
01-9001.19-0002	Take Charge of a Company, Staff Section, or Equivalent Sized Organization	STP 21-II-MQS
		STP 21-I-MQS
03-4995.90-0010	Direct Vehicle and Equipment Recovery Operations	STP 21-II-MQS
		STP 21-I-MQS
03-5101.00-0281	Direct the Preparation and Maintenance of Unit Supply Records	STP 21-II-MQS
		STP 21-I-MQS
03-5101.00-0284	Inspect Unit Supply Records	STP 21-II-MQS
		STP 21-I-MQS
03-9001.10-0004	Apply the Ethical Decision-Making Process as a Commander or Staff Officer	STP 21-II-MQS
		STP 21-I-MQS
03-9001.12-0003	Communicate Effectively as a Commander or Staff Officer	STP 21-II-MQS
		STP 21-I-MQS
03-9001.13-0001	Solve Problems Using the Military Problem Solving Process	STP 21-II-MQS
		STP 21-I-MQS
03-9003.03-0001	Supervise the Management of Accident Risk in Unit Operations	STP 21-II-MQS
	·	STP 21-I-MQS
091-CLT-3009(SL4)	Supervise Maintenance Operations	STP 21-24-SMCT
101-92Y-0001(SL4)	Supervise Supply Activities	STP 21-24-SMCT
151-357-0002(SL4)	Coordinate Combat Service Support (CSS) Operations	STP 21-24-SMCT

Task Number	Task Title	References
850-001-2000(SL2)	Employ Accident Prevention Measures and	STP 21-24-SMCT
	Risk Mgt Process	
850-001-3001(SL3)	Control Mission Safety Hazard	STP 21-24-SMCT
850-001-4001(SL4)	Integrate Risk Mgt Into Platoon	STP 21-24-SMCT

### SUPPORTING COLLECTIVE TASKS: NONE

## **OPFOR TASKS AND STANDARDS**

**TASK:** Disrupt Enemy Movement and Operations Using Tactical Nuclear Weapons (34-OPFOR-1002)

**CONDITION:** Orders have been received to use tactical nuclear weapons in the enemy's rear. Key locations have been identified.

**STANDARD:** Tactical nuclear missiles were delivered on target. Movement of equipment and supplies was disrupted or delayed to forward areas. Enemy equipment and supplies were destroyed. A high rate of nuclear casualties was inflicted among enemy troops.

TASK: Conduct Air Attacks (34-OPFOR-1006)

**CONDITION:** OPFOR elements in the rear area have forwarded the coordinates of enemy facilities/elements. OPFOR aircraft have been dispatched to attack enemy installations or convoys.

**STANDARD:** Support sites, command and control facilities, and/or convoys were located. Attack runs on designated targets were conducted. Enemy equipment, supplies, and vehicles were destroyed and enemy personnel were killed.

**TASK:** Disrupt Enemy Movement and Operations Using Persistent and Non-Persistent Chemical Weapons (34-OPFOR-1001)

**CONDITION:** Conventional artillery weapons or aircraft are available to deliver chemical weapons. Routes and key bases in the rear area have been selected.

**STANDARD:** Chemical agents were delivered into targeted areas. The movement of enemy supplies and equipment to forward areas was delayed by disrupting command and control systems. Enemy movement was successfully channeled into predesignated ambush areas. Enemy supplies and equipment were contaminated. A high rate of casualties were inflicted on enemy forces.

TASK: Conduct Hasty Ambush (34-OPFOR-1003)

**CONDITION:** OPFOR element is moving in a concealed area when an enemy element is reported moving along an adjacent route.

**STANDARD:** The ambush site was prepared before the arrival of enemy element. The enemy force was surprised and casualties were inflicted within the designated kill zone. Delayed enemy march element from reaching its specified destination. Withdrew, on order, within two minutes of ambush initiation. Reported results of mission to headquarters.

TASK: Conduct Raid (34-OPFOR-1009)

**CONDITION:** OPFOR element has occupied an objective rally point and has orders to conduct a raid on a rear area base.

**STANDARD:** Enemy forces were surprised. Assaulted enemy support base and accomplished assigned tasks. Specified equipment and supplies were destroyed. Decisive engagement was avoided. All personnel were withdrawn from the area within the prescribed time. The collected intelligence data satisfied the Priority Intelligence Requirements.

**ELEMENT: S4 SECTION** 

**TASK:** Procure and Dispatch all Classes of Supplies (34-1-0421)

(<u>FM 34-10</u>) (FM 100-10) (FM 101-5)

(FM 34-25)

ITERATION: 1 2 3 4 5 M (Circle)

COMMANDER/LEADER ASSESSMENT: T P U (Circle)

**CONDITIONS:** The battalion is engaged in combat operations and has received a mission from higher headquarters. Some iterations of this task should be performed in MOPP4.

**TASK STANDARDS:** Supplies; Petroleum, Oil, and Lubricants (POL); and ammunition were procured and dispatched in a timely manner.

TASK STEPS AND PERFORMANCE MEASURES	GO	NO-GO
<ol> <li>Procure maps for assigned sections</li> <li>a. Receive map requests.</li> <li>b. Verify map sheet numbers with unit requirements.</li> <li>c. Pick up requested maps.</li> <li>d. Deliver maps to the requesting section.</li> </ol>		
<ul> <li>2. Record supply requests in document register and forward to division for items not on hand.</li> <li>a. Monitor outstanding requests for items not on hand.</li> <li>b. Receive requested items and make appropriate distribution.</li> </ul>		
Check and verify supplies against the filled request.     a. Note errors on receipt document and notify division materiel management center.     b. Follow up on items not received.		
<ul> <li>* 4. Determine transportation needed to deliver supplies to supported elements.</li> <li>a. Identify type and number of vehicles required.</li> <li>b. Request vehicle augmentation when required.</li> </ul>		
<ul> <li>* 5. Maintain a timely delivery schedule to minimize contamination or spoilage.</li> <li>a. Coordinate with supported elements on time and location of deliveries.</li> <li>b. Consolidate resupply activities to minimize supply runs.</li> <li>c. Adjust delivery schedule as required.</li> </ul>		
<ul> <li>* 6. Develop fuel forecast in conjunction with battalion maintenance officer and XO.</li> <li>a. Consolidate input from supported elements.</li> <li>b. Submit recommendations to the S3.</li> <li>c. Forward approved fuel forecast to higher headquarters.</li> <li>d. Disseminate approved fuel forecasts to supported elements.</li> </ul>		
<ol> <li>Receive and process requests for POL and ammunition.         <ul> <li>a. Review ammunition requests on DA Form 581 (Request for Issue and Turn-In of Ammunition).</li> <li>b. Forward ammunition requests to the division ammunition office.</li> <li>c. Review requests for POL products on DA Form 2765.</li> <li>d. Forward POL requests to division POL office.</li> </ul> </li> <li>8. Review and update administration files.</li> </ol>		

TASK STEPS AND PERFORMANCE MEASURES	GO	NO-GO
<ul> <li>a. Maintain DA Form 3328-1 (Serial/Registration Number Record) for each type and grade of bulk POL authorized.</li> </ul>		
b. Record daily issue of POL.		
c. Maintain copies of filed requests for ammunition on DA Form 581.		
Supervise storage and distribution of POL and ammunition.		
<ul> <li>a. Ensure POL storage areas are a minimum of 450 feet apart.</li> </ul>		
b. Ensure locations of battalion elements are known.		
<ul> <li>c. Request information on current situation (threat and friendly).</li> </ul>		
<ul> <li>d. Notify supported elements of operating times for refueling points and ammunition supply and transfer points.</li> </ul>		
<ul> <li>e. Notify supported elements of locations of refueling points and ammunition supply and transfer.</li> </ul>		
f. Account for all ammunition received.		
10. Supervise delivery of POL and ammunition products.		
a. Ensure timely delivery.		
<ul> <li>b. Ensure all requested products are disseminated.</li> </ul>		

TASK PERFOR	MANCE	/ EVALU	ATION SU	JMMARY	BLOCK		
ITERATION	1	2	3	4	5	M	TOTAL
TOTAL TASK STEPS EVALUATED							
TOTAL TASK STEPS "GO"							
TRAINING STATUS "GO"/"NO-GO"							

<sup>&</sup>quot;\*" indicates a leader task step.

Task Number	Task Title	References
01-9001.19-0002	Take Charge of a Company, Staff Section, or Equivalent Sized Organization	STP 21-II-MQS
	•	STP 21-I-MQS
01-9007.01-0250	Brief to Inform, Persuade, or Direct	STP 21-II-MQS
		STP 21-I-MQS
03-5101.00-0281	Direct the Preparation and Maintenance of Unit Supply Records	STP 21-II-MQS
		STP 21-I-MQS
03-5101.00-0284	Inspect Unit Supply Records	STP 21-II-MQS
		STP 21-I-MQS
03-9001.12-0003	Communicate Effectively as a Commander or Staff Officer	STP 21-II-MQS
		STP 21-I-MQS
03-9001.13-0001	Solve Problems Using the Military Problem Solving Process	STP 21-II-MQS
	-	STP 21-I-MQS
03-9003.02-0001	Manage Accident Risk in Unit Operations	STP 21-II-MQS
		STP 21-I-MQS
04-9007.01-0220	Write to Inform or Direct	STP 21-II-MQS
		STP 21-I-MQS
101-92Y-0001(SL4)	Supervise Supply Activities	STP 21-24-SMCT
101-92Y-0002(SL3)	Plan Tactical Re-Supply Operations	STP 21-24-SMCT

Task Number	Task Title	References
101-92Y-0003(SL2)	Enforce Compliance with Supply Discipline Procedures	STP 21-24-SMCT
101-92Y-0004(SL2)	Enforce Property Accountability Policies	STP 21-24-SMCT
101-92Y-0005(SL2)	Enforce Compliance with Property Accountability Policies	STP 21-24-SMCT
151-357-0002(SL4)	Coordinate Combat Service Support (CSS) Operations	STP 21-24-SMCT
850-001-2000(SL2)	Employ Accident Prevention Measures and Risk Mgt Process	STP 21-24-SMCT
850-001-3001(SL3) 850-001-4001(SL4)	Control Mission Safety Hazard Integrate Risk Mgt Into Platoon	STP 21-24-SMCT STP 21-24-SMCT

### SUPPORTING COLLECTIVE TASKS: NONE

#### **OPFOR TASKS AND STANDARDS**

TASK: Disrupt Enemy Movement and Operations Using Tactical Nuclear Weapons (34-OPFOR-1002)

**CONDITION:** Orders have been received to use tactical nuclear weapons in the enemy's rear. Key locations have been identified.

**STANDARD:** Tactical nuclear missiles were delivered on target. Movement of equipment and supplies was disrupted or delayed to forward areas. Enemy equipment and supplies were destroyed. A high rate of nuclear casualties was inflicted among enemy troops.

TASK: Conduct Air Attacks (34-OPFOR-1006)

**CONDITION:** OPFOR elements in the rear area have forwarded the coordinates of enemy facilities/elements. OPFOR aircraft have been dispatched to attack enemy installations or convoys.

**STANDARD:** Support sites, command and control facilities, and/or convoys were located. Attack runs on designated targets were conducted. Enemy equipment, supplies, and vehicles were destroyed and enemy personnel were killed.

**TASK:** Disrupt Enemy Movement and Operations Using Persistent and Non-Persistent Chemical Weapons (34-OPFOR-1001)

**CONDITION:** Conventional artillery weapons or aircraft are available to deliver chemical weapons. Routes and key bases in the rear area have been selected.

**STANDARD:** Chemical agents were delivered into targeted areas. The movement of enemy supplies and equipment to forward areas was delayed by disrupting command and control systems. Enemy movement was successfully channeled into predesignated ambush areas. Enemy supplies and equipment were contaminated. A high rate of casualties were inflicted on enemy forces.

**TASK:** Maintain Contact (34-OPFOR-1011)

**CONDITION:** OPFOR element is tactically engaged with enemy base defense forces. Enemy forces are withdrawing under pressure.

**STANDARD:** The enemy forces were engaged decisively. As the enemy withdrew, the unit or force advanced maintaining contact.

TASK: Attack (34-OPFOR-1010)

**CONDITION:** Enemy rear area support base has been located. PIR's and other intelligence requirements have been obtained by OPFOR patrols. Element has automatic and anti-armor weapons, and light mortars. Element is approximately the size of two platoons.

**STANDARD:** An attack plan was developed. An attack was initiated using a scheme of maneuver that exploited enemy flanks, gaps, and weaknesses. Covered and concealed routes were used to approach enemy areas. Employed indirect fire to support attack. Penetrated enemy defenses. Destroyed equipment and supplies, inflicted casualties, isolated the support base, and blocked reinforcements. The enemy unit was forced to displace.

**TASK:** Conduct Electronic Warfare (34-OPFOR-1012)

**CONDITION:** OPFOR employs collection and direction finding assets (ground and air), to monitor and locate enemy forces.

**STANDARD:** The positions of enemy command, intelligence, and logistics units were located. The locations of the positions were forwarded to OPFOR headquarters. Jamming signals were used against enemy radio receivers. Enemy radio nets were monitored and all information of intelligence value was reported to OPFOR HQ.

TASK: Conduct Raid (34-OPFOR-1009)

**CONDITION:** OPFOR element has occupied an objective rally point and has orders to conduct a raid on a rear area base.

**STANDARD:** Enemy forces were surprised. Assaulted enemy support base and accomplished assigned tasks. Specified equipment and supplies were destroyed. Decisive engagement was avoided. All personnel were withdrawn from the area within the prescribed time. The collected intelligence data satisfied the Priority Intelligence Requirements.

**ELEMENT: S2 SECTION** 

**TASK:** Implement Information Security Procedures (34-5-C501)

(AR 380-5) (AR 380-10) (AR 380-15) (AR 380-15) (AR 380-19)

(AR 380-67)

ITERATION: 1 2 3 4 5 M (Circle)

COMMANDER/LEADER ASSESSMENT: T P U (Circle)

**CONDITIONS:** A security manager, who is knowledgeable about the army security program, has been appointed. The security manager will have direct and ready access to the commander on security matters. Some iterations of this task should be performed in MOPP4.

**TASK STANDARDS:** Classified information was protected 100 percent of the time and access was denied to the threat.

TASK STEPS AND PERFORMANCE MEASURES	GO	NO-GO
<ol> <li>Implement an effective security program that includes initial, refresher, termination, and special briefings.         <ul> <li>Ensure all personnel authorized access receive security training.</li> <li>Provide an initial security briefing.</li> <li>Require personnel to sign a classified nondisclosure agreement prior to granting access to classified information.</li> <li>Advise personnel of the adverse effects from unauthorized disclosure and their personal, moral, and legal responsibilities for protecting classified information.</li> <li>Indoctrinate personnel in the principles, criteria, and procedures for the protection, classification, downgrading, declassification, marking, control, accountability, storage, destruction, and transmission of classified information.</li> </ul> </li> <li>Advise personnel to refrain from discussing classified information at home, in uncleared public facilities, or on the telephone.</li> <li>Advise personnel of the penalties for engaging in espionage activities.</li> <li>Inform personnel of the proper methods and channels for reporting matters of security interest.</li> <li>Provide security termination briefings to all cleared personnel upon termination of employment, administrative withdrawal of security clearance, or contemplated absence from duty or employment for 60 days or more.</li> <li>Give special briefings to those personnel authorized to hand carry or escort classified material, before being granted access to special access programs, sensitive compartmented access, NATO documents, or other special categories of information.</li> <li>NOTE: As an integral part of the security program, the security manager. 1) Ensures current security classification guides are on hand. 2) Conducts security inspections.</li> <li>Ensures destruction equipment and security containers meet standards. 4)</li> <li>Exercises the emergency destruction plan periodically.</li> </ol>		
<ol> <li>Ensure all cleared personnel are aware of proper security procedures.</li> <li>a. Prevent unauthorized persons from gaining access to classified material.</li> <li>b. Ensure appropriate cover sheets are placed on classified information removed from storage (SF 703, SF 704, or SF 705).</li> </ol>		

TASK STEPS AND PERFORMANCE MEASURES	GO	NO-GO
c. Apply necessary markings to classified material at the time of classification to include overall page markings, portion markings, classification authority shown on the "Classified By" line, downgrading, and declassification markings.		
d. Ensure all classified material is protected when removed from storage.  NOTE: Ensure one of the following methods is used when uncleared personnel enter the work area. 1) Place all classified material face down. 2) Cover classified material.  3) Place classified material in a general service administration approved or equivalent security container. Also, ensure uncleared visitors do not hear classified discussions.		
<ul> <li>3. Use the proper security procedures when departing work station temporarily.</li> <li>a. Give the classified material to a properly cleared individual who has a need-to-know.</li> <li>b. Secure the classified material in an approved security container.</li> </ul>		
4. Safeguard classified information when transmitting or transporting to prevent compromise and unauthorized access.  a. Double wrap classified material in opaque envelopes or similar wrapping.  b. Ensure classified material is not displayed in public places while transporting.		
<ul> <li>c. Prevent the storage of classified material in any detachable storage compartment, such as automobile trailers or luggage racks.</li> <li>d. Maintain constant observation of the classified package during transportation.</li> </ul>		
<ul> <li>e. Transmit classified material only by authorized couriers or other approved means.</li> </ul>		
f. Obtain a receipt (DA Form 3964 or other applicable form) for all TOP SECRET and SECRET material transmitted to government agencies and for all classified material transmitted to contractors.		
<ol> <li>Use the following procedures when presenting a classified briefing.</li> <li>a. Ensure the briefing area has been cleared to the highest level of material to be discussed.</li> </ol>		
<ul> <li>b. Check the attendance roster to ensure all personnel are cleared and have a need-to-know.</li> </ul>		
<ul> <li>c. Establish a sign in roster at the main entrance to the briefing area and control access at all other entrances.</li> </ul>		
d. Ensure all training aids are marked with security classification according to their content.		
<ul> <li>e. Inform the audience at the beginning of the security briefing, the classification of the briefing and the policy concerning note taking.</li> <li>f. Repeat the security classification at the end of the briefing.</li> </ul>		
<ul> <li>6. Secure all classified material in proper storage containers.</li> <li>a. Place all classified material to include typewriter ribbons, computer disks, notes, and similar materials in an approved general service administration security container.</li> <li>b. Lock the security container.</li> </ul>		
<ul> <li>c. Write date, time, and initials in the appropriate block of SF 702.</li> <li>d. Have a second person check the container to make sure it is locked and initial the SF 702.</li> <li>e. Turn the OPEN/CLOSED sign located on the front of the security container to the CLOSED or LOCKED position.</li> </ul>		
<ol> <li>Safeguard classified information when discovering a security container open and unattended.</li> </ol>		

TASK STEPS AND PERFORMANCE MEASURES	GO	NO-GO
a. Keep the container under guard or surveillance.		
b. Notify one of the persons listed on the SF 700 affixed to the container.		
Ensure unattended classified material is safeguarded.		
a. Take custody of the classified material.		
b. Protect the material to prevent unauthorized access.		
c. Notify the security manager.	ļ	
Properly destroy classified material when required.		
<ul> <li>a. Ensure proper destruction equipment meets standards.</li> </ul>		
<ul> <li>Ensure properly cleared individuals witness and sign the destruction</li> </ul>		
certificate for all TOP SECRET and NATO SECRET material.		
c. Ensure all other classified material is properly destroyed by at least one		
properly cleared individual (destruction certificates are not required) and		
sensitive unclassified material is destroyed to preclude reconstruction or		
recognition.		

TASK PERFORMANCE / EVALUATION SUMMARY BLOCK							
ITERATION	1	2	3	4	5	M	TOTAL
TOTAL TASK STEPS EVALUATED							
TOTAL TASK STEPS "GO"							
TRAINING STATUS "GO"/"NO-GO"							

<sup>&</sup>quot;\*" indicates a leader task step.

Task Number	Task Title	References
191-376-4114(SL1)	Control Entry to and Exit From a Restricted Area	STP 21-1-SMCT
301-371-1050(SL1)	IMPLEMENT OPERATIONS SECURITY (OPSEC) MEASURES	STP 21-1-SMCT
301-371-1052(SL1)	PROTECT CLASSIFIED INFORMATION AND MATERIAL	STP 21-1-SMCT
805C-PAD-3591(SL3 805C-PAD-3594(SL3	Protect Classified Information and Materials Store Classified Information and Materials	STP 21-24-SMCT STP 21-24-SMCT

## SUPPORTING COLLECTIVE TASKS: NONE

## **OPFOR TASKS AND STANDARDS**

**TASK:** Disrupt Enemy Movement and Operations Using Tactical Nuclear Weapons (34-OPFOR-1002)

**CONDITION:** Orders have been received to use tactical nuclear weapons in the enemy's rear. Key locations have been identified.

**STANDARD:** Tactical nuclear missiles were delivered on target. Movement of equipment and supplies was disrupted or delayed to forward areas. Enemy equipment and supplies were destroyed. A high rate of nuclear casualties was inflicted among enemy troops.

**TASK:** Disrupt Enemy Movement and Operations Using Persistent and Non-Persistent Chemical Weapons (34-OPFOR-1001)

**CONDITION:** Conventional artillery weapons or aircraft are available to deliver chemical weapons. Routes and key bases in the rear area have been selected.

**STANDARD:** Chemical agents were delivered into targeted areas. The movement of enemy supplies and equipment to forward areas was delayed by disrupting command and control systems. Enemy movement was successfully channeled into predesignated ambush areas. Enemy supplies and equipment were contaminated. A high rate of casualties were inflicted on enemy forces.

**ELEMENT: S2 SECTION** 

TASK: Perform Personnel Security Functions (34-5-C502)

(AR 380-67)

ITERATION: 1 2 3 4 5 M (Circle)

COMMANDER/LEADER ASSESSMENT: T P U (Circle)

**CONDITIONS:** Element is preparing for deployment to perform its war time missions. The commander ensures all soldiers are cleared and identifies personnel requiring access to the element. Some iterations of this task should be performed in MOPP4.

**TASK STANDARDS:** The element identified, requested, prepared, and updated all personnel security functions in preparation for combat. Maintained a current status 100 percent of the time.

TASK STEPS AND PERFORMANCE MEASURES	GO	NO-GO
Conduct the necessary predeployment personnel security functions.		
a. Identify duty position's clearances.		
b. Identify soldiers' access requirements.		
c. Process personnel based on duty clearance requirements, including the		
investigative or clearance level and the reinvestigation requirements.		
d. Prepare unit clearance and access rosters.		
e. Update unit clearance and access rosters.		
f. Ensure clearances do not conflict with disqualifying criteria list.		
* 2. Conduct the necessary personnel security functions.		
a. Validate clearances and access rosters.		
b. Familiarize unit members with mobilization and wartime waiver policies.		
c. Confirm clearance and access level of replacements and add to clearance		
and access rosters.		

TASK PERFOR	MANCE	/ EVALU	ATION SU	JMMARY	BLOCK		
ITERATION	1	2	3	4	5	M	TOTAL
TOTAL TASK STEPS EVALUATED							
TOTAL TASK STEPS "GO"							
TRAINING STATUS "GO"/"NO-GO"							

<sup>&</sup>quot;\*" indicates a leader task step.

## SUPPORTING INDIVIDUAL TASKS

Task Number	Task Title	References
191-376-4114(SL1)	Control Entry to and Exit From a Restricted Area	STP 21-1-SMCT
301-371-1050(SL1)	IMPLEMENT OPERATIONS SECURITY	STP 21-1-SMCT
301-371-1052(SL1)	(OPSEC) MEASURES PROTECT CLASSIFIED INFORMATION	STP 21-1-SMCT
805C-PAD-3591(SL3	AND MATERIAL Protect Classified Information and Materials	STP 21-24-SMCT

## SUPPORTING COLLECTIVE TASKS: NONE

## **OPFOR TASKS AND STANDARDS**

TASK: Conduct Raid (34-OPFOR-1009)

**CONDITION:** OPFOR element has occupied an objective rally point and has orders to conduct a raid on a rear area base.

**STANDARD:** Enemy forces were surprised. Assaulted enemy support base and accomplished assigned tasks. Specified equipment and supplies were destroyed. Decisive engagement was avoided. All personnel were withdrawn from the area within the prescribed time. The collected intelligence data satisfied the Priority Intelligence Requirements.

**ELEMENT: S2 SECTION** 

TASK: Prepare for Electronic Security (ELSEC) Operations (34-5-C503)

(FM 34-64) (AR 380-19)

ITERATION: 1 2 3 4 5 M (Circle)

COMMANDER/LEADER ASSESSMENT: T P U (Circle)

**CONDITIONS:** Higher headquarters informs the battalion the opposing force is conducting electronic intelligence and electronic warfare operations. Units have been issued speech security equipment, signal operating instructions, low-level codes, ciphers and authentication systems, and standing operating procedures with noncommunication emitter operating instructions. Some iterations of this task should be performed in MOPP4.

**TASK STANDARDS:** The battalion employed ELSEC during 100 percent of system operating time taking measures to limit intelligence disclosures and continue the mission.

TASK STEPS AND PERFORMANCE MEASURES	GO	NO-GO
<ul> <li>* 1. Adhere to Electronic Security (ELSEC) responsibilities. <ul> <li>a. Formulate ELSEC plans and programs.</li> </ul> </li> <li>NOTE: The command must ensure ELSEC instructions are documented in. 1)</li> <li>Operations plans. 2) Operations orders. 3) Local regulations. 4) Local instructions.</li> <li>5) Training programs. 6) Standing operating procedures. <ul> <li>b. Establish setting and maintenance procedures for noncommunication emitters.</li> <li>c. Ensure subordinate command and staff awareness of the foreign electronic intelligence threat and its potential adverse effect on operations.</li> <li>d. Ensure adequate ELSEC supervision by supervisors.</li> <li>e. Ensure continuous evaluation of unit ELSEC posture by supporting (counter-signals intelligence element.</li> <li>f. Integrate ELSEC into unit training and training exercises.</li> <li>g. Designate staff responsibility for ELSEC.</li> <li>h. Ensure concurrence with department of army policy guidance by proving a draft copy of ELSEC plans, directives, and training material to supporting counter-signals intelligence unit for review.</li> </ul> </li> </ul>		
<ul> <li>* 2. Conduct ELSEC planning.</li> <li>a. Consider the foreign signals intelligence collection/electronic warfare threat.</li> <li>b. Provide information to counter the foreign signals intelligence collection/electronic warfare threat force through use of noncommunications emitters.</li> <li>c. Consider available signals intelligence techniques.</li> <li>d. Evaluate probability of emitter destruction versus duration of operations.</li> <li>e. Consider impact on friendly operations through loss of emitter and collocated weapons and personnel.</li> </ul>		
<ul> <li>3. Employ ELSEC in mission operations.</li> <li>a. Include ELSEC documentation in the mission statement.</li> <li>b. Ensure noncommunications emitter operators are familiar with the foreign signals intelligence collection/electronic warfare threat.</li> <li>c. Allow for equipment sharing.</li> <li>d. Consider essential elements of friendly information.</li> <li>e. Include ELSEC measures in deception planning.</li> </ul>		

TASK STEPS AND PERFORMANCE MEASURES	GO	NO-GO
<ul><li>f. Ensure emissions are oriented away from known or suspected foreign signals intelligence collection/electronic warfare sites.</li><li>g. Ensure ELSEC measures are not excessively detrimental to the mission.</li></ul>		
<ul> <li>4. Implement proper ELSEC setting operations.</li> <li>a. Allow for adequate side and rear lobe absorption.</li> <li>b. Consider proper target background.</li> <li>c. Provide for camouflage, cover, and concealment.</li> <li>d. Ensure alternate sites are available providing the same considerations as the primary site.</li> <li>e. Arrange frequent relocation of emitters to avoid detection.</li> </ul>		
<ul> <li>5. Adhere to ELSEC principles.</li> <li>a. Ensure emitters power down when not performing a mission.</li> <li>b. Ensure periods of operation are minimized consistent with mission.</li> <li>c. Ensure frequencies are changed randomly.</li> <li>d. Ensure operators refrain from scanning beyond assigned sector.</li> <li>e. Ensure scan rates are varied.</li> <li>f. Ensure operating schedules are random and varied.</li> <li>g. Ensure power is limited to what is required for mission.</li> <li>h. Place transmitter in standby mode when not performing a mission.</li> <li>i. Place transmitter in standby when changing azimuths or sectors of scan.</li> </ul>		
<ul> <li>6. Conduct ELSEC during maintenance and testing.</li> <li>a. Power down emitter during mechanical checks.</li> <li>b. Use dummy antenna for field testing.</li> <li>c. Orient antenna toward friendly area during electrical checks.</li> <li>d. Place transmitting antenna on standby mode during background checks.</li> </ul>		
<ul> <li>7. Implement proper ELSEC parameter variations and protection requirements.</li> <li>a. Ensure separate wartime reserve mode frequencies are contained in the Signal Operating Instructions (SOI).</li> <li>b. Ensure operating frequencies are selected from the SOI.</li> <li>c. Ensure pulse repetition frequency is selected from the SOI.</li> <li>d. Power down emitters when parameters are changed.</li> <li>e. Frequencies are selected from the SOI.</li> <li>f. Change pulse repetition frequency at the same time as the radio frequency, in accordance with SOI.</li> <li>g. Reset pulse duration prior to each operation.</li> </ul>		

TASK PERFORMANCE / EVALUATION SUMMARY BLOCK							
ITERATION	1	2	3	4	5	M	TOTAL
TOTAL TASK STEPS EVALUATED							
TOTAL TASK STEPS "GO"							
TRAINING STATUS "GO"/"NO-GO"							

<sup>&</sup>quot;\*" indicates a leader task step.

Task NumberTask TitleReferences052-191-1362(SL1)CAMOUFLAGE EQUIPMENTSTP 21-1-SMCT

Task Number	Task Title	References
159-200-2020(SL4)	Integrate threat capabilities into mission planning.	STP 21-24-SMCT
301-371-1050(SL1)	IMPLEMENT OPERATIONS SECURITY (OPSEC) MEASURES	STP 21-1-SMCT
301-371-1052(SL1)	PROTECT CLASSIFIED INFORMATION AND MATERIAL	STP 21-1-SMCT

### SUPPORTING COLLECTIVE TASKS: NONE

### **OPFOR TASKS AND STANDARDS**

**TASK:** Conduct Electronic Warfare (34-OPFOR-1012)

**CONDITION:** OPFOR employs collection and direction finding assets (ground and air), to monitor and locate enemy forces.

**STANDARD:** The positions of enemy command, intelligence, and logistics units were located. The locations of the positions were forwarded to OPFOR headquarters. Jamming signals were used against enemy radio receivers. Enemy radio nets were monitored and all information of intelligence value was reported to OPFOR HQ.

TASK: Disrupt Enemy Movement and Operations Using Tactical Nuclear Weapons (34-OPFOR-1002)

**CONDITION:** Orders have been received to use tactical nuclear weapons in the enemy's rear. Key locations have been identified.

**STANDARD:** Tactical nuclear missiles were delivered on target. Movement of equipment and supplies was disrupted or delayed to forward areas. Enemy equipment and supplies were destroyed. A high rate of nuclear casualties was inflicted among enemy troops.

**TASK:** Disrupt Enemy Movement and Operations Using Persistent and Non-Persistent Chemical Weapons (34-OPFOR-1001)

**CONDITION:** Conventional artillery weapons or aircraft are available to deliver chemical weapons. Routes and key bases in the rear area have been selected.

**STANDARD:** Chemical agents were delivered into targeted areas. The movement of enemy supplies and equipment to forward areas was delayed by disrupting command and control systems. Enemy movement was successfully channeled into predesignated ambush areas. Enemy supplies and equipment were contaminated. A high rate of casualties were inflicted on enemy forces.

**ELEMENTS**: C-E OPS SECTION

**CE OPS SECTION** 

**TASK:** Prepare for Communications Security (COMSEC) Operations (34-5-C504) (AR 380-40) (AR 380-19) (AR 380-5)

(FM 34-60)

**ITERATION:** 1 2 3 4 5 M (Circle)

COMMANDER/LEADER ASSESSMENT: T P U (Circle)

**CONDITIONS:** Higher headquarters informs the battalion the opposing force is conducting communications intelligence and electronic warfare operations. Units have been issued speech security equipment, signal operating instructions, low-level codes, ciphers, authentication systems, and standing operating instructions with communications procedures and communications security instructions. Some iterations of this task should be performed in MOPP4.

**TASK STANDARDS:** The battalion employed communications security measures to the maximum extent, with 100 percent accuracy, to limit intelligence disclosures and continue the mission.

TASK STEPS AND PERFORMANCE MEASURES	GO	NO-GO
* 1. Adhere to Communications Security (COMSEC) responsibilities.		
a. Plan COMSEC activities.		
NOTE: Planning ensures COMSEC activities are programmed, resourced, and		
conducted to achieve army COMSEC objectives.		
b. Ensure the approval of crypto-facilities.		
c. Ensure the inspection of crypto-facilities.		
d. Ensure only authorized codes, ciphers, authentication systems, and		
cryptographic keys produced by the National Security Agency are used.		
e. Ensure adequate COMSEC surveillance is maintained on all		
telecommunications by supervisors and by supporting counter-signals		
intelligence units.		
f. Ensure the protection of COMSEC cryptographic material.		
g. Integrate COMSEC into unit training, including maximum use of hardware		
and software cryptographic systems during command post exercises, field		
training exercises, and army training and evaluation program evaluations.		
h. Ensure responsive logistics support to support COMSEC implementation.		
i. Ensure only fully qualified personnel install, maintain, and repair COMSEC		
equipment.		
<ol> <li>Provide necessary COMSEC material for all crypto nets.</li> </ol>		
k. Ensure only effective editions of codes, ciphers, authentication systems,		
and cryptographic keys are used.		
I. Identify lost, missing, or unaccounted for COMSEC material immediately		
through crypto security reports.		
m. Ensure COMSEC personnel are properly trained and COMSEC custodians		
are employed only in that capacity.		
n. Ensure publication of notices that army owned, contracted, or leased		
telephones are to be used for official business only; these telephones are		
subject to COMSEC monitoring at all times; and use of such telephones		
constitutes consent to monitoring.		
o. Ensure specific essential elements of friendly information are prepared,		
disseminated, and provided to the supporting counter-signals intelligence unit.		
unit.		l .

TASK STEPS AND PERFORMANCE MEASURES	GO	NO-GO
Plan for COMSEC operations.		
a. Emphasize COMSEC awareness at all levels (COMSEC awareness		
briefings, foreign signals intelligence collection/electronic warfare, or threat		
briefings).		
b. Integrate COMSEC into all phases of unit training (operations plans,		
operations orders, logistical operations, and field training exercises). c. Establish unit self-monitoring programs for tactical voice radio nets.		
d. The command determines:		
(1) The nature, amount, and type of information to be transmitted;		
(2) The degree of protection necessary (higher versus lower		
classifications of information);		
(3) The vulnerability of systems to foreign signals intelligence		
collection/electronic warfare threat forces operations; (4) The integral unit COMSEC capabilities;		
(4) The integral unit COMSEC capabilities, (5) The unit COMSEC posture (extent to which COMSEC is properly		
implemented weighing benefits versus operational requirements);		
(6) The mission requirements versus available time, frequencies, and		
equipment (weighing benefits versus operational requirements);		
(7) Counter-signals intelligence support to include professional advice and		
assistance in all matters pertaining to COMSEC.		
3. Plan and implement electronic protection procedures.		
a. Issue Signal Operating Instructions (SOI) applying the following conditions:		
(1) The SOI distribution list is properly prepared;		
(2) Distribution is only to individuals with proper clearance and need-to-		
know; (3) SOI pages and paragraphs are properly marked;		
(4) Emergency procedures adequate for replacing compromised SOI with		
new material are available;		
<li>(5) Crypto netting procedures are in place and functioning;</li>		
(6) Radio frequencies and call signs are used in accordance with SOI;		
<ul><li>(7) SOI or supplemental instructions for changing call signs and frequencies are available;</li></ul>		
(8) Requirements for meaconing, intrusion, jamming, and interference		
reporting procedures are detailed and known by all signal system		
operators;		
(9) Procedures for emergency radio listening silence are implemented.		
b. Establish individual and leader training that is geared towards individual		
understanding of:  (1) The vulnerability of the conventional telephone to intercept and		
exploitation by foreign signals intelligence collection/electronic warfare		
threat organizations;		
(2) When and how to change frequencies and call signs;		
(3) How to operate assigned cryptographic equipment;		
(4) When to use cryptographic equipment;		
<ul><li>(5) The signal characteristics of the omni-directional antenna;</li><li>(6) The signal characteristics of the directional antenna;</li></ul>		
(7) How to make a field expedient antenna.		
c. Implement a COMSEC discrepancy or security checklist that answers the		
following questions:		
(1) Is radio silence being violated?		
<ul><li>(2) Is unofficial conversation (chatter) taking place?</li><li>(3) Are unauthorized transmissions taking place in a directed net?</li></ul>		
(3) Are unautionzed transmissions taking place in a directed net?  (4) Are call signs compromised with plain language unit designations?		
(1) Ale dan digite comprehensed with plant language unit designations:	]	ı

TASK STEPS AND PERFORMANCE MEASURES	GO	NO-GO
(5) Is plain language used in lieu of authorized procedural words?		
(6) Are transmitting stations sending too fast for the receivers?		
<ul><li>(7) Are individuals or units being identified over the radio?</li><li>(8) Is there excessive tuning and testing of radios?</li></ul>		
(9) Do operators fail to authenticate when required?		
(10) Is classified information being disclosed?		
(11) Is sensitive unclassified information being disclosed?		
* 4. Implement physical security measures.		
NOTE: Commander assumes responsibility as controlling authority if responsible for		
directing and operating crypto facility.		
<ul> <li>a. Conduct command COMSEC inspections at intervals not to exceed 24 months.</li> </ul>		
b. Appoint, on orders, a COMSEC custodian and at least one alternate for		
each COMSEC account under his jurisdiction.		
<ul> <li>c. Appoint a COMSEC custodian and at least four alternates for accounts with two-person control.</li> </ul>		
d. Appoint knowledgeable person as command inspector when required.		
e. The commander ensures individual users of COMSEC material:		
(1) Maintain physical protection of all COMSEC material in their		
possession;		
<ul><li>(2) Immediately report any act which could result in the unauthorized disclosure of COMSEC material;</li></ul>		
(3) Comply with instructions from the COMSEC custodian for		
safeguarding and control of COMSEC information.		

TASK PERFORMANCE / EVALUATION SUMMARY BLOCK							
ITERATION	1	2	3	4	5	М	TOTAL
TOTAL TASK STEPS EVALUATED							
TOTAL TASK STEPS "GO"							
TRAINING STATUS "GO"/"NO-GO"							

<sup>&</sup>quot;\*" indicates a leader task step.

Task Number	Task Title	References
301-371-1050(SL1)	IMPLEMENT OPERATIONS SECURITY	STP 21-1-SMCT
	(OPSEC) MEASURES	
301-371-1052(SL1)	PROTECT CLASSIFIED INFORMATION	STP 21-1-SMCT
	AND MATERIAL	
805C-PAD-3591(SL3	Protect Classified Information and Materials	STP 21-24-SMCT

## SUPPORTING COLLECTIVE TASKS: NONE

## **OPFOR TASKS AND STANDARDS**

**TASK:** Disrupt Enemy Movement and Operations Using Tactical Nuclear Weapons (34-OPFOR-1002)

**CONDITION:** Orders have been received to use tactical nuclear weapons in the enemy's rear. Key locations have been identified.

**STANDARD:** Tactical nuclear missiles were delivered on target. Movement of equipment and supplies was disrupted or delayed to forward areas. Enemy equipment and supplies were destroyed. A high rate of nuclear casualties was inflicted among enemy troops.

**TASK:** Disrupt Enemy Movement and Operations Using Persistent and Non-Persistent Chemical Weapons (34-OPFOR-1001)

**CONDITION:** Conventional artillery weapons or aircraft are available to deliver chemical weapons. Routes and key bases in the rear area have been selected.

**STANDARD:** Chemical agents were delivered into targeted areas. The movement of enemy supplies and equipment to forward areas was delayed by disrupting command and control systems. Enemy movement was successfully channeled into predesignated ambush areas. Enemy supplies and equipment were contaminated. A high rate of casualties were inflicted on enemy forces.

**ELEMENT: S2 SECTION** 

TASK: Implement Information Systems Security Procedures (34-5-C505)

(AR 380-19) (AR 380-19-1)

ITERATION: 1 2 3 4 5 M (Circle)

COMMANDER/LEADER ASSESSMENT: T P U (Circle)

**CONDITIONS:** Element is preparing for deployment to perform its wartime missions. The commander ensures all soldiers are cleared and identifies who requires access to information systems. Some iterations of this task should be performed in MOPP4.

**TASK STANDARDS:** The element identified, requested, prepared, and updated all information systems security procedures in preparation for combat. The element maintained a current status with 100 percent accuracy.

TASK STEPS AND PERFORMANCE MEASURES	GO	NO-GO
<ul> <li>* 1. Adhere to information systems security responsibilities.</li> <li>a. Address information systems security requirements that apply strictly to Automation Information Systems (AIS).</li> <li>b. Define security policy for AIS at the beginning of concept development.</li> <li>c. Develop a security plan for AIS processing classified and unclassified sensitive information.</li> <li>d. State safeguard requirements in the acquisition and procurement specifications for AIS.</li> </ul>		
<ol> <li>Determine the levels of AIS sensitivity.         <ul> <li>a. CLASSIFIED SENSITIVE 1 (CS1) for any amount of single integrated operational plan or extremely sensitive information.</li> <li>b. CLASSIFIED SENSITIVE 2 (CS2) for TOP SECRET data.</li> <li>c. CLASSIFIED SENSITIVE 3 (CS3) for SECRET or CONFIDENTIAL.</li> <li>d. UNCLASSIFIED SENSITIVE 1 (US1) for unclassified information that deals with the following:</li></ul></li></ol>		
e. UNCLASSIFIED SENSITIVE 2 (US2) for unclassified information which primarily must be protected to ensure its availability or integrity that may:  (1) Require protection from foreign intelligence services;  (2) Require no protection to ensure data confidentiality.  f. AIS protective measures (security) that consider questions concerning the following:  (1) Hardware or software;  (2) Procedures;  (3) Communications;  (4) Personnel;  (5) Physical;  (6) Networks;  (7) Electronics;		

TASK STEPS AND PERFORMANCE MEASURES	GO	NO-GO
<ul> <li>3. Manage the army information systems security program.</li> <li>a. Appoint information systems security program manager.</li> <li>b. Appoint information systems security manager.</li> <li>c. Appoint information systems security Officer.</li> <li>d. Appoint network security officer.</li> <li>e. Appoint terminal area security officer.</li> <li>f. Appoint designated accreditation authorities.</li> <li>g. Appoint tempest control officers.</li> </ul>		
<ul> <li>4. Manage the automated information system accreditation program.</li> <li>a. Appoint accrediting authority.</li> <li>b. Approve authority to operate in accordance with AR 380-19.</li> <li>c. Affix security authority to accrediting authority.</li> <li>d. Establish boundaries for specified equipment and peripherals.</li> <li>e. Address AIS operational environment.</li> </ul>		
<ul> <li>5. Implement AIS security incident reporting.</li> <li>a. Report security incidents to the information systems security officer in accordance with AR 380-19 for incidents such as the following: <ol> <li>(1) Unexplainable output received;</li> <li>(2) Inconsistent or incomplete security marking on output or extraneous data received on output;</li> <li>(3) Abnormal system response;</li> <li>(4) Indication of an unauthorized user attempting to access the system;</li> <li>(5) Unexplainable attempts to log-on unsuccessfully from a remote terminal.</li> </ol> </li></ul>		
<ul> <li>6. Conduct technical vulnerability reporting.</li> <li>NOTE: Technical vulnerabilities should be reported in accordance with AR 380-19 through command channels to Commander, U.S. Army Intelligence Command. <ul> <li>a. Include report date.</li> <li>b. Identify contact name, position, organization, mailing address, and telephone number.</li> <li>c. Describe hardware and software configuration.</li> <li>d. Describe (in general terms) the system (for example, location, owner, network connection, system data classification, and the nature and effect of the vulnerability and specific impact).</li> <li>e. Suggest procedures that might reduce the impact or eliminate the vulnerability.</li> </ul> </li></ul>		
<ul> <li>7. Implement risk management procedures.</li> <li>a. Establish safeguards against unauthorized disclosure of information, denial of service or use, unauthorized manipulation of information, and unauthorized use.</li> <li>b. Analyze threat and vulnerabilities.</li> <li>c. Implement and control countermeasures.</li> <li>d. Review the effectiveness of security control.</li> </ul>		

TASK PERFORMANCE / EVALUATION SUMMARY BLOCK							
ITERATION	1	2	3	4	5	M	TOTAL
TOTAL TASK STEPS EVALUATED							
TOTAL TASK STEPS "GO"							
TRAINING STATUS "GO"/"NO-GO"							

<sup>&</sup>quot;\*" indicates a leader task step.

Task Number	Task Title	References
301-371-1050(SL1)	IMPLEMENT OPERATIONS SECURITY	STP 21-1-SMCT
	(OPSEC) MEASURES	
301-371-1052(SL1)	PROTECT CLASSIFIED INFORMATION	STP 21-1-SMCT
	AND MATERIAL	
805C-PAD-3591(SL3	Protect Classified Information and Materials	STP 21-24-SMCT
850-001-4001(SL4)	Integrate Risk Mgt Into Platoon	STP 21-24-SMCT

## SUPPORTING COLLECTIVE TASKS: NONE

#### **OPFOR TASKS AND STANDARDS**

TASK: Disrupt Enemy Movement and Operations Using Tactical Nuclear Weapons (34-OPFOR-1002)

**CONDITION:** Orders have been received to use tactical nuclear weapons in the enemy's rear. Key locations have been identified.

**STANDARD:** Tactical nuclear missiles were delivered on target. Movement of equipment and supplies was disrupted or delayed to forward areas. Enemy equipment and supplies were destroyed. A high rate of nuclear casualties was inflicted among enemy troops.

**TASK:** Disrupt Enemy Movement and Operations Using Persistent and Non-Persistent Chemical Weapons (34-OPFOR-1001)

**CONDITION:** Conventional artillery weapons or aircraft are available to deliver chemical weapons. Routes and key bases in the rear area have been selected.

**STANDARD:** Chemical agents were delivered into targeted areas. The movement of enemy supplies and equipment to forward areas was delayed by disrupting command and control systems. Enemy movement was successfully channeled into predesignated ambush areas. Enemy supplies and equipment were contaminated. A high rate of casualties were inflicted on enemy forces.

**ELEMENTS: SVC SPT PLT HQ** 

CE/IEW MAINT PLT HQ

TASK: Monitor Platoon Operational Status (34-3-0001)

(FM 34-80)

ITERATION: 1 2 3 4 5 M (Circle)

COMMANDER/LEADER ASSESSMENT: T P U (Circle)

**CONDITIONS:** The MI platoon is either attached to a supported task force, or part of a task organized MI Company supporting a brigade combat team or divisional operations. Some iterations of this task should be performed in MOPP4.

**TASK STANDARDS:** Provided support in accordance with the commander's intent as expressed in the operations order. Platoon leaders ensured unit maintenance was adequate for platoon to perform mission successfully.

TASK STEPS AND PERFORMANCE MEASURES	GO	NO-GO
* 1. Platoon leader ensures maximum support is being provided to combat maneuver battalions.		
NOTE: This is accomplished with assistance from the platoon sergeant even though some degree of operational control over platoon assets is lost because of attachment to maneuver elements.		
a. Receive daily operational status reports from team leaders or through the supported command or S2.		
<ul><li>b. Maintain and monitor personnel and equipment status of teams.</li><li>c. Monitor movement of teams when task organization changes are executed.</li></ul>		
<ul> <li>* 2. Squad leaders request maintenance assistance from the military intelligence battalion and ensure all assigned equipment is operational.</li> <li>a. Request technical assistance when unit has a low material readiness rate or other nonstandard conditions exist.</li> </ul>		
<ul> <li>Request maintenance assistance from the maintenance platoon of the supported unit when on site repair exceeds teams capability.</li> </ul>		
<ul> <li>* 3. Squad leaders coordinate with supported unit for maintenance support teams for on site repairs of vehicle and communications equipment.</li> <li>a. Request maintenance assistance to identify and resolve maintenance-related difficulties.</li> </ul>		
<ul> <li>b. Contact the supported unit for replacement and supply of all class I through class X supplies.</li> </ul>		
<ul> <li>c. Coordinate with platoon leader/platoon sergeant for evacuation and replacement of equipment as required.</li> </ul>		

TASK PERFORMANCE / EVALUATION SUMMARY BLOCK							
ITERATION 1 2 3 4 5 M TOTA					TOTAL		
TOTAL TASK STEPS EVALUATED							
TOTAL TASK STEPS "GO"							
TRAINING STATUS "GO"/"NO-GO"							

<sup>&</sup>quot;\*" indicates a leader task step.

	SOLI OKTING INDIVIDUAL TASKS	
Task Number	Task Title	References
01-9001.17-0003	Build a Cohesive Unit or Organization	STP 21-II-MQS
		STP 21-I-MQS
01-9001.19-0002	Take Charge of a Company, Staff Section, or	STP 21-II-MQS
	Equivalent Sized Organization	
		STP 21-I-MQS
01-9007.01-0250	Brief to Inform, Persuade, or Direct	STP 21-II-MQS
		STP 21-I-MQS
01-9017.02-0002	Conduct a Battle Analysis	STP 21-II-MQS
	•	STP 21-I-MQS
03-5105.00-0002	Direct Field Feeding Operations	STP 21-II-MQS
		STP 21-I-MQS
03-8310.00-9000	Supervise Unit Preventive Medicine and Field	STP 21-II-MQS
	Sanitation Procedures	
		STP 21-I-MQS
03-9001.10-0004	Apply the Ethical Decision-Making Process as	STP 21-II-MQS
	a Commander or Staff Officer	
		STP 21-I-MQS
03-9001.12-0003	Communicate Effectively as a Commander or	STP 21-II-MQS
	Staff Officer	
		STP 21-I-MQS
03-9001.13-0001	Solve Problems Using the Military Problem	STP 21-II-MQS
	Solving Process	
		STP 21-I-MQS
03-9001.14-0002	Motivate Subordinates to Accomplish Unit	STP 21-II-MQS
	Missions	
		STP 21-I-MQS
03-9003.02-0001	Manage Accident Risk in Unit Operations	STP 21-II-MQS
		STP 21-I-MQS
04-3303.02-0014	Prepare Platoon or Company Combat Orders	STP 21-II-MQS
		STP 21-I-MQS
04-3303.02-0037	Navigate While Mounted	STP 21-II-MQS
		STP 21-I-MQS
04-5030.00-2013	Implement Mission-Oriented Protective	STP 21-II-MQS
	Posture Based on Threat or Direction	
		STP 21-I-MQS
04-5030.00-2017	Prepare for Nuclear, Biological, or Chemical	STP 21-II-MQS
	Attack	OTD 04 I MOO
074 000 5000(01.0)		STP 21-I-MQS
071-332-5000(SL3)	Prepare an Operation Overlay	STP 21-24-SMCT
071-332-5021(SL3)	Prepare a Situation Map	STP 21-24-SMCT
101-92Y-0001(SL4)	Supervise Supply Activities	STP 21-24-SMCT
101-92Y-0002(SL3)	Plan Tactical Re-Supply Operations	STP 21-24-SMCT
101-CLT-0198(SL4)	Supervise Tactical Feeding Operation	STP 21-24-SMCT
113-637-2001(SL1)	Communicate via a Tactical Radio	STP 21-1-SMCT
151-357-0001(SL4)	Supervise CSS Functions During Platoon	STP 21-24-SMCT
101 105 0000(01.0)	Operations	OTD 04 04 0140T
181-105-2002(SL2)	Conduct Combat Operations According to the	STP 21-24-SMCT
004 074 4000(01.4)	Law of War	OTD 04 4 0540T
301-371-1000(SL1)	REPORT INTELLIGENCE INFORMATION	STP 21-1-SMCT
301-371-1052(SL1)	PROTECT CLASSIFIED INFORMATION	STP 21-1-SMCT
	AND MATERIAL	

Task Number	Task Title	References
441-091-3000(SL3)	Supervise the Implementation of Air Defense Measures	STP 21-24-SMCT
805C-PAD-2461(SL2	Maintain Accountability of Personnel (Status Report)	STP 21-24-SMCT
805C-PAD-4595(SL4	Supervise Cross-leveling of Personnel	STP 21-24-SMCT
850-001-2000(SL2)	Employ Accident Prevention Measures and Risk Mgt Process	STP 21-24-SMCT
850-001-3001(SL3)	Control Mission Safety Hazard	STP 21-24-SMCT
850-001-4001(SL4)	Integrate Risk Mgt Into Platoon	STP 21-24-SMCT
S1-9011.07-0001	Describe the Brigade Fight	STP 21-II-MQS STP 21-I-MQS
S3-9001.18-0002	Minimize Combat Stress	STP 21-II-MQS
		STP 21-I-MQS
S3-9060.00-1000	Conduct Small Unit Combat Operations According to the Law of War	STP 21-II-MQS
	-	STP 21-I-MQS

### SUPPORTING COLLECTIVE TASKS: NONE

## **OPFOR TASKS AND STANDARDS**

TASK: Conduct Electronic Warfare (34-OPFOR-1012)

**CONDITION:** OPFOR employs collection and direction finding assets (ground and air), to monitor and locate enemy forces.

**STANDARD:** The positions of enemy command, intelligence, and logistics units were located. The locations of the positions were forwarded to OPFOR headquarters. Jamming signals were used against enemy radio receivers. Enemy radio nets were monitored and all information of intelligence value was reported to OPFOR HQ.

TASK: Disrupt Enemy Movement and Operations Using Tactical Nuclear Weapons (34-OPFOR-1002)

**CONDITION:** Orders have been received to use tactical nuclear weapons in the enemy's rear. Key locations have been identified.

**STANDARD:** Tactical nuclear missiles were delivered on target. Movement of equipment and supplies was disrupted or delayed to forward areas. Enemy equipment and supplies were destroyed. A high rate of nuclear casualties was inflicted among enemy troops.

### **ELEMENT:**

TASK: Execute Communications Platoon Operations (34-3-9018)

(<u>FM 11-50</u>) (<u>FM 11-41</u>) (<u>FM 11-490-2</u>)

**ITERATION:** 1 2 3 4 5 M (Circle)

COMMANDER/LEADER ASSESSMENT: T P U (Circle)

**CONDITIONS:** Given a deployed communications platoon, as a part of the headquarters and headquarters operations company, supporting the battalion in a theater of operations. The tactical operations center and administration and logistics center are established and operational. A battalion operations order or fragmentation order has been issued. A threat exists. Some iterations of this task should be performed in MOPP4.

**TASK STANDARDS:** The communications platoon successfully provided communications in support of the battalion's combat support and combat service support missions throughout the deployment.

TASK STEPS AND PERFORMANCE MEASURES	GO	NO-GO
* 1. Plan, coordinate, and supervise communications operations for the battalion.		
<ol><li>Establish and maintain communications facilities in support of the battalion's combat support and combat service support missions.</li></ol>		
3. Employ communications assets as directed by the OPORD or FRAGO.		
* 4. Effect coordination with the battalion signal officer and other friendly units for communications site selection in the division area of operations for those systems not collocated with the tactical operations center or administration and logistics center.		
5. Monitor platoon operational status.		

TASK PERFORMANCE / EVALUATION SUMMARY BLOCK							
ITERATION	1	2	3	4	5	M	TOTAL
TOTAL TASK STEPS EVALUATED							
TOTAL TASK STEPS "GO"							
TRAINING STATUS "GO"/"NO-GO"							

<sup>&</sup>quot;\*" indicates a leader task step.

## SUPPORTING INDIVIDUAL TASKS

Task Number	Task Title	References
01-9001.17-0003	Build a Cohesive Unit or Organization	STP 21-II-MQS
		STP 21-I-MQS
01-9001.19-0002	Take Charge of a Company, Staff Section, or	STP 21-II-MQS
	Equivalent Sized Organization	
		STP 21-I-MQS
01-9007.01-0250	Brief to Inform, Persuade, or Direct	STP 21-II-MQS
		STP 21-I-MQS
01-9017.02-0002	Conduct a Battle Analysis	STP 21-II-MQS
		STP 21-I-MQS

	OUT ON THE INDIVIDUAL TACKS	
Task Number	Task Title	References
03-5105.00-0002	Direct Field Feeding Operations	STP 21-II-MQS
	3 - 1	STP 21-I-MQS
03-8310.00-9000	Supervise Unit Preventive Medicine and Field	STP 21-II-MQS
03-0310.00-9000	Sanitation Procedures	OTT ZT-II-WQO
	Sanitation Procedures	OTD 04 I MOO
		STP 21-I-MQS
03-9001.10-0004	Apply the Ethical Decision-Making Process as	STP 21-II-MQS
	a Commander or Staff Officer	
		STP 21-I-MQS
03-9001.12-0003	Communicate Effectively as a Commander or	STP 21-II-MQS
	Staff Officer	
	Stail Sillosi	STP 21-I-MQS
03-9001.13-0001	Solve Problems Using the Military Problem	STP 21-II-MQS
03-9001.13-0001		31F 21-11-WQ3
	Solving Process	
		STP 21-I-MQS
03-9001.14-0002	Motivate Subordinates to Accomplish Unit	STP 21-II-MQS
	Missions	
		STP 21-I-MQS
03-9003.02-0001	Manage Accident Risk in Unit Operations	STP 21-II-MQS
00 0000.02 000.	manago / toolaont / tot iii opin oporationo	STP 21-I-MQS
04-3303.02-0014	Prepare Platoon or Company Combat Orders	STP 21-II-MQS
04-3303.02-0014	Prepare Platoon of Company Combat Orders	
		STP 21-I-MQS
04-3303.02-0037	Navigate While Mounted	STP 21-II-MQS
		STP 21-I-MQS
04-5030.00-2013	Implement Mission-Oriented Protective	STP 21-II-MQS
	Posture Based on Threat or Direction	
		STP 21-I-MQS
04-5030.00-2017	Prepare for Nuclear, Biological, or Chemical	STP 21-II-MQS
0.0000.00 201.	Attack	311 21 11 mgs
	Allack	STP 21-I-MQS
074 222 5000(\$1.2)	Dranara an Onaration Overlay	
071-332-5000(SL3)	Prepare an Operation Overlay	STP 21-24-SMCT
071-332-5021(SL3)	Prepare a Situation Map	STP 21-24-SMCT
101-92Y-0001(SL4)	Supervise Supply Activities	STP 21-24-SMCT
101-92Y-0002(SL3)	Plan Tactical Re-Supply Operations	STP 21-24-SMCT
101-CLT-0198(SL4)	Supervise Tactical Feeding Operation	STP 21-24-SMCT
113-637-2001(SL1)	Communicate via a Tactical Radio	STP 21-1-SMCT
151-357-0001(SL4)	Supervise CSS Functions During Platoon	STP 21-24-SMCT
	Operations	5 <u>2.</u> 2. 55.
181-105-2002(SL2)	Conduct Combat Operations According to the	STP 21-24-SMCT
101-103-2002(SL2)	Law of War	31F 21-24-3WC1
204 274 4000(814)		CTD 04 4 CMCT
301-371-1000(SL1)	REPORT INTELLIGENCE INFORMATION	STP 21-1-SMCT
301-371-1052(SL1)	PROTECT CLASSIFIED INFORMATION	STP 21-1-SMCT
	AND MATERIAL	
441-091-3000(SL3)	Supervise the Implementation of Air Defense	STP 21-24-SMCT
	Measures	
805C-PAD-2461(SL2	Maintain Accountability of Personnel (Status	STP 21-24-SMCT
0000 : 7:2 2 :0:(022	Report)	5 <u>2.</u> 2. 55.
805C-PAD-4595(SL4	Supervise Cross-leveling of Personnel	STP 21-24-SMCT
850-001-2000(SL2)	Employ Accident Prevention Measures and	STP 21-24-SMCT
	Risk Mgt Process	
850-001-3001(SL3)	Control Mission Safety Hazard	STP 21-24-SMCT
850-001-4001(SL4)	Integrate Risk Mgt Into Platoon	STP 21-24-SMCT
S1-9011.07-0001	Describe the Brigade Fight	STP 21-II-MQS
		STP 21-I-MQS
		· -

Task Number	Task Title	References
S3-9001.18-0002	Minimize Combat Stress	STP 21-II-MQS
		STP 21-I-MQS
S3-9060.00-1000	Conduct Small Unit Combat Operations According to the Law of War	STP 21-II-MQS
	· ·	STP 21-I-MQS

#### SUPPORTING COLLECTIVE TASKS: NONE

### **OPFOR TASKS AND STANDARDS**

**TASK:** Disrupt Enemy Movement and Operations Using Persistent and Non-Persistent Chemical Weapons (34-OPFOR-1001)

**CONDITION:** Conventional artillery weapons or aircraft are available to deliver chemical weapons. Routes and key bases in the rear area have been selected.

**STANDARD:** Chemical agents were delivered into targeted areas. The movement of enemy supplies and equipment to forward areas was delayed by disrupting command and control systems. Enemy movement was successfully channeled into predesignated ambush areas. Enemy supplies and equipment were contaminated. A high rate of casualties were inflicted on enemy forces.

TASK: Conduct Air Attacks (34-OPFOR-1006)

**CONDITION:** OPFOR elements in the rear area have forwarded the coordinates of enemy facilities/elements. OPFOR aircraft have been dispatched to attack enemy installations or convoys.

**STANDARD:** Support sites, command and control facilities, and/or convoys were located. Attack runs on designated targets were conducted. Enemy equipment, supplies, and vehicles were destroyed and enemy personnel were killed.

TASK: Conduct Aerial Reconnaissance (34-OPFOR-1007)

**CONDITION:** OPFOR HQ requires intelligence on the location and identification of enemy elements. Aircraft is dispatched to take photographs and conduct a visual inspection of enemy area.

**STANDARD:** Located and photographed enemy positions in assigned sectors, to include: support and storage bases and command and control facilities. Visual checks were conducted when possible. The enemy was not engaged. Priority Intelligence Requests and other Information Requirements were reported to OPFOR HQ.

**TASK:** Conduct Electronic Warfare (34-OPFOR-1012)

**CONDITION:** OPFOR employs collection and direction finding assets (ground and air), to monitor and locate enemy forces.

**STANDARD:** The positions of enemy command, intelligence, and logistics units were located. The locations of the positions were forwarded to OPFOR headquarters. Jamming signals were used against enemy radio receivers. Enemy radio nets were monitored and all information of intelligence value was reported to OPFOR HQ.

TASK: Conduct Raid (34-OPFOR-1009)

**CONDITION:** OPFOR element has occupied an objective rally point and has orders to conduct a raid on a rear area base.

**STANDARD:** Enemy forces were surprised. Assaulted enemy support base and accomplished assigned tasks. Specified equipment and supplies were destroyed. Decisive engagement was avoided. All personnel were withdrawn from the area within the prescribed time. The collected intelligence data satisfied the Priority Intelligence Requirements.

**ELEMENTS: ANAL & CTRL ELEM HQ** 

ACE

**TASK:** Prepare the All Source Analysis System (ASAS) for Redeployment (34-4-0600)

 (FM 34-8)
 (FM 21-26)
 (FM 34-1)

 (FM 34-10)
 (FM 34-2)
 (FM 34-25)

 (FM 34-3)
 (FM 34-35)
 (FM 34-80)

ITERATION: 1 2 3 4 5 M (Circle)

COMMANDER/LEADER ASSESSMENT: T P U (Circle)

**CONDITIONS:** The division has received the corps operations order. In response, the plans to redeploy the all source analysis system, in conjunction with the remainder of the analysis and control element at the analysis and control element forward/TAC-1 or at the analysis and control team, must be generated. Some iterations of this task should be performed in MOPP4.

**TASK STANDARDS:** Completeness of planning, for the next tactical move, is rated on a percent of the planning factors in paragraphs 1 through 2g below. These elements comprise 100 percent of the all source analysis system-unique requirements considered. At least seventy (70) percent must have been considered in the first iteration and ninety (90) percent in any follow-on iteration. (Though a planned move of 20-60 km at 20 km per hour may have occurred, conduct of an actual road march was not required since it did not train any unique all source analysis system subtasks or procedures.)

TASK STEPS AND PERFORMANCE MEASURES	GO	NO-GO
<ul> <li>* 1. Plan All Source Analysis System (ASAS) set up in a projected site location.</li> <li>Note: This task applies to all ASAS teams in the analysis and control element found in divisions and armored cavalry regiments as well as in the analysis and control team of the Direct Support (DS) MI Companies.</li> <li>a. Identify projected location on map, considering mission, equipment, terrain, troops - time available and ASAS-unique communications connectivity requirements.</li> <li>b. Plan for operational continuity and recovery procedures for the loss of contact with current operations while ASAS relocates.</li> </ul>		
<ul> <li>* 2. Plan success of the move. (Consider the following in any plan.)</li> <li>a. Deferred maintenance and preventive maintenance.</li> <li>b. Availability of spares and repair parts.</li> <li>c. Inventory of ASAS System.</li> <li>d. Brief personnel on mission and details.</li> <li>e. Load plans vs. march order and emplacement order.</li> <li>f. Requirements for primary and alternate communications paths and associated crypto/keying material to support data exchanges.</li> <li>g. Priority of effort (e.g., power, shelter, communications, etc.).</li> </ul>		
<ol> <li>Reconfigure ASAS for split-based operations/continuity of operations if applicable.</li> <li>Set ASAS tables via SysAd.</li> <li>Reconfigure local area network.</li> </ol>		
<ul> <li>4. Conduct tear down procedures.</li> <li>a. Backup files and databases prior to redeployment.</li> <li>b. Disconnect ASAS power cords and communications cables.</li> </ul>		

TASK STEPS AND PERFORMANCE MEASURES	GO	NO-GO
<ul> <li>c. Conduct preventive maintenance checks and services on ASAS, uninterrupted power source, peripheral devices, and cables.</li> <li>d. Remove HDD from high capacity unit/Ultrahigh Capacity Unit.</li> <li>e. Inventory ASAS components.</li> <li>f. Pack ASAS line replaceable units and cables in transit cases.</li> </ul>		

TASK PERFORMANCE / EVALUATION SUMMARY BLOCK							
ITERATION	1	2	3	4	5	M	TOTAL
TOTAL TASK STEPS EVALUATED							
TOTAL TASK STEPS "GO"							
TRAINING STATUS "GO"/"NO-GO"							

<sup>&</sup>quot;\*" indicates a leader task step.

Task Number	Task Title	References
071-326-3013(SL3)	CONDUCT A TACTICAL ROAD MARCH	STP 21-24-SMCT
071-326-5502(SL2)	Issue a Fragmentary Order	STP 21-24-SMCT
071-326-5503(SL2)	Issue a Warning Order	STP 21-24-SMCT
071-329-1019(SL2)	Use a Map Overlay	STP 21-24-SMCT
071-329-1030(SL1)	Navigate from One Point on the Ground to Another Point While Mounted	STP 21-1-SMCT
091-CLT-4029(SL2)	Supervise Preventive Maintenance Checks and Services (PMCS)	STP 21-24-SMCT
101-92Y-0006(SL2)	Inspect equipment for accountability, cleanliness, and serviceability	STP 21-24-SMCT
301-371-1052(SL1)	PROTECT CLASSIFIED INFORMATION AND MATERIAL	STP 21-1-SMCT
850-001-2000(SL2)	Employ Accident Prevention Measures and Risk Mgt Process	STP 21-24-SMCT
850-001-3001(SL3)	Control Mission Safety Hazard	STP 21-24-SMCT

## SUPPORTING COLLECTIVE TASKS: NONE

### **OPFOR TASKS AND STANDARDS**

TASK: Disrupt Enemy Movement and Operations Using Tactical Nuclear Weapons (34-OPFOR-1002)

**CONDITION:** Orders have been received to use tactical nuclear weapons in the enemy's rear. Key locations have been identified.

**STANDARD:** Tactical nuclear missiles were delivered on target. Movement of equipment and supplies was disrupted or delayed to forward areas. Enemy equipment and supplies were destroyed. A high rate of nuclear casualties was inflicted among enemy troops.

**TASK:** Disrupt Enemy Movement and Operations Using Persistent and Non-Persistent Chemical Weapons (34-OPFOR-1001)

**CONDITION:** Conventional artillery weapons or aircraft are available to deliver chemical weapons. Routes and key bases in the rear area have been selected.

**STANDARD:** Chemical agents were delivered into targeted areas. The movement of enemy supplies and equipment to forward areas was delayed by disrupting command and control systems. Enemy movement was successfully channeled into predesignated ambush areas. Enemy supplies and equipment were contaminated. A high rate of casualties were inflicted on enemy forces.

TASK: Conduct Raid (34-OPFOR-1009)

**CONDITION:** OPFOR element has occupied an objective rally point and has orders to conduct a raid on a rear area base.

**STANDARD:** Enemy forces were surprised. Assaulted enemy support base and accomplished assigned tasks. Specified equipment and supplies were destroyed. Decisive engagement was avoided. All personnel were withdrawn from the area within the prescribed time. The collected intelligence data satisfied the Priority Intelligence Requirements.

**ELEMENTS: ACE** 

ANAL & CTRL ELEM HQ

TASK: Establish an Operational All Source Analysis System (ASAS) After a Move (34-4-0601)

(FM 34-1) (FM 21-26) (FM 34-10) (FM 34-25) (FM 34-35) (FM 34-40-3)

(FM 34-8) (FM 34-80)

**ITERATION:** 1 2 3 4 5 M (Circle)

COMMANDER/LEADER ASSESSMENT: T P U (Circle)

**CONDITIONS:** The maneuver unit has received the corps operations order. The G2 main and tactical command post or analysis and control team have moved tactically to the vicinity of the new site, which has been established per the unit standing operating procedures. All source analysis system elements have completed the move safely and within given time limits. All deferred maintenance on automation and communications equipment has been completed. Some iterations of this task should be performed in MOPP4.

**TASK STANDARDS:** The all source analysis system was unloaded and set up in its operational configuration within four hours. Set up was considered complete when more than one user could sign-on to each local area network cluster and the compartmented all source analysis system message processing system was sufficiently operational to establish and test its minimum essential set of linkages, ensuring connectivity between remote work station and higher/adjacent/lower all source analysis system systems.

TASK STEPS AND PERFORMANCE MEASURES	GO	NO-GO
Configure the All Source Analysis System (ASAS) and become operational. Note: This task applies to ASAS personnel working in the G2 Tactical Operations Center (TOC) in a division, regimental S2 Section in an armored cavalry regiment, as well as those operating in the analysis and control team of a Direct Support MI Company. Elements within the G2 section may be configured differently and use different ASAS systems. Communication interfaces between the special compartmented information ASAS in the analysis and control element and the collateral remote work station in the TOC(s) and the analysis and control team are provided by the communications control set. Both ASAS-RWS, Version 1 and Version 3 may be deployed and the operator should be aware not all these systems may be fully compatible nor possess the same tools.  a. Identify the new site on the map and consider mission, equipment, terrain, troops - time and ASAS-unique communications connectivity requirements.  b. Plan for operational continuity and recovery procedures for the loss of contact with current operations when either the analysis and control element or analysis and control team and their supporting ASAS systems are required to move.		
<ul> <li>2. Establish the essential set of tactical communications.</li> <li>a. Analysis and control element to subordinate analysis and control teams.</li> <li>b. G2 to adjacent, higher, or subordinate TOCs and/or army battle command systems subsystems.</li> <li>c. TOC to the battlefield command vehicle.</li> <li>d. Analysis and control team to supported brigade remote work station/TOC local area network or subordinate battalion ASAS subsystems (if applicable).</li> </ul>		
3. Establish remainder of capabilities.		

TASK STEPS AND PERFORMANCE MEASURES	GO	NO-GO
<ul> <li>a. Establish remainder of communications links.</li> <li>b. Prioritize maintenance actions and perform preventive maintenance checks and services.</li> </ul>		

TASK PERFORMANCE / EVALUATION SUMMARY BLOCK							
ITERATION	1	2	3	4	5	М	TOTAL
TOTAL TASK STEPS EVALUATED							
TOTAL TASK STEPS "GO"							
TRAINING STATUS "GO"/"NO-GO"							

<sup>&</sup>quot;\*" indicates a leader task step.

Task Number	Task Title	References
071-326-5502(SL2)	Issue a Fragmentary Order	STP 21-24-SMCT
071-326-5503(SL2)	Issue a Warning Order	STP 21-24-SMCT
071-329-1019(SL2)	Use a Map Overlay	STP 21-24-SMCT
071-329-1030(SL1)	Navigate from One Point on the Ground to Another Point While Mounted	STP 21-1-SMCT
091-CLT-4029(SL2)	Supervise Preventive Maintenance Checks and Services (PMCS)	STP 21-24-SMCT
101-92Y-0006(SL2)	Inspect equipment for accountability, cleanliness, and serviceability	STP 21-24-SMCT
113-637-2001(SL1)	Communicate via a Tactical Radio	STP 21-1-SMCT
301-371-1000(SL1)	REPORT INTELLIGENCE INFORMATION	STP 21-1-SMCT
850-001-2000(SL2)	Employ Accident Prevention Measures and Risk Mgt Process	STP 21-24-SMCT
850-001-3001(SL3)	Control Mission Safety Hazard	STP 21-24-SMCT

# SUPPORTING COLLECTIVE TASKS

Task Number	Task Title	References
34-4-0600	Prepare the All Source Analysis System (ASAS) for Redeployment	ARTEP 34-113-11-MTP
		ARTEP 34-114-30-MTP
		ARTEP 34-114-31-MTP
		ARTEP 34-144-30-MTP
		ARTEP 34-144-31-MTP
		ARTEP 34-353-30-MTP
		ARTEP 34-355-MTP
		ARTEP 34-357-30-MTP
		ARTEP 34-387-30-MTP
		ARTEP 34-388-30-MTP
		ARTEP 34-393-30-MTP
		ARTEP 34-396-30-MTP
		ARTEP 34-407-30-MTP
34-4-0603	Prepare the All Source Analysis System Remote Workstation (ASAS-RWS) for Redeployment	ARTEP 34-143-30-MTP
	течерюутет	ARTEP 34-143-31-MTP
		ARTEP 34-397-30-MTP

#### SUPPORTING COLLECTIVE TASKS

Task NumberTask TitleReferencesARTEP 34-397-32-MTP

### **OPFOR TASKS AND STANDARDS**

TASK: Disrupt Enemy Movement and Operations Using Tactical Nuclear Weapons (34-OPFOR-1002)

**CONDITION:** Orders have been received to use tactical nuclear weapons in the enemy's rear. Key locations have been identified.

**STANDARD:** Tactical nuclear missiles were delivered on target. Movement of equipment and supplies was disrupted or delayed to forward areas. Enemy equipment and supplies were destroyed. A high rate of nuclear casualties was inflicted among enemy troops.

**TASK:** Disrupt Enemy Movement and Operations Using Persistent and Non-Persistent Chemical Weapons (34-OPFOR-1001)

**CONDITION:** Conventional artillery weapons or aircraft are available to deliver chemical weapons. Routes and key bases in the rear area have been selected.

**STANDARD:** Chemical agents were delivered into targeted areas. The movement of enemy supplies and equipment to forward areas was delayed by disrupting command and control systems. Enemy movement was successfully channeled into predesignated ambush areas. Enemy supplies and equipment were contaminated. A high rate of casualties were inflicted on enemy forces.

TASK: Conduct Raid (34-OPFOR-1009)

**CONDITION:** OPFOR element has occupied an objective rally point and has orders to conduct a raid on a rear area base.

**STANDARD:** Enemy forces were surprised. Assaulted enemy support base and accomplished assigned tasks. Specified equipment and supplies were destroyed. Decisive engagement was avoided. All personnel were withdrawn from the area within the prescribed time. The collected intelligence data satisfied the Priority Intelligence Requirements.

**ELEMENTS:** ACE

ANAL & CTRL ELEM HQ

TASK: Conduct All Source Analysis System (ASAS) Operations (34-4-0602)

 (FM 34-130)
 (FM 100-5)
 (FM 19-30)

 (FM 21-26)
 (FM 34-1)
 (FM 34-10)

 (FM 34-2)
 (FM 34-25)
 (FM 34-3)

 (FM 34-35)
 (FM 34-40-3)
 (FM 34-54)

 (FM 34-8)
 (FM 34-80)

ITERATION: 1 2 3 4 5 M (Circle)

COMMANDER/LEADER ASSESSMENT: T P U (Circle)

**CONDITIONS:** The all source analysis system (single source, all source, and remote work station variants), and it's associated communications network is employed and operational in a tactically survivable secure setting. all source analysis system is part of the multi-echelon system of systems used by both higher and subordinate elements. Some iterations of this task should be performed in MOPP4.

**TASK STANDARDS:** Identified high value targets and high payoff targets and provided lists within required suspense times (see unit tactical standing operating procedures). Generated a report to satisfy each priority intelligence requirements within unit standing operating procedures suspenses after event recognition. Reported the enemy disposition, to the greatest degree possible, in an enemy situation report at the end of each 12-hour period.

TASK STEPS AND PERFORMANCE MEASURES	GO	NO-GO
Provide command and control of the G2_tactical operations center or Analysis		
and Control Team (ACT) operations.		
Note: This task will apply to All Source Analysis System (ASAS) teams located in the		
divisional and regimental tactical operations centers or brigade ACTs.		
a. Synchronization.		
<ol><li>Facilitate intra-G2 tactical operations center/ACT communications.</li></ol>		
(2) Set G2 tactical operations center/ACT mission priorities based on the		
commander's guidance.		
(3) Obtain/recommend/synchronize with maneuver priority intelligence requirements.		
(4) Estimate time/standards (reports, databases, etc.).		
(5) Ensure communications are established and maintained.		
(6) Review intelligence products for accuracy and timeliness.		
b. Maintain awareness of friendly situation.		
(1) Obtain/maintain/disseminate friendly graphics.		
(2) Communicate intent and impact to the G2/S2.		
(3) Obtain/disseminate the front line trace.		
c. Establish and maintain communications.		
<ol> <li>Operate in accordance with the organic standing operating procedures.</li> </ol>		
(2) Provide communications/frequency deconfliction and Internet protocol.		
(3) Provide intelligence and electronic warfare communications.		
(4) Track communications status (conduct loop-back testing to determine		
the location of communications failures).		
(5) Work alternate channels as required.		
(6) Run/maintain communications terminals.		
(7) Plan, monitor, and maintain set of "R" routers.		

TASK STEPS AND PERFORMANCE MEASURES	GO	NO-GO
(8) Work formats (training input).		
(9) Track accomplishment of each message (dissemination).		
(10) Prioritize for establishing/degrading operations circuits.		
d. Validate Analysis and Control Element (ACE) requirements.		
<ol> <li>Validate non-standing operating procedure requirements.</li> </ol>		
(2) Prioritize.		
(3) Track completion of tasks.		
e. Sustainment.		
(1) Maintain priorities.		
<ul><li>(2) Maintain soldier fill priorities.</li><li>(3) Maintain maintenance status.</li></ul>		
(3) Maintain Haintenance status. (4) Maintain training status (M1/Operator Skills).		
(4) Maintain training states (M1/Operator Chins). (5) Maintain internal ACE/ACT logistics (Class I, III, V, etc.).		
(6) Coordinate with supported elements for support.		
f. Operations support.		
(1) Maintain security.		
(2) Maintain safety.		
(3) Provide system configuration.		
(4) Provide manning/position priorities.		
(5) Provide command and control of set up/tear down.		
(6) Coordinate with the special security officer for tactical sensitive		
compartmented information facility requirements as needed.		
(7) Establish deployment planning priorities IAW the time-phased force and deployment list.		
(8) Provide ACE/supporting military intelligence unit coordination with		
other brigade staff.		
(9) Set message release authority priorities.		
2. Conduct intelligence preparation of the battlefield and provide products to the		
staff and subordinate commands.  a. Analyze the mission to establish initial database requirements in terms of		
enemy, geographical, and climatological information needs.		
b. Coordinate with ACE for initial collection requirements to fill database gaps.		
c. Determine area of interest and area of operations in coordination with the		
G2/S2 & G3/S3 plans.		
(1) Area of operations based on mission, equipment, terrain, troops-time		
and civilian considerations and forward line of troops.		
(2) Area of interest based on mission, equipment, terrain, troops-time and		
civilian considerations and commander's concept of operations.		
(3) Analyze current/future requirements.		
(4) Area of operations or contingency.		
<ul><li>(5) Analyze to define/recommend area of interest.</li><li>d. Refine priority intelligence requirements and information requests as</li></ul>		
needed		
e. Describe the battlefield's effects.		
(1) Coordinate with weather/terrain teams.		
(2) Develop terrain sub-factor overlays, combined obstacle overlays, and		
mobility analysis in coordination with the engineer terrain team via the		
digital topographic support system when available.		
(a) Develop the terrain database.		
(b) Analyze the terrain factor overlays.		
(c) Develop the modified combined obstacle overlay (some units may		
use modified combined obstacle overlays developed by the		
engineer terrain team). ( d) Identify avenues of approach.		
( u) lucitury avertues of approach.	I !	

TASK STEPS AND PERFORMANCE MEASURES	GO	NO-GO
(e) Analyze avenues of approach. (f) Develop avenues of approach overlays.  (3) Analyze weather factors and develop weather overlays in coordination with the Air Force weather team via the integrated meteorological system when available. (a) Develop weather factor analysis. (b) Develop weather rictical values. (c) Develop the weather database. (d) Develop weather factor overlays. (e) Determine the impact of weather on terrain operations.  (4) Show the impact on enemy and friendly operations. (5) Perform the intelligence preparation of the battlefield process using the products issued by the terrain team which include identified avenues of approach, mobility corridors, target areas of interest, named areas of interest, battle positions, and others. (6) Determine other characteristics of the battlefield that could effect operations through the identification of: (a) Demographic, political, and socioeconomic factors; (b) Infrastructures (transportation, telecommunications, etc.).  f. Evaluate the threat. (1) Review existing doctrine and order of battle. (2) Produce doctrinal templates. (3) Identify unknowns. (4) Request information from higher level to satisfy unknowns. (5) Input to high value targets and high payoff targets. g. Determine threat courses of action. (1) Determine threat courses of action to blue operations. (2) Input to the intelligence and electronic warfare synchronization matrix. (3) Include all enemy battlefield operating systems. (4) Develop multi-source indicators (current/future).	GO	NO-GO
<ul> <li>h. Reporting. <ul> <li>(1) Pass to the S2 Section for dissemination.</li> <li>(2) Pass to analysis.</li> </ul> </li> <li>3. Perform analysis (ASAS). <ul> <li>a. Identify gaps/requirements.</li> <li>(1) Identify key priority intelligence requirements/high payoff targets resolutions.</li> <li>(a) Priority intelligence requirements resolution should include the specific requirement and latest time information is of value.</li> <li>(b) High payoff targets resolution should be tied to the target selection standards and attack guidance matrix.</li> <li>(2) Notify the ACE/ACT chief (develop specifics).</li> <li>(3) Perform manual correlation.</li> <li>(4) Build event alarms to include both single source and multi-source alarms.</li> <li>(5) Respond to priority intelligence requirements and requests for information.</li> <li>(6) Identify unit, activity, and equipment.</li> <li>(7) Provide data for force protection to include the integration of HUMINT sources.</li> <li>(8) Provide predictive intelligence based on current situation.</li> <li>(9) Provide longer-term battle damage assessment that indicates remaining threat capabilities and current or emerging threat vulnerabilities.</li> </ul> </li> </ul>		

TASK STEPS AND PERFORMANCE MEASURES	GO	NO-GO
(10) Provide reportable information to the G2/S2 and fire support officer.	<del>                                     </del>	
(11) Build databases. Assist ACT in deconflicting ACE/ACT database		
holdings.		
b. Situation development.	ļ	
(1) Template/develop enemy courses of action.		
(2) Maintain the situation map.		
(3) Maintain adjacent and higher friendly operations.		
(4) Produce indicators/event templates.		
<ul><li>(a) Include predicted threat decision points.</li><li>(b) Include all threat actions relative to friendly decision points,</li></ul>		
priority intelligence requirements and high payoff targets.		
(5) Participate in war gaming/planning.		
(6) Maintain enemy courses of action.		
(a) Maintain current enemy courses of action.	ļ	
(b) Develop possible future enemy courses of action .		
c. Perform database management.		
(1) Load initial database information.		
(2) Define the area of operations.	ļ	
(3) Set alarms/queries.	ļ	
(4) Update/edit/purge (as required).		
d. Provide intelligence support to force protection.		
(1) Provide threat collection capabilities in intelligence preparation of the		
battlefield (current/future).		
(2) Identify friendly weakness' and vulnerabilities.		
(3) Recommend counter-reconnaissance, intelligence, surveillance, target acquisition actions.	ļ	
(a) Counter-reconnaissance, intelligence, surveillance, target		
acquisition actions plan must be based upon threat signatures		
and friendly capabilities.	ļ	
(b) Identify requirements requiring external or higher assistance.		
(c) Determine the impact of failure to counter threat capabilities.		
(4) Provide intelligence support to electronic attack and electronic	ļ	
protection.	ļ	
e. Reporting.		
(1) Respond to requests for information.		
(2) Provide input to high value targets and high payoff targets.		
(3) Provide input to battle damage assessment.	ļ	
<ul><li>(4) Provide situation report to subordinate/higher.</li><li>(5) Provide tactical warnings.</li></ul>		
(6) Execute message release authority as required/authorized.		
(7) Base reporting on prioritized requirements.		
(7) Base reporting on phontized requirements.	ļ	
4. Provide support to collection management (The mission management and asset		
management (technical control) portions of collection management will be		
performed by the echelon ACE).	,	
a. Develop, coordinate, and recommend priority intelligence	,	
requirements/information requirements in consonance with the commander		
<ul><li>and G3 in support of preparation of the collection plan.</li><li>b. Perform the requirements management portion of the collection</li></ul>		
management process with the S2 Section.	,	
(1) Participate in war games.		
(2) Disseminate information requirements.	,	
(3) Assist collection manager in processing requirements from		
higher/adjacent/subordinate units. Include validation, also implies	,	
structured query language/query development.		

TASK STEPS AND PERFORMANCE MEASURES	GO	NO-GO
<ul> <li>(4) Receive, modify, and coordinate/exchange the intelligence and electronic warfare collection plan developed by the ACE collection management section. This includes the capability to coordinate collection requirements with other staff elements and update as appropriate.</li> <li>c. Support to mission management.</li> <li>(1) Forward unit capabilities status, to include maneuver units, non-military intelligence collection systems, etc. to collection manager.</li> <li>(2) Assist in developing the intelligence synchronization matrix and friendly scheme of maneuver. Receive, update, and coordinate/exchange an automated intelligence and electronic warfare synchronization matrix developed by the ACE collection management section. This includes the capability to coordinate/merge the intelligence and electronic warfare battlefield forward area collection activities with the maneuver battlefield forward area concept of operations.</li> <li>(3) Forward subordinate priority intelligence requirements to collection manager.</li> </ul>		
<ul> <li>5. Provide support to targeting. Receive, store, create, edit, and exchange the following targeting information/products to perform its overall target development/coordination functions: <ul> <li>a. Protected target list;</li> <li>b. Taboo, restricted, and guarded frequency Lists;</li> <li>c. High value targets/high payoff targets lists;</li> <li>d. Target selection standards;</li> <li>e. Attack guidance matrix;</li> <li>f. Target spread sheets;</li> <li>g. Target sheets;</li> <li>h. Fire support, electronic warfare, information operations, and intelligence annexes of the operations order.</li> </ul> </li> </ul>		
<ul> <li>6. Dissemination. <ul> <li>a. Identify/track required reports.</li> <li>(1) Outgoing: log acknowledgments/non-acknowledgments.</li> <li>(2) Identify primary, secondary, and tertiary communications for each type of product (standard).</li> <li>(3) Monitor status of collateral-level intelligence related communications.</li> <li>(4) Build data authentication groups, address indicator groups, plain language address databases, routers, and message profiles. <ul> <li>(Communications address groups)</li> </ul> </li> <li>b. Quality control/format. <ul> <li>(1) Check classification and structure of each message.</li> <li>(2) Input training shortcomings.</li> <li>c. Maintain incoming/outgoing message journal.</li> <li>d. Identify and track internal/external distribution/routing.</li> <li>(1) Set tables.</li> <li>(2) Track distribution/routing.</li> <li>e. Execute message release authority.</li> <li>(1) Coordinate with ACE main.</li> <li>(2) Execute release priorities.</li> <li>f. Identify and track nonstandard distribution.</li> </ul> </li> </ul></li></ul>		
<ol> <li>Execute interface between ASAS-RWS-ACE, ASAS-RWS/army battle command system and other ASAS-RWS terminals.</li> </ol>		

TASK STEPS AND PERFORMANCE MEASURES	GO	NO-GO
a. Conduct external database coordination with ASAS-RWS and the ACE all		
source element.		
(1) Identify external user requirements.		
(2) Establish external database coordination criteria.		
(3) Perform manual Message release authority operations.		
<ul> <li>b. Perform ASAS army battle command system automated message function.</li> </ul>		
c. Generate and respond to requests for information as needed.		

TASK PERFORMANCE / EVALUATION SUMMARY BLOCK							
ITERATION	1	2	3	4	5	М	TOTAL
TOTAL TASK STEPS EVALUATED							
TOTAL TASK STEPS "GO"							
TRAINING STATUS "GO"/"NO-GO"							

<sup>&</sup>quot;\*" indicates a leader task step.

Task Number	Task Title	References
113-600-2001(SL1)	Communicate Via a Tactical Telephone	STP 21-1-SMCT
113-637-2001(SL1)	Communicate via a Tactical Radio	STP 21-1-SMCT
301-371-1000(SL1)	REPORT INTELLIGENCE INFORMATION	STP 21-1-SMCT
850-001-2000(SL2)	Employ Accident Prevention Measures and	STP 21-24-SMCT
	Risk Mgt Process	
850-001-3001(SL3)	Control Mission Safety Hazard	STP 21-24-SMCT

## **SUPPORTING COLLECTIVE TASKS**

Task Number	Task Title	References
34-4-0600	Prepare the All Source Analysis System (ASAS) for Redeployment	ARTEP 34-113-11-MTP
		ARTEP 34-114-30-MTP
		ARTEP 34-114-31-MTP
		ARTEP 34-144-30-MTP
		ARTEP 34-144-31-MTP
		ARTEP 34-353-30-MTP
		ARTEP 34-355-MTP
		ARTEP 34-357-30-MTP
		ARTEP 34-387-30-MTP
		ARTEP 34-388-30-MTP
		ARTEP 34-393-30-MTP
		ARTEP 34-396-30-MTP
		ARTEP 34-407-30-MTP
34-4-0603	Prepare the All Source Analysis System Remote Workstation (ASAS-RWS) for	ARTEP 34-143-30-MTP
	Redeployment	ARTEP 34-143-31-MTP
		ARTEP 34-397-30-MTP
		ARTEP 34-397-32-MTP
		/ (( TET 0 + 007 02 WITT

# **OPFOR TASKS AND STANDARDS**

**TASK:** Disrupt Enemy Movement and Operations Using Persistent and Non-Persistent Chemical Weapons (34-OPFOR-1001)

**CONDITION:** Conventional artillery weapons or aircraft are available to deliver chemical weapons. Routes and key bases in the rear area have been selected.

**STANDARD:** Chemical agents were delivered into targeted areas. The movement of enemy supplies and equipment to forward areas was delayed by disrupting command and control systems. Enemy movement was successfully channeled into predesignated ambush areas. Enemy supplies and equipment were contaminated. A high rate of casualties were inflicted on enemy forces.

**TASK:** Conduct Electronic Warfare (34-OPFOR-1012)

**CONDITION:** OPFOR employs collection and direction finding assets (ground and air), to monitor and locate enemy forces.

**STANDARD:** The positions of enemy command, intelligence, and logistics units were located. The locations of the positions were forwarded to OPFOR headquarters. Jamming signals were used against enemy radio receivers. Enemy radio nets were monitored and all information of intelligence value was reported to OPFOR HQ.

**TASK:** Disrupt Enemy Movement and Operations Using Tactical Nuclear Weapons (34-OPFOR-1002)

**CONDITION:** Orders have been received to use tactical nuclear weapons in the enemy's rear. Key locations have been identified.

**STANDARD:** Tactical nuclear missiles were delivered on target. Movement of equipment and supplies was disrupted or delayed to forward areas. Enemy equipment and supplies were destroyed. A high rate of nuclear casualties was inflicted among enemy troops.

TASK: Conduct Raid (34-OPFOR-1009)

**CONDITION:** OPFOR element has occupied an objective rally point and has orders to conduct a raid on a rear area base.

**STANDARD:** Enemy forces were surprised. Assaulted enemy support base and accomplished assigned tasks. Specified equipment and supplies were destroyed. Decisive engagement was avoided. All personnel were withdrawn from the area within the prescribed time. The collected intelligence data satisfied the Priority Intelligence Requirements.

**ELEMENTS:** ANAL & CTRL ELEM HQ 3 SATCOMM TEAMS

TASK: Prepare the AN/TSQ-190 (V) Trojan Spirit for Deployment (34-4-1200)

(FM 34-10) (FM 34-1)

**ITERATION:** 1 2 3 4 5 M (Circle)

COMMANDER/LEADER ASSESSMENT: T P U (Circle)

**CONDITIONS:** The communications central team supporting the analysis and control element, received an operations order, requiring deployment. Hazards such as nuclear, biological, or chemical environment, limited visibility, night, inclement weather and opposing force may exist. Some iterations of this task should be performed in MOPP4.

**TASK STANDARDS:** Departed with all necessary equipment and supplies as specified by the operations order and the unit tactical standing operating procedures.

TASK STEPS AND PERFORMANCE MEASURES	GO	NO-GO
* 1. Plan for deployment.  a. Receive the order to prepare for deployment. b. Sign for communications security equipment. c. Check preventive maintenance checks and services. d. Conduct a final check of the load plan. e. Ensure all sensitive items are secure. f. Receive circuit information.		
<ol> <li>Prepare for deployment.         <ul> <li>a. Perform preventive maintenance checks and services on the AN/TSQ-190 (V) and prime mover.</li> <li>b. Perform preventive maintenance checks on the spare equipment and mobile antenna platform.</li> <li>c. Install all communications security equipment.</li> <li>d. Tighten any loose connectors.</li> <li>e. Load deployable classes of supply and equipment in accordance with standardized load plans.</li> <li>f. Load all camouflage and camouflage support systems (when applicable).</li> <li>g. Load any additional equipment into the support vehicle (when applicable).</li> <li>h. Load the basic issue items kit into the support vehicle.</li> </ul> </li> </ol>		
3. Conduct the move to the assembly point.		

TASK PERFORMANCE / EVALUATION SUMMARY BLOCK							
ITERATION	1	2	3	4	5	M	TOTAL
TOTAL TASK STEPS EVALUATED							
TOTAL TASK STEPS "GO"							
TRAINING STATUS "GO"/"NO-GO"							

<sup>&</sup>quot;\*" indicates a leader task step.

Task Number	Task Title	References
071-326-3013(SL3)	CONDUCT A TACTICAL ROAD MARCH	STP 21-24-SMCT
071-326-5502(SL2)	Issue a Fragmentary Order	STP 21-24-SMCT
071-326-5503(SL2)	Issue a Warning Order	STP 21-24-SMCT
071-329-1019(SL2)	Use a Map Overlay	STP 21-24-SMCT
071-329-1030(SL1)	Navigate from One Point on the Ground to Another Point While Mounted	STP 21-1-SMCT
071-710-0006(SL1)	Plan Use of Night Vision Devices	STP 21-1-SMCT
091-CLT-4029(SL2)	Supervise Preventive Maintenance Checks and Services (PMCS)	STP 21-24-SMCT
101-92Y-0006(SL2)	Inspect equipment for accountability, cleanliness, and serviceability	STP 21-24-SMCT
113-637-2001(SL1)	Communicate via a Tactical Radio	STP 21-1-SMCT
551-721-1352	PERFORM VEHICLE PREVENTIVE MAINTENANCE CHECKS AND SERVICES (PMCS)	STP 21-1-SMCT
850-001-2000(SL2)	Employ Accident Prevention Measures and Risk Mgt Process	STP 21-24-SMCT
850-001-3001(SL3)	Control Mission Safety Hazard	STP 21-24-SMCT

## SUPPORTING COLLECTIVE TASKS: NONE

## **OPFOR TASKS AND STANDARDS**

**TASK:** Conduct Air Attacks (34-OPFOR-1006)

**CONDITION:** OPFOR elements in the rear area have forwarded the coordinates of enemy facilities/elements. OPFOR aircraft have been dispatched to attack enemy installations or convoys.

**STANDARD:** Support sites, command and control facilities, and/or convoys were located. Attack runs on designated targets were conducted. Enemy equipment, supplies, and vehicles were destroyed and enemy personnel were killed.

**TASK:** Disrupt Enemy Movement and Operations Using Persistent and Non-Persistent Chemical Weapons (34-OPFOR-1001)

**CONDITION:** Conventional artillery weapons or aircraft are available to deliver chemical weapons. Routes and key bases in the rear area have been selected.

**STANDARD:** Chemical agents were delivered into targeted areas. The movement of enemy supplies and equipment to forward areas was delayed by disrupting command and control systems. Enemy movement was successfully channeled into predesignated ambush areas. Enemy supplies and equipment were contaminated. A high rate of casualties were inflicted on enemy forces.

TASK: Disrupt Enemy Movement and Operations Using Tactical Nuclear Weapons (34-OPFOR-1002)

**CONDITION:** Orders have been received to use tactical nuclear weapons in the enemy's rear. Key locations have been identified.

**STANDARD:** Tactical nuclear missiles were delivered on target. Movement of equipment and supplies was disrupted or delayed to forward areas. Enemy equipment and supplies were destroyed. A high rate of nuclear casualties was inflicted among enemy troops.

**TASK:** Conduct Hasty Ambush (34-OPFOR-1003)

**CONDITION:** OPFOR element is moving in a concealed area when an enemy element is reported moving along an adjacent route.

**STANDARD:** The ambush site was prepared before the arrival of enemy element. The enemy force was surprised and casualties were inflicted within the designated kill zone. Delayed enemy march element from reaching its specified destination. Withdrew, on order, within two minutes of ambush initiation. Reported results of mission to headquarters.

TASK: Conduct Raid (34-OPFOR-1009)

**CONDITION:** OPFOR element has occupied an objective rally point and has orders to conduct a raid on a rear area base.

**STANDARD:** Enemy forces were surprised. Assaulted enemy support base and accomplished assigned tasks. Specified equipment and supplies were destroyed. Decisive engagement was avoided. All personnel were withdrawn from the area within the prescribed time. The collected intelligence data satisfied the Priority Intelligence Requirements.

**ELEMENTS:** ANAL & CTRL ELEM HQ 3 SATCOMM TEAMS

**TASK:** Establish the Operational Site (Trojan Spirit) (34-4-1201)

(<u>FM 34-10</u>) (FM 34-1)

ITERATION: 1 2 3 4 5 M (Circle)

COMMANDER/LEADER ASSESSMENT: T P U (Circle)

**CONDITIONS:** The communications central team supporting the analysis and control element will set up their equipment. Hazards such as a nuclear, biological, or chemical environment, limited visibility, night, inclement weather and opposing force may exist. Some iterations of this task should be performed in MOPP4.

**TASK STANDARDS:** The communications central team arrived at the operational location by the time specified in the operations order and was operational within 30 minutes without use of camouflage.

TASK STEPS AND PERFORMANCE MEASURES	GO	NO-GO
<ul> <li>* 1. Select the specific communications central team site. The site will: <ul> <li>a. Be relatively level and allow for vehicle movement;</li> <li>b. Have no overhead obstructions;</li> <li>c. Consist of at least a 10 x 10 meter area;</li> <li>d. Be able to support the weight of two vehicles, Mobile Antenna Platform (MAP), and allow proper grounding (address soil classification);</li> <li>e. Permit line of sight communications with other deployed elements;</li> <li>f. Have at least two routes of egress from opposing force elements.</li> </ul> </li> </ul>		
* 2. Confirm site location through the on-board global positioning system.		
<ol><li>Position the support vehicle within 10 meters of the communications central team set-up.</li></ol>		
<ul> <li>4. Prepare AN/TSQ 190 (V) for operations.</li> <li>a. Level MAP while observing indicators on stabilizer arms.</li> <li>b. Install MAP.</li> <li>c. Ground all equipment and primary heavy shelter.</li> <li>d. Connect electrical cables to MAP.</li> <li>e. Connect signal cables to MAP.</li> <li>f. Power up the tunnel generator.</li> <li>g. Verify main circuit breaker, on primary heavy shelter power entry panel, is in the tunnel generator position.</li> <li>h. Verify the tunnel generator indicates 60 degrees.</li> <li>i. Ensure the voltage indicates 115 volts.</li> <li>j. Ensure amperes indicates 60 (Sixty).</li> <li>k. Set MAIN circuit breaker to ON.</li> <li>l. Verify primary heavy shelter power entry panel green OK indicator is illuminated. Red VOLT, PHASE, and FREQUENCY indicators are off.</li> <li>m. (AT MAP) Set circuits to ON in sequences; MAIN, CONVENIENCE, LNA/WG, SSPA?LIGHT&gt;</li> <li>n. Position antenna dish at initial 5 degrees.</li> <li>o. Pull pin set in engage position, set to approximate position of satellite.</li> </ul>		
<ol><li>Conduct preparations of the primary heavy shelter for operations.</li><li>a. Emplace ladder to rear of shelter.</li></ol>		

TASK STEPS AND PERFORMANCE MEASURES	GO	NO-GO
<ul> <li>b. Turn on MAIN POWER, and TECH POWER.</li> <li>c. Monitor voltage, current, and frequency being supplied to the system.</li> <li>d. Turn on the global positioning system.</li> <li>e. Remove green U link patch from patch.</li> <li>f. Turn on equipment in sequence.</li> </ul>		
6. Power up analyst workstation.		
7. Power up equipment in the red process racks.		
<ul> <li>8. Configure primary heavy shelter auxiliary. <ul> <li>a. Install the dome antenna.</li> <li>b. Install the commander's tactical terminal hybrid receive only line of sight antenna.</li> <li>c. Configure the digital subscriber voice terminal.</li> <li>d. Configure and load KY-68.</li> <li>e. Configure 3251 modems (if applicable).</li> <li>f. Configure 2510 modems (if applicable).</li> <li>g. Configure DNE 9030T printer.</li> <li>h. Configure CPC 5000 Notebook.</li> </ul> </li> </ul>		
<ul> <li>9. Set up the red processing equipment.</li> <li>a. Program DPMUX 2048AT 16 Multiplexer.</li> <li>b. Load and configure the KIV-7.</li> <li>c. Program the TSP 9100A Fax.</li> <li>d. Configure KY 68 (digital subscriber voice terminal).</li> </ul>		
<ul> <li>10. Set up the radio frequency/satellite communications.</li> <li>a. Configure the HP-8562A spectrum analyzer.</li> <li>b. Configure up/down converters.</li> <li>c. Set up and configure satellite communications modem.</li> <li>d. Configure the antenna control unit.</li> </ul>		

TASK PERFORMANCE / EVALUATION SUMMARY BLOCK							
ITERATION	1	2	3	4	5	M	TOTAL
TOTAL TASK STEPS EVALUATED							
TOTAL TASK STEPS "GO"							
TRAINING STATUS "GO"/"NO-GO"							

<sup>&</sup>quot;\*" indicates a leader task step.

Task Number	Task Title	References
052-191-1362(SL1)	CAMOUFLAGE EQUIPMENT	STP 21-1-SMCT
071-326-3013(SL3)	CONDUCT A TACTICAL ROAD MARCH	STP 21-24-SMCT
071-329-1019(SL2)	Use a Map Overlay	STP 21-24-SMCT
071-329-1030(SL1)	Navigate from One Point on the Ground to	STP 21-1-SMCT
	Another Point While Mounted	
091-CLT-4029(SL2)	Supervise Preventive Maintenance Checks	STP 21-24-SMCT
	and Services (PMCS)	
101-92Y-0006(SL2)	Inspect equipment for accountability,	STP 21-24-SMCT
	cleanliness, and serviceability	

Task Number	Task Title	References
850-001-2000(SL2)	Employ Accident Prevention Measures and	STP 21-24-SMCT
	Risk Mgt Process	
850-001-3001(SL3)	Control Mission Safety Hazard	STP 21-24-SMCT

## SUPPORTING COLLECTIVE TASKS: NONE

#### **OPFOR TASKS AND STANDARDS**

**TASK:** Disrupt Enemy Movement and Operations Using Persistent and Non-Persistent Chemical Weapons (34-OPFOR-1001)

**CONDITION:** Conventional artillery weapons or aircraft are available to deliver chemical weapons. Routes and key bases in the rear area have been selected.

**STANDARD:** Chemical agents were delivered into targeted areas. The movement of enemy supplies and equipment to forward areas was delayed by disrupting command and control systems. Enemy movement was successfully channeled into predesignated ambush areas. Enemy supplies and equipment were contaminated. A high rate of casualties were inflicted on enemy forces.

TASK: Conduct Air Attacks (34-OPFOR-1006)

**CONDITION:** OPFOR elements in the rear area have forwarded the coordinates of enemy facilities/elements. OPFOR aircraft have been dispatched to attack enemy installations or convoys.

**STANDARD:** Support sites, command and control facilities, and/or convoys were located. Attack runs on designated targets were conducted. Enemy equipment, supplies, and vehicles were destroyed and enemy personnel were killed.

TASK: Conduct Terrorist and Saboteur Attacks (34-OPFOR-1013)

**CONDITION:** OPFOR dispatches small team(s) into enemy rear area to disrupt support operations.

**STANDARD:** Rear support bases and command and control facilities were located. Rear area support operations were delayed and disrupted. Rear area bases were infiltrated to conduct sabotage and terrorist activities. Supplies and equipment were destroyed and casualties were inflicted.

TASK: Conduct Aerial Reconnaissance (34-OPFOR-1007)

**CONDITION:** OPFOR HQ requires intelligence on the location and identification of enemy elements. Aircraft is dispatched to take photographs and conduct a visual inspection of enemy area.

**STANDARD:** Located and photographed enemy positions in assigned sectors, to include: support and storage bases and command and control facilities. Visual checks were conducted when possible. The enemy was not engaged. Priority Intelligence Requests and other Information Requirements were reported to OPFOR HQ.

TASK: Disrupt Enemy Movement and Operations Using Tactical Nuclear Weapons (34-OPFOR-1002)

**CONDITION:** Orders have been received to use tactical nuclear weapons in the enemy's rear. Key locations have been identified.

**STANDARD:** Tactical nuclear missiles were delivered on target. Movement of equipment and supplies was disrupted or delayed to forward areas. Enemy equipment and supplies were destroyed. A high rate of nuclear casualties was inflicted among enemy troops.

TASK: Conduct Hasty Ambush (34-OPFOR-1003)

**CONDITION:** OPFOR element is moving in a concealed area when an enemy element is reported moving along an adjacent route.

**STANDARD:** The ambush site was prepared before the arrival of enemy element. The enemy force was surprised and casualties were inflicted within the designated kill zone. Delayed enemy march element from reaching its specified destination. Withdrew, on order, within two minutes of ambush initiation. Reported results of mission to headquarters.

TASK: Conduct Raid (34-OPFOR-1009)

**CONDITION:** OPFOR element has occupied an objective rally point and has orders to conduct a raid on a rear area base.

**STANDARD:** Enemy forces were surprised. Assaulted enemy support base and accomplished assigned tasks. Specified equipment and supplies were destroyed. Decisive engagement was avoided. All personnel were withdrawn from the area within the prescribed time. The collected intelligence data satisfied the Priority Intelligence Requirements.

TASK: Conduct Deliberate Ambush (34-OPFOR-1004)

**CONDITION:** OPFOR element is operating along an enemy major supply route. Intelligence has reported an enemy convoy approaching the element. Headquarters has ordered complete destruction of the march element. The march element is approximately fifteen minutes from the ambush point. OPFOR element possesses automatic weapons, anti-armor weapons, and command detonated mines.

**STANDARD:** Prepared ambush site before arrival of enemy convoy. Surprised enemy forces. Forced enemy march element to halt in kill zone. Killed, wounded, or captured enemy personnel and destroyed all vehicles and equipment. Consolidated and withdrew from the area on order. Results of the mission were reported to headquarters.

**ELEMENTS:** ANAL & CTRL ELEM HQ 3 SATCOMM TEAMS

TASK: Prepare the AN/TSQ-190 (V) for Operation (Trojan Spirit) (34-4-1202)

(<u>FM 34-10</u>) (FM 34-1)

**ITERATION:** 1 2 3 4 5 M (Circle)

COMMANDER/LEADER ASSESSMENT: T P U (Circle)

**CONDITIONS:** The communications central team, supporting the analysis and control element, has established an operational site. Hazards such as a nuclear, biological, or chemical environment, night and limited visibility problems, inclement weather, and opposing force may exist. Some iterations of this task should be performed in MOPP4.

TASK STANDARDS: Prepared all equipment and became operational within 30 minutes.

TASK STEPS AND PERFORMANCE MEASURES	GO	NO-GO
Prepare the AN/TSQ-190(V) for operation.     a. Acquire the satellite.     b. Communicate with SPACENET and fine tune signal.     c. Communicate with Ft. Belvoir for crypto link.     d. Monitor the mobile antenna platform/satellite tracking equipment.     e. Monitor the transmit/receive carrier signal level.		
<ol> <li>Prepare the primary heavy shelter equipment for operation.</li> <li>a. Operate the UNIX workstation.</li> <li>b. Operate the digital voice compression telephone.</li> <li>c. Operate the 9100A facsimile.</li> <li>d. Operate the HP 1200/PS printer.</li> </ol>		
<ul> <li>3. Connect external connections.</li> <li>a. Configure the remote workstation.</li> <li>b. Configure the remote notebook computer.</li> <li>c. Configure the red sensitive compartmented information external subscriber.</li> <li>d. Configure the black external subscriber.</li> <li>e. Configure the red collateral external subscriber.</li> <li>f. Configure the black collateral subscriber.</li> <li>g. Configure the ultra high frequency satellite communications system.</li> </ul>		

TASK PERFORMANCE / EVALUATION SUMMARY BLOCK							
ITERATION	1	2	3	4	5	М	TOTAL
TOTAL TASK STEPS EVALUATED							
TOTAL TASK STEPS "GO"							
TRAINING STATUS "GO"/"NO-GO"							

<sup>&</sup>quot;\*" indicates a leader task step.

Task Number	Task Title	References
850-001-2000(SL2)	Employ Accident Prevention Measures and	STP 21-24-SMCT
	Risk Mgt Process	
850-001-3001(SL3)	Control Mission Safety Hazard	STP 21-24-SMCT

## SUPPORTING COLLECTIVE TASKS: NONE

## **OPFOR TASKS AND STANDARDS**

**TASK:** Conduct Air Attacks (34-OPFOR-1006)

**CONDITION:** OPFOR elements in the rear area have forwarded the coordinates of enemy facilities/elements. OPFOR aircraft have been dispatched to attack enemy installations or convoys.

**STANDARD:** Support sites, command and control facilities, and/or convoys were located. Attack runs on designated targets were conducted. Enemy equipment, supplies, and vehicles were destroyed and enemy personnel were killed.

**TASK:** Disrupt Enemy Movement and Operations Using Persistent and Non-Persistent Chemical Weapons (34-OPFOR-1001)

**CONDITION:** Conventional artillery weapons or aircraft are available to deliver chemical weapons. Routes and key bases in the rear area have been selected.

**STANDARD:** Chemical agents were delivered into targeted areas. The movement of enemy supplies and equipment to forward areas was delayed by disrupting command and control systems. Enemy movement was successfully channeled into predesignated ambush areas. Enemy supplies and equipment were contaminated. A high rate of casualties were inflicted on enemy forces.

TASK: Conduct Aerial Reconnaissance (34-OPFOR-1007)

**CONDITION:** OPFOR HQ requires intelligence on the location and identification of enemy elements. Aircraft is dispatched to take photographs and conduct a visual inspection of enemy area.

**STANDARD:** Located and photographed enemy positions in assigned sectors, to include: support and storage bases and command and control facilities. Visual checks were conducted when possible. The enemy was not engaged. Priority Intelligence Requests and other Information Requirements were reported to OPFOR HQ.

**TASK:** Disrupt Enemy Movement and Operations Using Tactical Nuclear Weapons (34-OPFOR-1002)

**CONDITION:** Orders have been received to use tactical nuclear weapons in the enemy's rear. Key locations have been identified.

**STANDARD:** Tactical nuclear missiles were delivered on target. Movement of equipment and supplies was disrupted or delayed to forward areas. Enemy equipment and supplies were destroyed. A high rate of nuclear casualties was inflicted among enemy troops.

TASK: Conduct Hasty Ambush (34-OPFOR-1003)

**CONDITION:** OPFOR element is moving in a concealed area when an enemy element is reported moving along an adjacent route.

**STANDARD:** The ambush site was prepared before the arrival of enemy element. The enemy force was surprised and casualties were inflicted within the designated kill zone. Delayed enemy march element from reaching its specified destination. Withdrew, on order, within two minutes of ambush initiation. Reported results of mission to headquarters.

TASK: Conduct Raid (34-OPFOR-1009)

**CONDITION:** OPFOR element has occupied an objective rally point and has orders to conduct a raid on a rear area base.

**STANDARD:** Enemy forces were surprised. Assaulted enemy support base and accomplished assigned tasks. Specified equipment and supplies were destroyed. Decisive engagement was avoided. All personnel were withdrawn from the area within the prescribed time. The collected intelligence data satisfied the Priority Intelligence Requirements.

**ELEMENT: ELINT/IMAGERY ANAL TM** 

**TASK:** Conduct Mobile Integrated Tactical Terminal (MITT) Operations Within the ACE (34-4-1700) (FM 34-10)

ITERATION: 1 2 3 4 5 M (Circle)

COMMANDER/LEADER ASSESSMENT: T P U (Circle)

**CONDITIONS:** The division is supported by corps and echelons above corps intelligence collection assets. The mobile integrated tactical terminal is employed in a tactical environment and is part of the multi-echelon system of systems used by both higher and subordinate elements. Some iterations of this task should be performed in MOPP4.

**TASK STANDARDS:** Became operational within two hours and established communications with higher and adjacent organizations.

TASK STEPS AND PERFORMANCE MEASURES	GO	NO-GO
Prepare the mobile integrated tactical terminal for operation.     a. Perform utility functions on the mobile integrated tactical terminal analyst workstation.     b. Establish power source (generator or commercial).     c. Acquire satellite feed.     d. Establish communications with CCS.     e. Create operational defaults.		
<ol> <li>Conduct Electronic Intelligence (ELINT) processing operations.         <ul> <li>a. Create database characteristics.</li> <li>b. Establish ELINT report disposition rules.</li> <li>c. Target incoming ELINT messages to specified database.</li> <li>d. Map incoming ELINT messages to specified database.</li> <li>e. Enter new ELINT data into existing databases.</li> <li>f. Create an ELINT immediate response filter.</li> <li>g. Prepare an ELINT Query Report for transmission.</li> <li>h. Transmit the ELINT Query Report.</li> <li>i. Generate a digital image on analyst workstation.</li> </ul> </li> </ol>		
3. Conduct Imagery Intelligence (IMINT) processing operations.  a. Process request for information messages.  b. Establish IMINT report disposition rules.  c. Generate an exploitation requirement.  d. Correlate IMINT messages into existing databases.  e. Enter new IMINT data into existing data files.  f. Create an IMINT immediate response filter.  g. Prepare an IMINT query report for transmission.  h. Transmit the IMINT query report.  i. Configure imagery communications parameters to receive imagery files.  j. Configure imagery communications parameters to transmit imagery files.  k. Perform imagery manipulation operations.  l. Generate a video image on the analyst workstation.		

TASK PERFORMANCE / EVALUATION SUMMARY BLOCK							
ITERATION	1	2	3	4	5	M	TOTAL
TOTAL TASK STEPS EVALUATED							
TOTAL TASK STEPS "GO"							
TRAINING STATUS "GO"/"NO-GO"							

<sup>&</sup>quot;\*" indicates a leader task step.

Task Number	Task Title	References
850-001-2000(SL2)	Employ Accident Prevention Measures and	STP 21-24-SMCT
	Risk Mgt Process	
850-001-3001(SL3)	Control Mission Safety Hazard	STP 21-24-SMCT

## SUPPORTING COLLECTIVE TASKS: NONE

#### **OPFOR TASKS AND STANDARDS**

**TASK:** Conduct Air Attacks (34-OPFOR-1006)

**CONDITION:** OPFOR elements in the rear area have forwarded the coordinates of enemy facilities/elements. OPFOR aircraft have been dispatched to attack enemy installations or convoys.

**STANDARD:** Support sites, command and control facilities, and/or convoys were located. Attack runs on designated targets were conducted. Enemy equipment, supplies, and vehicles were destroyed and enemy personnel were killed.

**TASK:** Disrupt Enemy Movement and Operations Using Persistent and Non-Persistent Chemical Weapons (34-OPFOR-1001)

**CONDITION:** Conventional artillery weapons or aircraft are available to deliver chemical weapons. Routes and key bases in the rear area have been selected.

**STANDARD:** Chemical agents were delivered into targeted areas. The movement of enemy supplies and equipment to forward areas was delayed by disrupting command and control systems. Enemy movement was successfully channeled into predesignated ambush areas. Enemy supplies and equipment were contaminated. A high rate of casualties were inflicted on enemy forces.

TASK: Conduct Aerial Reconnaissance (34-OPFOR-1007)

**CONDITION:** OPFOR HQ requires intelligence on the location and identification of enemy elements. Aircraft is dispatched to take photographs and conduct a visual inspection of enemy area.

**STANDARD:** Located and photographed enemy positions in assigned sectors, to include: support and storage bases and command and control facilities. Visual checks were conducted when possible. The enemy was not engaged. Priority Intelligence Requests and other Information Requirements were reported to OPFOR HQ.

TASK: Disrupt Enemy Movement and Operations Using Tactical Nuclear Weapons (34-OPFOR-1002)

**CONDITION:** Orders have been received to use tactical nuclear weapons in the enemy's rear. Key locations have been identified.

**STANDARD:** Tactical nuclear missiles were delivered on target. Movement of equipment and supplies was disrupted or delayed to forward areas. Enemy equipment and supplies were destroyed. A high rate of nuclear casualties was inflicted among enemy troops.

**TASK:** Conduct Electronic Warfare (34-OPFOR-1012)

**CONDITION:** OPFOR employs collection and direction finding assets (ground and air), to monitor and locate enemy forces.

**STANDARD:** The positions of enemy command, intelligence, and logistics units were located. The locations of the positions were forwarded to OPFOR headquarters. Jamming signals were used against enemy radio receivers. Enemy radio nets were monitored and all information of intelligence value was reported to OPFOR HQ.

TASK: Conduct Raid (34-OPFOR-1009)

**CONDITION:** OPFOR element has occupied an objective rally point and has orders to conduct a raid on a rear area base.

**STANDARD:** Enemy forces were surprised. Assaulted enemy support base and accomplished assigned tasks. Specified equipment and supplies were destroyed. Decisive engagement was avoided. All personnel were withdrawn from the area within the prescribed time. The collected intelligence data satisfied the Priority Intelligence Requirements.

**ELEMENT: ELINT/IMAGERY ANAL TM** 

**TASK:** Emplace the Mobile Integrated Tactical Terminal (MITT) Within the ACE (34-4-1701) (FM 34-10)

ITERATION: 1 2 3 4 5 M (Circle)

COMMANDER/LEADER ASSESSMENT: T P U (Circle)

**CONDITIONS:** Given the corps and division operation or fragmentation order, approved plans to redeploy the analysis and control element and its supporting mobile integrated tactical terminal, and a selected site, tactically redeploy to the new division main command post and establish the mobile integrated tactical terminal within the analysis and control element. Some iterations of this task should be performed in MOPP4.

**TASK STANDARDS:** Unloaded and set up the mobile integrated tactical terminal at the new site in its operational configuration in accordance with the unit standing operating procedures. Setup was considered complete when all databases were loaded, communications security equipment was "green", communication links were established, and data transfer was successful.

TASK STEPS AND PERFORMANCE MEASURES	GO	NO-GO
<ol> <li>Ensure the operational continuity and recovery procedures for the loss of contact with current operations while the Mobile Integrated Tactical Terminal (MITT) moves.</li> </ol>		
<ol> <li>Configure the MITT and become operational.         <ul> <li>Identify projected location on map, considering mission, enemy, terrain, troops - time and MITT-unique communications connectivity requirements.</li> <li>Prepare the communications subsystem processor for operation.</li> <li>Prepare the MITT analyst workstation for operation.</li> <li>Establish interconnectivity between the analyst workstation and the communications subsystem processor.</li> <li>Prepare all communications security equipment for operation (KIV-7, KY-68, and KGR-96).</li> <li>Prepare the synthesized ultra high frequency computer controlled equipment subsystem for operation.</li> <li>Initialize communications with the enhanced tactical user's terminal and/or advanced electronic intelligence processing data system.</li> <li>Access the global positioning system.</li> <li>Prepare the tactical exploitation of national capabilities guard for operation.</li> <li>Establish interconnectivity between the tactical exploitation of national capabilities guard, analyst workstation, Trojan Spirit II (for joint worldwide information communications system connectivity) and/or the multiple subscriber equipment/tactical packet network.</li> </ul> </li> <li>Prepare the chariot terminal for operation.</li> </ol>		

TASK PERFORMANCE / EVALUATION SUMMARY BLOCK							
ITERATION	1	2	3	4	5	M	TOTAL
TOTAL TASK STEPS EVALUATED							
TOTAL TASK STEPS "GO"							
TRAINING STATUS "GO"/"NO-GO"							

<sup>&</sup>quot;\*" indicates a leader task step.

Task Number	Task Title	References
071-326-3013(SL3)	CONDUCT A TACTICAL ROAD MARCH	STP 21-24-SMCT
071-329-1019(SL2)	Use a Map Overlay	STP 21-24-SMCT
071-329-1030(SL1)	Navigate from One Point on the Ground to Another Point While Mounted	STP 21-1-SMCT
091-CLT-4029(SL2)	Supervise Preventive Maintenance Checks and Services (PMCS)	STP 21-24-SMCT
101-92Y-0006(SL2)	Inspect equipment for accountability, cleanliness, and serviceability	STP 21-24-SMCT
113-637-2001(SL1)	Communicate via a Tactical Radio	STP 21-1-SMCT
850-001-2000(SL2)	Employ Accident Prevention Measures and Risk Mgt Process	STP 21-24-SMCT
850-001-3001(SL3)	Control Mission Safety Hazard	STP 21-24-SMCT

## SUPPORTING COLLECTIVE TASKS: NONE

## **OPFOR TASKS AND STANDARDS**

TASK: Conduct Air Attacks (34-OPFOR-1006)

**CONDITION:** OPFOR elements in the rear area have forwarded the coordinates of enemy facilities/elements. OPFOR aircraft have been dispatched to attack enemy installations or convoys.

**STANDARD:** Support sites, command and control facilities, and/or convoys were located. Attack runs on designated targets were conducted. Enemy equipment, supplies, and vehicles were destroyed and enemy personnel were killed.

**TASK:** Disrupt Enemy Movement and Operations Using Persistent and Non-Persistent Chemical Weapons (34-OPFOR-1001)

**CONDITION:** Conventional artillery weapons or aircraft are available to deliver chemical weapons. Routes and key bases in the rear area have been selected.

**STANDARD:** Chemical agents were delivered into targeted areas. The movement of enemy supplies and equipment to forward areas was delayed by disrupting command and control systems. Enemy movement was successfully channeled into predesignated ambush areas. Enemy supplies and equipment were contaminated. A high rate of casualties were inflicted on enemy forces.

TASK: Conduct Aerial Reconnaissance (34-OPFOR-1007)

**CONDITION:** OPFOR HQ requires intelligence on the location and identification of enemy elements. Aircraft is dispatched to take photographs and conduct a visual inspection of enemy area.

**STANDARD:** Located and photographed enemy positions in assigned sectors, to include: support and storage bases and command and control facilities. Visual checks were conducted when possible. The enemy was not engaged. Priority Intelligence Requests and other Information Requirements were reported to OPFOR HQ.

**TASK:** Disrupt Enemy Movement and Operations Using Tactical Nuclear Weapons (34-OPFOR-1002)

**CONDITION:** Orders have been received to use tactical nuclear weapons in the enemy's rear. Key locations have been identified.

**STANDARD:** Tactical nuclear missiles were delivered on target. Movement of equipment and supplies was disrupted or delayed to forward areas. Enemy equipment and supplies were destroyed. A high rate of nuclear casualties was inflicted among enemy troops.

**TASK:** Conduct Electronic Warfare (34-OPFOR-1012)

**CONDITION:** OPFOR employs collection and direction finding assets (ground and air), to monitor and locate enemy forces.

**STANDARD:** The positions of enemy command, intelligence, and logistics units were located. The locations of the positions were forwarded to OPFOR headquarters. Jamming signals were used against enemy radio receivers. Enemy radio nets were monitored and all information of intelligence value was reported to OPFOR HQ.

TASK: Conduct Hasty Ambush (34-OPFOR-1003)

**CONDITION:** OPFOR element is moving in a concealed area when an enemy element is reported moving along an adjacent route.

**STANDARD:** The ambush site was prepared before the arrival of enemy element. The enemy force was surprised and casualties were inflicted within the designated kill zone. Delayed enemy march element from reaching its specified destination. Withdrew, on order, within two minutes of ambush initiation. Reported results of mission to headquarters.

TASK: Conduct Raid (34-OPFOR-1009)

**CONDITION:** OPFOR element has occupied an objective rally point and has orders to conduct a raid on a rear area base.

**STANDARD:** Enemy forces were surprised. Assaulted enemy support base and accomplished assigned tasks. Specified equipment and supplies were destroyed. Decisive engagement was avoided. All personnel were withdrawn from the area within the prescribed time. The collected intelligence data satisfied the Priority Intelligence Requirements.

**TASK:** Conduct Deliberate Ambush (34-OPFOR-1004)

**CONDITION:** OPFOR element is operating along an enemy major supply route. Intelligence has reported an enemy convoy approaching the element. Headquarters has ordered complete destruction of the march element. The march element is approximately fifteen minutes from the ambush point. OPFOR element possesses automatic weapons, anti-armor weapons, and command detonated mines.

**STANDARD:** Prepared ambush site before arrival of enemy convoy. Surprised enemy forces. Forced enemy march element to halt in kill zone. Killed, wounded, or captured enemy personnel and destroyed all vehicles and equipment. Consolidated and withdrew from the area on order. Results of the mission were reported to headquarters.

**ELEMENT: ELINT/IMAGERY ANAL TM** 

**TASK:** Displace the Mobile Integrated Tactical Terminal (MITT) (34-4-1702)

(<u>FM 34-10</u>)

ITERATION: 1 2 3 4 5 M (Circle)

COMMANDER/LEADER ASSESSMENT: T P U (Circle)

**CONDITIONS:** Given the corps operation or fragmentation order, appropriate tools, and load plans, displace the mobile integrated tactical terminal in conjunction with the remainder of the division main command post. Displace the mobile integrated tactical terminal with one of two separate elements of the analysis and control element to maintain mission continuity. Some iterations of this task should be performed in MOPP4.

**TASK STANDARDS:** Loaded and moved the mobile integrated tactical terminal in accordance with the division analysis and control element standing operating procedure, the division load plan, and the unit standing operating instructions. Half the analysis and control element remained stationary continuing operations, while the other half was displaced. When the displaced half was operational, the stationary half moved to the new site.

TASK STEPS AND PERFORMANCE MEASURES	GO	NO-GO
<ul> <li>* 1. Plan Mobile Integrated Tactical Terminal (MITT) displacement.</li> <li>a. Disconnect the communications security equipment (KIV-7 and KGR-96).</li> <li>b. Terminate the communications subsystem processor.</li> <li>c. Terminate MITT analyst workstation operations.</li> <li>d. Terminate MITT analyst workstation file server operations.</li> <li>e. Shutdown and disconnect the synthesized ultra high frequency computer controlled equipment subsystem radio system.</li> <li>f. Terminate tactical exploitation of national capabilities guard operations.</li> <li>g. Notify corps tactical exploitation of national capabilities section and any subscribers.</li> <li>h. Terminate chariot operations.</li> </ul>		
2. Displace the MITT.		
<ol> <li>Conduct MITT on-the-move operations (use of a laptop will allow tactical electronic intelligence messages to be read while moving).</li> </ol>		

TASK PERFORMANCE / EVALUATION SUMMARY BLOCK							
ITERATION 1 2 3 4 5 M TOTAL							TOTAL
TOTAL TASK STEPS EVALUATED							
TOTAL TASK STEPS "GO"							
TRAINING STATUS "GO"/"NO-GO"							

<sup>&</sup>quot;\*" indicates a leader task step.

Task Number	Task Title	References
301-371-1050(SL1)	IMPLEMENT OPERATIONS SECURITY	STP 21-1-SMCT
	(OPSEC) MEASURES	
301-371-1052(SL1)	PROTECT CLASSIFIED INFORMATION	STP 21-1-SMCT
	AND MATERIAL	
551-88M-0005(SL1)	Operate a Vehicle in a Convoy	STP 21-1-SMCT
850-001-2000(SL2)	Employ Accident Prevention Measures and	STP 21-24-SMCT
	Risk Mgt Process	
850-001-3001(SL3)	Control Mission Safety Hazard	STP 21-24-SMCT
850-001-4001(SL4)	Integrate Risk Mgt Into Platoon	STP 21-24-SMCT

## SUPPORTING COLLECTIVE TASKS: NONE

#### **OPFOR TASKS AND STANDARDS**

TASK: Conduct Air Attacks (34-OPFOR-1006)

**CONDITION:** OPFOR elements in the rear area have forwarded the coordinates of enemy facilities/elements. OPFOR aircraft have been dispatched to attack enemy installations or convoys.

**STANDARD:** Support sites, command and control facilities, and/or convoys were located. Attack runs on designated targets were conducted. Enemy equipment, supplies, and vehicles were destroyed and enemy personnel were killed.

**TASK:** Disrupt Enemy Movement and Operations Using Persistent and Non-Persistent Chemical Weapons (34-OPFOR-1001)

**CONDITION:** Conventional artillery weapons or aircraft are available to deliver chemical weapons. Routes and key bases in the rear area have been selected.

**STANDARD:** Chemical agents were delivered into targeted areas. The movement of enemy supplies and equipment to forward areas was delayed by disrupting command and control systems. Enemy movement was successfully channeled into predesignated ambush areas. Enemy supplies and equipment were contaminated. A high rate of casualties were inflicted on enemy forces.

TASK: Conduct Aerial Reconnaissance (34-OPFOR-1007)

**CONDITION:** OPFOR HQ requires intelligence on the location and identification of enemy elements. Aircraft is dispatched to take photographs and conduct a visual inspection of enemy area.

**STANDARD:** Located and photographed enemy positions in assigned sectors, to include: support and storage bases and command and control facilities. Visual checks were conducted when possible. The enemy was not engaged. Priority Intelligence Requests and other Information Requirements were reported to OPFOR HQ.

TASK: Disrupt Enemy Movement and Operations Using Tactical Nuclear Weapons (34-OPFOR-1002)

**CONDITION:** Orders have been received to use tactical nuclear weapons in the enemy's rear. Key locations have been identified.

**STANDARD:** Tactical nuclear missiles were delivered on target. Movement of equipment and supplies was disrupted or delayed to forward areas. Enemy equipment and supplies were destroyed. A high rate of nuclear casualties was inflicted among enemy troops.

**TASK:** Conduct Hasty Ambush (34-OPFOR-1003)

**CONDITION:** OPFOR element is moving in a concealed area when an enemy element is reported moving along an adjacent route.

**STANDARD:** The ambush site was prepared before the arrival of enemy element. The enemy force was surprised and casualties were inflicted within the designated kill zone. Delayed enemy march element from reaching its specified destination. Withdrew, on order, within two minutes of ambush initiation. Reported results of mission to headquarters.

TASK: Conduct Raid (34-OPFOR-1009)

**CONDITION:** OPFOR element has occupied an objective rally point and has orders to conduct a raid on a rear area base.

**STANDARD:** Enemy forces were surprised. Assaulted enemy support base and accomplished assigned tasks. Specified equipment and supplies were destroyed. Decisive engagement was avoided. All personnel were withdrawn from the area within the prescribed time. The collected intelligence data satisfied the Priority Intelligence Requirements.

TASK: Conduct Deliberate Ambush (34-OPFOR-1004)

**CONDITION:** OPFOR element is operating along an enemy major supply route. Intelligence has reported an enemy convoy approaching the element. Headquarters has ordered complete destruction of the march element. The march element is approximately fifteen minutes from the ambush point. OPFOR element possesses automatic weapons, anti-armor weapons, and command detonated mines.

**STANDARD:** Prepared ambush site before arrival of enemy convoy. Surprised enemy forces. Forced enemy march element to halt in kill zone. Killed, wounded, or captured enemy personnel and destroyed all vehicles and equipment. Consolidated and withdrew from the area on order. Results of the mission were reported to headquarters.

**ELEMENTS: INTEL PROCESSING TEAM** 

3 INTEL PROCESS TMS

3 INTEL PROCESSING TEAMS

**TASK:** Establish the Common Ground Station (CGS) Site (34-5-0050)

(FM 34-10) (FM 34-10-2) (FM 34-25) (FM 34-25-1) (FM 34-25-1A) (FM 34-40-3)

(FM 34-40-9) (FM 34-80)

**ITERATION:** 1 2 3 4 5 M (Circle)

COMMANDER/LEADER ASSESSMENT: T P U (Circle)

**CONDITIONS:** The common ground station team is deployed in support of tactical operations. Hazards such as a nuclear, biological, or chemical environment, limited visibility, night, inclement weather, and opposing force may exist. Some iterations of this task should be performed in MOPP4.

**TASK STANDARDS:** The common ground station team arrived at its new location by the time specified in the operations order. The site was operational, without camouflage, within the commander's time requirements. The common ground station team performed preventive maintenance checks and services identifying and reporting all deficiencies. (Camouflage setup is dependent upon time available prior to start of mission but should be completed within one hour.)

TASK STEPS AND PERFORMANCE MEASURES	GO	NO-GO
<ul> <li>* 1. The team chief and NCOIC perform site selection in accordance with standards established by the commander, tactical standing operating procedures, and technical manual.</li> </ul>		
<ol> <li>Setup the system.         <ul> <li>Emplace generator.</li> <li>Install leveling legs.</li> <li>Drop trailer 3rd wheel.</li> <li>Set trailer brakes.</li> <li>Remove trailer chains.</li> <li>Unhook towing pintle.</li> <li>Raise trailer 3rd wheel.</li> <li>Signal "OK" to driver when clear.</li> </ul> </li> <li>Remain in trucks.         <ul> <li>Set both emergency brakes.</li> <li>Depress both foot brakes.</li> </ul> </li> <li>Emplace support trailer.         <ul> <li>Install leveling legs.</li> <li>Drop trailer 3rd wheel.</li> <li>Remove trailer chains.</li> <li>Unhook towing pintle.</li> <li>Raise trailer 3rd wheel.</li> <li>Signal "OK" to driver when clear.</li> </ul> </li> </ol>		
<ul> <li>3. Emplace trucks.</li> <li>a. Drive to pre-selected site.</li> <li>b. Park on level ground.</li> <li>c. Set emergency brake.</li> <li>d. Turn off engine and lights.</li> <li>e. Place chock blocks under the tires.</li> </ul>		

TASK STEPS AND PERFORMANCE MEASURES	GO	NO-GO
4. Once the chock has been placed under the tires the following team actions will		
be performed:		
a. Prepare generator for operation.		
(1) Level generators.		
(2) Remove grounding equipment.		
(3) Remove fuel cans/fire extinguisher.		
(4) Ground both generators.		
b. Prepare trucks for operations.		
(1) Remove/install ladders.		
(2) Remove grounding equipment.		
(3) Remove air conditioner covers.		
(4) Install antennas.		
(5) Ground both trucks.		
(6) Give "OK" signal after both are grounded.		
c. Prepare support element equipment.		
(1) Remove surveillance control data link antenna from the carrying case.		
(2) Take carrying case to support truck.		
(3) Lower the mast assembly.		
(4) Install the surveillance control data link antenna.		
(5) Install the surveillance control data link cable to the antenna and		
mission truck.		
(6) Raise the mast.		
d. Connect and operate the generator.		
<ul><li>(1) Take both power cables to trucks, connect power cables, then give "OK" signal.</li></ul>		
(2) After giving the "OK" signal, start both generators in accordance with		
the technical manual.		
(3) Toggle close/open circuit to closed.		
e. Power up the mission shelter.		
<ol> <li>After power is applied, power up the mission shelter in accordance with the technical manual.</li> </ol>		
(2) Turn on/initialize mission equipment in accordance with the technical		
manual.		
f. Power up support shelter.		
(1) Power up the support shelter (at the support truck) in accordance with		
the technical manual.		
(2) Install the surveillance control data link power cable.		
(3) Toggle the extend/retract mast control to extend.		
(4) Extend the mast as needed.		
5. Camouflage the site.		

TASK PERFORMANCE / EVALUATION SUMMARY BLOCK							
ITERATION	1	2	3	4	5	M	TOTAL
TOTAL TASK STEPS EVALUATED							
TOTAL TASK STEPS "GO"							
TRAINING STATUS "GO"/"NO-GO"							

<sup>&</sup>quot;\*" indicates a leader task step.

SUPPORTING INDIVIDUAL TASKS: NONE

## SUPPORTING COLLECTIVE TASKS: NONE

#### **OPFOR TASKS AND STANDARDS**

**TASK:** Disrupt Enemy Movement and Operations Using Persistent and Non-Persistent Chemical Weapons (34-OPFOR-1001)

**CONDITION:** Conventional artillery weapons or aircraft are available to deliver chemical weapons. Routes and key bases in the rear area have been selected.

**STANDARD:** Chemical agents were delivered into targeted areas. The movement of enemy supplies and equipment to forward areas was delayed by disrupting command and control systems. Enemy movement was successfully channeled into predesignated ambush areas. Enemy supplies and equipment were contaminated. A high rate of casualties were inflicted on enemy forces.

TASK: Attack (34-OPFOR-1010)

**CONDITION:** Enemy rear area support base has been located. PIR's and other intelligence requirements have been obtained by OPFOR patrols. Element has automatic and anti-armor weapons, and light mortars. Element is approximately the size of two platoons.

**STANDARD:** An attack plan was developed. An attack was initiated using a scheme of maneuver that exploited enemy flanks, gaps, and weaknesses. Covered and concealed routes were used to approach enemy areas. Employed indirect fire to support attack. Penetrated enemy defenses. Destroyed equipment and supplies, inflicted casualties, isolated the support base, and blocked reinforcements. The enemy unit was forced to displace.

TASK: Conduct Air Attacks (34-OPFOR-1006)

**CONDITION:** OPFOR elements in the rear area have forwarded the coordinates of enemy facilities/elements. OPFOR aircraft have been dispatched to attack enemy installations or convoys.

**STANDARD:** Support sites, command and control facilities, and/or convoys were located. Attack runs on designated targets were conducted. Enemy equipment, supplies, and vehicles were destroyed and enemy personnel were killed.

TASK: Conduct Terrorist and Saboteur Attacks (34-OPFOR-1013)

**CONDITION:** OPFOR dispatches small team(s) into enemy rear area to disrupt support operations.

**STANDARD:** Rear support bases and command and control facilities were located. Rear area support operations were delayed and disrupted. Rear area bases were infiltrated to conduct sabotage and terrorist activities. Supplies and equipment were destroyed and casualties were inflicted.

**TASK:** Disrupt Friendly Defensive Operations (34-OPFOR-1014)

**CONDITION:** Friendly forces are establishing local defensive positions and obstacles. OPFOR element receives orders to harass and disrupt these efforts. OPFOR has offensive air support and NBC weapons available.

**STANDARD:** OPFOR element located and penetrated friendly positions and caused a halt or disruption in work being completed on defenses.

TASK: Conduct Aerial Reconnaissance (34-OPFOR-1007)

**CONDITION:** OPFOR HQ requires intelligence on the location and identification of enemy elements. Aircraft is dispatched to take photographs and conduct a visual inspection of enemy area.

**STANDARD:** Located and photographed enemy positions in assigned sectors, to include: support and storage bases and command and control facilities. Visual checks were conducted when possible. The enemy was not engaged. Priority Intelligence Requests and other Information Requirements were reported to OPFOR HQ.

TASK: Disrupt Enemy Movement and Operations Using Tactical Nuclear Weapons (34-OPFOR-1002)

**CONDITION:** Orders have been received to use tactical nuclear weapons in the enemy's rear. Key locations have been identified.

**STANDARD:** Tactical nuclear missiles were delivered on target. Movement of equipment and supplies was disrupted or delayed to forward areas. Enemy equipment and supplies were destroyed. A high rate of nuclear casualties was inflicted among enemy troops.

TASK: Conduct Hasty Ambush (34-OPFOR-1003)

**CONDITION:** OPFOR element is moving in a concealed area when an enemy element is reported moving along an adjacent route.

**STANDARD:** The ambush site was prepared before the arrival of enemy element. The enemy force was surprised and casualties were inflicted within the designated kill zone. Delayed enemy march element from reaching its specified destination. Withdrew, on order, within two minutes of ambush initiation. Reported results of mission to headquarters.

TASK: Conduct Raid (34-OPFOR-1009)

**CONDITION:** OPFOR element has occupied an objective rally point and has orders to conduct a raid on a rear area base.

**STANDARD:** Enemy forces were surprised. Assaulted enemy support base and accomplished assigned tasks. Specified equipment and supplies were destroyed. Decisive engagement was avoided. All personnel were withdrawn from the area within the prescribed time. The collected intelligence data satisfied the Priority Intelligence Requirements.

TASK: Maintain Contact (34-OPFOR-1011)

**CONDITION:** OPFOR element is tactically engaged with enemy base defense forces. Enemy forces are withdrawing under pressure.

**STANDARD:** The enemy forces were engaged decisively. As the enemy withdrew, the unit or force advanced maintaining contact.

TASK: Conduct Deliberate Ambush (34-OPFOR-1004)

**CONDITION:** OPFOR element is operating along an enemy major supply route. Intelligence has reported an enemy convoy approaching the element. Headquarters has ordered complete destruction of the march element. The march element is approximately fifteen minutes from the ambush point. OPFOR element possesses automatic weapons, anti-armor weapons, and command detonated mines.

**STANDARD:** Prepared ambush site before arrival of enemy convoy. Surprised enemy forces. Forced enemy march element to halt in kill zone. Killed, wounded, or captured enemy personnel and destroyed all vehicles and equipment. Consolidated and withdrew from the area on order. Results of the mission were reported to headquarters.

ELEMENTS: INTEL PROCESSING TEAM
3 INTEL PROCESS TMS
3 INTEL PROCESSING TEAMS

**TASK:** Conduct Common Ground Station (CGS) Pre-Mission Activities (34-5-0051) (FM 34-80) (FM 34-10) (FM 34-25-1) (FM 34-25-1A) (FM 34-40-3)

(FM 34-8)

ITERATION: 1 2 3 4 5 M (Circle)

COMMANDER/LEADER ASSESSMENT: T P U (Circle)

**CONDITIONS:** The common ground station is operational. The common ground station team has received a pre-mission briefing from the supported commander on the area of interest and has been provided secure communication codes. The team is prepared to provide imagery information to the tactical commander through use of common ground station hardware and software. Some iterations of this task should be performed in MOPP4.

**TASK STANDARDS:** The common ground station team prepared all equipment with secure codes, operating parameters, and frequencies to support the mission. The team established a data link.

TASK STEPS AND PERFORMANCE MEASURES	GO	NO-GO
Enter all frequencies, call signs, HOPSETS, and crypto for the following:     a. VRC-92A.		
(1) command net.		
(2) Common ground stations:		
(a) Next higher headquarters		
(b) Sister headquarters		
(c) Next lower headquarters		
( d) Resupply, maintenance		
( e) Fire support officer ( f) Intelnet		
( g) Air Force liaison officer		
b. VRC-83:		
(1) Word of the day		
(2) Call signs		
(3) Frequencies		
c. Joint surveillance target attack radar system:		
(1) KGV-8 crypto		
(2) Orbit 1		
(3) Orbit 2		
(4) GRCA		
(5) Time		
(6) Call signs		
d. Secure data up-link:		
(1) Fixed frequency or spectrum shift		
(2) Down-link		
(3) Fixed frequency or spectrum shift		
(4) Ground data terminal address		
(5) Time constant		
(6) Short code		
(7) Long code		
e. AFATDS - complete entire panel set.	I	

TASK STEPS AND PERFORMANCE MEASURES	GO	NO-GO
f. All source analysis system-remote work station - complete entire panel set.		
g. Satellite communications - complete entire panel set:		
(1) PRC-140		
(2) KG-84		
(3) TROJAN Spirit		
(4) Commander's tactical terminal		
(5) Unmanned aerial vehicle		

TASK PERFORMANCE / EVALUATION SUMMARY BLOCK							
ITERATION	1	2	3	4	5	M	TOTAL
TOTAL TASK STEPS EVALUATED							
TOTAL TASK STEPS "GO"							
TRAINING STATUS "GO"/"NO-GO"							

<sup>&</sup>quot;\*" indicates a leader task step.

Task Number	Task Title	References
113-573-8006	USE AN AUTOMATED SIGNAL OPERATION	STP 21-24-SMCT
	INSTRUCTION (SOI)	
113-637-2001(SL1)	Communicate via a Tactical Radio	STP 21-1-SMCT

## SUPPORTING COLLECTIVE TASKS: NONE

#### **OPFOR TASKS AND STANDARDS**

**TASK:** Conduct Electronic Warfare (34-OPFOR-1012)

**CONDITION:** OPFOR employs collection and direction finding assets (ground and air), to monitor and locate enemy forces.

**STANDARD:** The positions of enemy command, intelligence, and logistics units were located. The locations of the positions were forwarded to OPFOR headquarters. Jamming signals were used against enemy radio receivers. Enemy radio nets were monitored and all information of intelligence value was reported to OPFOR HQ.

**TASK:** Disrupt Enemy Movement and Operations Using Persistent and Non-Persistent Chemical Weapons (34-OPFOR-1001)

**CONDITION:** Conventional artillery weapons or aircraft are available to deliver chemical weapons. Routes and key bases in the rear area have been selected.

**STANDARD:** Chemical agents were delivered into targeted areas. The movement of enemy supplies and equipment to forward areas was delayed by disrupting command and control systems. Enemy movement was successfully channeled into predesignated ambush areas. Enemy supplies and equipment were contaminated. A high rate of casualties were inflicted on enemy forces.

TASK: Conduct Aerial Reconnaissance (34-OPFOR-1007)

**CONDITION:** OPFOR HQ requires intelligence on the location and identification of enemy elements. Aircraft is dispatched to take photographs and conduct a visual inspection of enemy area.

**STANDARD:** Located and photographed enemy positions in assigned sectors, to include: support and storage bases and command and control facilities. Visual checks were conducted when possible. The enemy was not engaged. Priority Intelligence Requests and other Information Requirements were reported to OPFOR HQ.

TASK: Disrupt Enemy Movement and Operations Using Tactical Nuclear Weapons (34-OPFOR-1002)

**CONDITION:** Orders have been received to use tactical nuclear weapons in the enemy's rear. Key locations have been identified.

**STANDARD:** Tactical nuclear missiles were delivered on target. Movement of equipment and supplies was disrupted or delayed to forward areas. Enemy equipment and supplies were destroyed. A high rate of nuclear casualties was inflicted among enemy troops.

**ELEMENTS: 3 INTEL PROCESS TMS** 

INTEL PROCESSING TEAM 3 INTEL PROCESSING TEAMS

TASK: Conduct Common Ground Station (CGS) Mission Activities (34-5-0052)

(<u>FM 34-25-1</u>) (FM 34-10) (FM 34-10-2) (FM 34-25-1A) (FM 34-40-3) (FM 34-8)

(FM 34-80)

ITERATION: 1 2 3 4 5 M (Circle)

COMMANDER/LEADER ASSESSMENT: T P U (Circle)

**CONDITIONS:** The common ground station is operational. The common ground station team has received a premission briefing from the supported commander on the area of interest. The team is prepared to provide imagery information to the tactical commander through use of common ground station hardware and software. Some iterations of this task should be performed in MOPP4.

**TASK STANDARDS:** Combat information, which supported priority intelligence requirements, was transmitted to appropriate units and agencies in near real time.

TASK STEPS AND PERFORMANCE MEASURES	GO	NO-GO
<ol> <li>Request radar service.</li> <li>a. Select proper radar service request to receive necessary imagery.</li> <li>b. Fill in radar service request, giving all required data.</li> <li>c. Send request via data link.</li> <li>d. Receive approval/disapproval message from aircraft.</li> </ol>		
<ul> <li>2. Perform target tracking procedures.</li> <li>a. Select target in proper priority order.</li> <li>b. Fill out description of target and assign priority according to mission brief guidance.</li> <li>c. Complete a size box obtaining and recording strength, length, width, direction of travel, and speed.</li> <li>d. Make target predictions as necessary.</li> <li>e. Set event alarms.</li> <li>f. Establish fences, watchdogs, and other parameters.</li> </ul>		
<ul> <li>3. Receive and display unmanned aerial vehicle imagery.</li> <li>a. Record unmanned aerial vehicle imagery.</li> <li>b. Correlate unmanned aerial vehicle imagery with all other imagery and information received.</li> </ul>		
4. Receive signals intelligence data through the commander's tactical terminal and DB2I exchange.  a. Display and store signals intelligence as tactical reports.  b. Correlate signals intelligence data with all other data collected.		
5. Communicate target information through use of proper reports.		
Receive requests for information from AFATDS and all source analysis system.     a. Record incoming requests for information from supported commander.     b. Respond to requests for information within given time limits.		
7. Maintain communications with the mission aircraft.		

TASK PERFORMANCE / EVALUATION SUMMARY BLOCK							
ITERATION	1	2	3	4	5	M	TOTAL
TOTAL TASK STEPS EVALUATED							
TOTAL TASK STEPS "GO"							
TRAINING STATUS "GO"/"NO-GO"							

<sup>&</sup>quot;\*" indicates a leader task step.

Task Number	Task Title	References
113-637-2001(SL1)	Communicate via a Tactical Radio	STP 21-1-SMCT
301-371-1052(SL1)	PROTECT CLASSIFIED INFORMATION	STP 21-1-SMCT
	AND MATERIAL	

## SUPPORTING COLLECTIVE TASKS: NONE

#### **OPFOR TASKS AND STANDARDS**

**TASK:** Conduct Electronic Warfare (34-OPFOR-1012)

**CONDITION:** OPFOR employs collection and direction finding assets (ground and air), to monitor and locate enemy forces.

**STANDARD:** The positions of enemy command, intelligence, and logistics units were located. The locations of the positions were forwarded to OPFOR headquarters. Jamming signals were used against enemy radio receivers. Enemy radio nets were monitored and all information of intelligence value was reported to OPFOR HQ.

TASK: Attack (34-OPFOR-1010)

**CONDITION:** Enemy rear area support base has been located. PIR's and other intelligence requirements have been obtained by OPFOR patrols. Element has automatic and anti-armor weapons, and light mortars. Element is approximately the size of two platoons.

**STANDARD:** An attack plan was developed. An attack was initiated using a scheme of maneuver that exploited enemy flanks, gaps, and weaknesses. Covered and concealed routes were used to approach enemy areas. Employed indirect fire to support attack. Penetrated enemy defenses. Destroyed equipment and supplies, inflicted casualties, isolated the support base, and blocked reinforcements. The enemy unit was forced to displace.

**TASK:** Disrupt Enemy Movement and Operations Using Persistent and Non-Persistent Chemical Weapons (34-OPFOR-1001)

**CONDITION:** Conventional artillery weapons or aircraft are available to deliver chemical weapons. Routes and key bases in the rear area have been selected.

**STANDARD:** Chemical agents were delivered into targeted areas. The movement of enemy supplies and equipment to forward areas was delayed by disrupting command and control systems. Enemy movement was successfully channeled into predesignated ambush areas. Enemy supplies and equipment were contaminated. A high rate of casualties were inflicted on enemy forces.

TASK: Conduct Aerial Reconnaissance (34-OPFOR-1007)

**CONDITION:** OPFOR HQ requires intelligence on the location and identification of enemy elements. Aircraft is dispatched to take photographs and conduct a visual inspection of enemy area.

**STANDARD:** Located and photographed enemy positions in assigned sectors, to include: support and storage bases and command and control facilities. Visual checks were conducted when possible. The enemy was not engaged. Priority Intelligence Requests and other Information Requirements were reported to OPFOR HQ.

TASK: Disrupt Enemy Movement and Operations Using Tactical Nuclear Weapons (34-OPFOR-1002)

**CONDITION:** Orders have been received to use tactical nuclear weapons in the enemy's rear. Key locations have been identified.

**STANDARD:** Tactical nuclear missiles were delivered on target. Movement of equipment and supplies was disrupted or delayed to forward areas. Enemy equipment and supplies were destroyed. A high rate of nuclear casualties was inflicted among enemy troops.

TASK: Maintain Contact (34-OPFOR-1011)

**CONDITION:** OPFOR element is tactically engaged with enemy base defense forces. Enemy forces are withdrawing under pressure.

**STANDARD:** The enemy forces were engaged decisively. As the enemy withdrew, the unit or force advanced maintaining contact.

**ELEMENTS: 3 INTEL PROCESS TMS** 

INTEL PROCESSING TEAM
3 INTEL PROCESSING TEAMS

TASK: Conduct Common Ground Station (CGS) Post-Mission Activities (34-5-0053)

(<u>FM 34-10</u>) (FM 34-25-1)

(FM 34-25-1A)

ITERATION: 1 2 3 4 5 M (Circle)

COMMANDER/LEADER ASSESSMENT: T P U (Circle)

**CONDITIONS:** The common ground station team is deployed in support of tactical operations. The mission is complete. Some iterations of this task should be performed in MOPP4.

**TASK STANDARDS:** Reviewed all work assignments to ensure there were no outstanding tasks and completed a post-mission analysis of the stored data. An end of mission report was completed and forwarded, all secure codes/data were cleared as appropriate.

TASK STEPS AND PERFORMANCE MEASURES	GO	NO-GO
<ol> <li>Begin post-mission analysis.         <ul> <li>Analyze imagery collected during the mission.</li> <li>Compare new mission imagery with past mission imagery.</li> <li>Note any radical changes in movement patterns in current and past missions.</li> <li>Report all noted changes to the supported commander.</li> <li>Save or purge information on database.</li> <li>Complete end of mission report and pass on to supported commander.</li> </ul> </li> </ol>		
<ol><li>Clear all parameters and codes (commander's tactical terminal hybrid receive only and ground data terminal).</li></ol>		
3. Enter quit panel and log off (record time of shut down in system log).		
4. Clear digital codes from the following equipment:  a. TACFIRE KY-57 and VOICE  b. All source analysis system KY-68  c. Ground data terminal		
5. Clear all KG-84 frequencies.		
6. Clear all radio frequencies.		
7. Notify commander that mission is complete.		

TASK PERFORMANCE / EVALUATION SUMMARY BLOCK							
ITERATION	1	2	3	4	5	М	TOTAL
TOTAL TASK STEPS EVALUATED							
TOTAL TASK STEPS "GO"							
TRAINING STATUS "GO"/"NO-GO"							

<sup>&</sup>quot;\*" indicates a leader task step.

Task NumberTask TitleReferences301-371-1052(SL1)PROTECT CLASSIFIED INFORMATIONSTP 21-1-SMCT

301-371-1052(SL1) PROTECT CLASSIFIED INFORMATION STI

SUPPORTING COLLECTIVE TASKS: NONE

## **OPFOR TASKS AND STANDARDS**

TASK: Conduct Air Attacks (34-OPFOR-1006)

**CONDITION:** OPFOR elements in the rear area have forwarded the coordinates of enemy facilities/elements. OPFOR aircraft have been dispatched to attack enemy installations or convoys.

**STANDARD:** Support sites, command and control facilities, and/or convoys were located. Attack runs on designated targets were conducted. Enemy equipment, supplies, and vehicles were destroyed and enemy personnel were killed.

**TASK:** Disrupt Enemy Movement and Operations Using Persistent and Non-Persistent Chemical Weapons (34-OPFOR-1001)

**CONDITION:** Conventional artillery weapons or aircraft are available to deliver chemical weapons. Routes and key bases in the rear area have been selected.

**STANDARD:** Chemical agents were delivered into targeted areas. The movement of enemy supplies and equipment to forward areas was delayed by disrupting command and control systems. Enemy movement was successfully channeled into predesignated ambush areas. Enemy supplies and equipment were contaminated. A high rate of casualties were inflicted on enemy forces.

TASK: Conduct Aerial Reconnaissance (34-OPFOR-1007)

**CONDITION:** OPFOR HQ requires intelligence on the location and identification of enemy elements. Aircraft is dispatched to take photographs and conduct a visual inspection of enemy area.

**STANDARD:** Located and photographed enemy positions in assigned sectors, to include: support and storage bases and command and control facilities. Visual checks were conducted when possible. The enemy was not engaged. Priority Intelligence Requests and other Information Requirements were reported to OPFOR HQ.

**TASK:** Disrupt Enemy Movement and Operations Using Tactical Nuclear Weapons (34-OPFOR-1002)

**CONDITION:** Orders have been received to use tactical nuclear weapons in the enemy's rear. Key locations have been identified.

**STANDARD:** Tactical nuclear missiles were delivered on target. Movement of equipment and supplies was disrupted or delayed to forward areas. Enemy equipment and supplies were destroyed. A high rate of nuclear casualties was inflicted among enemy troops.

**ELEMENTS: 3 INTEL PROCESS TMS** 

INTEL PROCESSING TEAM 3 INTEL PROCESSING TEAMS

TASK: Prepare the Common Ground Station (CGS) for Redeployment (34-5-0054)

(<u>FM 34-80</u>) (FM 34-10-2)

(FM 34-25-1) (FM 34-25-1A)

ITERATION: 1 2 3 4 5 M (Circle)

COMMANDER/LEADER ASSESSMENT: T P U (Circle)

**CONDITIONS:** The common ground station has been ordered to redeploy. The common ground station team completes mission operations and begins post-mission operations. TM 11-5865-322-10-1 is available. Some iterations of this task should be performed in MOPP4.

**TASK STANDARDS:** The common ground station team completed all teardown procedures and was ready for redeployment in accordance with time lines issued by the commander.

TASK STEPS AND PERFORMANCE MEASURES	GO	NO-GO
Remove and stow camouflage.		
2. Complete teardown procedures.		
a. Mission shelter:		
(1) Press the System Shutdown button		
(2) Wait 120 seconds. Countdown		
(3) Power down mission equipment in accordance with the technical		
manual		
(4) Turn OFF mission shelter in accordance with the technical manual		
(5) After power is turned OFF, give the okay signal to the generator team		
(6) Remove/store frequency modulated antennas		
(7) Store ultra high frequency antenna		
(8) Replace the air conditioner		
b. Support shelter:		
(1) Retract the mast assembly		
(2) Lower the mast assembly		
(3) Remove the surveillance and control data link cable		
(4) Store the surveillance and control data link cable		
(5) Remove the surveillance and control data link antenna		
(6) Raise the mast assembly		
(7) Power down the support shelter		
(8) Give the okay signal to the generator team		
(9) Replace the air conditioner cover		
c. Generator (AFTER RECEIVING THE "OK" SIGNALS!):		
(1) Toggle the close/open circuit to open		
(2) Turn OFF generators in accordance with the technical manual		
(3) Disconnect power cables from shelters		
(4) Store power cables.		
d. Mission shelter:		
(1) Remove/store grounding cables		
(2) Remove/ store grounding rods		
(3) Store slide hammer and ladder		
(4) Store chock		
e. Support shelter: Store ladder and chock.		I

TASK STEPS AND PERFORMANCE MEASURES	GO	NO-GO
f. Generator:		
(1) Store grounding cables		
(2) Store grounding rods		
(3) Store slide hammer		
(4) Store fire extinguishers		
(5) Store fuel cans		
g. Mission shelter: Start ground guide instructions.		
h. Mission support: Start support truck.		
<ol> <li>Generator: Ground guide trucks to generators.</li> </ol>		
j. Mission shelter: Follow ground guide instructions.		
k. Mission support: Follow ground guide instructions.		
I. Generator:		
(1) Hookup towing pintles to trucks		
(2) Connect trailer chains to trucks		
(3) Connect trailer lighting cables		
(4) Conduct lights check		
(5) Remove/store leveling legs		
(6) Release trailer brakes		
3. Move out in accordance with the operations order.		

TASK PERFORMANCE / EVALUATION SUMMARY BLOCK							
ITERATION	1	2	3	4	5	M	TOTAL
TOTAL TASK STEPS EVALUATED							
TOTAL TASK STEPS "GO"							
TRAINING STATUS "GO"/"NO-GO"							

<sup>&</sup>quot;\*" indicates a leader task step.

Task Number	Task Title	References
551-88N-0002(SL2)	Prepare for Unit Movement	STP 21-24-SMCT
551-88N-0003(SL4)	Plan Unit Move	STP 21-24-SMCT
551-88N-0004(SL3)	Coordinate Unit Movement	STP 21-24-SMCT
850-001-2000(SL2)	Employ Accident Prevention Measures and	STP 21-24-SMCT
	Risk Mgt Process	
850-001-3001(SL3)	Control Mission Safety Hazard	STP 21-24-SMCT
850-001-4001(SL4)	Integrate Risk Mgt Into Platoon	STP 21-24-SMCT

# SUPPORTING COLLECTIVE TASKS: NONE

### **OPFOR TASKS AND STANDARDS**

TASK: Attack (34-OPFOR-1010)

**CONDITION:** Enemy rear area support base has been located. PIR's and other intelligence requirements have been obtained by OPFOR patrols. Element has automatic and anti-armor weapons, and light mortars. Element is approximately the size of two platoons.

**STANDARD:** An attack plan was developed. An attack was initiated using a scheme of maneuver that exploited enemy flanks, gaps, and weaknesses. Covered and concealed routes were used to approach enemy areas. Employed indirect fire to support attack. Penetrated enemy defenses. Destroyed equipment and supplies, inflicted casualties, isolated the support base, and blocked reinforcements. The enemy unit was forced to displace.

TASK: Conduct Air Attacks (34-OPFOR-1006)

**CONDITION:** OPFOR elements in the rear area have forwarded the coordinates of enemy facilities/elements. OPFOR aircraft have been dispatched to attack enemy installations or convoys.

**STANDARD:** Support sites, command and control facilities, and/or convoys were located. Attack runs on designated targets were conducted. Enemy equipment, supplies, and vehicles were destroyed and enemy personnel were killed.

**TASK:** Disrupt Enemy Movement and Operations Using Persistent and Non-Persistent Chemical Weapons (34-OPFOR-1001)

**CONDITION:** Conventional artillery weapons or aircraft are available to deliver chemical weapons. Routes and key bases in the rear area have been selected.

**STANDARD:** Chemical agents were delivered into targeted areas. The movement of enemy supplies and equipment to forward areas was delayed by disrupting command and control systems. Enemy movement was successfully channeled into predesignated ambush areas. Enemy supplies and equipment were contaminated. A high rate of casualties were inflicted on enemy forces.

**TASK:** Conduct Aerial Reconnaissance (34-OPFOR-1007)

**CONDITION:** OPFOR HQ requires intelligence on the location and identification of enemy elements. Aircraft is dispatched to take photographs and conduct a visual inspection of enemy area.

**STANDARD:** Located and photographed enemy positions in assigned sectors, to include: support and storage bases and command and control facilities. Visual checks were conducted when possible. The enemy was not engaged. Priority Intelligence Requests and other Information Requirements were reported to OPFOR HQ.

TASK: Disrupt Enemy Movement and Operations Using Tactical Nuclear Weapons (34-OPFOR-1002)

**CONDITION:** Orders have been received to use tactical nuclear weapons in the enemy's rear. Key locations have been identified.

**STANDARD:** Tactical nuclear missiles were delivered on target. Movement of equipment and supplies was disrupted or delayed to forward areas. Enemy equipment and supplies were destroyed. A high rate of nuclear casualties was inflicted among enemy troops.

**TASK:** Conduct Hasty Ambush (34-OPFOR-1003)

**CONDITION:** OPFOR element is moving in a concealed area when an enemy element is reported moving along an adjacent route.

**STANDARD:** The ambush site was prepared before the arrival of enemy element. The enemy force was surprised and casualties were inflicted within the designated kill zone. Delayed enemy march element from reaching its specified destination. Withdrew, on order, within two minutes of ambush initiation. Reported results of mission to headquarters.

TASK: Conduct Raid (34-OPFOR-1009)

**CONDITION:** OPFOR element has occupied an objective rally point and has orders to conduct a raid on a rear area base.

**STANDARD:** Enemy forces were surprised. Assaulted enemy support base and accomplished assigned tasks. Specified equipment and supplies were destroyed. Decisive engagement was avoided. All personnel were withdrawn from the area within the prescribed time. The collected intelligence data satisfied the Priority Intelligence Requirements.

TASK: Maintain Contact (34-OPFOR-1011)

**CONDITION:** OPFOR element is tactically engaged with enemy base defense forces. Enemy forces are withdrawing under pressure.

**STANDARD:** The enemy forces were engaged decisively. As the enemy withdrew, the unit or force advanced maintaining contact.

**TASK:** Conduct Deliberate Ambush (34-OPFOR-1004)

**CONDITION:** OPFOR element is operating along an enemy major supply route. Intelligence has reported an enemy convoy approaching the element. Headquarters has ordered complete destruction of the march element. The march element is approximately fifteen minutes from the ambush point. OPFOR element possesses automatic weapons, anti-armor weapons, and command detonated mines.

**STANDARD:** Prepared ambush site before arrival of enemy convoy. Surprised enemy forces. Forced enemy march element to halt in kill zone. Killed, wounded, or captured enemy personnel and destroyed all vehicles and equipment. Consolidated and withdrew from the area on order. Results of the mission were reported to headquarters.

**ELEMENT: ACE** 

**TASK:** Conduct Intelligence Preparation of the Battlefield (IPB) (DIV) (34-7-2003) (FM 34-130) (FM 100-5) (FM 34-1) (FM 34-10) (FM 34-3)

**ITERATION:** 1 2 3 4 5 M (Circle)

COMMANDER/LEADER ASSESSMENT: T P U (Circle)

**CONDITIONS:** Given a deployed division G2/analysis and control element; incoming all source intelligence and information from higher, adjacent, and subordinate element; enemy order of battle; knowledge of threat doctrine; commander's initial planning guidance; refined data from the division's terrain team and staff weather officer, a personal computer-based tactical local area network; and the baseline all source analysis system. The all source analysis system enclaves are operational and communications via the compartmented all source analysis system message processing system and/or communications control set are established. Some iterations of this task should be performed in MOPP4.

**TASK STANDARDS:** Conducted intelligence preparation of the battlefield that accurately defined the battlefield area, described the effects of weather and terrain on the battlefield, evaluated the threat, and provided supporting templates and reports that assisted the staff in determining threat courses of action and mission planning.

TASK STEPS AND PERFORMANCE MEASURES	GO	NO-GO
<ul> <li>* 1. Establish coordination with other staff elements in accordance with the unit standing operating procedures.</li> <li>Note: It is critical the engineer produced overlays be reviewed by the G2 during the coordination phase. Engineer products include: bridge and fording site analysis; bridging and obstacle list matrices; lines of communication, hydrologic, templated obstacle and engineer intelligence situation overlays; and a threat engineer assets and capabilities list.</li> </ul>		
<ul> <li>2. Define the battlefield area.</li> <li>a. Coordinate with the division and/or corps engineer for engineer analysis of the battle field.</li> <li>b. Identify the amount of detail required and feasibility in the time available.</li> <li>c. Identify the limits of the command's Area of Operations (AO) and battlespace.</li> <li>d. Establish the limits of the Area of Interest (AI).</li> <li>e. Evaluate existing databases and identify gaps in intelligence coverage.</li> <li>f. Collect the required intelligence.</li> <li>g. Identify significant characteristics of the area.</li> </ul>		
<ol> <li>Analyze and describe terrain and weather effects on friendly and enemy Course of Action (COAs).</li> <li>a. Conduct terrain analysis of the battlefield and identify military aspects of the terrain.</li> <li>(1) Determine observation and fields of fire in the AO and AI.</li> <li>(2) Identify areas of cover and concealment.</li> <li>(3) Identify obstacles.</li> <li>(4) Identify key terrain.</li> <li>(5) Identify and analyze enemy avenues of approach and mobility corridors in the AO and AI. (Attack/counterattack forces should be tailored to a specific unit type, i.e., heavy, light, airborne, etc.)</li> </ol>		

TASK STEPS AND PERFORMANCE MEASURES	GO	NO-GO
b. Determine the military aspects of weather on military operations.		
(1) Coordinate with the staff weather officer.		
(2) Evaluate the effects of visibility within the AO and AI.		
(3) Evaluate the effects of wind.		
(4) Evaluate the effects of precipitation.		
(5) Evaluate the effects of cloud cover.		
(6) Evaluate the effects of temperature and humidity.		
c. Determine other characteristics of the battlefield that could effect		
operations. This can be accomplished through identification of:		
(1) Demographic, political, and socioeconomic factors (through		
counterintelligence assistance);		
(2) Infrastructures (transportation and telecommunications).		
Prepare a modified combined obstacle overlay.		
5. Evaluate the threat.		
a. The ACE describes threat tactics and options.		
b. The ACE assists the G2 in identifying those high value targets critical to the		
completion of the threat commander's mission.		
c. The ACE assists the G2 in identifying capabilities, vulnerabilities, COA,		
supporting missions, and other actions that can influence friendly		
operations.		
<ul> <li>d. Develop situation templates (in accordance with FM 34-130) that graphically depict expected threat dispositions should the threat adopt a particular</li> </ul>		
COA.		
e. Develop event templates (in accordance with FM 34-130) which depict		
where and when to collect the information that will indicate which COA the		
threat has adopted.		
(1) The ACE assists the G2 in identifying new named areas of interest at		
specific points, routes, or areas within the AO and AI that can match		
natural terrain features, or arbitrary features such as time phase lines		
or engagement areas.		
(2) Develop an event matrix that provides details on the type of threat		
activity expected in each named area of interest, when the named area		
of interest is expected to be active, and its relationship to other		
battlefield events.		
6. Determine threat COA.		
Note: Identify the threat's likely objectives and desired end state beginning with the		
hreat command one echelon above and repeating the process through two echelons		
pelow.		
a. The ACE assists the G2 in analyzing the full set of COAs available to the		
threat in accordance with FM 34-130.		
(1) Analyze the feasibility of each threat COA in terms of time, space,		
resources, and the force ratios required to accomplish its objective(s).		
(2) Identify the uniqueness and suitability of each threat COA.		
(3) Determine the acceptability of risk to threat forces for each COA.		
<ul><li>(4) Determine whether the COAs are consistent with threat doctrine.</li><li>b. Develop each COA in the amount of detail time allows.</li></ul>		
•		
<ul><li>c. Evaluate and prioritize each COA.</li><li>(1) Determine the most dangerous threat COA.</li></ul>		
(2) Determine the most likely threat COA.		
· ·		1
7. Assist the battle staff in the production of the decision support template through		
the wargaming process and other intelligence preparation of the battlefield		
products already developed.		I

TASK STEPS AND PERFORMANCE MEASURES	GO	NO-GO
8. On a continuing basis update the existing estimate of the enemy's COA.  a. Update the estimate based on current intelligence, weather, and terrain data.  b. Transfer data/overlays to users (per unit standing operating procedures).		

TASK PERFORMANCE / EVALUATION SUMMARY BLOCK							
ITERATION	1	2	3	4	5	M	TOTAL
TOTAL TASK STEPS EVALUATED							
TOTAL TASK STEPS "GO"							
TRAINING STATUS "GO"/"NO-GO"							

<sup>&</sup>quot;\*" indicates a leader task step.

Task Title	References
Take Charge of a Company, Staff Section, or Equivalent Sized Organization	STP 21-II-MQS
	STP 21-I-MQS
Write to Persuade a Decision Maker to Choose a Course of Action	STP 21-II-MQS
	STP 21-I-MQS
Brief to Inform, Persuade, or Direct	STP 21-II-MQS
	STP 21-I-MQS
Conduct a Battle Analysis	STP 21-II-MQS
	STP 21-I-MQS
Apply the Ethical Decision-Making Process as a Commander or Staff Officer	STP 21-II-MQS
	STP 21-I-MQS
Communicate Effectively as a Commander or Staff Officer	STP 21-II-MQS
	STP 21-I-MQS
Solve Problems Using the Military Problem Solving Process	STP 21-II-MQS
3	STP 21-I-MQS
Use a Map Overlay	STP 21-24-SMCT
Prepare an Operation Overlay	STP 21-24-SMCT
	Take Charge of a Company, Staff Section, or Equivalent Sized Organization  Write to Persuade a Decision Maker to Choose a Course of Action  Brief to Inform, Persuade, or Direct  Conduct a Battle Analysis  Apply the Ethical Decision-Making Process as a Commander or Staff Officer  Communicate Effectively as a Commander or Staff Officer  Solve Problems Using the Military Problem Solving Process  Use a Map Overlay

# SUPPORTING COLLECTIVE TASKS: NONE

### **OPFOR TASKS AND STANDARDS**

TASK: Conduct Air Attacks (34-OPFOR-1006)

**CONDITION:** OPFOR elements in the rear area have forwarded the coordinates of enemy facilities/elements. OPFOR aircraft have been dispatched to attack enemy installations or convoys.

**STANDARD:** Support sites, command and control facilities, and/or convoys were located. Attack runs on designated targets were conducted. Enemy equipment, supplies, and vehicles were destroyed and enemy personnel were killed.

TASK: Conduct Aerial Reconnaissance (34-OPFOR-1007)

**CONDITION:** OPFOR HQ requires intelligence on the location and identification of enemy elements. Aircraft is dispatched to take photographs and conduct a visual inspection of enemy area.

**STANDARD:** Located and photographed enemy positions in assigned sectors, to include: support and storage bases and command and control facilities. Visual checks were conducted when possible. The enemy was not engaged. Priority Intelligence Requests and other Information Requirements were reported to OPFOR HQ.

TASK: Disrupt Enemy Movement and Operations Using Tactical Nuclear Weapons (34-OPFOR-1002)

**CONDITION:** Orders have been received to use tactical nuclear weapons in the enemy's rear. Key locations have been identified.

**STANDARD:** Tactical nuclear missiles were delivered on target. Movement of equipment and supplies was disrupted or delayed to forward areas. Enemy equipment and supplies were destroyed. A high rate of nuclear casualties was inflicted among enemy troops.

**TASK:** Disrupt Enemy Movement and Operations Using Persistent and Non-Persistent Chemical Weapons (34-OPFOR-1001)

**CONDITION:** Conventional artillery weapons or aircraft are available to deliver chemical weapons. Routes and key bases in the rear area have been selected.

**ELEMENTS:** ALL SOURCE PROD TEAM ALL-SOURCE PROD TEAM

**TASK:** Produce Intelligence Products (DIV) (34-7-2004)

 (FM 34-3)
 (FM 101-5)
 (FM 34-1)

 (FM 34-10)
 (FM 34-130)
 (FM 34-2)

 (FM 34-8)

**ITERATION:** 1 2 3 4 5 M (Circle)

COMMANDER/LEADER ASSESSMENT: T P U (Circle)

**CONDITIONS:** Given the division is supported by corps intelligence collection assets and an initial entry intelligence package (either digital or hard copy format). The all source analysis system-single source enclaves are operational and loaded with the intelligence databases. Communications via the compartmented all source analysis system message processing system and/or communication control set are established. Some iterations of this task should be performed in MOPP4.

**TASK STANDARDS:** Produced intelligence products that provided weather and terrain data, enemy order of battle, capabilities, vulnerabilities, and accurately portrayed the enemy's courses of action.

TASK STEPS AND PERFORMANCE MEASURES	GO	NO-GO
<ol> <li>Record incoming information and intelligence.         <ul> <li>a. Maintain an intelligence journal (optional). At a minimum it should reflect:</li> <li>(1) An accurate and concise statement of the message, report, or event;</li> <li>(2) A notation as to the sender or individual making the report;</li> <li>(3) The time of receipt or dispatch and method or transmission;</li> <li>(4) Action actually taken (not intended).</li> </ul> </li> <li>Note: Databases will be maintained on the all source analysis system-single source. It is recommended that periodic printouts be made in the event of catastrophic system failure. This same procedure should be used for all estimates, annexes, and summaries with "hard" copy maintained in an off-site location.</li> <li>b. Fuse existing database information with incoming intelligence.</li> <li>c. Update the electronic intelligence parameters list (Provided by echelon above corps/national organizations).</li> <li>(1) Update the military intelligence integrated database system</li> <li>(2) Update the integrated database.</li> <li>d. Use incoming reports to help identify gaps in intelligence coverage.</li> <li>e. Use the high priority target list to identify combat information for immediate dissemination.</li> <li>f. Synthesize intelligence to confirm or deny existing Course of Action (COA).</li> <li>g. Evaluate the current enemy situation.</li> <li>h. Develop an estimate of the current enemy situation and most likely and dangerous COA.</li> </ol>		
Provide timely intelligence support to targeting.		
3. Dynamically establish and terminate sensor-to-shooter links.		
<ol> <li>Produce the intelligence estimate (In digital format unless otherwise specified).         The division G2 and analysis and control element will prepare the intelligence estimate with the format below:         <ul> <li>a. Mission: The restated mission determined by the commander.</li> <li>b. The area of operations.</li> <li>(1) Weather.</li> </ul> </li> </ol>		

TASK STEPS AND PERFORMANCE MEASURES	GO	NO-GO
( a) Existing situation.		
( b) Effect on enemy COA		
( c) Effect on own COA.		
(2) Terrain.		
(a) Existing situation.		
(b) Effect on COA.		
(c) Effect on own COA.		
(3) Other characteristics.		
c. Enemy situation.		
(1) Disposition.		
(2) Composition.		
(3) Strength.		
( a) Committed forces.		
(b) Reinforcements.		
(c) Air.		
( d) Nuclear, biological, and chemical weapons.		
(4) Recent and present significant activities.		
(5) Peculiarities and weakness'.		
( a) Personnel.		
(b) Intelligence.		
( c) Operations.		
(d) Logistics.		
( e) Civil-Military operations.		
(f) Personalities.		
( g) Equipment.		
d. Enemy capabilities.		
(1) Enumeration.		
(2) Analysis and discussion.		
e. Conclusions.		
(1) Effects of intelligence considerations on operations.		
(2) Effects of area of operation on own COA.		
(3) Probable enemy COA.		
(4) Enemy vulnerabilities.		
5. Produce the intelligence annex: The division G2 and analysis and control		
element will produce an intelligence annex to be disseminated with the		
operations order. The intelligence annex will follow the format below.		
Summary of enemy situation.		
<ul> <li>b. Priority intelligence requirements and information requirements.</li> </ul>		
c. Intelligence acquisition tasks.		
(1) Orders to attached and subordinate units.		
(2) Requests to higher, adjacent, and subordinate units.		
d. Measures for handling personnel, documents, and material.		
(1) Enemy prisoner of war, deserter, repatriates, inhabitants, and other		
persons.		
(2) Captured documents.		
(3) Captured material.		
e. Counterintelligence.		
Note: Elements within this paragraph are generally covered by the division's tactical		
standing operating procedures. Many special operational instructions having		
counterintelligence aspects are listed in the operations order or in other annexes.		
Certain instructions and procedures on the conduct of special personnel in the		ļ
operation may require limited dissemination on a need-to-know basis; therefore, a		
special counterintelligence measures appendix may be prepared for a limited and		
specified number of addressees.	<b>!</b>	

TASK STEPS AND PERFORMANCE MEASURES	GO	NO-GO
f. Documents or equipment required.		
g. Reports and distribution.		
(1) Period to be covered by routine reports and distribution.		
(2) Routine and special reports whose production differs from that of the		
standing operating procedures.		
(3) Periodic or special conferences of intelligence officers.		
(4) Distribution of special intelligence studies, such as defense overprints,		
imagery intelligence reports, and order of battle overlays.		
(5) The division G2 processes and disseminates the intelligence annex.		
h. Miscellaneous instructions (if required).		
6. Produce the Intelligence Summary (INTSUM): The division G2 and analysis and		
control element prepare the INTSUM which in turn is guided by answering the		
commander's priority intelligence requirements. The INTSUM will address the		
following areas.		
Note: FM 34-2 and FM 34-8 have changed INTSUM production from time to event		
driven. This may effect the unit tactical standing operating procedures. Additionally,		
the graphic INTSUM or mixed graphic-text INTSUM may replace the traditional hard		
copy, text-only INTSUM.		
a. Issuing unit.		
b. Time and date of issue.		
c. Summary of enemy activity for period.		
(1) Enemy ground activity.		
(2) Trace of forward enemy elements.		
(3) Potential targets for strategic weapons.		
(4) Nuclear, biological, and chemical activity.		
(5) Enemy air activity.		
(6) Enemy air defense activity.		
(7) Other enemy activity (new tactics, counterintelligence).		
d. Enemy personnel and equipment losses.		
(1) Personnel killed in action.		
(2) Enemy prisoners of war.		
(3) Equipment destroyed or captured.		
e. New enemy obstacles and barriers.		
f. Enemy administrative activities. g. Identification of new enemy units, equipment, and personalities.		
h. Enemy movements.		
i. Estimated number and type of enemy vehicles.		
j. Current and projected weather and terrain conditions.		
k. Brief discussion of enemy capabilities and vulnerabilities.		
I. Conclusions.		
เ. บบเปนอเบเอ.		

TASK PERFORMANCE / EVALUATION SUMMARY BLOCK							
ITERATION	1	2	3	4	5	М	TOTAL
TOTAL TASK STEPS EVALUATED							
TOTAL TASK STEPS "GO"							
TRAINING STATUS "GO"/"NO-GO"							

<sup>&</sup>quot;\*" indicates a leader task step.

Task Number	Task Title	References
01-9001.19-0002	Take Charge of a Company, Staff Section, or Equivalent Sized Organization	STP 21-II-MQS
	,	STP 21-I-MQS
01-9007.01-0130	Write to Persuade a Decision Maker to Choose a Course of Action	STP 21-II-MQS
		STP 21-I-MQS
01-9007.01-0250	Brief to Inform, Persuade, or Direct	STP 21-II-MQS
		STP 21-I-MQS
01-9017.02-0002	Conduct a Battle Analysis	STP 21-II-MQS
		STP 21-I-MQS
03-9001.10-0004	Apply the Ethical Decision-Making Process as a Commander or Staff Officer	STP 21-II-MQS
		STP 21-I-MQS
03-9001.12-0003	Communicate Effectively as a Commander or Staff Officer	STP 21-II-MQS
		STP 21-I-MQS
03-9001.13-0001	Solve Problems Using the Military Problem Solving Process	STP 21-II-MQS
		STP 21-I-MQS
04-9007.01-0220	Write to Inform or Direct	STP 21-II-MQS
		STP 21-I-MQS

### SUPPORTING COLLECTIVE TASKS: NONE

#### **OPFOR TASKS AND STANDARDS**

TASK: Disrupt Enemy Movement and Operations Using Tactical Nuclear Weapons (34-OPFOR-1002)

**CONDITION:** Orders have been received to use tactical nuclear weapons in the enemy's rear. Key locations have been identified.

**STANDARD:** Tactical nuclear missiles were delivered on target. Movement of equipment and supplies was disrupted or delayed to forward areas. Enemy equipment and supplies were destroyed. A high rate of nuclear casualties was inflicted among enemy troops.

**TASK:** Disrupt Enemy Movement and Operations Using Persistent and Non-Persistent Chemical Weapons (34-OPFOR-1001)

**CONDITION:** Conventional artillery weapons or aircraft are available to deliver chemical weapons. Routes and key bases in the rear area have been selected.

**ELEMENT: DISSEM TEAM** 

TASK: Disseminate Combat Information and Intelligence (DIV) (34-7-2005)

(<u>FM 34-1</u>) (FM 101-5) (FM 34-10)

(FM 34-130) (FM 34-3)

**ITERATION:** 1 2 3 4 5 M (Circle)

COMMANDER/LEADER ASSESSMENT: T P U (Circle)

**CONDITIONS:** Given the all source analysis system enclaves are operational and communications via the compartmented all source analysis system message processing system and/or communication control set are established; personal computer; division tactical standing operating procedures; completed intelligence products; and an initial entry intelligence package from corps in digital and hard copy format. The division is supported by corps and other strategic information and intelligence gathering assets. Some iterations of this task should be performed in MOPP4.

**TASK STANDARDS:** Disseminated combat information and intelligence that accurately portrayed weather, terrain, and the enemy's current and future probable courses of action, capabilities, vulnerabilities, and order of battle. Transmitted the information to the appropriate units and agencies in accordance with the division tactical standing operating procedures. These transmissions were accomplished in time for commanders to plan and mass forces at the proper time and place to successfully influence the battle.

TASK STEPS AND PERFORMANCE MEASURES	GO	NO-GO
* 1. Determine combat information or intelligence that requires dissemination.		
<ol> <li>Disseminate combat information to the appropriate addressees listed in the tactical standing operating procedures.</li> <li>a. Use the all source analysis system, all source analysis system-remote workstation, or personal computer to disseminate highly perishable combat information in SPOT report format immediately after receipt.</li> <li>b. Ensure the division G3 and the fire support element's field artillery intelligence officer, and other key staff elements within the main command post and TAC-1 receive combat information based on their needs.</li> </ol>		
<ol> <li>Disseminate intelligence to the appropriate addressees listed in the tactical standing operating procedures.</li> <li>a. Use the all source analysis system, all source analysis system-remote workstation, or personal computer (or secure courier, if required) to disseminate intelligence to higher, lower, or adjacent headquarters.</li> <li>b. Ensure the G3, fire support element/field artillery intelligence officer, and other key staff elements within both the main command post and TAC-1 receive the intelligence based on their needs.</li> </ol>		
<ol> <li>Disseminate via frequency modulation/mobile subscriber equipment when necessary.</li> </ol>		
5. Confirm information passed was received.		

TASK PERFORMANCE / EVALUATION SUMMARY BLOCK							
ITERATION	1	2	3	4	5	М	TOTAL
TOTAL TASK STEPS EVALUATED							
TOTAL TASK STEPS "GO"							
TRAINING STATUS "GO"/"NO-GO"							

<sup>&</sup>quot;\*" indicates a leader task step.

Task Number	Task Title	References
01-9001.19-0002	Take Charge of a Company, Staff Section, or Equivalent Sized Organization	STP 21-II-MQS
		STP 21-I-MQS
01-9007.01-0130	Write to Persuade a Decision Maker to Choose a Course of Action	STP 21-II-MQS
		STP 21-I-MQS
01-9007.01-0250	Brief to Inform, Persuade, or Direct	STP 21-II-MQS
		STP 21-I-MQS
01-9017.02-0002	Conduct a Battle Analysis	STP 21-II-MQS
		STP 21-I-MQS
03-9001.10-0004	Apply the Ethical Decision-Making Process as a Commander or Staff Officer	STP 21-II-MQS
		STP 21-I-MQS
03-9001.12-0003	Communicate Effectively as a Commander or Staff Officer	STP 21-II-MQS
		STP 21-I-MQS
03-9001.13-0001	Solve Problems Using the Military Problem Solving Process	STP 21-II-MQS
	· ·	STP 21-I-MQS
04-9007.01-0220	Write to Inform or Direct	STP 21-II-MQS
		STP 21-I-MQS
113-637-2001(SL1)	Communicate via a Tactical Radio	STP 21-1-SMCT

#### SUPPORTING COLLECTIVE TASKS: NONE

### **OPFOR TASKS AND STANDARDS**

TASK: Conduct Aerial Reconnaissance (34-OPFOR-1007)

**CONDITION:** OPFOR HQ requires intelligence on the location and identification of enemy elements. Aircraft is dispatched to take photographs and conduct a visual inspection of enemy area.

**STANDARD:** Located and photographed enemy positions in assigned sectors, to include: support and storage bases and command and control facilities. Visual checks were conducted when possible. The enemy was not engaged. Priority Intelligence Requests and other Information Requirements were reported to OPFOR HQ.

**TASK:** Disrupt Enemy Movement and Operations Using Tactical Nuclear Weapons (34-OPFOR-1002)

**CONDITION:** Orders have been received to use tactical nuclear weapons in the enemy's rear. Key locations have been identified.

**STANDARD:** Tactical nuclear missiles were delivered on target. Movement of equipment and supplies was disrupted or delayed to forward areas. Enemy equipment and supplies were destroyed. A high rate of nuclear casualties was inflicted among enemy troops.

**TASK:** Conduct Electronic Warfare (34-OPFOR-1012)

**CONDITION:** OPFOR employs collection and direction finding assets (ground and air), to monitor and locate enemy forces.

**STANDARD:** The positions of enemy command, intelligence, and logistics units were located. The locations of the positions were forwarded to OPFOR headquarters. Jamming signals were used against enemy radio receivers. Enemy radio nets were monitored and all information of intelligence value was reported to OPFOR HQ.

**TASK:** Disrupt Enemy Movement and Operations Using Persistent and Non-Persistent Chemical Weapons (34-OPFOR-1001)

**CONDITION:** Conventional artillery weapons or aircraft are available to deliver chemical weapons. Routes and key bases in the rear area have been selected.

**ELEMENT: COLL & MSN MGT TEAM** 

TASK: Develop the Collection Management Plan (34-7-2006)

(<u>FM 34-2</u>) (FM 101-5) (FM 34-1)

(FM 34-10) (FM 34-3)

**ITERATION:** 1 2 3 4 5 M (Circle)

COMMANDER/LEADER ASSESSMENT: T P U (Circle)

**CONDITIONS:** Given the division is supported by corps intelligence collection assets, a corps initial entry intelligence package in either digital or hard copy format, intelligence preparation of the battlefield, weather products, and the commander's initial planning guidance. The all source analysis system enclaves are operational and communications via the compartmented all source analysis system message processing system and/or communication control set are established. Some iterations of this task should be performed in MOPP4.

**TASK STANDARDS:** Developed an intelligence collection plan to answer the commander's priority intelligence requirements making the best use of collection assets available and answered the intelligence requirements of other intelligence users.

TASK STEPS AND PERFORMANCE MEASURES	GO	NO-GO
<ol> <li>Develop collection requirements that identify, prioritize, and refine uncertainties concerning the threat and battlefield environment.         <ul> <li>a. Participate in staff wargaming.</li> <li>Role play the enemy commander using enemy course of action developed during the intelligence preparation of the battlefield process.</li> <li>Determine whether normally available collection assets can cover each</li> </ul> </li> </ol>		
named area of interest.  b. Analyze collection requirements to ensure the most effective use of collection assets.		
<ul><li>(1) Record requirements, in the form of specific orders, from higher headquarters.</li></ul>		
<ul><li>(2) Record requests for information from subordinate and adjacent units.</li><li>(3) Validate collection requirements.</li></ul>		
(a) Determine the feasibility of collecting intelligence to satisfy the requirement.  (b) Determine what here the requirement and greately appointed what is		
<ul> <li>(b) Determine whether the requirement adequately specifies what is to be collected, where it is to be collected, when the collection should occur, why the intelligence is important, and who needs the results.</li> </ul>		
(c) Determine the necessity for collection by checking the database to see if the information has already been collected.		
<ul><li>(4) Consolidate collection requirements by merging similar requirements.</li><li>(5) Prioritize collection requirements according to their importance to mission success.</li></ul>		
<ul> <li>c. Develop specific information requirement sets to provide an answer to each intelligence requirement.</li> </ul>		
<ol> <li>Develop the collection plan to produce the intelligence required to effectively answer the commander's intelligence requirements.         <ul> <li>a. Evaluate collection resources available to support the collection plan.</li> <li>(1) Determine the availability of collectors and processors available at brigade, division, and corps levels.</li> </ul> </li> </ol>		

(2) Evaluate the capabilities of available collection assets against collection targets.  (3) Determine the vulnerability of collection assets to threat forces.  (4) Evaluate the performance history of available collection assets.  b. Develop a collection strategy based upon the evaluation of available resources.  (1) Select collection resources to support the collection strategy.  (a) Task organic corps resources.  (b) Request collection support from corps assets.  (c) Recommend taskings to subordinate echelons.  (d) Include cueing, redundancy, mix, and integration of selected resources in the collection strategy.  (2) Synchronize collection requirements through the development of the intelligence synchronization matrix.  c. Develop Specific Order or Request (SOR) sets from the developed specific information requirements.  (1) Form directive SOR reporting requirements.  (2) Focus SORs on developed named areas of interest.  (3) Provide last time information of value for each SOR.  (4) Tailor each SOR to the selected collection system or organization.  d. Prioritize SORs for collection assets.  3. Task or request collection with all necessary data to execute the mission.  a. Determine the proper tasking or request format.  (1) Use fragmentary orders to task assets, if appropriate.  (2) Use paragraph three "Intelligence Acquisition Tasks" of the intelligence annex to the division operations order.  (3) Coordinate with the G3 to list specific orders in paragraph three of the division operations order.  (4) Transmit requests for information to the next higher or adjacent headquarters to address requirements that exceed organic capabilities.  b. Implement intelligence taskings.  b. Implement intelligence taskings.  c. Disseminate intelligence reporting to ensure all SORs are fully satisfied and the collection plan remains fully synchronized.  a. Maintain collection synchronization matrix.  b. Correlate reports to determine whether the SOR has been satisfied using the following criteria:  (1) Determine the proprience	TASK STEPS AND PERFORMANCE MEASURES	GO	NO-GO
collection targets.  (3) Determine the vulnerability of collection assets to threat forces.  (4) Evaluate the performance history of available collection assets.  (5) Develop a collection strategy based upon the evaluation of available resources.  (1) Select collection resources to support the collection strategy.  (a) Task organic corps resources.  (b) Request collection support from corps assets.  (c) Recommend taskings to subordinate echelons.  (d) Include cueing, redundancy, mix, and integration of selected resources in the collection strategy.  (2) Synchronize collection requirements through the development of the intelligence synchronization matrix.  c. Develop Specific Order or Request (SOR) sets from the developed specific information requirements.  (1) Form directive SOR reporting requirements.  (2) Focus SORs on developed named areas of interest.  (3) Provide last time information of value for each SOR.  (4) Tailor each SOR to the selected collection system or organization.  d. Prioritize SORs for collection assets.  3. Task or request collection with all necessary data to execute the mission.  a. Determine the proper tasking or request format.  (1) Use fragmentary orders to task assets, if appropriate.  (2) Use paragraph three "Intelligence Acquisition Tasks" of the intelligence annex to the division operations order.  (3) Coordinate with the G3 to list specific orders in paragraph three of the division operations order.  (4) Transmit requests for information to the next higher or adjacent headquarters to address requirements that exceed organic capabilities.  b. Implement intelligence taskings.  4. Disseminate intelligence taskings.  5. Evaluate intelligence reporting to ensure all SORs are fully satisfied and the collection plan remains fully synchronized.  a. Maintain collection synchronization matrix.  b. Correlate reports to requirements.  (1) Identify the original SOR and requirement that the reported information satisfies.  (2) Develop templates to match incoming reports to outstanding SORs.	(2) Evaluate the capabilities of available collection assets against		
<ul> <li>(4) Evaluate the performance history of available collection assets.</li> <li>b. Develop a collection strategy based upon the evaluation of available resources.</li> <li>(1) Select collection resources to support the collection strategy.</li> <li>(a) Task organic corps resources.</li> <li>(b) Request collection support from corps assets.</li> <li>(c) Recommend taskings to subordinate echelons.</li> <li>(d) Include cueing, redundancy, mix, and integration of selected resources in the collection strategy.</li> <li>(2) Synchronize collection requirements through the development of the intelligence synchronization matrix.</li> <li>c. Develop Specific Order or Request (SOR) sets from the developed specific information requirements.</li> <li>(1) Form directive SOR reporting requirements.</li> <li>(2) Focus SORs on developed named areas of interest.</li> <li>(3) Provide last time information of value for each SOR.</li> <li>(4) Tailor each SOR to the selected collection system or organization.</li> <li>d. Prioritize SORs for collection assets.</li> <li>3. Task or request collection with all necessary data to execute the mission.</li> <li>a. Determine the proper tasking or request format.</li> <li>(1) Use fragmentary orders to task assets, if appropriate.</li> <li>(2) Use paragraph three "Intelligence Acquisition Tasks" of the intelligence annex to the division operations order.</li> <li>(3) Coordinate with the G3 to list specific orders in paragraph three of the division operations order.</li> <li>(4) Transmit requests for information to the next higher or adjacent headquarters to address requirements that exceed organic capabilities.</li> <li>b. Implement intelligence taskings.</li> <li>4. Disseminate intelligence information.</li> <li>5. Evaluate intelligence information.</li> <li>5. Evaluate intelligence reporting to ensure all SORs are fully satisfied and the collection plan remains fully synchronization matrix.</li> <li>b. Correlate reports to requirements.</li> <li>(1) Identify the original SOR and requi</li></ul>	·		
b. Develop a collection strategy based upon the evaluation of available resources.  (1) Select collection resources to support the collection strategy.  (a) Task organic corps resources.  (b) Request collection support from corps assets.  (c) Recommend taskings to subordinate echelons.  (d) Include cueing, redundancy, mix, and integration of selected resources in the collection strategy.  (2) Synchronize collection requirements through the development of the intelligence synchronization matrix.  c. Develop Specific Order or Request (SOR) sets from the developed specific information requirements.  (1) Form directive SOR reporting requirements.  (2) Focus SORs on developed named areas of interest. (3) Provide last time information of value for each SOR.  (4) Tailor each SOR to the selected collection system or organization.  d. Prioritize SORs for collection assets.  3. Task or request collection with all necessary data to execute the mission.  a. Determine the proper tasking or request format.  (1) Use fragmentary orders to task assets, if appropriate. (2) Use paragraph three "Intelligence Acquisition Tasks" of the intelligence annex to the division operations order.  (3) Coordinate with the G3 to list specific orders in paragraph three of the division operations order.  (4) Transmit requests for information to the next higher or adjacent headquarters to address requirements that exceed organic capabilities.  b. Implement intelligence taskings.  4. Disseminate intelligence erporting to ensure all SORs are fully satisfied and the collection plan remains fully synchronized.  a. Maintain collection synchronization by tracking the flow of operations against the intelligence synchronization matrix.  b. Correlate reports to requirements.  (1) Identify the original SOR and requirement that the reported information satisfies.  (2) Develop templates to match incoming reports to oustanding SORs.  c. Screen reports to determine whether the SOR has been satisfied using the following criteria:  (1) Determine the pertinence o			
resources.  (1) Select collection resources to support the collection strategy.  (a) Task organic corps resources.  (b) Request collection support from corps assets.  (c) Recomment taskings to subordinate echelons.  (d) Include cueing, redundancy, mix, and integration of selected resources in the collection strategy.  (2) Synchronize collection requirements through the development of the intelligence synchronization matrix.  c. Develop Specific Order or Request (SOR) sets from the developed specific information requirements.  (1) Form directive SOR reporting requirements.  (2) Focus SORs on developed named areas of interest.  (3) Provide last time information of value for each SOR.  (4) Tailor each SOR to the selected collection system or organization.  d. Prioritize SORs for collection assets.  3. Task or request collection with all necessary data to execute the mission.  a. Determine the proper tasking or request format.  (1) Use fragmentary orders to task assets, if appropriate.  (2) Use paragraph three "Intelligence Acquisition Tasks" of the intelligence annex to the division operations order.  (3) Coordinate with the G3 to list specific orders in paragraph three of the division operations order.  (4) Transmit requests for information to the next higher or adjacent headquarters to address requirements that exceed organic capabilities.  b. Implement intelligence taskings.  4. Disseminate intelligence information.  5. Evaluate intelligence information.  5. Evaluate intelligence reporting to ensure all SORs are fully satisfied and the collection plan remains fully synchronized.  a. Maintain collection synchronization matrix.  b. Correlate reports to requirements.  (1) Identify the original SOR and requirement that the reported information satisfies.  (2) Develop templates to match incoming reports to oustanding SORs.  c. Screen reports to determine whether the SOR has been satisfied using the following criteria:  (1) Determine the pertinence of information in addressing the tasked SOR;  (2) Determine the compl			
(1) Select collection resources to support the collection strategy. (a) Task organic corps resources. (b) Request collection support from corps assets. (c) Recommend taskings to subordinate echelons. (d) Include cueing, redundancy, mix, and integration of selected resources in the collection strategy. (2) Synchronize collection requirements through the development of the intelligence synchronization matrix. c. Develop Specific Order or Request (SOR) sets from the developed specific information requirements. (1) Form directive SOR reporting requirements. (2) Focus SORs on developed named areas of interest. (3) Provide last time information of value for each SOR. (4) Tailor each SOR to the selected collection system or organization. d. Prioritize SORs for collection assets.  3. Task or request collection with all necessary data to execute the mission. a. Determine the proper tasking or request format. (1) Use fragmentary orders to task assets, if appropriate. (2) Use paragraph three "Intelligence Acquisition Tasks" of the intelligence annex to the division operations order. (3) Coordinate with the G3 to list specific orders in paragraph three of the division operations order. (4) Transmit requests for information to the next higher or adjacent headquarters to address requirements that exceed organic capabilities. b. Implement intelligence taskings.  4. Disseminate intelligence reporting to ensure all SORs are fully satisfied and the collection plan remains fully synchronized. a. Maintain collection synchronization by tracking the flow of operations against the intelligence synchronization matrix. b. Correlate reports to requirements. (1) Identify the original SOR and requirement that the reported information satisfies. (2) Develop templates to match incoming reports to outstanding SORs. c. Screen reports to determine whether the SOR has been satisfied using the following criteria: (1) Determine the pertinence of information in addressing the tasked SOR; (2) Determine whether the information was reported by the la	· · · · · · · · · · · · · · · · · · ·		
(a) Task organic corps resources. (b) Request collection support from corps assets. (c) Recommend taskings to subordinate echelons. (d) Include cueing, redundancy, mix, and integration of selected resources in the collection strategy.  (2) Synchronize collection requirements through the development of the intelligence synchronization matrix. c. Develop Specific Order or Request (SOR) sets from the developed specific information requirements. (1) Form directive SOR reporting requirements. (2) Focus SORs on developed named areas of interest. (3) Provide last time information of value for each SOR. (4) Tailor each SOR to the selected collection system or organization. d. Prioritize SORs for collection assets.  3. Task or request collection with all necessary data to execute the mission. a. Determine the proper tasking or request format. (1) Use fragmentary orders to task assets, if appropriate. (2) Use paragraph three "Intelligence Acquisition Tasks" of the intelligence annex to the division operations order. (3) Coordinate with the G3 to list specific orders in paragraph three of the division operations order. (4) Transmit requests for information to the next higher or adjacent headquarters to address requirements that exceed organic capabilities. b. Implement intelligence taskings.  4. Disseminate intelligence reporting to ensure all SORs are fully satisfied and the collection plan remains fully synchronized. a. Maintain collection synchronization matrix. b. Correlate reports to requirements. (1) Identify the original SOR and requirement that the reported information satisfies. (2) Develop templates to match incoming reports to outstanding SORs. c. Screen reports to determine whether the SOR has been satisfied using the following criteria: (1) Determine the pertinence of information in addressing the tasked SOR; (2) Develop templates to match incoming reports do outstanding SORs. c. Screen reports to determine whether the SOR has been satisfied using the following criteria: (1) Determine the completeness of repo			
(b) Request collection support from corps assets. (c) Recommend taskings to subordinate echelons. (d) Include cueing, redundancy, mix, and integration of selected resources in the collection strategy.  (2) Synchronize collection requirements through the development of the intelligence synchronization matrix.  c. Develop Specific Order or Request (SOR) sets from the developed specific information requirements. (1) Form directive SOR reporting requirements. (2) Focus SORs on developed named areas of interest. (3) Provide last time information of value for each SOR. (4) Tailor each SOR to the selected collection system or organization. d. Prioritize SORs for collection assets.  3. Task or request collection with all necessary data to execute the mission. a. Determine the proper tasking or request format. (1) Use fragmentary orders to task assets, if appropriate. (2) Use paragraph three "Intelligence Acquisition Tasks" of the intelligence annex to the division operations order. (3) Coordinate with the G3 to list specific orders in paragraph three of the division operations order. (4) Transmit requests for information to the next higher or adjacent headquarters to address requirements that exceed organic capabilities. b. Implement intelligence taskings.  4. Disseminate intelligence information.  5. Evaluate intelligence reporting to ensure all SORs are fully satisfied and the collection plan remains fully synchronization by tracking the flow of operations against the intelligence synchronization by tracking the flow of operations against the intelligence synchronization matrix. b. Correlate reports to requirements.  (1) Identify the original SOR and requirement that the reported information satisfies.  (2) Develop templates to match incoming reports to outstanding SORs. c. Screen reports to determine whether the SOR has been satisfied using the following criteria:  (1) Determine the pertinence of information in addressing the tasked SOR; (2) Determine the completeness of reported information; (3) Determine the compl			
(c) Recommend taskings to subordinate echelons. (d) Include cueing, redundancy, mix, and integration of selected resources in the collection strategy.  (2) Synchronize collection requirements through the development of the intelligence synchronization matrix.  c. Develop Specific Order or Request (SOR) sets from the developed specific information requirements. (1) Form directive SOR reporting requirements. (2) Focus SORs on developed named areas of interest. (3) Provide last time information of value for each SOR. (4) Tailor each SOR to the selected collection system or organization. d. Prioritize SORs for collection assets.  3. Task or request collection with all necessary data to execute the mission. a. Determine the proper tasking or request format. (1) Use fragmentary orders to task assets, if appropriate. (2) Use paragraph three "Intelligence Acquisition Tasks" of the intelligence annex to the division operations order. (3) Coordinate with the G3 to list specific orders in paragraph three of the division operations order. (4) Transmit requests for information to the next higher or adjacent headquarters to address requirements that exceed organic capabilities. b. Implement intelligence taskings.  4. Disseminate intelligence information.  5. Evaluate intelligence information.  5. Evaluate intelligence exporting to ensure all SORs are fully satisfied and the collection plan remains fully synchronized. a. Maintain collection synchronization matrix. b. Correlate reports to requirements. (1) Identify the original SOR and requirement that the reported information satisfies. (2) Develop templates to match incoming reports to outstanding SORs. c. Screen reports to determine whether the SOR has been satisfied using the following criteria: (1) Determine the pertinence of information in addressing the tasked SOR; (2) Determine the completeness of reported information; (3) Determine the completeness of reported information; (4) Evaluate whether the information can be used to cue other collection assets.	• • • • • • • • • • • • • • • • • • • •		
(d) Include cueing, redundancy, mix, and integration of selected resources in the collection strategy.  (2) Synchronize collection requirements through the development of the intelligence synchronization matrix.  c. Develop Specific Order or Request (SOR) sets from the developed specific information requirements.  (1) Form directive SOR reporting requirements.  (2) Focus SORs on developed named areas of interest.  (3) Provide last time information of value for each SOR.  (4) Tailor each SOR to the selected collection system or organization.  d. Prioritize SORs for collection assets.  3. Task or request collection with all necessary data to execute the mission.  a. Determine the proper tasking or request format.  (1) Use fragmentary orders to task assets, if appropriate.  (2) Use paragraph three "Intelligence Acquisition Tasks" of the intelligence annex to the division operations order.  (3) Coordinate with the 3d to list specific orders in paragraph three of the division operations order.  (4) Transmit requests for information to the next higher or adjacent headquarters to address requirements that exceed organic capabilities.  b. Implement intelligence taskings.  4. Disseminate intelligence information.  5. Evaluate intelligence reporting to ensure all SORs are fully satisfied and the collection plan remains fully synchronization by tracking the flow of operations against the intelligence synchronization matrix.  b. Correlate reports to requirements.  (1) Identify the original SOR and requirement that the reported information satisfies.  (2) Develop templates to match incoming reports to outstanding SORs.  c. Screen reports to determine whether the SOR has been satisfied using the following criteria:  (1) Determine the pertinence of information in addressing the tasked SOR;  (2) Determine the operations of reported information;  (3) Determine the original SOR:  (4) Evaluate whether the information can be used to cue other collection assets.			
resources in the collection strategy.  (2) Synchronize collection requirements through the development of the intelligence synchronization matrix.  c. Develop Specific Order or Request (SOR) sets from the developed specific information requirements.  (1) Form directive SOR reporting requirements.  (2) Focus SORs on developed named areas of interest.  (3) Provide last time information of value for each SOR.  (4) Tailor each SOR to the selected collection system or organization.  d. Prioritize SORs for collection assets.  3. Task or request collection with all necessary data to execute the mission.  a. Determine the proper tasking or request format.  (1) Use fragmentary orders to task assets, if appropriate.  (2) Use paragraph three "Intelligence Acquisition Tasks" of the intelligence annex to the division operations order.  (3) Coordinate with the G3 to list specific orders in paragraph three of the division operations order.  (4) Transmit requests for information to the next higher or adjacent headquarters to address requirements that exceed organic capabilities.  b. Implement intelligence taskings.  4. Disseminate intelligence information.  5. Evaluate intelligence reporting to ensure all SORs are fully satisfied and the collection plan remains fully synchronized.  a. Maintain collection synchronization by tracking the flow of operations against the intelligence synchronization matrix.  b. Correlate reports to requirements.  (1) Identify the original SOR and requirement that the reported information satisfies.  (2) Develop templates to match incoming reports to outstanding SORs.  c. Screen reports to determine whether the SOR has been satisfied using the following criteria:  (1) Determine the pertinence of information in addressing the tasked SOR;  (2) Determine the completeness of reported information;  (3) Determine the thermine whether the information of value established in the original SOR;  (4) Evaluate whether the information can be used to cue other collection assets.			
(2) Synchronize collection requirements through the development of the intelligence synchronization matrix.  c. Develop Specific Order or Request (SOR) sets from the developed specific information requirements.  (1) Form directive SOR reporting requirements. (2) Focus SORs on developed named areas of interest. (3) Provide last time information of value for each SOR. (4) Tailor each SOR to the selected collection system or organization. d. Prioritize SORs for collection assets.  3. Task or request collection with all necessary data to execute the mission. a. Determine the proper tasking or request format. (1) Use fragmentary orders to task assets, if appropriate. (2) Use paragraph three "Intelligence Acquisition Tasks" of the intelligence annex to the division operations order. (3) Coordinate with the G3 to list specific orders in paragraph three of the division operations order. (4) Transmit requests for information to the next higher or adjacent headquarters to address requirements that exceed organic capabilities. b. Implement intelligence taskings.  4. Disseminate intelligence information.  5. Evaluate intelligence reporting to ensure all SORs are fully satisfied and the collection plan remains fully synchronized. a. Maintain collection synchronization by tracking the flow of operations against the intelligence synchronization matrix. b. Correlate reports to requirements. (1) Identify the original SOR and requirement that the reported information satisfies. (2) Develop templates to match incoming reports to outstanding SORs. c. Screen reports to determine whether the SOR has been satisfied using the following criteria: (1) Determine the pertinence of information in addressing the tasked SOR; (2) Determine the pertinence of information in addressing the tasked SOR; (2) Determine the information was reported by the last time information of value established in the original SOR; (4) Evaluate whether the information can be used to cue other collection assets.			
intelligence synchronization matrix.  c. Develop Specific Order or Request (SOR) sets from the developed specific information requirements.  (1) Form directive SOR reporting requirements. (2) Focus SORs on developed named areas of interest. (3) Provide last time information of value for each SOR. (4) Tailor each SOR to the selected collection system or organization. d. Prioritize SORs for collection assets.  3. Task or request collection with all necessary data to execute the mission. a. Determine the proper tasking or request format. (1) Use fragmentary orders to task assets, if appropriate. (2) Use paragraph three "Intelligence Acquisition Tasks" of the intelligence annex to the division operations order. (3) Coordinate with the G3 to list specific orders in paragraph three of the division operations order. (4) Transmit requests for information to the next higher or adjacent headquarters to address requirements that exceed organic capabilities. b. Implement intelligence taskings.  4. Disseminate intelligence information.  5. Evaluate intelligence reporting to ensure all SORs are fully satisfied and the collection plan remains fully synchronized. a. Maintain collection synchronization by tracking the flow of operations against the intelligence synchronization matrix. b. Correlate reports to requirements. (1) Identify the original SOR and requirement that the reported information satisfies. (2) Develop templates to match incoming reports to outstanding SORs. c. Screen reports to determine whether the SOR has been satisfied using the following criteria: (1) Determine the pertinence of information in addressing the tasked SOR; (2) Determine whether the information was reported by the last time information of value established in the original SOR; (4) Evaluate whether the information can be used to cue other collection assets. d. Provide feedback to collectors and exploiters on the success of the collection effort and SORs			
c. Develop Specific Order or Request (SOR) sets from the developed specific information requirements.  (1) Form directive SOR reporting requirements. (2) Focus SORs on developed named areas of interest. (3) Provide last time information of value for each SOR. (4) Tailor each SOR to the selected collection system or organization. d. Prioritize SORs for collection assets.  3. Task or request collection with all necessary data to execute the mission. a. Determine the proper tasking or request format. (1) Use fragmentary orders to task assets, if appropriate. (2) Use paragraph three "Intelligence Acquisition Tasks" of the intelligence annex to the division operations order. (3) Coordinate with the G3 to list specific orders in paragraph three of the division operations order. (4) Transmit requests for information to the next higher or adjacent headquarters to address requirements that exceed organic capabilities. b. Implement intelligence taskings.  4. Disseminate intelligence information.  5. Evaluate intelligence reporting to ensure all SORs are fully satisfied and the collection plan remains fully synchronized. a. Maintain collection synchronization by tracking the flow of operations against the intelligence synchronization matrix. b. Correlate reports to requirements. (1) Identify the original SOR and requirement that the reported information satisfies. (2) Develop templates to match incoming reports to outstanding SORs. c. Screen reports to determine whether the SOR has been satisfied using the following criteria: (1) Determine the completeness of reported information; (3) Determine the pertinence of information in addressing the tasked SOR; (2) Determine the completeness of reported out to cue other collection assets. d. Provide feedback to collectors and exploiters on the success of the collection effort and SORs			
information requirements.  (1) Form directive SOR reporting requirements.  (2) Focus SORs on developed named areas of interest.  (3) Provide last time information of value for each SOR.  (4) Tailor each SOR to the selected collection system or organization.  d. Prioritize SORs for collection assets.  3. Task or request collection with all necessary data to execute the mission.  a. Determine the proper tasking or request format.  (1) Use fragmentary orders to task assets, if appropriate.  (2) Use paragraph three "Intelligence Acquisition Tasks" of the intelligence annex to the division operations order.  (3) Coordinate with the G3 to list specific orders in paragraph three of the division operations order.  (4) Transmit requests for information to the next higher or adjacent headquarters to address requirements that exceed organic capabilities.  b. Implement intelligence taskings.  4. Disseminate intelligence information.  5. Evaluate intelligence reporting to ensure all SORs are fully satisfied and the collection plan remains fully synchronized.  a. Maintain collection synchronization by tracking the flow of operations against the intelligence synchronization matrix.  b. Correlate reports to requirements.  (1) Identify the original SOR and requirement that the reported information satisfies.  (2) Develop templates to match incoming reports to outstanding SORs.  c. Screen reports to determine whether the SOR has been satisfied using the following criteria:  (1) Determine the pertinence of information in addressing the tasked SOR;  (2) Determine the completeness of reported information;  (3) Determine the original SOR;  (4) Evaluate whether the information was reported by the last time information of value established in the original SOR;  (4) Evaluate whether the information can be used to cue other collection assets.  d. Provide feedback to collectors and exploiters on the success of the collection effort and SORs			
<ul> <li>(1) Form directive SOR reporting requirements.</li> <li>(2) Focus SORs on developed named areas of interest.</li> <li>(3) Provide last time information of value for each SOR.</li> <li>(4) Tailor each SOR to the selected collection system or organization.</li> <li>d. Prioritize SORs for collection assets.</li> <li>3. Task or request collection with all necessary data to execute the mission.</li> <li>a. Determine the proper tasking or request format.</li> <li>(1) Use fragmentary orders to task assets, if appropriate.</li> <li>(2) Use paragraph three "Intelligence Acquisition Tasks" of the intelligence annex to the division operations order.</li> <li>(3) Coordinate with the G3 to list specific orders in paragraph three of the division operations order.</li> <li>(4) Transmit requests for information to the next higher or adjacent headquarters to address requirements that exceed organic capabilities.</li> <li>b. Implement intelligence taskings.</li> <li>4. Disseminate intelligence information.</li> <li>5. Evaluate intelligence reporting to ensure all SORs are fully satisfied and the collection plan remains fully synchronized.</li> <li>a. Maintain collection synchronization by tracking the flow of operations against the intelligence synchronization matrix.</li> <li>b. Correlate reports to requirements.</li> <li>(1) Identify the original SOR and requirement that the reported information satisfies.</li> <li>(2) Develop templates to match incoming reports to outstanding SORs.</li> <li>c. Screen reports to determine whether the SOR has been satisfied using the following criteria: <ul> <li>(1) Determine the pertinence of information in addressing the tasked SOR;</li> <li>(2) Determine the completeness of reported information;</li> <li>(3) Determine the completeness of reported information;</li> <li>(3) Determine the information was reported by the last time information of value established in the original SOR;</li> <li>(4) Evaluate whether the information can be used to cue other collection assets.</li> <li>d. Pr</li></ul></li></ul>			
<ul> <li>(3) Provide last time information of value for each SOR.</li> <li>(4) Tailor each SOR to the selected collection system or organization.</li> <li>d. Prioritize SORs for collection assets.</li> <li>3. Task or request collection with all necessary data to execute the mission.</li> <li>a. Determine the proper tasking or request format.</li> <li>(1) Use fragmentary orders to task assets, if appropriate.</li> <li>(2) Use paragraph three "Intelligence Acquisition Tasks" of the intelligence annex to the division operations order.</li> <li>(3) Coordinate with the G3 to list specific orders in paragraph three of the division operations order.</li> <li>(4) Transmit requests for information to the next higher or adjacent headquarters to address requirements that exceed organic capabilities.</li> <li>b. Implement intelligence taskings.</li> <li>4. Disseminate intelligence information.</li> <li>5. Evaluate intelligence reporting to ensure all SORs are fully satisfied and the collection plan remains fully synchronized.</li> <li>a. Maintain collection synchronization by tracking the flow of operations against the intelligence synchronization matrix.</li> <li>b. Correlate reports to requirements.</li> <li>(1) Identify the original SOR and requirement that the reported information satisfies.</li> <li>(2) Develop templates to match incoming reports to outstanding SORs.</li> <li>c. Screen reports to determine whether the SOR has been satisfied using the following criteria:  <ul> <li>(1) Determine the pertinence of information in addressing the tasked SOR;</li> <li>(2) Determine the completeness of reported information;</li> <li>(3) Determine whether the information was reported by the last time information of value established in the original SOR;</li> <li>(4) Evaluate whether the information can be used to cue other collection assets.</li> <li>d. Provide feedback to collectors and exploiters on the success of the collection effort and SORs</li> </ul> </li> </ul>			
<ul> <li>(4) Tailor each SOR to the selected collection system or organization. d. Prioritize SORs for collection assets.</li> <li>3. Task or request collection with all necessary data to execute the mission. a. Determine the proper tasking or request format. (1) Use fragmentary orders to task assets, if appropriate. (2) Use paragraph three "Intelligence Acquisition Tasks" of the intelligence annex to the division operations order. (3) Coordinate with the G3 to list specific orders in paragraph three of the division operations order. (4) Transmit requests for information to the next higher or adjacent headquarters to address requirements that exceed organic capabilities. b. Implement intelligence taskings.</li> <li>4. Disseminate intelligence information.</li> <li>5. Evaluate intelligence reporting to ensure all SORs are fully satisfied and the collection plan remains fully synchronized. a. Maintain collection synchronization by tracking the flow of operations against the intelligence synchronization matrix. b. Correlate reports to requirements. (1) Identify the original SOR and requirement that the reported information satisfies. (2) Develop templates to match incoming reports to outstanding SORs.</li> <li>c. Screen reports to determine whether the SOR has been satisfied using the following criteria: (1) Determine the pertinence of information in addressing the tasked SOR; (2) Determine whether the information was reported by the last time information of value established in the original SOR; (4) Evaluate whether the information can be used to cue other collection assets.</li> <li>d. Provide feedback to collectors and exploiters on the success of the collection effort and SORs</li> </ul>			
<ul> <li>d. Prioritize SORs for collection assets.</li> <li>3. Task or request collection with all necessary data to execute the mission. <ul> <li>a. Determine the proper tasking or request format.</li> <li>(1) Use fragmentary orders to task assets, if appropriate.</li> <li>(2) Use paragraph three "Intelligence Acquisition Tasks" of the intelligence annex to the division operations order.</li> <li>(3) Coordinate with the G3 to list specific orders in paragraph three of the division operations order.</li> <li>(4) Transmit requests for information to the next higher or adjacent headquarters to address requirements that exceed organic capabilities.</li> <li>b. Implement intelligence taskings.</li> </ul> </li> <li>4. Disseminate intelligence reporting to ensure all SORs are fully satisfied and the collection plan remains fully synchronized. <ul> <li>a. Maintain collection synchronization by tracking the flow of operations against the intelligence synchronization matrix.</li> <li>b. Correlate reports to requirements.</li> <li>(1) Identify the original SOR and requirement that the reported information satisfies.</li> <li>(2) Develop templates to match incoming reports to outstanding SORs.</li> <li>c. Screen reports to determine whether the SOR has been satisfied using the following criteria: <ul> <li>(1) Determine the pertinence of information in addressing the tasked SOR;</li> <li>(2) Determine the completeness of reported information;</li> <li>(3) Determine whether the information was reported by the last time information of value established in the original SOR;</li> <li>(4) Evaluate whether the information can be used to cue other collection assets.</li> <li>d. Provide feedback to collectors and exploiters on the success of the collection effort and SORs</li> </ul> </li> </ul></li></ul>	\		
<ul> <li>3. Task or request collection with all necessary data to execute the mission.</li> <li>a. Determine the proper tasking or request format.</li> <li>(1) Use fragmentary orders to task assets, if appropriate.</li> <li>(2) Use paragraph three "Intelligence Acquisition Tasks" of the intelligence annex to the division operations order.</li> <li>(3) Coordinate with the G3 to list specific orders in paragraph three of the division operations order.</li> <li>(4) Transmit requests for information to the next higher or adjacent headquarters to address requirements that exceed organic capabilities.</li> <li>b. Implement intelligence taskings.</li> <li>4. Disseminate intelligence information.</li> <li>5. Evaluate intelligence reporting to ensure all SORs are fully satisfied and the collection plan remains fully synchronized.</li> <li>a. Maintain collection synchronization by tracking the flow of operations against the intelligence synchronization matrix.</li> <li>b. Correlate reports to requirements.</li> <li>(1) Identify the original SOR and requirement that the reported information satisfies.</li> <li>(2) Develop templates to match incoming reports to outstanding SORs.</li> <li>c. Screen reports to determine whether the SOR has been satisfied using the following criteria:</li> <li>(1) Determine the completeness of reported information;</li> <li>(2) Determine the completeness of reported information;</li> <li>(3) Determine whether the information was reported by the last time information of value established in the original SOR;</li> <li>(4) Evaluate whether the information can be used to cue other collection assets.</li> <li>d. Provide feedback to collectors and exploiters on the success of the collection effort and SORs</li> </ul>			
<ul> <li>a. Determine the proper tasking or request format. <ol> <li>Use fragmentary orders to task assets, if appropriate.</li> <li>Use paragraph three "Intelligence Acquisition Tasks" of the intelligence annex to the division operations order.</li> <li>Coordinate with the G3 to list specific orders in paragraph three of the division operations order.</li> <li>Transmit requests for information to the next higher or adjacent headquarters to address requirements that exceed organic capabilities.</li> <li>Implement intelligence taskings.</li> </ol> </li> <li>Disseminate intelligence information.</li> <li>Evaluate intelligence reporting to ensure all SORs are fully satisfied and the collection plan remains fully synchronized. <ol> <li>Maintain collection synchronization by tracking the flow of operations against the intelligence synchronization matrix.</li> <li>Correlate reports to requirements.</li> <li>Identify the original SOR and requirement that the reported information satisfies.</li> <li>Develop templates to match incoming reports to outstanding SORs.</li> <li>Screen reports to determine whether the SOR has been satisfied using the following criteria: <ol> <li>Determine the pertinence of information in addressing the tasked SOR;</li> <li>Determine the completeness of reported information;</li> <li>Determine whether the information was reported by the last time information of value established in the original SOR;</li> <li>Evaluate whether the information can be used to cue other collection assets.</li> <li>Provide feedback to collectors and exploiters on the success of the collection effort and SORs</li> </ol> </li> </ol></li></ul>	d. Prioritize SORs for collection assets.		
<ul> <li>a. Determine the proper tasking or request format. <ol> <li>Use fragmentary orders to task assets, if appropriate.</li> <li>Use paragraph three "Intelligence Acquisition Tasks" of the intelligence annex to the division operations order.</li> <li>Coordinate with the G3 to list specific orders in paragraph three of the division operations order.</li> <li>Transmit requests for information to the next higher or adjacent headquarters to address requirements that exceed organic capabilities.</li> <li>Implement intelligence taskings.</li> </ol> </li> <li>Disseminate intelligence information.</li> <li>Evaluate intelligence reporting to ensure all SORs are fully satisfied and the collection plan remains fully synchronized. <ol> <li>Maintain collection synchronization by tracking the flow of operations against the intelligence synchronization matrix.</li> <li>Correlate reports to requirements.</li> <li>Identify the original SOR and requirement that the reported information satisfies.</li> <li>Develop templates to match incoming reports to outstanding SORs.</li> <li>Screen reports to determine whether the SOR has been satisfied using the following criteria: <ol> <li>Determine the pertinence of information in addressing the tasked SOR;</li> <li>Determine the completeness of reported information;</li> <li>Determine whether the information was reported by the last time information of value established in the original SOR;</li> <li>Evaluate whether the information can be used to cue other collection assets.</li> <li>Provide feedback to collectors and exploiters on the success of the collection effort and SORs</li> </ol> </li> </ol></li></ul>	3 Task or request collection with all necessary data to execute the mission		
<ol> <li>Use fragmentary orders to task assets, if appropriate.</li> <li>Use paragraph three "Intelligence Acquisition Tasks" of the intelligence annex to the division operations order.</li> <li>Coordinate with the G3 to list specific orders in paragraph three of the division operations order.</li> <li>Transmit requests for information to the next higher or adjacent headquarters to address requirements that exceed organic capabilities.</li> <li>Implement intelligence taskings.</li> <li>Disseminate intelligence information.</li> <li>Evaluate intelligence reporting to ensure all SORs are fully satisfied and the collection plan remains fully synchronized.</li> <li>Maintain collection synchronization by tracking the flow of operations against the intelligence synchronization matrix.</li> <li>Correlate reports to requirements.</li> <li>Identify the original SOR and requirement that the reported information satisfies.</li> <li>Develop templates to match incoming reports to outstanding SORs.</li> <li>Screen reports to determine whether the SOR has been satisfied using the following criteria:         <ol> <li>Determine the pertinence of information in addressing the tasked SOR;</li> <li>Determine the completeness of reported information;</li> <li>Determine the completeness of reported information;</li> <li>Determine whether the information was reported by the last time information of value established in the original SOR;</li> <li>Evaluate whether the information can be used to cue other collection assets.</li> <li>Provide feedback to collectors and exploiters on the success of the collection effort and SORs</li> </ol> </li> </ol>	· · · · · · · · · · · · · · · · · · ·		
<ul> <li>(2) Use paragraph three "Intelligence Acquisition Tasks" of the intelligence annex to the division operations order.</li> <li>(3) Coordinate with the G3 to list specific orders in paragraph three of the division operations order.</li> <li>(4) Transmit requests for information to the next higher or adjacent headquarters to address requirements that exceed organic capabilities.</li> <li>b. Implement intelligence taskings.</li> <li>4. Disseminate intelligence information.</li> <li>5. Evaluate intelligence reporting to ensure all SORs are fully satisfied and the collection plan remains fully synchronized.</li> <li>a. Maintain collection synchronization by tracking the flow of operations against the intelligence synchronization matrix.</li> <li>b. Correlate reports to requirements.</li> <li>(1) Identify the original SOR and requirement that the reported information satisfies.</li> <li>(2) Develop templates to match incoming reports to outstanding SORs.</li> <li>c. Screen reports to determine whether the SOR has been satisfied using the following criteria:</li> <li>(1) Determine the pertinence of information in addressing the tasked SOR;</li> <li>(2) Determine the completeness of reported information;</li> <li>(3) Determine whether the information was reported by the last time information of value established in the original SOR;</li> <li>(4) Evaluate whether the information can be used to cue other collection assets.</li> <li>d. Provide feedback to collectors and exploiters on the success of the collection effort and SORs</li> </ul>			
annex to the division operations order.  (3) Coordinate with the G3 to list specific orders in paragraph three of the division operations order.  (4) Transmit requests for information to the next higher or adjacent headquarters to address requirements that exceed organic capabilities.  b. Implement intelligence taskings.  4. Disseminate intelligence information.  5. Evaluate intelligence reporting to ensure all SORs are fully satisfied and the collection plan remains fully synchronized.  a. Maintain collection synchronization by tracking the flow of operations against the intelligence synchronization matrix.  b. Correlate reports to requirements.  (1) Identify the original SOR and requirement that the reported information satisfies.  (2) Develop templates to match incoming reports to outstanding SORs.  c. Screen reports to determine whether the SOR has been satisfied using the following criteria:  (1) Determine the pertinence of information in addressing the tasked SOR;  (2) Determine the completeness of reported information;  (3) Determine whether the information was reported by the last time information of value established in the original SOR;  (4) Evaluate whether the information can be used to cue other collection assets.  d. Provide feedback to collectors and exploiters on the success of the collection effort and SORs			
division operations order.  (4) Transmit requests for information to the next higher or adjacent headquarters to address requirements that exceed organic capabilities.  b. Implement intelligence taskings.  4. Disseminate intelligence information.  5. Evaluate intelligence reporting to ensure all SORs are fully satisfied and the collection plan remains fully synchronized.  a. Maintain collection synchronization by tracking the flow of operations against the intelligence synchronization matrix.  b. Correlate reports to requirements.  (1) Identify the original SOR and requirement that the reported information satisfies.  (2) Develop templates to match incoming reports to outstanding SORs.  c. Screen reports to determine whether the SOR has been satisfied using the following criteria:  (1) Determine the pertinence of information in addressing the tasked SOR;  (2) Determine the completeness of reported information;  (3) Determine whether the information was reported by the last time information of value established in the original SOR;  (4) Evaluate whether the information can be used to cue other collection assets.  d. Provide feedback to collectors and exploiters on the success of the collection effort and SORs			
<ul> <li>(4) Transmit requests for information to the next higher or adjacent headquarters to address requirements that exceed organic capabilities.</li> <li>b. Implement intelligence taskings.</li> <li>4. Disseminate intelligence information.</li> <li>5. Evaluate intelligence reporting to ensure all SORs are fully satisfied and the collection plan remains fully synchronized. <ul> <li>a. Maintain collection synchronization by tracking the flow of operations against the intelligence synchronization matrix.</li> <li>b. Correlate reports to requirements.</li> <li>(1) Identify the original SOR and requirement that the reported information satisfies.</li> <li>(2) Develop templates to match incoming reports to outstanding SORs.</li> <li>c. Screen reports to determine whether the SOR has been satisfied using the following criteria: <ul> <li>(1) Determine the pertinence of information in addressing the tasked SOR;</li> <li>(2) Determine the completeness of reported information;</li> <li>(3) Determine whether the information was reported by the last time information of value established in the original SOR;</li> <li>(4) Evaluate whether the information can be used to cue other collection assets.</li> <li>d. Provide feedback to collectors and exploiters on the success of the collection effort and SORs</li> </ul> </li> </ul></li></ul>			
headquarters to address requirements that exceed organic capabilities.  b. Implement intelligence taskings.  4. Disseminate intelligence information.  5. Evaluate intelligence reporting to ensure all SORs are fully satisfied and the collection plan remains fully synchronized.  a. Maintain collection synchronization by tracking the flow of operations against the intelligence synchronization matrix.  b. Correlate reports to requirements.  (1) Identify the original SOR and requirement that the reported information satisfies.  (2) Develop templates to match incoming reports to outstanding SORs.  c. Screen reports to determine whether the SOR has been satisfied using the following criteria:  (1) Determine the pertinence of information in addressing the tasked SOR;  (2) Determine the completeness of reported information;  (3) Determine whether the information was reported by the last time information of value established in the original SOR;  (4) Evaluate whether the information can be used to cue other collection assets.  d. Provide feedback to collectors and exploiters on the success of the collection effort and SORs	division operations order.		
capabilities. b. Implement intelligence taskings.  4. Disseminate intelligence information.  5. Evaluate intelligence reporting to ensure all SORs are fully satisfied and the collection plan remains fully synchronized. a. Maintain collection synchronization by tracking the flow of operations against the intelligence synchronization matrix. b. Correlate reports to requirements. (1) Identify the original SOR and requirement that the reported information satisfies. (2) Develop templates to match incoming reports to outstanding SORs. c. Screen reports to determine whether the SOR has been satisfied using the following criteria: (1) Determine the pertinence of information in addressing the tasked SOR; (2) Determine the completeness of reported information; (3) Determine whether the information was reported by the last time information of value established in the original SOR; (4) Evaluate whether the information can be used to cue other collection assets. d. Provide feedback to collectors and exploiters on the success of the collection effort and SORs			
<ul> <li>b. Implement intelligence taskings.</li> <li>4. Disseminate intelligence information.</li> <li>5. Evaluate intelligence reporting to ensure all SORs are fully satisfied and the collection plan remains fully synchronized. <ul> <li>a. Maintain collection synchronization by tracking the flow of operations against the intelligence synchronization matrix.</li> <li>b. Correlate reports to requirements.</li> <li>(1) Identify the original SOR and requirement that the reported information satisfies.</li> <li>(2) Develop templates to match incoming reports to outstanding SORs.</li> <li>c. Screen reports to determine whether the SOR has been satisfied using the following criteria: <ul> <li>(1) Determine the pertinence of information in addressing the tasked SOR;</li> <li>(2) Determine the completeness of reported information;</li> <li>(3) Determine whether the information was reported by the last time information of value established in the original SOR;</li> <li>(4) Evaluate whether the information can be used to cue other collection assets.</li> <li>d. Provide feedback to collectors and exploiters on the success of the collection effort and SORs</li> </ul> </li> </ul></li></ul>			
<ul> <li>4. Disseminate intelligence information.</li> <li>5. Evaluate intelligence reporting to ensure all SORs are fully satisfied and the collection plan remains fully synchronized. <ul> <li>a. Maintain collection synchronization by tracking the flow of operations against the intelligence synchronization matrix.</li> <li>b. Correlate reports to requirements.</li> <li>(1) Identify the original SOR and requirement that the reported information satisfies.</li> <li>(2) Develop templates to match incoming reports to outstanding SORs.</li> <li>c. Screen reports to determine whether the SOR has been satisfied using the following criteria:</li> <li>(1) Determine the pertinence of information in addressing the tasked SOR;</li> <li>(2) Determine the completeness of reported information;</li> <li>(3) Determine whether the information was reported by the last time information of value established in the original SOR;</li> <li>(4) Evaluate whether the information can be used to cue other collection assets.</li> <li>d. Provide feedback to collectors and exploiters on the success of the collection effort and SORs</li> </ul> </li> </ul>	·		
<ul> <li>5. Evaluate intelligence reporting to ensure all SORs are fully satisfied and the collection plan remains fully synchronized.</li> <li>a. Maintain collection synchronization by tracking the flow of operations against the intelligence synchronization matrix.</li> <li>b. Correlate reports to requirements.</li> <li>(1) Identify the original SOR and requirement that the reported information satisfies.</li> <li>(2) Develop templates to match incoming reports to outstanding SORs.</li> <li>c. Screen reports to determine whether the SOR has been satisfied using the following criteria:</li> <li>(1) Determine the pertinence of information in addressing the tasked SOR;</li> <li>(2) Determine the completeness of reported information;</li> <li>(3) Determine whether the information was reported by the last time information of value established in the original SOR;</li> <li>(4) Evaluate whether the information can be used to cue other collection assets.</li> <li>d. Provide feedback to collectors and exploiters on the success of the collection effort and SORs</li> </ul>	b. Implement intelligence taskings.		
collection plan remains fully synchronized.  a. Maintain collection synchronization by tracking the flow of operations against the intelligence synchronization matrix.  b. Correlate reports to requirements.  (1) Identify the original SOR and requirement that the reported information satisfies.  (2) Develop templates to match incoming reports to outstanding SORs.  c. Screen reports to determine whether the SOR has been satisfied using the following criteria:  (1) Determine the pertinence of information in addressing the tasked SOR;  (2) Determine the completeness of reported information;  (3) Determine whether the information was reported by the last time information of value established in the original SOR;  (4) Evaluate whether the information can be used to cue other collection assets.  d. Provide feedback to collectors and exploiters on the success of the collection effort and SORs	Disseminate intelligence information.		
collection plan remains fully synchronized.  a. Maintain collection synchronization by tracking the flow of operations against the intelligence synchronization matrix.  b. Correlate reports to requirements.  (1) Identify the original SOR and requirement that the reported information satisfies.  (2) Develop templates to match incoming reports to outstanding SORs.  c. Screen reports to determine whether the SOR has been satisfied using the following criteria:  (1) Determine the pertinence of information in addressing the tasked SOR;  (2) Determine the completeness of reported information;  (3) Determine whether the information was reported by the last time information of value established in the original SOR;  (4) Evaluate whether the information can be used to cue other collection assets.  d. Provide feedback to collectors and exploiters on the success of the collection effort and SORs	5. Evaluate intelligence reporting to ensure all SORs are fully satisfied and the		
<ul> <li>a. Maintain collection synchronization by tracking the flow of operations against the intelligence synchronization matrix.</li> <li>b. Correlate reports to requirements. <ul> <li>(1) Identify the original SOR and requirement that the reported information satisfies.</li> <li>(2) Develop templates to match incoming reports to outstanding SORs.</li> </ul> </li> <li>c. Screen reports to determine whether the SOR has been satisfied using the following criteria: <ul> <li>(1) Determine the pertinence of information in addressing the tasked SOR;</li> <li>(2) Determine the completeness of reported information;</li> <li>(3) Determine whether the information was reported by the last time information of value established in the original SOR;</li> <li>(4) Evaluate whether the information can be used to cue other collection assets.</li> </ul> </li> <li>d. Provide feedback to collectors and exploiters on the success of the collection effort and SORs</li> </ul>	, , , , , , , , , , , , , , , , , , , ,		
against the intelligence synchronization matrix.  b. Correlate reports to requirements.  (1) Identify the original SOR and requirement that the reported information satisfies.  (2) Develop templates to match incoming reports to outstanding SORs.  c. Screen reports to determine whether the SOR has been satisfied using the following criteria:  (1) Determine the pertinence of information in addressing the tasked SOR;  (2) Determine the completeness of reported information;  (3) Determine whether the information was reported by the last time information of value established in the original SOR;  (4) Evaluate whether the information can be used to cue other collection assets.  d. Provide feedback to collectors and exploiters on the success of the collection effort and SORs			
<ol> <li>Identify the original SOR and requirement that the reported information satisfies.</li> <li>Develop templates to match incoming reports to outstanding SORs.</li> <li>Screen reports to determine whether the SOR has been satisfied using the following criteria:         <ol> <li>Determine the pertinence of information in addressing the tasked SOR;</li> <li>Determine the completeness of reported information;</li> <li>Determine whether the information was reported by the last time information of value established in the original SOR;</li> <li>Evaluate whether the information can be used to cue other collection assets.</li> </ol> </li> <li>Provide feedback to collectors and exploiters on the success of the collection effort and SORs</li> </ol>	against the intelligence synchronization matrix.		
satisfies.  (2) Develop templates to match incoming reports to outstanding SORs.  c. Screen reports to determine whether the SOR has been satisfied using the following criteria:  (1) Determine the pertinence of information in addressing the tasked SOR;  (2) Determine the completeness of reported information;  (3) Determine whether the information was reported by the last time information of value established in the original SOR;  (4) Evaluate whether the information can be used to cue other collection assets.  d. Provide feedback to collectors and exploiters on the success of the collection effort and SORs			
<ul> <li>(2) Develop templates to match incoming reports to outstanding SORs.</li> <li>c. Screen reports to determine whether the SOR has been satisfied using the following criteria: <ul> <li>(1) Determine the pertinence of information in addressing the tasked SOR;</li> <li>(2) Determine the completeness of reported information;</li> <li>(3) Determine whether the information was reported by the last time information of value established in the original SOR;</li> <li>(4) Evaluate whether the information can be used to cue other collection assets.</li> <li>d. Provide feedback to collectors and exploiters on the success of the collection effort and SORs</li> </ul> </li> </ul>			
<ul> <li>c. Screen reports to determine whether the SOR has been satisfied using the following criteria: <ol> <li>Determine the pertinence of information in addressing the tasked SOR;</li> <li>Determine the completeness of reported information;</li> <li>Determine whether the information was reported by the last time information of value established in the original SOR;</li> <li>Evaluate whether the information can be used to cue other collection assets.</li> </ol> </li> <li>Provide feedback to collectors and exploiters on the success of the collection effort and SORs</li> </ul>			
following criteria:  (1) Determine the pertinence of information in addressing the tasked SOR; (2) Determine the completeness of reported information; (3) Determine whether the information was reported by the last time information of value established in the original SOR; (4) Evaluate whether the information can be used to cue other collection assets.  d. Provide feedback to collectors and exploiters on the success of the collection effort and SORs			
<ul> <li>(1) Determine the pertinence of information in addressing the tasked SOR;</li> <li>(2) Determine the completeness of reported information;</li> <li>(3) Determine whether the information was reported by the last time information of value established in the original SOR;</li> <li>(4) Evaluate whether the information can be used to cue other collection assets.</li> <li>d. Provide feedback to collectors and exploiters on the success of the collection effort and SORs</li> </ul>			
<ul> <li>(2) Determine the completeness of reported information;</li> <li>(3) Determine whether the information was reported by the last time information of value established in the original SOR;</li> <li>(4) Evaluate whether the information can be used to cue other collection assets.</li> <li>d. Provide feedback to collectors and exploiters on the success of the collection effort and SORs</li> </ul>			
<ul> <li>(3) Determine whether the information was reported by the last time information of value established in the original SOR;</li> <li>(4) Evaluate whether the information can be used to cue other collection assets.</li> <li>d. Provide feedback to collectors and exploiters on the success of the collection effort and SORs</li> </ul>	,		
information of value established in the original SOR;  (4) Evaluate whether the information can be used to cue other collection assets.  d. Provide feedback to collectors and exploiters on the success of the collection effort and SORs			
<ul><li>(4) Evaluate whether the information can be used to cue other collection assets.</li><li>d. Provide feedback to collectors and exploiters on the success of the collection effort and SORs</li></ul>			
assets. d. Provide feedback to collectors and exploiters on the success of the collection effort and SORs			
d. Provide feedback to collectors and exploiters on the success of the collection effort and SORs	· ·		
collection effort and SORs			
	·		
and the following to be defined.	that still need to be satisfied.		

TASK STEPS AND PERFORMANCE MEASURES	GO	NO-GO
<ul> <li>6. Update collection planning to ensure SORs are updated and synchronization is maintained.</li> <li>a. Eliminate satisfied collection requirements.</li> <li>b. Redirect assets to unsatisfied requirements.</li> <li>c. Cue assets to collection opportunities that develop during operations.</li> <li>d. Maintain synchronization as the need for changes in the collection plan becomes apparent.</li> <li>e. Add new collection requirements as planning or execution of the course of action evolves and the threat situation develops.</li> </ul>		

TASK PERFORMANCE / EVALUATION SUMMARY BLOCK							
ITERATION	1	2	3	4	5	М	TOTAL
TOTAL TASK STEPS EVALUATED							
TOTAL TASK STEPS "GO"							
TRAINING STATUS "GO"/"NO-GO"							

<sup>&</sup>quot;\*" indicates a leader task step.

Task Number	Task Title	References
01-9001.19-0002	Take Charge of a Company, Staff Section, or Equivalent Sized Organization	STP 21-II-MQS
		STP 21-I-MQS
01-9007.01-0130	Write to Persuade a Decision Maker to Choose a Course of Action	STP 21-II-MQS
		STP 21-I-MQS
01-9007.01-0250	Brief to Inform, Persuade, or Direct	STP 21-II-MQS
		STP 21-I-MQS
01-9017.02-0002	Conduct a Battle Analysis	STP 21-II-MQS
		STP 21-I-MQS
03-9001.10-0004	Apply the Ethical Decision-Making Process as a Commander or Staff Officer	STP 21-II-MQS
		STP 21-I-MQS
03-9001.12-0003	Communicate Effectively as a Commander or Staff Officer	STP 21-II-MQS
		STP 21-I-MQS
03-9001.13-0001	Solve Problems Using the Military Problem Solving Process	STP 21-II-MQS
	· ·	STP 21-I-MQS
04-9007.01-0220	Write to Inform or Direct	STP 21-II-MQS
		STP 21-I-MQS

# SUPPORTING COLLECTIVE TASKS: NONE

# **OPFOR TASKS AND STANDARDS**

**TASK:** Disrupt Enemy Movement and Operations Using Tactical Nuclear Weapons (34-OPFOR-1002)

**CONDITION:** Orders have been received to use tactical nuclear weapons in the enemy's rear. Key locations have been identified.

**STANDARD:** Tactical nuclear missiles were delivered on target. Movement of equipment and supplies was disrupted or delayed to forward areas. Enemy equipment and supplies were destroyed. A high rate of nuclear casualties was inflicted among enemy troops.

**TASK:** Disrupt Enemy Movement and Operations Using Persistent and Non-Persistent Chemical Weapons (34-OPFOR-1001)

**CONDITION:** Conventional artillery weapons or aircraft are available to deliver chemical weapons. Routes and key bases in the rear area have been selected.

**ELEMENT: ANAL & CTRL ELEM HQ** 

**TASK:** Direct Intelligence Operations (DIV) (34-7-2009)

(<u>FM 34-10</u>) (FM 100-5) (FM 101-5) (FM 34-1) (FM 34-2) (FM 34-3)

**ITERATION:** 1 2 3 4 5 M (Circle)

COMMANDER/LEADER ASSESSMENT: T P U (Circle)

**CONDITIONS:** The division is supported by corps and echelons above corps information and intelligence collection assets. The commander has approved the priority intelligence requirements and information requirements and given his concept of operations. The all source analysis system enclaves are operational and communications via the compartmented all source analysis system message processing system and/or communications control set are established. Some iterations of this task should be performed in MOPP4.

**TASK STANDARDS:** Synchronized collection assets, managed the collection operation, and disseminated timely accurate intelligence IAW the commander's requirement.

TASK STEPS AND PERFORMANCE MEASURES	GO	NO-GO
<ol> <li>Review current and future requirements.         <ul> <li>a. Monitor the current and projected enemy situation and courses of action and compare enemy situation to current/projected friendly situation.</li> <li>b. Recommend changes to the priority intelligence requirements (PIR).</li> <li>c. Recommend changes to the Information requirements (IR).</li> <li>d. Recommend changes to the military intelligence organization for combat, as required, in coordination with the operations and plans officer (G3).</li> <li>e. Update collection plan continuously as PIR &amp; IR are satisfied and new PIR &amp; IR are received.</li> <li>f. Assist the G3 in planning target acquisition and disseminating information.</li> </ul> </li> <li>* 2. Supervise the division analysis and control element in its intelligence acquisition.         <ul> <li>a. Supervise execution of intelligence acquisition tasks by corps units.</li> <li>b. Monitor status of requests for intelligence information.</li> <li>c. Initiates new requests for intelligence information as required.</li> <li>d. Coordinate/synchronize ground and aerial reconnaissance and surveillance operations with other collection assets.</li> <li>e. Manage intelligence collection operations and assist in planning collection operations in coordination with the G3 and fire support planners.</li> <li>f. Evaluation, collection, and reporting. Adjust tasking/retask as necessary.</li> <li>g. Disseminate intelligence requirements via fragmentary order/intelligence annex.</li> </ul> </li> </ol>		
* 3. Supervise exploitation of captured personnel, documents, and material in accordance with PIR and IR.		
* 4. Direct weather support for current and future operations.		
* 5. Direct topographic support for current and future operations.		
* 6. Coordinate the intelligence effort between the main and tactical command posts.		
* 7. Monitor the release/dissemination of all intelligence products.		

TASK PERFORMANCE / EVALUATION SUMMARY BLOCK							
ITERATION	1	2	3	4	5	M	TOTAL
TOTAL TASK STEPS EVALUATED							
TOTAL TASK STEPS "GO"							
TRAINING STATUS "GO"/"NO-GO"							

<sup>&</sup>quot;\*" indicates a leader task step.

Task Number	Task Title	References
01-9001.19-0002	Take Charge of a Company, Staff Section, or Equivalent Sized Organization	STP 21-II-MQS
		STP 21-I-MQS
01-9007.01-0130	Write to Persuade a Decision Maker to Choose a Course of Action	STP 21-II-MQS
		STP 21-I-MQS
01-9007.01-0250	Brief to Inform, Persuade, or Direct	STP 21-II-MQS
		STP 21-I-MQS
01-9017.02-0002	Conduct a Battle Analysis	STP 21-II-MQS
		STP 21-I-MQS
03-9001.10-0004	Apply the Ethical Decision-Making Process as a Commander or Staff Officer	STP 21-II-MQS
		STP 21-I-MQS
03-9001.12-0003	Communicate Effectively as a Commander or Staff Officer	STP 21-II-MQS
		STP 21-I-MQS
03-9001.13-0001	Solve Problems Using the Military Problem Solving Process	STP 21-II-MQS
	3	STP 21-I-MQS
03-9001.14-0002	Motivate Subordinates to Accomplish Unit Missions	STP 21-II-MQS
		STP 21-I-MQS
03-9003.02-0001	Manage Accident Risk in Unit Operations	STP 21-II-MQS
		STP 21-I-MQS
03-9003.03-0001	Supervise the Management of Accident Risk in Unit Operations	STP 21-II-MQS
	·	STP 21-I-MQS
04-9007.01-0220	Write to Inform or Direct	STP 21-II-MQS
		STP 21-I-MQS

### SUPPORTING COLLECTIVE TASKS: NONE

### **OPFOR TASKS AND STANDARDS**

**TASK:** Disrupt Enemy Movement and Operations Using Tactical Nuclear Weapons (34-OPFOR-1002)

**CONDITION:** Orders have been received to use tactical nuclear weapons in the enemy's rear. Key locations have been identified.

**STANDARD:** Tactical nuclear missiles were delivered on target. Movement of equipment and supplies was disrupted or delayed to forward areas. Enemy equipment and supplies were destroyed. A high rate of nuclear casualties was inflicted among enemy troops.

**TASK:** Conduct Electronic Warfare (34-OPFOR-1012)

**CONDITION:** OPFOR employs collection and direction finding assets (ground and air), to monitor and locate enemy forces.

**STANDARD:** The positions of enemy command, intelligence, and logistics units were located. The locations of the positions were forwarded to OPFOR headquarters. Jamming signals were used against enemy radio receivers. Enemy radio nets were monitored and all information of intelligence value was reported to OPFOR HQ.

**TASK:** Disrupt Enemy Movement and Operations Using Persistent and Non-Persistent Chemical Weapons (34-OPFOR-1001)

**CONDITION:** Conventional artillery weapons or aircraft are available to deliver chemical weapons. Routes and key bases in the rear area have been selected.

**ELEMENT: ACE** 

TASK: Maintain the Current Enemy Situation (DIV) (34-7-2010)

 (FM 34-130)
 (FM 100-5)
 (FM 101-5)

 (FM 34-1)
 (FM 34-10)
 (FM 34-2)

(FM 34-3)

ITERATION: 1 2 3 4 5 M (Circle)

COMMANDER/LEADER ASSESSMENT: T P U (Circle)

**CONDITIONS:** Given the division tactical standing operating procedures, combat information, and intelligence. The all source analysis system enclaves are operational and communications via the compartmented all source analysis system message processing system and/or communication control set are established. The corps area intelligence package in digital or hard copy format is available. Some iterations of this task should be performed in MOPP4.

**TASK STANDARDS:** Maintained the current enemy situation in the all-source enemy order of battle to reflect unforeseen or newly developing risks or vulnerabilities of the command, and projected future courses of action (through situational and event templating) against which plans for future operations could be developed. Enemy courses of action were reassessed, confirmed, or denied based on the latest enemy order of battle, terrain, and weather information.

TASK STEPS AND PERFORMANCE MEASURES	GO	NO-GO
<ul> <li>* 1. Receive the commander's priority intelligence requirements and information requirements.</li> </ul>		
<ul> <li>a. Merge significant aspects of the area of operations and current enemy situation.</li> </ul>		
<ul> <li>Use the priority intelligence requirements/information requirements to drive the analysis of the current enemy situation.</li> </ul>		
<ul> <li>c. Analyze and compare current enemy dispositions and compositions with projected courses of action.</li> </ul>		
<ul> <li>d. Confirm or deny courses of action and update the enemy situation based on current intelligence and intelligence preparation of the battlefield products. Track status of latest time information is of value for each priority intelligence requirement.</li> </ul>		
2. Provide the commander with the intelligence estimate, as required.		
3. Maintain the current situation map.		
<ul> <li>a. Portray the enemy situation and locations.</li> </ul>		
<ul> <li>b. Include enemy capabilities and vulnerabilities.</li> </ul>		
<ul> <li>c. Include prioritized courses of action and probable future intent.</li> </ul>		
<ul> <li>d. List recent significant events and indicators of future events.</li> </ul>		
Note: If a digitized or conventional enhanced division the following may apply:		
Maintain the current situation on the all source analysis system-remote workstation		
and the maneuver control station (Phoenix) to provide the common relevant picture.		

TASK PERFORMANCE / EVALUATION SUMMARY BLOCK							
ITERATION							
TOTAL TASK STEPS EVALUATED							
TOTAL TASK STEPS "GO"							
TRAINING STATUS "GO"/"NO-GO"							

<sup>&</sup>quot;\*" indicates a leader task step.

Task Number	Task Title	References
01-9001.19-0002	Take Charge of a Company, Staff Section, or Equivalent Sized Organization	STP 21-II-MQS
		STP 21-I-MQS
01-9007.01-0130	Write to Persuade a Decision Maker to Choose a Course of Action	STP 21-II-MQS
		STP 21-I-MQS
01-9007.01-0250	Brief to Inform, Persuade, or Direct	STP 21-II-MQS
		STP 21-I-MQS
01-9017.02-0002	Conduct a Battle Analysis	STP 21-II-MQS
		STP 21-I-MQS
03-9001.10-0004	Apply the Ethical Decision-Making Process as a Commander or Staff Officer	STP 21-II-MQS
		STP 21-I-MQS
03-9001.12-0003	Communicate Effectively as a Commander or Staff Officer	STP 21-II-MQS
		STP 21-I-MQS
03-9001.13-0001	Solve Problems Using the Military Problem Solving Process	STP 21-II-MQS
	<b>C</b>	STP 21-I-MQS
04-9007.01-0220	Write to Inform or Direct	STP 21-II-MQS
		STP 21-I-MQS
071-329-1019(SL2)	Use a Map Overlay	STP 21-24-SMCT
071-332-5000(SL3)	Prepare an Operation Overlay	STP 21-24-SMCT
071-332-5021(SL3)	Prepare a Situation Map	STP 21-24-SMCT

### SUPPORTING COLLECTIVE TASKS: NONE

### **OPFOR TASKS AND STANDARDS**

TASK: Disrupt Enemy Movement and Operations Using Tactical Nuclear Weapons (34-OPFOR-1002)

**CONDITION:** Orders have been received to use tactical nuclear weapons in the enemy's rear. Key locations have been identified.

**STANDARD:** Tactical nuclear missiles were delivered on target. Movement of equipment and supplies was disrupted or delayed to forward areas. Enemy equipment and supplies were destroyed. A high rate of nuclear casualties was inflicted among enemy troops.

**TASK:** Disrupt Enemy Movement and Operations Using Persistent and Non-Persistent Chemical Weapons (34-OPFOR-1001)

**CONDITION:** Conventional artillery weapons or aircraft are available to deliver chemical weapons. Routes and key bases in the rear area have been selected.

**ELEMENT: ANAL & CTRL ELEM HQ** 

**TASK:** Supervise Intelligence Operations (DIV) (34-7-2012)

(<u>FM 34-1</u>) (BBS) (FM 100-5) (FM 101-5) (FM 34-10)

(FM 34-2) (FM 34-3)

ITERATION: 1 2 3 4 5 M (Circle)

COMMANDER/LEADER ASSESSMENT: T P U (Circle)

**CONDITIONS:** Given the analysis and control element is established at the division's main command post under the supervision of G2. The all source analysis system enclaves are operational and communications via the compartmented all source analysis system message processing system and/or communication control set are established. The analysis and control element will provide intelligence and electronic warfare support to the division and insure implementation of the collection management plan. Communications have been established with higher, adjacent, and subordinate units. Some iterations of this task should be performed in MOPP4.

**TASK STANDARDS:** Supervised intelligence operations in the analysis and control element in accordance with the G2's guidance and unit standing operating procedures.

TASK STEPS AND PERFORMANCE MEASURES	GO	NO-GO
Provide priority intelligence requirements and information requirements to subordinate or attached elements. Conduct random checks with the subordinate brigade S2s to ensure the latest priority intelligence requirements and information requirements have been received.  Note: Supervision of the Analysis and Control Element (ACE) is conducted at two levels, i.e., the G2 with overall supervision responsibility and the ACE chief who performs routine supervision and management functions.		
<ul> <li>* 2. Receive tasking from the corps G2.</li> <li>a. Conduct briefings of assigned elements on the current situation and new taskings.</li> <li>b. Review taskings for clarity and completeness.</li> <li>c. Ensure missions are synchronized with the operation.</li> </ul>		
* 3. The G2 will prioritize intelligence collection requirements.		
* 4. The ACE chief will provide intelligence support to intelligence and electronic warfare operations as required.		
* 5. Supervise the staff weather and terrain efforts in support of the intelligence preparation of the battlefield process (G2).		
* 6. The ACE chief will orchestrate the development of all intelligence products.		
* 7. The ACE chief will manage submission of those intelligence products ready for dissemination to the G2 for review and approval.		

TASK PERFORMANCE / EVALUATION SUMMARY BLOCK							
ITERATION	1	2	3	4	5	M	TOTAL
TOTAL TASK STEPS EVALUATED							
TOTAL TASK STEPS "GO"							
TRAINING STATUS "GO"/"NO-GO"							

<sup>&</sup>quot;\*" indicates a leader task step.

Task Number	Task Title	References
01-9001.19-0002	Take Charge of a Company, Staff Section, or Equivalent Sized Organization	STP 21-II-MQS
	· -	STP 21-I-MQS
01-9007.01-0130	Write to Persuade a Decision Maker to Choose a Course of Action	STP 21-II-MQS
		STP 21-I-MQS
01-9007.01-0250	Brief to Inform, Persuade, or Direct	STP 21-II-MQS
		STP 21-I-MQS
01-9017.02-0002	Conduct a Battle Analysis	STP 21-II-MQS
		STP 21-I-MQS
03-9001.10-0004	Apply the Ethical Decision-Making Process as a Commander or Staff Officer	STP 21-II-MQS
		STP 21-I-MQS
03-9001.12-0003	Communicate Effectively as a Commander or Staff Officer	STP 21-II-MQS
		STP 21-I-MQS
03-9001.13-0001	Solve Problems Using the Military Problem Solving Process	STP 21-II-MQS
	<b>C</b>	STP 21-I-MQS
03-9001.14-0002	Motivate Subordinates to Accomplish Unit Missions	STP 21-II-MQS
		STP 21-I-MQS
03-9003.02-0001	Manage Accident Risk in Unit Operations	STP 21-II-MQS
		STP 21-I-MQS
03-9003.03-0001	Supervise the Management of Accident Risk in Unit Operations	STP 21-II-MQS
	·	STP 21-I-MQS
04-9007.01-0220	Write to Inform or Direct	STP 21-II-MQS
		STP 21-I-MQS

### SUPPORTING COLLECTIVE TASKS: NONE

### **OPFOR TASKS AND STANDARDS**

**TASK:** Disrupt Enemy Movement and Operations Using Tactical Nuclear Weapons (34-OPFOR-1002)

**CONDITION:** Orders have been received to use tactical nuclear weapons in the enemy's rear. Key locations have been identified.

**STANDARD:** Tactical nuclear missiles were delivered on target. Movement of equipment and supplies was disrupted or delayed to forward areas. Enemy equipment and supplies were destroyed. A high rate of nuclear casualties was inflicted among enemy troops.

**TASK:** Disrupt Enemy Movement and Operations Using Persistent and Non-Persistent Chemical Weapons (34-OPFOR-1001)

**CONDITION:** Conventional artillery weapons or aircraft are available to deliver chemical weapons. Routes and key bases in the rear area have been selected.

**ELEMENT: ACE** 

**TASK:** Process Specific Information Requirements (SIR) Data (DIV) (34-7-2013) (FM 34-1) (FM 34-10) (FM 34-3)

**ITERATION:** 1 2 3 4 5 M (Circle)

COMMANDER/LEADER ASSESSMENT: T P U (Circle)

**CONDITIONS:** The division G2 and analysis and control element are collocated at the division's main and tactical command posts. Both sections are operational and intelligence information is being received. The all source analysis system enclaves are operational and communications via the compartmented all source analysis system message processing system and/or communication control set are established. Some iterations of this task should be performed in MOPP4.

**TASK STANDARDS:** Processed information to determine enemy dispositions and intentions to enable the commander to identify and take appropriate action at a decisive point in the battle.

TASK STEPS AND PERFORMANCE MEASURES	GO	NO-GO
<ol> <li>Determine specific information requirements (SIR).         <ul> <li>a. Identify enemy activities and characteristics that fulfill information requirements.</li> <li>b. Write SIRs in "question" format.</li> <li>c. Integrate SIRs into the collection plan.</li> <li>d. Identify information and intelligence gaps.</li> <li>e. Develop SIRs, such as:</li></ul></li></ol>		
<ol> <li>Process incoming intelligence data and:         <ul> <li>a. Determine the reliability of the source or agency;</li> <li>b. Determine the credibility of incoming information;</li> <li>c. Compare incoming data with the intelligence estimate;</li> <li>d. Compare incoming data with intelligence products developed during the intelligence preparation of the battlefield process against the:</li></ul></li></ol>		
(2) Weather; (3) Terrain; (4) Training; (5) Tactics; (6) Doctrine; (7) Disposition; (8) Personalities;		

TASK STEPS AND PERFORMANCE MEASURES	GO	NO-GO
(9) Indicators.		
g. The G2/analysis and control element provide the division chemical officer an estimate of the enemy's ability to initiate nuclear, biological, and chemical operations.		
<ul> <li>h. The analysis and control element provides input to the G2 to assist in the development of: <ol> <li>(1) Command information analysis;</li> <li>(2) Operations security analysis;</li> <li>(3) Electronic warfare analysis;</li> <li>(4) Tactical deception plan.</li> </ol> </li> </ul>		
<ul> <li>i. The analysis and control element provides the G2 with estimates (with the help of the division chemical officer) of the effects of enemy delivered smoke munitions and nuclear, biological, and chemical weapons on friendly operations.</li> </ul>		

TASK PERFORMANCE / EVALUATION SUMMARY BLOCK							
ITERATION 1 2 3 4 5 M TOTAL						TOTAL	
TOTAL TASK STEPS EVALUATED							
TOTAL TASK STEPS "GO"							
TRAINING STATUS "GO"/"NO-GO"							

<sup>&</sup>quot;\*" indicates a leader task step.

Task Number	Task Title	References
01-9001.19-0002	Take Charge of a Company, Staff Section, or Equivalent Sized Organization	STP 21-II-MQS
		STP 21-I-MQS
01-9007.01-0130	Write to Persuade a Decision Maker to Choose a Course of Action	STP 21-II-MQS
		STP 21-I-MQS
01-9007.01-0250	Brief to Inform, Persuade, or Direct	STP 21-II-MQS
		STP 21-I-MQS
01-9017.02-0002	Conduct a Battle Analysis	STP 21-II-MQS
	·	STP 21-I-MQS
03-9001.10-0004	Apply the Ethical Decision-Making Process as a Commander or Staff Officer	STP 21-II-MQS
		STP 21-I-MQS
03-9001.12-0003	Communicate Effectively as a Commander or Staff Officer	STP 21-II-MQS
		STP 21-I-MQS
03-9001.13-0001	Solve Problems Using the Military Problem Solving Process	STP 21-II-MQS
	3	STP 21-I-MQS

SUPPORTING COLLECTIVE TASKS: NONE

# **OPFOR TASKS AND STANDARDS**

TASK: Disrupt Enemy Movement and Operations Using Tactical Nuclear Weapons (34-OPFOR-1002)

**CONDITION:** Orders have been received to use tactical nuclear weapons in the enemy's rear. Key locations have been identified.

**STANDARD:** Tactical nuclear missiles were delivered on target. Movement of equipment and supplies was disrupted or delayed to forward areas. Enemy equipment and supplies were destroyed. A high rate of nuclear casualties was inflicted among enemy troops.

**TASK:** Disrupt Enemy Movement and Operations Using Persistent and Non-Persistent Chemical Weapons (34-OPFOR-1001)

**CONDITION:** Conventional artillery weapons or aircraft are available to deliver chemical weapons. Routes and key bases in the rear area have been selected.

**ELEMENT: ACE** 

TASK: Conduct Command and Control Warfare (C2W) (34-7-2014)

(<u>FM 34-1</u>) (FM 100-5) (FM 101-5)

(FM 34-10)

**ITERATION:** 1 2 3 4 5 M (Circle)

COMMANDER/LEADER ASSESSMENT: T P U (Circle)

**CONDITIONS:** Given a deployed division G2/analysis and control element; incoming all source intelligence and information from higher, adjacent and subordinate elements; enemy order of battle; knowledge of threat doctrine; commander's initial planning guidance; and refined data from the division terrain team and staff weather officer. A personal computer based tactical local area network and the all source analysis system enclaves are operational. Communications via the compartmented all source analysis system message processing system and/or communication control set are established. Some iterations of this task should be performed in MOPP4.

**TASK STANDARDS:** Developed, in conjunction with the collection management cell, a command and control warfare plan to support the current mission, reflecting the five pillars of command and control warfare: operations security; electronic warfare; psychological operations; physical destruction; and deception.

TASK STEPS AND PERFORMANCE MEASURES	GO	NO-GO
* 1. Restate the commander's desired end state.		
<ul> <li>2. Evaluate the concepts, systems, and technologies used by the enemy to: <ul> <li>a. Determine friendly vulnerabilities (operations security);</li> <li>b. Determine possible operations that could be initiated against friendly forces;</li> <li>c. Help determine whether or not physical destruction can be used and the degree of its use.</li> </ul> </li> </ul>		
<ol><li>Evaluate the systems and capabilities available to support friendly command and control warfare (C2W) operations.</li></ol>		
<ul> <li>* 4. Coordinate with the collection management cell to task those assets required to support C2W operations.</li> </ul>		
<ul> <li>5. Conduct risk assessment.</li> <li>a. Determine possible damage if the enemy uses a given capability with: <ol> <li>Historical data on its use;</li> <li>Probability of its use;</li> <li>Overall effectiveness of the capability;</li> <li>Cost of the use of this capability to the enemy (time, personnel, and/or equipment).</li> <li>Factor in "unacceptable" as articulated by commander.</li> </ol> </li> </ul>		
<ul> <li>6. Develop essential elements of friendly information and an essential elements of friendly information system.</li> <li>a. In coordination with corps analysis and control element and the fire support element, develop high value target lists.</li> <li>b. In coordination with the corps mobility and survivability team and subordinate units, develop and consolidate force protection measures.</li> <li>c. Ensure high value target and force protection measures are disseminated through the all source analysis system and the G3 maneuver control system link.</li> </ul>		

TASK STEPS AND PERFORMANCE MEASURES	GO	NO-GO
<ul> <li>* 7. Develop and coordinate a plan to achieve the commander's end state based on the five pillars of C2W operations.</li> <li>a. Coordinate for electronic warfare support with the corps electronic warfare officer and fire support element. Use the intelligence and electronic warfare target list to help determine requirements.</li> <li>b. Coordinate for psychological operations support through the G3 and attached psychological operations unit.</li> <li>c. Coordinate for physical destruction with the corps electronic warfare officer and fire support element.</li> <li>d. Coordinate for deception support through the G3/PLANS and battlefield deception cell.</li> <li>e. Coordinate for operations security support through the G3.</li> </ul>		
8. Implement the C2W plan.		
<ul> <li>9. Evaluate effectiveness of the C2W plan.</li> <li>a. Electronic warfare - validate compromises and report communication problems.</li> <li>b. Operations security - assess reports of incursions, probes, etc.</li> <li>c. Physical destruction - determine battle damage assessment of the target.</li> <li>d. Deception/psychological operations - assess effectiveness.</li> <li>Note: Deception evaluation is subjective in nature and success or failure may take longer to assess. Lack of an immediate response does not mean the methods are failing, but human intelligence should be used to validate the deception message in reaching the target audience and having the desired effect.</li> </ul>		
<ul> <li>10. Through the collection management cell, disseminate C2W results and update plans.</li> <li>a. Nominate new electronic warfare targets.</li> <li>b. Change operations security posture or procedures as required.</li> <li>c. Maintain fire on the target until it is neutralized.</li> <li>d. Continue deception/psychological operations mission if effective. Change or discontinue operations if necessary.</li> </ul>		

TASK PERFORMANCE / EVALUATION SUMMARY BLOCK							
ITERATION	1	2	3	4	5	M	TOTAL
TOTAL TASK STEPS EVALUATED							
TOTAL TASK STEPS "GO"							
TRAINING STATUS "GO"/"NO-GO"							

<sup>&</sup>quot;\*" indicates a leader task step.

Task Number	Task Title	References
01-9001.19-0002	Take Charge of a Company, Staff Section, or Equivalent Sized Organization	STP 21-II-MQS
		STP 21-I-MQS
01-9007.01-0130	Write to Persuade a Decision Maker to Choose a Course of Action	STP 21-II-MQS
		STP 21-I-MQS
01-9007.01-0250	Brief to Inform, Persuade, or Direct	STP 21-II-MQS

Task Number	Task Title	References STP 21-I-MQS
01-9017.02-0002	Conduct a Battle Analysis	STP 21-I-MQS STP 21-II-MQS STP 21-I-MQS
03-9001.10-0004	Apply the Ethical Decision-Making Process as a Commander or Staff Officer	STP 21-II-MQS
		STP 21-I-MQS
03-9001.12-0003	Communicate Effectively as a Commander or Staff Officer	STP 21-II-MQS
		STP 21-I-MQS
03-9001.13-0001	Solve Problems Using the Military Problem Solving Process	STP 21-II-MQS
	-	STP 21-I-MQS
03-9003.02-0001	Manage Accident Risk in Unit Operations	STP 21-II-MQS
	·	STP 21-I-MQS
03-9003.03-0001	Supervise the Management of Accident Risk in Unit Operations	STP 21-II-MQS
	·	STP 21-I-MQS
04-9007.01-0220	Write to Inform or Direct	STP 21-II-MQS
		STP 21-I-MQS

### SUPPORTING COLLECTIVE TASKS: NONE

### **OPFOR TASKS AND STANDARDS**

TASK: Disrupt Enemy Movement and Operations Using Tactical Nuclear Weapons (34-OPFOR-1002)

**CONDITION:** Orders have been received to use tactical nuclear weapons in the enemy's rear. Key locations have been identified.

**STANDARD:** Tactical nuclear missiles were delivered on target. Movement of equipment and supplies was disrupted or delayed to forward areas. Enemy equipment and supplies were destroyed. A high rate of nuclear casualties was inflicted among enemy troops.

**TASK:** Gather Intelligence (34-OPFOR-1008)

**CONDITION:** OPFOR elements, operating in the rear area, are planning attacks on enemy bases. Information is needed before plans are finalized.

**STANDARD:** All Priority Intelligence Requests and other intelligence requirements were identified. Passed through any outpost, defensive wire, or warning device undetected. Moved to an observation point that offered cover and concealment and was close enough to gather required information. Gathered data which answered intelligence requirements. Withdrew from area undetected. All information of value was reported to OPFOR headquarters.

TASK: Conduct Electronic Warfare (34-OPFOR-1012)

**CONDITION:** OPFOR employs collection and direction finding assets (ground and air), to monitor and locate enemy forces.

**STANDARD:** The positions of enemy command, intelligence, and logistics units were located. The locations of the positions were forwarded to OPFOR headquarters. Jamming signals were used against enemy radio receivers. Enemy radio nets were monitored and all information of intelligence value was reported to OPFOR HQ.

**TASK:** Disrupt Enemy Movement and Operations Using Persistent and Non-Persistent Chemical Weapons (34-OPFOR-1001)

**CONDITION:** Conventional artillery weapons or aircraft are available to deliver chemical weapons. Routes and key bases in the rear area have been selected.

**ELEMENTS: TGT NOMIN TEAM** 

ALL SOURCE PROD TEAM ALL-SOURCE PROD TEAM

**TASK:** Provide Intelligence Support to Targeting (DIV) (34-7-2015)

(<u>FM 34-10</u>) (FM 100-5) (FM 101-5)

(FM 34-1)

**ITERATION:** 1 2 3 4 5 M (Circle)

COMMANDER/LEADER ASSESSMENT: T P U (Circle)

**CONDITIONS:** Given the corps operations order, initiation of the division staff planning process, and completion of the initial intelligence preparation of the battlefield products. Coordination for nonlethal fires has been effected with the corps electronic warfare officer at the TAC-1. The all source analysis system enclaves are operational and communications via the compartmented all source analysis system message processing system and/or communication control set are established. Some iterations of this task should be performed in MOPP4.

**TASK STANDARDS:** Provided intelligence support to the division's targeting plan and in accordance with the four-step targeting process (Decide, Detect, Deliver, and Assess).

TASK STEPS AND PERFORMANCE MEASURES	GO	NO-GO
<ol> <li>Provide intelligence support to the "Decide" function of targeting.         <ul> <li>Using the target value analysis methodology, provide the division artillery planning cell and Fire Support Officer (FSO), with the high value target list, including anticipated locations and target supporting infrastructure, for each course of action.</li> <li>Assist during wargaming, in developing the high payoff target list for each enemy course of action.</li> <li>Assist in developing target selection standards and the target management matrix.</li> <li>Determine the S3 and FSO's requirements for timeliness and accuracy in the Reconnaissance, Intelligence, Surveillance and Target Acquisition (RISTA) effort</li> <li>Coordinate with the S3 and FSO during the wargaming process to determine which targets should be the object of coordinated attack.</li> <li>Ensure the decision support template includes developed time phase lines.</li> <li>Use the situation, event, and decision support templates to assist the S3 and FSO in determining whether the target can be attacked given available assets and time constraints.</li> <li>Coordinate with the brigade S2 to conduct command and control warfare, specifically electronic attack effectively.</li> <li>Assist in developing the attack guidance matrix from the decision support template and time phase lines.</li> </ul> </li> </ol>		
<ul> <li>2. Provide intelligence support to the "Detect" function of targeting.</li> <li>a. Provide the FSO with all targetable data received from the RISTA.</li> <li>b. Continuously refine the RISTA plan to meet target selection standards, priority intelligence requirements, high payoff target list, and target nomination criteria.</li> <li>c. Inform the FSO and task force staff of any tactical changes that warrant a change in the high payoff target list.</li> </ul>		

<ul> <li>d. Notify the FSO of any changes to the common relevant picture or situation map that effect the targeting plan and all targets being actively tracked.</li> <li>e. Assist in dynamically updating the decision support template as the tactical situation changes to support the attack guidance matrix.</li> </ul>	
situation changes to support the attack guidance matrix.  f. As required by the tactical situation, adjust the RISTA plan to support the targeting effort.	
<ol> <li>Provide intelligence support to the "Deliver" function of targeting.</li> <li>a. Provide the targeting team with final location and targeting data on targets acquired through the RISTA effort or detected by higher collection assets.</li> <li>b. Coordinate to ensure electronic attack and other weapons do not interfere with the use of directed energy weapons if they are available.</li> </ol>	
<ul> <li>4. Perform intelligence support to the "Assess" function of targeting.</li> <li>a. Coordinate with the FSO, during the "Decide" phase of targeting, to determine which targets require battle damage assessment.</li> <li>b. Task appropriate corps assets to collect battle damage assessment data as a part of the RISTA Plan.</li> <li>c. Submit requests for battle damage assessment results for specific targets to higher headquarters.</li> <li>d. Analyze and horizontally disseminate battle damage assessment results as per the task force tactical standing operating procedures.</li> <li>e. Recommend to the division staff any changes to the battle plan based on battle damage assessment results.</li> <li>f. Assess effectiveness of electronic attack and directed energy weapons.</li> </ul>	

TASK PERFORMANCE / EVALUATION SUMMARY BLOCK							
ITERATION	1	2	3	4	5	M	TOTAL
TOTAL TASK STEPS EVALUATED							
TOTAL TASK STEPS "GO"							
TRAINING STATUS "GO"/"NO-GO"							

<sup>&</sup>quot;\*" indicates a leader task step.

Task Number	Task Title	References
01-9001.19-0002	Take Charge of a Company, Staff Section, or Equivalent Sized Organization	STP 21-II-MQS
	·	STP 21-I-MQS
01-9007.01-0130	Write to Persuade a Decision Maker to Choose a Course of Action	STP 21-II-MQS
		STP 21-I-MQS
01-9007.01-0250	Brief to Inform, Persuade, or Direct	STP 21-II-MQS
		STP 21-I-MQS
01-9017.02-0002	Conduct a Battle Analysis	STP 21-II-MQS
		STP 21-I-MQS
03-9001.10-0004	Apply the Ethical Decision-Making Process as a Commander or Staff Officer	STP 21-II-MQS
		STP 21-I-MQS

Task Number	Task Title	References
03-9001.12-0003	Communicate Effectively as a Commander or Staff Officer	STP 21-II-MQS
		STP 21-I-MQS
03-9001.13-0001	Solve Problems Using the Military Problem Solving Process	STP 21-II-MQS
	-	STP 21-I-MQS
071-329-1019(SL2)	Use a Map Overlay	STP 21-24-SMCT
071-332-5000(SL3)	Prepare an Operation Overlay	STP 21-24-SMCT
071-332-5021(SL3)	Prepare a Situation Map	STP 21-24-SMCT

## SUPPORTING COLLECTIVE TASKS: NONE

#### **OPFOR TASKS AND STANDARDS**

TASK: Disrupt Enemy Movement and Operations Using Tactical Nuclear Weapons (34-OPFOR-1002)

**CONDITION:** Orders have been received to use tactical nuclear weapons in the enemy's rear. Key locations have been identified.

**STANDARD:** Tactical nuclear missiles were delivered on target. Movement of equipment and supplies was disrupted or delayed to forward areas. Enemy equipment and supplies were destroyed. A high rate of nuclear casualties was inflicted among enemy troops.

**ELEMENT: ACE** 

**TASK:** Displace the Analysis Control Element (ACE) (34-7-2016)

(<u>FM 34-1</u>) (FM 100-5) (FM 21-26)

(FM 34-10)

**ITERATION:** 1 2 3 4 5 M (Circle)

COMMANDER/LEADER ASSESSMENT: T P U (Circle)

**CONDITIONS:** Given the division operations or fragmentation order, appropriate tools, and load plans. Displacement must be in conjunction with the remainder of the division main command post and/or analysis and control element forward (TAC-1). The analysis and control element main will displace as two separate elements to maintain mission continuity. TAC-1 will displace after handing over control of the current intelligence collection effort to TAC-2 or, if the situation warrants, the analysis and control element main. Some iterations of this task should be performed in MOPP4.

**TASK STANDARDS:** At the division main, half the analysis and control element remained in operation while the other half was displaced in accordance with the division movement plan. When the displaced half was operational the stationary half was moved to the new site. At the TAC-1, the current intelligence collection effort was handed over to TAC-2. The G2 and analysis and control element successfully maintained continuity of intelligence support to division operations during the displacement.

TASK STEPS AND PERFORMANCE MEASURES	GO	NO-GO
<ul> <li>* 1. Analysis and Control Element (ACE) main: Plan the ACE set-up at the projected site location.</li> <li>a. Identify the projected ACE site on the map, considering mission, equipment, terrain, troops - time, and ACE-unique communications and connectivity requirements.</li> <li>b. Coordinate site location and availability with the G2, military intelligence battalion S3 and, if necessary, the division headquarter's commandant.</li> <li>c. Coordinate logistical support for the ACE with the military intelligence battalion S1 and S4 and the division headquarter's commandant.</li> <li>d. Plan for operational continuity and recovery procedures in the event of the loss of contact with current operations while the ACE is moving. After the displaced half of the ACE is operational, control will transfer from the stationary half. The common relevant picture will be transmitted to TAC 1 or TAC 2.</li> <li>(1) Coordinate for replacements and augmentees with the military intelligence battalion S1.</li> <li>(2) Coordinate for needed classes of supplies.</li> </ul>		
<ul> <li>* 2. Plan the move. Consider the following in any plan.</li> <li>a. Deferred maintenance and preventive maintenance checks and services.</li> <li>b. Deploying the primary load list.</li> <li>c. Briefing personnel on mission and details.</li> <li>d. Load plans.</li> </ul>		
<ol><li>The quartering party reconnoiters the new site in accordance with the G2 and/or division headquarters quartering party plan or standing operating procedures.</li></ol>		
4. Prepare for deployment.  a. Identify mission, threat, and area-specific requirements.  b. Determine the readiness level/deployment status of available equipment and personnel.		

TASK STEPS AND PERFORMANCE MEASURES	GO	NO-GO
c. Upload in accordance with land, sea, rail, air, or convoy upload plans.		
5. Conduct railhead, sea port, airhead, or convoy operations, as required.		
6. Repeat steps one through five for the half of the ACE that remained stationary.		
<ol> <li>ACE forward (TAC-1 and TAC-2): Movement of TAC-1 will see an electronic transfer of the current intelligence collection effort to TAC-2. Once TAC-1 has re- established operations, the intelligence collection effort will be shifted to its location.</li> </ol>		
Note: The transfer of the intelligence collection effort is a digital function (All Source Analysis System (ASAS) or ASAS-remote workstation to ASAS or ASAS-remote workstation.		

TASK PERFORMANCE / EVALUATION SUMMARY BLOCK							
ITERATION	1	2	3	4	5	М	TOTAL
TOTAL TASK STEPS EVALUATED							
TOTAL TASK STEPS "GO"							
TRAINING STATUS "GO"/"NO-GO"							

<sup>&</sup>quot;\*" indicates a leader task step.

Task Number	Task Title	References
03-9003.02-0001	Manage Accident Risk in Unit Operations	STP 21-II-MQS
		STP 21-I-MQS
03-9003.03-0001	Supervise the Management of Accident Risk in Unit Operations	STP 21-II-MQS
		STP 21-I-MQS
04-3303.02-0037	Navigate While Mounted	STP 21-II-MQS
	-	STP 21-I-MQS
071-326-3002(SL1)	React to Indirect Fire While Mounted	STP 21-1-SMCT
071-326-3013(SL3)	CONDUCT A TACTICAL ROAD MARCH	STP 21-24-SMCT
071-326-5805(SL3)	Conduct a Route Reconnaissance Mission	STP 21-24-SMCT
071-329-1030(SL1)	Navigate from One Point on the Ground to Another Point While Mounted	STP 21-1-SMCT
071-410-0002(SL1)	React to Direct Fire While Mounted	STP 21-1-SMCT
071-410-0012(SL3)	Conduct Occupation of an Assembly Area	STP 21-24-SMCT
071-710-0006(SL1)	Plan Use of Night Vision Devices	STP 21-1-SMCT
091-CLT-4029(SL2)	Supervise Preventive Maintenance Checks and Services (PMCS)	STP 21-24-SMCT
113-637-2001(SL1)	Communicate via a Tactical Radio	STP 21-1-SMCT
551-88M-0001(SL3)	Lead a Convoy Serial/March Unit	STP 21-24-SMCT
551-88M-0005(SL1)	Operate a Vehicle in a Convoy	STP 21-1-SMCT
850-001-2000(SL2)	Employ Accident Prevention Measures and Risk Mgt Process	STP 21-24-SMCT
850-001-3001(SL3)	Control Mission Safety Hazard	STP 21-24-SMCT
850-001-4001(SL4)	Integrate Risk Mgt Into Platoon	STP 21-24-SMCT

# SUPPORTING COLLECTIVE TASKS: NONE

#### **OPFOR TASKS AND STANDARDS**

TASK: Conduct Aerial Reconnaissance (34-OPFOR-1007)

**CONDITION:** OPFOR HQ requires intelligence on the location and identification of enemy elements. Aircraft is dispatched to take photographs and conduct a visual inspection of enemy area.

**STANDARD:** Located and photographed enemy positions in assigned sectors, to include: support and storage bases and command and control facilities. Visual checks were conducted when possible. The enemy was not engaged. Priority Intelligence Requests and other Information Requirements were reported to OPFOR HQ.

**TASK:** Disrupt Enemy Movement and Operations Using Tactical Nuclear Weapons (34-OPFOR-1002)

**CONDITION:** Orders have been received to use tactical nuclear weapons in the enemy's rear. Key locations have been identified.

**STANDARD:** Tactical nuclear missiles were delivered on target. Movement of equipment and supplies was disrupted or delayed to forward areas. Enemy equipment and supplies were destroyed. A high rate of nuclear casualties was inflicted among enemy troops.

**TASK:** Maintain Contact (34-OPFOR-1011)

**CONDITION:** OPFOR element is tactically engaged with enemy base defense forces. Enemy forces are withdrawing under pressure.

**STANDARD:** The enemy forces were engaged decisively. As the enemy withdrew, the unit or force advanced maintaining contact.

TASK: Conduct Hasty Ambush (34-OPFOR-1003)

**CONDITION:** OPFOR element is moving in a concealed area when an enemy element is reported moving along an adjacent route.

**STANDARD:** The ambush site was prepared before the arrival of enemy element. The enemy force was surprised and casualties were inflicted within the designated kill zone. Delayed enemy march element from reaching its specified destination. Withdrew, on order, within two minutes of ambush initiation. Reported results of mission to headquarters.

TASK: Conduct Raid (34-OPFOR-1009)

**CONDITION:** OPFOR element has occupied an objective rally point and has orders to conduct a raid on a rear area base.

**STANDARD:** Enemy forces were surprised. Assaulted enemy support base and accomplished assigned tasks. Specified equipment and supplies were destroyed. Decisive engagement was avoided. All personnel were withdrawn from the area within the prescribed time. The collected intelligence data satisfied the Priority Intelligence Requirements.

**TASK:** Disrupt Enemy Movement and Operations Using Persistent and Non-Persistent Chemical Weapons (34-OPFOR-1001)

**CONDITION:** Conventional artillery weapons or aircraft are available to deliver chemical weapons. Routes and key bases in the rear area have been selected.

**STANDARD:** Chemical agents were delivered into targeted areas. The movement of enemy supplies and equipment to forward areas was delayed by disrupting command and control systems. Enemy movement was successfully channeled into predesignated ambush areas. Enemy supplies and equipment were contaminated. A high rate of casualties were inflicted on enemy forces.

**ELEMENT: ACE** 

**TASK:** Emplace the Analysis Control Element (ACE) (DIV) (34-7-2017)

(FM 34-1) (FM 100-5) (FM 101-5)

(FM 34-10)

**ITERATION:** 1 2 3 4 5 M (Circle)

COMMANDER/LEADER ASSESSMENT: T P U (Circle)

**CONDITIONS:** Given an operational communications control set, a baseline all source analysis system, and an all source analysis system-remote workstation. The analysis and control element has been prepared for displacement and a new site has been approved. Some iterations of this task should be performed in MOPP4.

**TASK STANDARDS:** The analysis and control element was operational in four hours and communications were established with the military intelligence battalion forward control team at TAC-1, and higher and adjacent organizations.

TASK STEPS AND PERFORMANCE MEASURES	GO	NO-GO
Emplace the analysis and control element at the approved site by setting up all vans, processors, and support equipment and ensuring they are operational.		
<ol> <li>Establish internal analysis and control element communications.         <ul> <li>a. "Talk" Mode all source terminal to all source terminal.</li> <li>b. "Talk" Mode single source terminal to single source terminal.</li> <li>c. "Talk" Mode all source analysis system-remote workstation to all source analysis system-remote workstation.</li> <li>d. Use the communications control set to establish the interface between dissimilar systems, i.e., all source analysis system-remote workstation, all source terminal, single source terminal, mobile subscriber equipment/tactical packet network.</li> </ul> </li> </ol>		
* 3. Coordinate with the division signal officer to establish external communications on the mobile subscriber equipment link.  a. Establish the telephone switchboard (SB-3614A) (optional).  b. Establish the TA-838 telephone for point-to-point communications with: (optional)  (1) All source terminal system supervisor; (2) Single source terminal system supervisor; (3) Collateral enclave (the remote workstation at the G2); (4) Subordinate brigade S2s.  c. Establish intra-enclave communications via analyst mail over the local area network.  d. Establish extra-enclave communications via all source terminal/single source terminal communications control sets using the generic gateway protocol.  e. Establish very high frequency communications via the: (1) Single channel ground and airborne radio system; (2) Digital communications terminal (AN/PSC-2).  f. Establish ultra high frequency communications with forward sensors to include the: (1) ARC-164 radio; (2) Tactical intelligence generation and evaluation relay (if available); (3) Mobile integrated tactical terminal;		

TASK STEPS AND PERFORMANCE MEASURES	GO	NO-GO
<ul><li>(4) GOLDWING or improved high frequency radio (if available);</li><li>(5) Synthesized ultra high frequency computer controlled equipment sub system radio. (A tactical exploitation of national capabilities radio may not be available.)</li></ul>		
<ul> <li>4. Establish satellite communications links with authorized organizations and agencies. Systems supporting this effort include the:</li> <li>a. TROJAN SPIRIT (joint worldwide information communications system or the warfighter's associate workstation);</li> <li>b. Mobile integrated tactical terminal;</li> <li>c. Single channel tactical satellite radio.</li> </ul>		
<ol><li>Establish the joint tactical terminal using the QUICKFIX and/or guardrail common sensor for interconnectivity with the corps' intermediate processing facility.</li></ol>		
<ol> <li>Establish the common ground station, ground station module for interface with the joint surveillance target attack radar system, the unmanned aerial vehicles, integrated meteorological system, digital topographic support system and others.</li> </ol>		

TASK PERFORMANCE / EVALUATION SUMMARY BLOCK							
ITERATION	1	2	3	4	5	М	TOTAL
TOTAL TASK STEPS EVALUATED							
TOTAL TASK STEPS "GO"							
TRAINING STATUS "GO"/"NO-GO"							

<sup>&</sup>quot;\*" indicates a leader task step.

Task Number	Task Title	References
113-637-2001(SL1)	Communicate via a Tactical Radio	STP 21-1-SMCT
850-001-2000(SL2)	Employ Accident Prevention Measures and Risk Mgt Process	STP 21-24-SMCT
850-001-3001(SL3)	Control Mission Safety Hazard	STP 21-24-SMCT
850-001-4001(SL4)	Integrate Risk Mgt Into Platoon	STP 21-24-SMCT

#### SUPPORTING COLLECTIVE TASKS: NONE

### **OPFOR TASKS AND STANDARDS**

TASK: Conduct Aerial Reconnaissance (34-OPFOR-1007)

**CONDITION:** OPFOR HQ requires intelligence on the location and identification of enemy elements. Aircraft is dispatched to take photographs and conduct a visual inspection of enemy area.

**STANDARD:** Located and photographed enemy positions in assigned sectors, to include: support and storage bases and command and control facilities. Visual checks were conducted when possible. The enemy was not engaged. Priority Intelligence Requests and other Information Requirements were reported to OPFOR HQ.

TASK: Disrupt Enemy Movement and Operations Using Tactical Nuclear Weapons (34-OPFOR-1002)

**CONDITION:** Orders have been received to use tactical nuclear weapons in the enemy's rear. Key locations have been identified.

**STANDARD:** Tactical nuclear missiles were delivered on target. Movement of equipment and supplies was disrupted or delayed to forward areas. Enemy equipment and supplies were destroyed. A high rate of nuclear casualties was inflicted among enemy troops.

**TASK:** Disrupt Enemy Movement and Operations Using Persistent and Non-Persistent Chemical Weapons (34-OPFOR-1001)

**CONDITION:** Conventional artillery weapons or aircraft are available to deliver chemical weapons. Routes and key bases in the rear area have been selected.

**STANDARD:** Chemical agents were delivered into targeted areas. The movement of enemy supplies and equipment to forward areas was delayed by disrupting command and control systems. Enemy movement was successfully channeled into predesignated ambush areas. Enemy supplies and equipment were contaminated. A high rate of casualties were inflicted on enemy forces.

TASK: Conduct Hasty Ambush (34-OPFOR-1003)

**CONDITION:** OPFOR element is moving in a concealed area when an enemy element is reported moving along an adjacent route.

**STANDARD:** The ambush site was prepared before the arrival of enemy element. The enemy force was surprised and casualties were inflicted within the designated kill zone. Delayed enemy march element from reaching its specified destination. Withdrew, on order, within two minutes of ambush initiation. Reported results of mission to headquarters.

TASK: Conduct Raid (34-OPFOR-1009)

**CONDITION:** OPFOR element has occupied an objective rally point and has orders to conduct a raid on a rear area base.

**STANDARD:** Enemy forces were surprised. Assaulted enemy support base and accomplished assigned tasks. Specified equipment and supplies were destroyed. Decisive engagement was avoided. All personnel were withdrawn from the area within the prescribed time. The collected intelligence data satisfied the Priority Intelligence Requirements.

**ELEMENTS: SVC SPT PLT HQ** 

CE/IEW MAINT PLT HQ

**COMPANY** 

**COMPANY HEADQUARTERS** 

**TASK:** Execute Actions on Contact (17-3-1021.34-0001)

(FM 17-95)

ITERATION: 1 2 3 4 5 M (Circle)

COMMANDER/LEADER ASSESSMENT: T P U (Circle)

**CONDITIONS:** The platoon is conducting tactical operations as part of a tactical operation. Contact is immediate. Some iterations of this task should be performed in MOPP4.

**TASK STANDARDS:** The platoon reacted to the contact. The platoon leader reports the contact to higher headquarters. Platoon developed the situation based on the commander's intent while retaining sufficient combat power to continue the mission. The platoon successfully accomplished the course of action directed by the commander. No friendly unit suffered casualties or equipment damage as a result of fratricide.

TASK STEPS AND PERFORMANCE MEASURES	GO	NO-GO
<ol> <li>Platoon reacts to the situation as appropriate.         <ul> <li>a. Reacts when contact entails enemy fire.</li> <li>(1) Returns fire immediately to destroy or suppress the enemy.</li> <li>(2) Immediately alerts the rest of the platoon/team with a contact report.</li> <li>(3) Takes evasive actions to seek cover and concealment, evade enemy fire, and/or break contact.</li> <li>(4) Sends initial contact report to the commander.</li> <li>b. Reacts when contact is visual and/or does not involve fire.</li> <li>(1) Immediately alerts the rest of the platoon with a contact report.</li> <li>(2) Sends an initial spot report to platoon leader.</li> </ul> </li> </ol>		
<ul> <li>* 2. Platoon leader/platoon sergeant deploys platoon and reports the situation.</li> <li>a. Orders platoon to seek the best available covered and concealed position(s) (must afford unobstructed observation and fields of fire).</li> <li>b. Platoon sergeant directs elements not in contact to establish a hasty defense and await further guidance from the platoon leader.</li> <li>c. Immediately sends contact report to higher headquarters followed by an initial spot report.</li> </ul>		
<ul> <li>* 3. Platoon leader evaluates and develops the situation.</li> <li>a. Element(s) in contact evaluate the situation quickly.</li> <li>(1) Determine enemy size, composition, activity, orientation, and location of weapons systems.</li> <li>(2) Search (physically or visually) for antitank ditches, minefields, wire, or other obstacles that could define a fire sack.</li> <li>(3) Search (physically or visually) for the flanks of the enemy and any elements that could mutually support enemy position(s).</li> <li>(4) Based on a fully developed situation, send updated spot report (with possible courses of action (COA)) to the platoon leader/platoon sergeant.</li> </ul>		
<ul> <li>b. Platoon leader/platoon sergeant analyzes spot reports and other tactical information as required to make an assessment of the situation.</li> </ul>		

TASK STEPS AND PERFORMANCE MEASURES	GO	NO-GO
<ul> <li>c. Platoon leader/platoon sergeant directs the actions of elements not in contact in a manner that supports the elements in contact. AND/OR</li> </ul>		
<ul> <li>d. Platoon leader/platoon sergeant directs elements not in contact to continue the mission in accordance with the OPORD/FRAGO.</li> </ul>		
4. Platoon leader/platoon sergeant develop the situation as required.     a. Ensure the platoon's actions allow for survivability and mission accomplishment.      b. Sond on undeted and report to the commander.		
b. Send an updated spot report to the commander.		
<ul> <li>* 5. Platoon leader selects appropriate COA based on the commander's intent, METT-TC, his analysis of the situation, and input from elements in contact.</li> <li>a. Directs platoon to execute original COA (as previously addressed in the OPORD) if it is consistent with the commander's intent/concept and is within the platoon's capability.</li> <li>OR</li> </ul>		
<ul> <li>b. Based on the situation, issues FRAGO to refine the plan, ensuring it supports the commander's intent.</li> <li>OR</li> </ul>		
<ul> <li>c. Directs platoon to establish hasty defense/support by fire position and takes further guidance from the commander.</li> <li>OR</li> </ul>		
d. Chooses alternate COA based on evaluation of the situation.		
* 6. If the situation dictates a change to the original plan, platoon leader recommends alternate COA.		
<ul><li>a. Sends recommendation to the commander.</li><li>b. Receives orders to execute the COA selected by the commander.</li></ul>		
* 7. Based on the situation and the commander's order, platoon leader directs platoon to execute COA.		
<ul><li>a. Conducts coordination with other elements as necessary to obtain support.</li><li>b. Issues order for the COA.</li></ul>		
(1) Directs platoon to break contact and bypass. OR		
(2) Directs platoon to maintain contact and bypass. OR		
(3) Directs platoon to establish a hasty defense by occupying support by fire positions.		
8. Platoon executes selected or refined COA. a. Platoon leader/platoon sergeant keeps higher headquarters informed at all times throughout the operation.		
<ul> <li>b. Platoon/team leader adjusts COA during execution as situation dictates.</li> <li>c. Continues to execute COA until it accomplishes the original mission, receives FRAGO from the commander, or is ordered to execute</li> </ul>		
consolidation and reorganization on the objective.		

TASK PERFORMANCE / EVALUATION SUMMARY BLOCK							
ITERATION	1	2	3	4	5	M	TOTAL
TOTAL TASK STEPS EVALUATED							
TOTAL TASK STEPS "GO"							
TRAINING STATUS "GO"/"NO-GO"							

<sup>&</sup>quot;\*" indicates a leader task step.

Task Number	Task Title	References
01-9017.02-0002	Conduct a Battle Analysis	STP 21-II-MQS
		STP 21-I-MQS
03-0170.01-1005	Perform Wartime Strength Accounting at Unit Level	STP 21-II-MQS
		STP 21-I-MQS
04-3303.02-0014	Prepare Platoon or Company Combat Orders	STP 21-II-MQS
		STP 21-I-MQS
071-008-0007(SL1)	Engage Targets with an M16A1 or M16A2 Rifle Using an AN/PAS-13 Series Thermal Sight	STP 21-1-SMCT
071-010-0006(SL1)	Engage Targets with an M249 Machine Gun	STP 21-1-SMCT
071-030-0004(SL1)	Engage Targets with an MK19 Machine Gun	STP 21-1-SMCT
071-100-0003(SL1)	Engage Targets with an M4 or M4A1 Carbine	STP 21-1-SMCT
071-311-2130(SL1)	Engage Targets with an M203 Grenade Launcher	STP 21-1-SMCT
071-315-2308(SL1)	Engage Targets with an M16A1 or M16A2 Rifle Using a Night Vision Sight AN/PVS-4	STP 21-1-SMCT
071-325-4407(SL1)	Employ Hand Grenades	STP 21-1-SMCT
071-326-0502(SL1)	Move Under Direct Fire	STP 21-1-SMCT
071-326-0511(SL1)	React to Flares	STP 21-1-SMCT
071-326-0513(SL1)	Select Temporary Fighting Positions	STP 21-1-SMCT
071-326-5502(SL2)	Issue a Fragmentary Order	STP 21-24-SMCT
071-326-5775(SL4)	Coordinate with an Adjacent Platoon	STP 21-24-SMCT
071-329-1006(SL1)	Navigate from One Point on the Ground to Another Point While Dismounted	STP 21-1-SMCT
071-329-1030(SL1)	Navigate from One Point on the Ground to Another Point While Mounted	STP 21-1-SMCT
071-410-0002(SL1)	React to Direct Fire While Mounted	STP 21-1-SMCT
071-410-0019(SL3)	Control Organic Fires	STP 21-24-SMCT
071-430-0002(SL2)	Conduct a Defense by a Squad	STP 21-24-SMCT
071-430-0003(SL3)	Consolidate a Squad Following Enemy Contact While in the Defense	STP 21-24-SMCT
071-430-0004(SL3)	Reorganize a Squad Following Enemy Contact While in the Defense	STP 21-24-SMCT
071-430-0006(SL4)	Conduct a Defense by a Platoon	STP 21-24-SMCT
071-430-0007(SL4)	Consolidate a Platoon Following Enemy Contact While in the Defense	STP 21-24-SMCT
071-430-0008(SL4)	Reorganize a Platoon Following Enemy Contact While in the Defense	STP 21-24-SMCT
071-710-0006(SL1)	Plan Use of Night Vision Devices	STP 21-1-SMCT
071-720-0015(SL3)	Conduct an Area Reconnaissance by a Platoon	STP 21-24-SMCT

Task Number	Task Title	References
850-001-2000(SL2)	Employ Accident Prevention Measures and	STP 21-24-SMCT
	Risk Mgt Process	
850-001-3001(SL3)	Control Mission Safety Hazard	STP 21-24-SMCT
850-001-4001(SL4)	Integrate Risk Mgt Into Platoon	STP 21-24-SMCT

#### SUPPORTING COLLECTIVE TASKS: NONE

#### **OPFOR TASKS AND STANDARDS**

TASK: Conduct Hasty Ambush (34-OPFOR-1003)

**CONDITION:** OPFOR element is moving in a concealed area when an enemy element is reported moving along an adjacent route.

**STANDARD:** The ambush site was prepared before the arrival of enemy element. The enemy force was surprised and casualties were inflicted within the designated kill zone. Delayed enemy march element from reaching its specified destination. Withdrew, on order, within two minutes of ambush initiation. Reported results of mission to headquarters.

TASK: Conduct Deliberate Ambush (34-OPFOR-1004)

**CONDITION:** OPFOR element is operating along an enemy major supply route. Intelligence has reported an enemy convoy approaching the element. Headquarters has ordered complete destruction of the march element. The march element is approximately fifteen minutes from the ambush point. OPFOR element possesses automatic weapons, anti-armor weapons, and command detonated mines.

**STANDARD:** Prepared ambush site before arrival of enemy convoy. Surprised enemy forces. Forced enemy march element to halt in kill zone. Killed, wounded, or captured enemy personnel and destroyed all vehicles and equipment. Consolidated and withdrew from the area on order. Results of the mission were reported to headquarters.

TASK: Conduct Sniper Operations (34-OPFOR-1005)

**CONDITION:** OPFOR element has received a sniper mission from headquarters. Snipers are assigned missions in the enemy rear area along major supply routes and near support sites.

**STANDARD:** Infiltrated enemy area of operations and set up a well concealed location. Vehicle drivers or personnel on foot were engaged with short bursts of semiautomatic fire. Selected targets were killed or wounded. Prevented position from being discovered and evacuated the area without being detected. Results of the operation were reported to OPFOR headquarters.

TASK: Attack (34-OPFOR-1010)

**CONDITION:** Enemy rear area support base has been located. PIR's and other intelligence requirements have been obtained by OPFOR patrols. Element has automatic and anti-armor weapons, and light mortars. Element is approximately the size of two platoons.

**STANDARD:** An attack plan was developed. An attack was initiated using a scheme of maneuver that exploited enemy flanks, gaps, and weaknesses. Covered and concealed routes were used to approach enemy areas. Employed indirect fire to support attack. Penetrated enemy defenses. Destroyed equipment and supplies, inflicted casualties, isolated the support base, and blocked reinforcements. The enemy unit was forced to displace.

**TASK:** Maintain Contact (34-OPFOR-1011)

**CONDITION:** OPFOR element is tactically engaged with enemy base defense forces. Enemy forces are withdrawing under pressure.

**STANDARD:** The enemy forces were engaged decisively. As the enemy withdrew, the unit or force advanced maintaining contact.

**TASK:** Engage with Indirect Fires (34-OPFOR-1033)

**CONDITION:** OPFOR unit or observation post is deployed observing a likely avenue of approach. Threat forces are conducting tactical movement along the avenue of approach. OPFOR has communications with supporting indirect fire assets.

**STANDARD:** Threat forces are detected without giving away OPFOR locations. Detected threat forces are engaged with indirect fires resulting in threat losses, suppression, or neutralization.

**ELEMENTS: COMMAND SECTION** 

S4 SECTION CE OPS SECTION ANAL & CTRL ELEM HQ

S1 SECTION S2 SECTION S3 SECTION C-E OPS SECTION

**TASK:** Establish the Emergency Operations Center (63-1-8051.34-0001)

(FM 63-2-2) (FM 63-4) (FM 63-6)

ITERATION:12345(Circle)COMMANDER/LEADER ASSESSMENT:TPU(Circle)

**CONDITIONS:** The unit, higher and lower tactical standing operating procedures are available. The commander has directed that the emergency operations center be established. Battalion personnel have been recalled. Personnel and equipment required to establish the emergency operations center are available and the location of the emergency operations center has been designated. The readiness standing operating procedures, movement plan/order, and security plan are available. This task should not be trained in MOPP4.

**TASK STANDARDS:** The emergency operations center was established in accordance with the readiness standing operating procedures and commander's guidance within the time specified by the XO or S2/S3.

TASK STEPS AND PERFORMANCE MEASURES	GO	NO-GO
<ul> <li>* 1. XO or S2/S3 supervises establishment of the Emergency Operations Center (EOC).</li> <li>a. Identifies EOC requirements and layout by reviewing the Readiness Standing Operating Procedures (RSOP) and commander's guidance.</li> <li>b. Directs S2/S3 section to set up EOC in accordance with RSOP and commander's guidance.</li> <li>c. Assigns EOC work areas to staff elements.</li> <li>d. Directs staff sections to set up EOC work areas in accordance with RSOP and commander's guidance.</li> </ul>		
<ol> <li>S2/S3 section sets up EOC.         <ul> <li>a. Identifies work areas that facilitate immediate access by personnel to all required information.</li> <li>b. Sets up internal arrangement of EOC in accordance with XO or S2/S3 guidance.</li> <li>c. Establishes communications and/or data processing in order of the priority specified in the movement plan/order and/or RSOP.</li> <li>d. Sets up maps, map overlays, informational displays, and status boards.</li> <li>e. Establishes areas for processing incoming and outgoing messages.</li> <li>f. Establishes commander's work area.</li> <li>g. Establishes commander's briefing area.</li> <li>h. Prepares EOC manning schedule.</li> <li>i. Establishes policy files, records, staff journals, and section workbooks.</li> <li>j. Sets up area access and security in accordance with the RSOP and security plan.</li> <li>k. Prepares EOC access roster.</li> </ul> </li> </ol>		

TASK STEPS AND PERFORMANCE MEASURES	GO	NO-GO
<ul> <li>I. Distributes EOC access roster in accordance with RSOP and security plan.</li> <li>m. Briefs XO or S2/S3 upon completion of the EOC setup.</li> </ul>		
<ul> <li>3. Staff sections set up EOC work areas.</li> <li>a. Position equipment in accordance with RSOP.</li> <li>b. Establish policy files, records, staff journals, and section workbooks.</li> <li>c. Set up maps and status boards displaying status of deployment operations.</li> <li>d. Set up briefing area for daily situation briefings.</li> <li>e. Brief XO or S2/S3 when EOC is operational.</li> </ul>		

TASK PERFORMANCE / EVALUATION SUMMARY BLOCK						
ITERATION	1	2	3	4	5	TOTAL
TOTAL TASK STEPS EVALUATED						
TOTAL TASK STEPS "GO"						
TRAINING STATUS "GO"/"NO-GO"						

<sup>&</sup>quot;\*" indicates a leader task step.

Task Number	Task Title	References
01-9007.01-0250	Brief to Inform, Persuade, or Direct	STP 21-II-MQS
		STP 21-I-MQS
03-0170.01-1005	Perform Wartime Strength Accounting at Unit Level	STP 21-II-MQS
		STP 21-I-MQS
03-9001.10-0004	Apply the Ethical Decision-Making Process as a Commander or Staff Officer	STP 21-II-MQS
		STP 21-I-MQS
03-9001.12-0003	Communicate Effectively as a Commander or Staff Officer	STP 21-II-MQS
		STP 21-I-MQS
03-9001.13-0001	Solve Problems Using the Military Problem Solving Process	STP 21-II-MQS
		STP 21-I-MQS
113-600-2001(SL1)	Communicate Via a Tactical Telephone	STP 21-1-SMCT
113-637-2001(SL1)	Communicate via a Tactical Radio	STP 21-1-SMCT
301-371-1050(SL1)	IMPLEMENT OPERATIONS SECURITY (OPSEC) MEASURES	STP 21-1-SMCT
805C-PAD-1001(SL4	Prepare a Standing Operating Procedure (SOP)	STP 21-24-SMCT
805C-PAD-2461(SL2	Maintain Accountability of Personnel (Status Report)	STP 21-24-SMCT

# SUPPORTING COLLECTIVE TASKS: NONE

# **OPFOR TASKS AND STANDARDS**

TASK: Attack (34-OPFOR-1010)

**CONDITION:** Enemy rear area support base has been located. PIR's and other intelligence requirements have been obtained by OPFOR patrols. Element has automatic and anti-armor weapons, and light mortars. Element is approximately the size of two platoons.

**STANDARD:** An attack plan was developed. An attack was initiated using a scheme of maneuver that exploited enemy flanks, gaps, and weaknesses. Covered and concealed routes were used to approach enemy areas. Employed indirect fire to support attack. Penetrated enemy defenses. Destroyed equipment and supplies, inflicted casualties, isolated the support base, and blocked reinforcements. The enemy unit was forced to displace.

TASK: Conduct Raid (34-OPFOR-1009)

**CONDITION:** OPFOR element has occupied an objective rally point and has orders to conduct a raid on a rear area base.

**STANDARD:** Enemy forces were surprised. Assaulted enemy support base and accomplished assigned tasks. Specified equipment and supplies were destroyed. Decisive engagement was avoided. All personnel were withdrawn from the area within the prescribed time. The collected intelligence data satisfied the Priority Intelligence Requirements.

**TASK:** Maintain Contact (34-OPFOR-1011)

**CONDITION:** OPFOR element is tactically engaged with enemy base defense forces. Enemy forces are withdrawing under pressure.

**STANDARD:** The enemy forces were engaged decisively. As the enemy withdrew, the unit or force advanced maintaining contact.

**ELEMENTS: COMPANY** 

COMPANY HEADQUARTERS ANAL & CTRL ELEM HQ SVC SPT PLT HQ CE/IEW MAINT PLT HQ

TASK: Conduct Nontactical Road March (63-2-8008.34-0001)

(<u>FM 55-10</u>) (FM 55-30) (HANDBOOK REF 97-1)

**ITERATION:** 1 2 3 4 5 (Circle)

COMMANDER/LEADER ASSESSMENT: T P U (Circle)

CONDITIONS: Time specified to cross start point for convoy to aerial/seaport of embarkation has arrived. All equipment to be moved by convoy is loaded and vehicles are positioned for departure. The route of march is identified and has been traveled by a reconnaissance party. The convoy, serial, and march commanders have been designated. All weight, height, and width restrictions along route of march have been verified. Coordination for rest stops, convoy support facilities, and personnel and maintenance support has been accomplished. A security element has been assigned. Release point is within the aerial/seaport of embarkation marshalling area. Convoy operations may be performed during daylight or darkness. Force XXI battle command brigade & below system, radio, and visual signals are used for march column control. The movement plan and deployment operations order are available. Map and overlays with checkpoints, start point, release point, and critical points are available. Column may conduct halts during movement. This task should not be trained in MOPP4.

**TASK STANDARDS:** Start point, checkpoints, and release point were crossed at times specified in the movement plan or at times adjusted on the road movement table by the convoy commander.

TASK STEPS AND PERFORMANCE MEASURES	GO	NO-GO
<ul> <li>* 1. Convoy commander initiates convoy.</li> <li>a. Directs lead vehicle to cross start point at specified time.</li> <li>b. Verifies vehicles have crossed the start point.</li> <li>c. Forwards crossing report to S2/S3 when unit elements have crossed the start point.</li> </ul>		
<ul> <li>* 2. Convoy commander reports convoy information to higher headquarters staff using Force XXI Battle Command Brigade &amp; Below (FBCB2) or radio.</li> <li>a. Forwards checkpoint(s) clearance report as they are crossed.</li> <li>b. Employs current signal operating instructions/signal supplemental instructions in all transmissions.</li> </ul>		
<ul> <li>* 3. Convoy commander enforces march discipline using FBCB2 or radio.</li> <li>a. Places directional guides at all critical intersections along route.</li> <li>b. Assumes position(s) along march route that provides command presence at critical turns or other points of decision.</li> <li>c. Enforces all movement policies defined in the movement plan, with emphasis on formation, distances, speeds, passing procedures, and halts.</li> <li>d. Adjusts formation distances and speed consistent with roads and speed limits.</li> <li>e. Enforces security measures to protect equipment and cargo during halts.</li> <li>f. Communicates to unit leaders and operators, by radio or proper visual signals, any violations of march discipline or changes to current orders.</li> </ul>		
Employ march discipline.		

TASK STEPS AND PERFORMANCE MEASURES	GO	NO-GO
<ul> <li>a. Maintain designated march speed specified in movement plan or as prescribed by the convoy commander.</li> <li>b. Maintain proper vehicle interval as specified in movement plan or as adjusted by the convoy, serial, or march commander.</li> <li>c. Obey vehicle driving regulations and safe driving procedures based on conditions.</li> <li>d. Cross all check points as scheduled.</li> <li>e. React correctly to convoy, serial, or march commander's arm/hand signals.</li> </ul>		
<ul> <li>5. Conduct scheduled halt(s).</li> <li>a. Stop column at prescribed time and location.</li> <li>b. Report scheduled halt to higher headquarters staff element using FBCB2 or radio.</li> <li>c. Perform during-operation preventive maintenance checks and services on vehicles.</li> <li>d. Inspect vehicle loads for safety and security.</li> <li>e. Begin departure at specified time in the movement plan or convoy commander's instructions.</li> <li>f. Report resumption of march to higher headquarters staff element using FBCB2 or radio.</li> </ul>		
<ul> <li>6. Conduct unscheduled halt(s).</li> <li>a. Alert march column with prescribed arm/hand signal.</li> <li>b. Report halt and circumstances to higher headquarters staff element.</li> <li>c. Resume march as soon as reason for halt is rectified.</li> <li>d. Report resumption of march to higher headquarters staff element using FBCB2 or radio.</li> </ul>		
<ul> <li>7. Trail party recovers disabled vehicle.</li> <li>a. Inspects disabled vehicle for repairability.</li> <li>b. Repairs disabled vehicle, when possible.</li> <li>c. Reports vehicle status to convoy commander using FBCB2 or radio.</li> <li>d. Tows disabled vehicle to applicable maintenance facility or destination based on convoy commander's instructions.</li> </ul>		
<ul> <li>* 8. Convoy commander monitors unit crossing release point.</li> <li>a. Verifies lead vehicle has crossed release point at specified time.</li> <li>b. Verifies the vehicles have crossed release point.</li> <li>c. Forwards situation report to higher headquarters staff element using FBCB2 or radio.</li> </ul>		

TASK PERFORMANCE / EVALUATION SUMMARY BLOCK						
ITERATION	1	2	3	4	5	TOTAL
TOTAL TASK STEPS EVALUATED						
TOTAL TASK STEPS "GO"						
TRAINING STATUS "GO"/"NO-GO"						

<sup>&</sup>quot;\*" indicates a leader task step.

Task Number	Task Title	References
071-329-1030(SL1)	Navigate from One Point on the Ground to Another Point While Mounted	STP 21-1-SMCT
091-CLT-3009(SL4)	Supervise Maintenance Operations	STP 21-24-SMCT
091-CLT-4029(SL2)	Supervise Preventive Maintenance Checks and Services (PMCS)	STP 21-24-SMCT
113-637-2001(SL1)	Communicate via a Tactical Radio	STP 21-1-SMCT
191-376-4110(SL2)	Provide In-Transit Security	STP 21-24-SMCT
191-379-4407(SL2)	PLAN CONVOY SECURITY OPERATIONS	STP 21-24-SMCT
191-379-4412(SL2)	PLAN STRAGGLER CONTROL OPERATIONS	STP 21-24-SMCT
551-721-4326(SL4)	PERFORM DUTIES AS CONVOY COMMANDER	STP 21-24-SMCT
551-88M-0001(SL3)	Lead a Convoy Serial/March Unit	STP 21-24-SMCT
551-88M-0005(SL1)	Operate a Vehicle in a Convoy	STP 21-1-SMCT
850-001-2000(SL2)	Employ Accident Prevention Measures and Risk Mgt Process	STP 21-24-SMCT
850-001-3001(SL3)	Control Mission Safety Hazard	STP 21-24-SMCT
850-001-4001(SL4)	Integrate Risk Mgt Into Platoon	STP 21-24-SMCT

#### SUPPORTING COLLECTIVE TASKS: NONE

#### **OPFOR TASKS AND STANDARDS**

**TASK:** Conduct Air Attacks (34-OPFOR-1006)

**CONDITION:** OPFOR elements in the rear area have forwarded the coordinates of enemy facilities/elements. OPFOR aircraft have been dispatched to attack enemy installations or convoys.

**STANDARD:** Support sites, command and control facilities, and/or convoys were located. Attack runs on designated targets were conducted. Enemy equipment, supplies, and vehicles were destroyed and enemy personnel were killed.

TASK: Conduct Aerial Reconnaissance (34-OPFOR-1007)

**CONDITION:** OPFOR HQ requires intelligence on the location and identification of enemy elements. Aircraft is dispatched to take photographs and conduct a visual inspection of enemy area.

**STANDARD:** Located and photographed enemy positions in assigned sectors, to include: support and storage bases and command and control facilities. Visual checks were conducted when possible. The enemy was not engaged. Priority Intelligence Requests and other Information Requirements were reported to OPFOR HQ.

**ELEMENTS: COMPANY** 

**COMPANY HEADQUARTERS** 

SVC SPT PLT HQ CE/IEW MAINT PLT HQ

**TASK:** Perform Sea Port of Embarkation Activities for Deployment (63-2-8009.34-0001)

(<u>FM 100-17</u>) (FM 55-50) (HANDBOOK REF 97-1)

**ITERATION:** 1 2 3 4 5 M (Circle)

COMMANDER/LEADER ASSESSMENT: T P U (Circle)

**CONDITIONS:** The unit's wheeled-vehicle convoy crosses the release point and is in the Seaport of Embarkation (SPOE) marshalling area. The commander has designated a unit liaison team, unit SPOE team and OIC. Higher headquarters, supporting installation, and port commander representatives have been notified of the unit's arrival. Port support activity officials have requested unit vehicle operators' assistance in offloading unit vehicles deployed to the SPOE by rail. The railhead is located in the SPOE area of operations and the unit's equipment has arrived. Transportation, maintenance, and logistics support is available. The movement plan, deployment standing operating procedures, marshalling area plan, and deployment operations order are available. The unit has a unit movement officer and alternate. The unit is deploying as part of a higher headquarters deployment. SPOE activities are performed day or night under all environmental conditions.

NOTE: The SPOE team is a group of personnel designated by the unit commander to accompany unit equipment to the port and prepare it to be turned-in to the port support activity. The SPOE team OIC is often the unit movement officer. Some iterations of this task should be performed in MOPP4.

**TASK STANDARDS:** Seaport of embarkation activities were performed in accordance with movement plan and higher headquarters staff and port support activity officials' instructions.

TASK STEPS AND PERFORMANCE MEASURES	GO	NO-GO
<ul> <li>* 1. Commander or Seaport of Embarkation (SPOE) team OIC directs activities.</li> <li>a. Directs team to perform after-operation preventive maintenance checks and services of vehicles upon arrival in the SPOE marshalling area.</li> <li>b. Identifies transportation requirements for return to unit area.</li> <li>c. Coordinates with supporting installation officials for transportation, maintenance, and logistics support.</li> <li>d. Coordinates with port support activity officials to verify SPOE movement schedules, procedures, and requirements.</li> <li>e. Briefs team leaders on SPOE movement schedules, procedures, and requirements.</li> <li>f. Briefs unit movement officer on point of contact for maintenance support.</li> </ul>		
<ul> <li>g. Directs team to offload and inspect equipment arriving by rail.</li> <li>h. Coordinates with port support activity to identify number of supercargoes authorized and point of contact for supercargoes.</li> <li>i. Inspects supercargoes to ensure they are prepared for sea movement, to include proper orders and equipment.</li> <li>j. Briefs supercargoes on boarding schedule, responsibilities, and point of contact during sea movement.</li> <li>k. Conducts acceptance inspection of vehicles, equipment, and cargo.</li> <li>l. Directs team to correct deficiencies noted during port support activity</li> </ul>		
acceptance inspection.  m. Transfers custody of vehicles, equipment, and cargo to SPOE officials.  n. Briefs the higher headquarters commander on status of SPOE activities.		

TASK STEPS AND PERFORMANCE MEASURES	GO	NO-GO
<ol> <li>Supercargoes perform SPOE activities.         <ul> <li>a. Report to port commander's representative.</li> <li>b. Perform SPOE activities in accordance with port commander's instructions.</li> <li>c. Coordinate with vessel point of contact for instructions on responsibilities and accommodations.</li> <li>d. Load baggage.</li> <li>e. Board ship.</li> <li>f. Employ safety procedures.</li> </ul> </li> </ol>		
<ul> <li>* 3. Unit movement officer coordinates SPOE activities.</li> <li>a. Coordinates with port support activity officials to verify loading sequence of vehicles and equipment (ship stow plan).</li> <li>b. Monitors port support activity acceptance inspection of vehicles and cargo to determine deficiencies.</li> <li>c. Coordinates with maintenance support POC for disposition of excess fuel, petroleum, oil, lubricant products, and maintenance support.</li> <li>d. Inspects military shipping labels and markings on vehicles and equipment for compliance with deployment standard operating procedures and port support activity officials' instructions.</li> <li>e. Coordinates with port support activity officials to correct deficiencies in military shipping labels and markings on vehicles and equipment.</li> <li>f. Briefs commander and/or SPOE team OIC on status of SPOE activities.</li> </ul>		
<ul> <li>* 4. Unit movement officer coordinates rail offloading.</li> <li>a. Coordinates with port support activity officials and intermediate command unit movement officer for rail offloading schedule and requirements.</li> <li>b. Designates personnel to assist in rail offloading activities.</li> <li>c. Briefs personnel designated to perform rail offloading activities on schedule and requirements.</li> <li>d. Supervises rail offloading activities.</li> <li>e. Assumes custody of equipment deployed by rail by signing appropriate shipping documents.</li> <li>f. Notifies SPOE team leaders equipment deployed by rail has arrived in the marshalling area.</li> <li>g. Briefs commander/SPOE team OIC on status of rail offloading activities.</li> <li>5. SPOE team performs rail offloading operations.</li> <li>a. Reports to the railhead.</li> </ul>		
<ul> <li>b. Offloads equipment from railcars.</li> <li>c. Moves equipment to SPOE.</li> <li>d. Employs safety procedures.</li> <li>e. Employs environmental stewardship procedures.</li> </ul>		
<ul> <li>6. SPOE team performs SPOE marshalling area maintenance.</li> <li>a. Performs after operation preventive maintenance checks and services.</li> <li>b. Notifies supervisor of maintenance problems beyond operator's capability.</li> <li>c. Checks vehicles, cargo, and personal gear for completeness, damage, proper markings, and compliance with loading plans.</li> <li>d. Conducts final preparation of vehicles and equipment.</li> <li>e. Adjusts vehicle fuel levels in accordance with port support activity officials' instructions.</li> <li>f. Turns in excess fuel and petroleum, oil, and lubricant products.</li> <li>g. Verifies placement of placards, labels, and certification documents on hazardous material.</li> <li>h. Corrects deficiencies on vehicles, cargo, and personal gear.</li> </ul>		

TASK STEPS AND PERFORMANCE MEASURES	GO	NO-GO
<ul><li>i. Moves to SPOE staging area.</li><li>j. Employs safety procedures.</li><li>k. Employs environmental stewardship procedures.</li></ul>		
<ul> <li>* 7. SPOE team leaders supervise final preparation of vehicles, equipment, cargo, and personal gear for deployment.</li> <li>a. Inspect military shipping labels and markings on vehicles, cargo, and equipment for compliance with port call message.</li> <li>b. Inspect vehicles and cargo to ensure deficiencies noted during acceptance inspection have been corrected.</li> <li>c. Coordinate for maintenance assistance.</li> <li>d. Enforce safety procedures.</li> <li>e. Enforce environmental stewardship procedures.</li> </ul>		
<ul> <li>8. SPOE team performs final preparation of vehicles, equipment, cargo, and personal gear for deployment.</li> <li>a. Moves vehicles and equipment to SPOE staging area.</li> <li>b. Stages vehicles for loading.</li> <li>c. Corrects deficiencies in military shipping labels and markings on vehicles and equipment.</li> <li>d. Drives vehicles to call forward area.</li> <li>e. Employs safety procedures.</li> <li>f. Employs environmental stewardship procedures.</li> </ul>		
<ul> <li>* 9. Unit movement officer updates transportation documentation.</li> <li>a. Verifies deployment equipment list by conducting physical inspection of equipment.</li> <li>b. Updates deployment equipment list.</li> <li>c. Verifies the presence of supercargoes by conducting roll call.</li> <li>d. Updates supercargo manifest.</li> </ul>		
<ul> <li>10. SPOE team returns to unit area.</li> <li>a. Assembles personnel for return to unit area.</li> <li>b. Reports to transportation loading area.</li> <li>c. Loads baggage on vehicles.</li> <li>d. Boards transportation to return to unit.</li> </ul>		

TASK PERFORMANCE / EVALUATION SUMMARY BLOCK						
ITERATION 1 2 3 4 5 M TOTA					TOTAL	
TOTAL TASK STEPS EVALUATED						
TOTAL TASK STEPS "GO"						
TRAINING STATUS "GO"/"NO-GO"						

<sup>&</sup>quot;\*" indicates a leader task step.

Task Number	Task Title	References
101-92Y-0006(SL2)	Inspect equipment for accountability,	STP 21-24-SMCT
	cleanliness, and serviceability	
551-88N-0002(SL2)	Prepare for Unit Movement	STP 21-24-SMCT
551-88N-0004(SL3)	Coordinate Unit Movement	STP 21-24-SMCT

Task Number	Task Title	References
850-001-2000(SL2)	Employ Accident Prevention Measures and	STP 21-24-SMCT
	Risk Mgt Process	
850-001-3001(SL3)	Control Mission Safety Hazard	STP 21-24-SMCT
850-001-4001(SL4)	Integrate Risk Mgt Into Platoon	STP 21-24-SMCT

#### SUPPORTING COLLECTIVE TASKS: NONE

#### **OPFOR TASKS AND STANDARDS**

TASK: Conduct Air Attacks (34-OPFOR-1006)

**CONDITION:** OPFOR elements in the rear area have forwarded the coordinates of enemy facilities/elements. OPFOR aircraft have been dispatched to attack enemy installations or convoys.

**STANDARD:** Support sites, command and control facilities, and/or convoys were located. Attack runs on designated targets were conducted. Enemy equipment, supplies, and vehicles were destroyed and enemy personnel were killed.

TASK: Conduct Aerial Reconnaissance (34-OPFOR-1007)

**CONDITION:** OPFOR HQ requires intelligence on the location and identification of enemy elements. Aircraft is dispatched to take photographs and conduct a visual inspection of enemy area.

**STANDARD:** Located and photographed enemy positions in assigned sectors, to include: support and storage bases and command and control facilities. Visual checks were conducted when possible. The enemy was not engaged. Priority Intelligence Requests and other Information Requirements were reported to OPFOR HQ.

**ELEMENTS: COMPANY** 

**COMPANY HEADQUARTERS** 

SVC SPT PLT HQ CE/IEW MAINT PLT HQ

**TASK:** Perform Predeployment Supply Activities (63-2-8004.34-0001)

(FM 100-17)

ITERATION: 1 2 3 4 5 M (Circle)

COMMANDER/LEADER ASSESSMENT: T P U (Circle)

**CONDITIONS:** The unit is preparing for deployment to an overseas site. Basic loads of ammunition, rations, equipment identified to accompany troops, and repair parts are available. The unit movement plan, tactical standing operating procedures, and higher headquarters deployment operations order are available. The unit is deploying as part of a higher headquarters deployment. Predeployment supply activities are performed day or night under all environmental conditions. Some iterations of this task should be performed in MOPP4.

**TASK STANDARDS:** Predeployment supply activities were accomplished in accordance with the movement plan, tactical standing operating procedures, and commander's guidance.

TASK STEPS AND PERFORMANCE MEASURES	GO	NO-GO
<ul> <li>* 1. Commander directs predeployment supply activities.</li> <li>a. Identifies float and/or replacement equipment and additional supply requirements on the movement plan deployment supply list based on the deployment operations order; mission, enemy, troops, terrain-time available, and civilian consideration; and coordination with higher headquarters staff personnel.</li> <li>b. Coordinates with higher headquarters staff element for issue of additional supplies.</li> <li>c. Coordinates with higher headquarters staff element for issue of float and/or replacement equipment.</li> <li>d. Directs unit leaders to provide supply and equipment requests to supply sergeant.</li> <li>e. Directs supply sergeant to request required supplies and equipment.</li> <li>f. Briefs higher headquarters commander and higher headquarters staff</li> </ul>		
<ul> <li>personnel on supply status.</li> <li>2. Unit elements perform predeployment supply activities. <ul> <li>a. Identify shortages of supplies and equipment by conducting inventories and inspections.</li> <li>b. Inventory soldier's personal belongings designated to remain in the unit area.</li> <li>c. Secure personal belongings remaining in the unit area.</li> <li>d. Submit requests for supplies and equipment to supply sergeant.</li> <li>e. Issue individual basic loads.</li> </ul> </li> </ul>		
<ul> <li>3. Unit headquarters provides supply support.</li> <li>a. Submits requests to servicing supply support to speed up feasible arrival date on all mission essential equipment requisitions already in the system.</li> <li>b. Coordinates with the S4 for additional DoD activity address codes to be requested, as needed, for the rear detachment and deploying detachments.</li> </ul>		

TASK STEPS AND PERFORMANCE MEASURES	GO	NO-GO
c. Submits changes of the "ship-to" address for the unit DoD activity address code to the servicing supply support activity, to ensure correct routing of requested supplies to the unit's deployment address.		
<ul> <li>d. Submits requests for issue of personal clothing and equipment to S4 in accordance with AR 700-84.</li> </ul>		
e. Submits request for basic loads and required supplies and equipment to S4.		
f. Submits request for eyeglasses, inserts, and hearing aids, if required, to the S4.		
g. Requests supplies to support movement operations (blocking, bracing, packing, crating, tie-down, dunnage, and pallet covers).		
h. Draws basic loads in accordance with S4 instructions.		
<ol> <li>Coordinates with S4 to resolve outstanding requisitions.</li> </ol>		
<ul> <li>j. Coordinates with commander or S4 for transportation and materials</li> </ul>		
handling equipment support to pick-up, issue, and/or pack deployment supplies.		
<ul> <li>k. Inspects float and/or replacement equipment for serviceability.</li> </ul>		
Signs for float and/or replacement equipment.		
m. Issues supplies and equipment.		
n. Secures unissued supplies and equipment.		
o. Turns-in equipment, supplies, and hazardous material to appropriate facility.		
<ul> <li>p. Prepares hand receipt annex and/or transfer documentation for unit property being transferred.</li> </ul>		
q. Prepares backup of all automated supply systems prior to deployment.		
r. Briefs commander on deployment supply status.		

TASK PERFORMANCE / EVALUATION SUMMARY BLOCK							
					TOTAL		
TOTAL TASK STEPS EVALUATED							
TOTAL TASK STEPS "GO"							
TRAINING STATUS "GO"/"NO-GO"							

<sup>&</sup>quot;\*" indicates a leader task step.

Task Number	Task Title	References
850-001-2000(SL2)	Employ Accident Prevention Measures and	STP 21-24-SMCT
	Risk Mgt Process	
850-001-3001(SL3)	Control Mission Safety Hazard	STP 21-24-SMCT
850-001-4001(SL4)	Integrate Risk Mgt Into Platoon	STP 21-24-SMCT

SUPPORTING COLLECTIVE TASKS: NONE

**OPFOR TASKS AND STANDARDS: NONE** 

**ELEMENTS: COMPANY HEADQUARTERS** 

**COMPANY** 

COMMAND SECTION SVC SPT PLT HQ ANAL & CTRL ELEM HQ CE/IEW MAINT PLT HQ

**TASK:** Perform Predeployment Maintenance Activities (63-2-8005.34-0001)

(<u>FM 100-17</u>)

ITERATION: 1 2 3 4 5 M (Circle)

COMMANDER/LEADER ASSESSMENT: T P U (Circle)

**CONDITIONS:** The unit is preparing for deployment to an overseas site. Sufficient time exists for the unit to conduct predeployment maintenance activities. A motor officer has been designated by the commander. Required tools, equipment, and personnel are available. Maintenance support teams are available in the unit maintenance area. The movement plan, maintenance standing operating procedures, and higher headquarters deployment operations order are available. The unit is deploying as part of a higher headquarters deployment. Predeployment maintenance is performed day or night under all environmental conditions.

NOTE: Reserve Component specific tasks and performance measures are annotated (reserve component). Some iterations of this task should be performed in MOPP4.

**TASK STANDARDS:** Predeployment maintenance was accomplished in accordance with the maintenance standing operating procedures and commander's guidance.

TASK STEPS AND PERFORMANCE MEASURES	GO	NO-GO
<ul> <li>* 1. Commander directs predeployment maintenance activities.</li> <li>a. Monitors maintenance activities for compliance with the maintenance standing operating procedures and commander's guidance.</li> <li>b. Approves the use of controlled exchange when required repair parts are not available.</li> <li>c. Checks material condition status report for accuracy and completeness.</li> <li>d. Forwards material condition status report to the S4.</li> <li>e. Coordinates with S4 for maintenance support.</li> <li>f. Alerts supporting army maintenance support activity supervisor of deployment and timeline to enable shifting priority of support to unit equipment (reserve component)</li> <li>g. Prioritizes internal repair of vehicles and equipment.</li> <li>h. Enforces safety procedures.</li> <li>i. Enforces environmental stewardship procedures.</li> </ul>		
<ul> <li>* 2. Motor officer and/or motor sergeant supervise predeployment maintenance activities.</li> <li>a. Coordinate with the equipment concentration site supervisor to recover unit vehicles from equipment concentration site (reserve component).</li> <li>b. Direct unit personnel to inspect and pick up vehicles from the equipment concentration site for return to the unit (reserve component).</li> </ul>		

	TASK STEPS AND PERFORMANCE MEASURES	GO	NO-GO
C.	Identify unit operational readiness levels by reviewing vehicle and		
	equipment status reports, preventive maintenance checks and services,		
	and predeployment maintenance checks.		
d.	Prepare material condition status report in accordance with AR 220-1and		
	AR 700-138.		
	Submit current material condition status report to commander.		
	Submit request for Maintenance Support Teams (MSTs) to commander.		
	Submit request for controlled exchanges to commander for approval.		
n.	Designate unit maintenance personnel to assist MSTs in accordance with		
	maintenance standing operating procedures, S4, and commander's		
	instructions.		
	Direct calibration of tools.		
	Verify Prescribed Load List (PLL) inventory by conducting spot checks. Submit request for PLL replenishment to S4.		
	Verify completion of repairs by reviewing maintenance records.		
	Coordinate with S4 to identify status of vehicles and equipment in support		
111.	maintenance.		
n	Coordinate with S4 to evacuate nondeployable vehicles and equipment to		
	support maintenance.		
0.	Verify unit member's civilian and military driver's licenses and equipment for		
	validation and reissue.		
p.	Prepare a backup of all automated maintenance systems prior to		
•	deployment.		
q.	Brief the commander on maintenance status of vehicles and equipment.		
r.	Enforce safety procedures.		
S.	Enforce environmental stewardship procedures.		
3. Mair	ntenance unit performs field maintenance activities.		
	Calibrates tools.		
b.	Inspects equipment in accordance with appropriate operator and		
	organizational maintenance technical manuals.		
	Records all deficiencies on equipment inspection worksheets.		
	Corrects unit-level maintenance deficiencies.		
	Corrects direct support level maintenance deficiencies.		
	Requests required repair parts.		
_	Repairs equipment in accordance with applicable technical manual(s).		
n.	Requests approval for controlled exchange from higher headquarters for required repair parts that were not available.		
i	Performs controlled exchange in accordance with instructions from higher		
1.	headquarters.		
i	Performs final inspection to ensure quality control of repairs.		
	Conducts inventory of PLL to confirm shortages in accordance with		
	supported unit PLL listing.		
I.	Submits request for PLL replenishment to servicing supply support activity.		
	Performs technical inspections of float and/or replacement equipment in		
	accordance with appropriate technical manuals and manufacturer's		
	instructions.		
	Releases equipment to appropriate elements.		
	Employs safety procedures.		
p.	Employs environmental stewardship procedures.		
4. Unit	headquarters conducts transactions with MSTs.		
	Identifies vehicles and equipment that require MST support.		
	i i sa	1	•

TASK STEPS AND PERFORMANCE MEASURES	GO	NO-GO
b. Prepares required documentation for submission to MST.		
c. Delivers vehicles and equipment to MST.		
d. Picks up equipment from MST upon notification of completed repairs.		
e. Notifies owning element to pick up vehicles and equipment.		
* 5. Supervise predeployment operator maintenance activities.		
<ul> <li>a. Monitor performance of preventive maintenance checks and services and</li> </ul>		
predeployment maintenance for compliance with maintenance standing		
operating procedures, appropriate technical manual, and commander's		
guidance.		
b. Inspect vehicles, weapons, and equipment to ensure compliance with		
maintenance standing operating procedures, appropriate technical manual,		
and commander's guidance.		
c. Provide input for material condition status report to maintenance control section.		
d. Enforce safety procedures.		
e. Enforce environmental stewardship procedures.		
e. Emorce environmental stewardship procedures.		
Perform predeployment operator maintenance.		
a. Perform preventive maintenance checks and services in accordance with		
appropriate technical manual(s).		
b. Notify supervisor of maintenance problems beyond operator's capabilities.		
c. Employ safety procedures.		
d. Employ environmental stewardship procedures.		

TASK PERFORMANCE / EVALUATION SUMMARY BLOCK							
ITERATION	1	2	3	4	5	М	TOTAL
TOTAL TASK STEPS EVALUATED							
TOTAL TASK STEPS "GO"							
TRAINING STATUS "GO"/"NO-GO"							

<sup>&</sup>quot;\*" indicates a leader task step.

Task Number	Task Title	References
091-CLT-3009(SL4)	Supervise Maintenance Operations	STP 21-24-SMCT
091-CLT-4029(SL2)	Supervise Preventive Maintenance Checks and Services (PMCS)	STP 21-24-SMCT
850-001-2000(SL2)	Employ Accident Prevention Measures and Risk Mgt Process	STP 21-24-SMCT
850-001-3001(SL3) 850-001-4001(SL4)	Control Mission Safety Hazard Integrate Risk Mgt Into Platoon	STP 21-24-SMCT STP 21-24-SMCT

SUPPORTING COLLECTIVE TASKS: NONE

**OPFOR TASKS AND STANDARDS: NONE** 

**ELEMENTS: COMPANY** 

COMPANY HEADQUARTERS ANAL & CTRL ELEM HQ SVC SPT PLT HQ CE/IEW MAINT PLT HQ

**TASK:** Perform Redeployment Maintenance Activities (63-2-8017.34-0001)

(<u>FM 100-17</u>) (HANDBOOK REF 97-1)

TERATION: 1 2 3 4 5 M (Circle)

COMMANDER/LEADER ASSESSMENT: T P U (Circle)

**CONDITIONS:** The unit is preparing for redeployment to home station. A motor officer has been designated by the commander. Required tools, equipment, and personnel are available. Maintenance support teams are available in the tactical assembly area and redeployment assembly area. The maintenance standing operating procedures is available. The unit is redeploying as part of a higher headquarters redeployment. Redeployment maintenance is performed day or night under all environmental conditions. Some iterations of this task should be performed in MOPP4.

**TASK STANDARDS:** Redeployment maintenance was accomplished in accordance with the maintenance standing operating procedures and commander's guidance.

TASK STEPS AND PERFORMANCE MEASURES	GO	NO-GO
<ul> <li>* 1. Commander directs redeployment maintenance activities.</li> <li>a. Identifies redeployment maintenance requirements.</li> <li>b. Monitors maintenance activities for compliance with the maintenance standing operating procedures and commander's guidance.</li> <li>c. Approves the use of controlled exchange when required repair parts are not available.</li> <li>d. Checks material condition status report for accuracy and completeness.</li> <li>e. Forwards material condition status report to the S4.</li> <li>f. Coordinates with S4 for maintenance support.</li> <li>g. Prioritizes repair of vehicles and equipment.</li> <li>h. Enforces safety procedures.</li> <li>i. Enforces environmental stewardship procedures.</li> </ul>		
<ul> <li>* 2. Motor officer and/or motor sergeant supervises redeployment maintenance activities.</li> <li>a. Identifies unit operational readiness levels by reviewing vehicle and equipment status reports, preventive maintenance checks and services, and redeployment maintenance checks.</li> <li>b. Prepares material condition status report in accordance with AR 220-1 and AR 700-138.</li> <li>c. Submits current material condition status report to commander.</li> <li>d. Submits request for Maintenance Support Teams (MSTs) to commander.</li> <li>e. Submits request for controlled exchanges to commander for approval.</li> <li>f. Designates unit maintenance personnel to assist MSTs.</li> <li>g. Directs calibration of tools.</li> <li>h. Verifies prescribed load list inventory by conducting spot checks.</li> <li>i. Verifies completion of repairs by reviewing maintenance records.</li> <li>j. Coordinates with S4 to identify status of vehicles and equipment in support maintenance.</li> <li>k. Coordinates with S4 for disposition instructions for nonrepairable vehicles.</li> </ul>		

TASK STEPS AND PERFORMANCE MEASURES	GO	NO-GO
Briefs the commander on maintenance status of vehicles and equipment.     m. Issues and/or reissues military drivers and equipment licenses to unit personnel.     n. Enforces safety procedures.     o. Enforces environmental stewardship procedures.		
<ul> <li>3. Headquarters performs organizational maintenance activities. <ul> <li>a. Calibrates tools.</li> <li>b. Inspects equipment in accordance with technical manuals.</li> <li>c. Records all deficiencies on equipment inspection worksheets.</li> <li>d. Corrects unit-level maintenance deficiencies.</li> <li>e. Forwards requests for direct support maintenance to the supporting maintenance facility.</li> <li>f. Requests required repair.</li> <li>g. Repairs equipment.</li> <li>h. Requests approval for controlled exchange through motor officer or sergeant when required repair parts are not available.</li> <li>i. Performs controlled exchange.</li> <li>j. Performs final inspection to ensure quality control of repairs.</li> <li>k. Conducts inventory of prescribed load list to confirm shortages.</li> <li>l. Submits request for prescribed load list replenishment to motor sergeant.</li> <li>m. Performs technical inspections of replacement equipment.</li> <li>n. Releases equipment to appropriate platoon or section.</li> <li>o. Employs safety procedures.</li> <li>p. Employs environmental stewardship procedures.</li> </ul> </li> </ul>		
<ul> <li>4. Headquarters conducts transactions with MST.</li> <li>a. Identifies vehicles and equipment that require MST support.</li> <li>b. Prepares required documentation for submission to MST.</li> <li>c. Delivers vehicles and equipment to MST.</li> <li>d. Picks up equipment from MST upon notification repairs are completed.</li> <li>e. Notifies owning element to pick up vehicles and equipment.</li> </ul>		
<ul> <li>* 5. Supervise redeployment operator maintenance activities.</li> <li>a. Monitor performance of preventive maintenance checks and services and redeployment maintenance.</li> <li>b. Inspect vehicles, weapons, and equipment to ensure compliance with appropriate technical manuals and commander's guidance.</li> <li>c. Provide input for material condition status report to motor officer.</li> <li>d. Enforce safety procedures.</li> <li>e. Enforce environmental stewardship procedures.</li> </ul>		

TASK PERFORMANCE / EVALUATION SUMMARY BLOCK							
ITERATION	1	2	3	4	5	M	TOTAL
TOTAL TASK STEPS EVALUATED							
TOTAL TASK STEPS "GO"							
TRAINING STATUS "GO"/"NO-GO"							

<sup>&</sup>quot;\*" indicates a leader task step.

Task Number	Task Title	References
091-CLT-3009(SL4)	Supervise Maintenance Operations	STP 21-24-SMCT
091-CLT-4029(SL2)	Supervise Preventive Maintenance Checks and Services (PMCS)	STP 21-24-SMCT
850-001-2000(SL2)	Employ Accident Prevention Measures and Risk Mgt Process	STP 21-24-SMCT

#### SUPPORTING COLLECTIVE TASKS: NONE

## **OPFOR TASKS AND STANDARDS**

TASK: Conduct Aerial Reconnaissance (34-OPFOR-1007)

**CONDITION:** OPFOR HQ requires intelligence on the location and identification of enemy elements. Aircraft is dispatched to take photographs and conduct a visual inspection of enemy area.

**STANDARD:** Located and photographed enemy positions in assigned sectors, to include: support and storage bases and command and control facilities. Visual checks were conducted when possible. The enemy was not engaged. Priority Intelligence Requests and other Information Requirements were reported to OPFOR HQ.

**ELEMENTS:** S1 SECTION

S2 SECTION S3 SECTION S4 SECTION C-E OPS SECTION ANAL & CTRL ELEM HQ

CE OPS SECTION COMMAND SECTION

**TASK:** Direct Deployment Alert Activities (63-1-8050.34-0001)

(AR 220-10)

ITERATION: 1 2 3 4 5 M (Circle)

COMMANDER/LEADER ASSESSMENT: T P U (Circle)

**CONDITIONS:** The battalion receives a warning order to go to an increased deployability posture in preparation for overseas deployment. The movement plan/order, recall plan, security plan, and readiness standing operating procedures are available. The battalion's subordinate units are deploying. The battalion communicates with subordinate units by radio, telephone, automation, and courier. Some iterations of this task should be performed in MOPP4.

**TASK STANDARDS:** Battalion personnel were recalled in accordance with the recall plan. Personnel are designated to staff the emergency operations center in accordance with the readiness standing operating procedures.

TASK STEPS AND PERFORMANCE MEASURES	GO	NO-GO
<ul> <li>* 1. Staff duty officer executes alert notification procedures.</li> <li>a. Authenticates deployment warning order in accordance with the Readiness Standing Operating Procedures (RSOP).</li> <li>b. Notifies commander and S2/S3 that battalion has received a deployment warning order.</li> <li>c. Initiates recall procedures in accordance with commander's guidance and recall plan.</li> </ul>		
<ul> <li>* 2. Commander and S2/S3 supervise alert and recall activities.</li> <li>a. Directs implementation of recall plan.</li> <li>b. Directs establishment of the Emergency Operations Center (EOC).</li> <li>c. Task staff sections to provide personnel for the EOC in accordance with RSOP and commander's guidance.</li> <li>d. Monitors recall progress for compliance with RSOP.</li> <li>e. Designates location of EOC.</li> </ul>		
<ul> <li>3. S2/S3 monitors progress of recall.</li> <li>a. Identifies time-phased present-for-duty requirements by reviewing recall plan.</li> <li>b. Identifies present-for-duty status by reviewing recall status reports from subordinate units.</li> <li>c. Calculates recall percentages in accordance with recall plan.</li> <li>d. Monitors establishment of physical security of battalion headquarters and subordinate unit areas by inspection and/or review of recall status reports.</li> <li>e. Briefs commander and S2/S3 on progress of recall.</li> </ul>		
<ol> <li>Staff sections perform alert functions.</li> <li>Designate personnel to staff EOC in accordance with RSOP.</li> </ol>		

TASK STEPS AND PERFORMANCE MEASURES	GO	NO-GO
b. Brief staff officer/section chiefs on status of recall.		
5. S2/S3 performs deployment alert activities.		
<ul> <li>a. Coordinates with higher headquarters staff element for guidance concerning deployment requirements.</li> </ul>		
<ul> <li>b. Issues signal operating instructions, authentication tables, operations codes, frequency, and call signs to subordinate units.</li> </ul>		
c. Directs units to initiate operations security procedures.		
d. Activates guard mount to control access to restricted areas, as designated.		
e. Sends request to S4 for maps.		
<ul> <li>f. Establishes secure communications with higher headquarters staff elements and/or installation EOC.</li> </ul>		
g. Identifies liaison to higher headquarters.		

TASK PERFORMANCE / EVALUATION SUMMARY BLOCK							
ITERATION	1	2	3	4	5	M	TOTAL
TOTAL TASK STEPS EVALUATED							
TOTAL TASK STEPS "GO"							
TRAINING STATUS "GO"/"NO-GO"							

<sup>&</sup>quot;\*" indicates a leader task step.

Task Number	Task Title	References
01-5700.02-0001	Enforce Platoon and Company Communications Security Measures	STP 21-II-MQS
	·	STP 21-I-MQS
03-0170.01-1005	Perform Wartime Strength Accounting at Unit Level	STP 21-II-MQS
		STP 21-I-MQS
03-3751.02-5800	Develop Unit Physical Security and Crime Prevention Standing Operating Procedures	STP 21-II-MQS
		STP 21-I-MQS
03-3751.02-5801	Administer Unit Crime Prevention and Physical Security Programs	STP 21-II-MQS
		STP 21-I-MQS
301-371-1050(SL1)	IMPLEMENT OPERATIONS SECURITY (OPSEC) MEASURES	STP 21-1-SMCT
805C-PAD-1245(SL4	Support Unit And Family Readiness Through The Army Family Team Building (AFTB) Program	STP 21-24-SMCT
805C-PAD-2461(SL2	Maintain Accountability of Personnel (Status Report)	STP 21-24-SMCT
805C-PAD-4357(SL4	Manage Subordinate Soldier's Deployment Requirements	STP 21-24-SMCT

# SUPPORTING COLLECTIVE TASKS: NONE

## **OPFOR TASKS AND STANDARDS**

TASK: Conduct Aerial Reconnaissance (34-OPFOR-1007)

**CONDITION:** OPFOR HQ requires intelligence on the location and identification of enemy elements. Aircraft is dispatched to take photographs and conduct a visual inspection of enemy area.

**STANDARD:** Located and photographed enemy positions in assigned sectors, to include: support and storage bases and command and control facilities. Visual checks were conducted when possible. The enemy was not engaged. Priority Intelligence Requests and other Information Requirements were reported to OPFOR HQ.

**ELEMENTS: COMMAND SECTION** 

S1 SECTION S2 SECTION S3 SECTION S4 SECTION CE OPS SECTION ANAL & CTRL ELEM HQ

C-E OPS SECTION

**TASK:** Operate the Emergency Operations Center (63-1-8052.34-0001)

(FM 63-2-2) (FM 63-4) (FM 63-6)

ITERATION: 1 2 3 4 5 M (Circle)

COMMANDER/LEADER ASSESSMENT: T P U (Circle)

**CONDITIONS:** Battalion deployment activities have commenced. Staff journals, workbooks, current maps, overlays, readiness standing operating procedures, movement plan/order, movement directive, and physical security plan are available. The emergency operations center is required to coordinate the battalion's deployment activities. Wheeled vehicles and equipment move to the aerial/sea port of embarkation by convoy or rail. The battalion emergency operations center communicates with the installation emergency operations center, installation transportation officer, the appropriate headquarters, and subordinate units by radio, telephone, automation means, and courier.

NOTE: Unit specific standing operating procedures dictate how each unit emergency operations center operates. Some iterations of this task should be performed in MOPP4.

**TASK STANDARDS:** Battalion deployment activities and information dissemination were performed in accordance with the readiness standing operating procedures and commander's guidance.

TASK STEPS AND PERFORMANCE MEASURES	GO	NO-GO
<ul> <li>* 1. XO or S2/S3 supervises Emergency Operations Center (EOC) operations.</li> <li>a. Inspects entry and exit procedures for compliance with the physical security plan.</li> <li>b. Assigns specific areas of responsibility and work shifts to all assigned members.</li> <li>c. Monitors the performance of personnel in their functional areas to ensure compliance with established guidance and the Readiness Standing Operating Procedure (RSOP).</li> <li>d. Provides briefings on current situation to the commander.</li> </ul>		
<ol> <li>EOC performs deployment support duties.         <ul> <li>a. Maintains staff journal(s) and entries in accordance with current command policy and RSOP.</li> <li>b. Maintains section workbook(s) that contain incoming messages and reports under the appropriate heading and cross-references.</li> <li>c. Maintains current maps and overlays depicting all routes and locations that affect the EOC's operation.</li> <li>d. Maintains current journal files that contain material necessary to support all daily EOC and section journal entries.</li> <li>e. Submits deployment readiness reports to appropriate headquarters and installation EOC in accordance with RSOP and commander's guidance.</li> </ul> </li> </ol>		
<ol><li>EOC monitors movement of subordinate units' equipment to aerial/sea port of embarkation.</li></ol>		

TASK STEPS AND PERFORMANCE MEASURES	GO	NO-GO
<ul> <li>a. Monitors rail loading, convoy staging, and other movement activities; i.e. commercial transport arrival at airfields, for compliance with the movement order.</li> </ul>		
<ul> <li>Maintains communications with each subordinate unit in accordance with movement order and RSOP.</li> </ul>		
<ul> <li>Monitor start point, check points, release point, and closing reports from convoy commanders for compliance with movement order.</li> </ul>		
d. Posts subordinate units' movement progress on the situation map.		
e. Annotates subordinate units' march progress on road movement graphs.		
<ul> <li>f. Provides corrective actions to subordinate units when deviations from movement order occur (speed, interval, and route adjustments).</li> </ul>		
g. Provides coordination for emergency support between subordinate units and area support units, based on the type and level of emergency.		
<ul> <li>h. Provides current movement status of subordinate units to the S2/S3 and commander.</li> </ul>		
<ol> <li>Records closing reports from subordinate units upon receipt.</li> </ol>		
<ul> <li>j. Provides final movement report upon receipt of all closing reports to commander and appropriate headquarters.</li> </ul>		

TASK PERFORMANCE / EVALUATION SUMMARY BLOCK							
ITERATION	1	2	3	4	5	M	TOTAL
TOTAL TASK STEPS EVALUATED							
TOTAL TASK STEPS "GO"							
TRAINING STATUS "GO"/"NO-GO"							

<sup>&</sup>quot;\*" indicates a leader task step.

Task Number	Task Title	References
01-9007.01-0250	Brief to Inform, Persuade, or Direct	STP 21-II-MQS
		STP 21-I-MQS
03-0170.01-1005	Perform Wartime Strength Accounting at Unit Level	STP 21-II-MQS
		STP 21-I-MQS
03-9001.10-0004	Apply the Ethical Decision-Making Process as a Commander or Staff Officer	STP 21-II-MQS
		STP 21-I-MQS
03-9001.12-0003	Communicate Effectively as a Commander or Staff Officer	STP 21-II-MQS
		STP 21-I-MQS
03-9001.13-0001	Solve Problems Using the Military Problem Solving Process	STP 21-II-MQS
	•	STP 21-I-MQS
113-600-2001(SL1)	Communicate Via a Tactical Telephone	STP 21-1-SMCT
113-637-2001(SL1)	Communicate via a Tactical Radio	STP 21-1-SMCT
301-371-1050(SL1)	IMPLEMENT OPERATIONS SECURITY (OPSEC) MEASURES	STP 21-1-SMCT
805C-PAD-1001(SL4	Prepare a Standing Operating Procedure (SOP)	STP 21-24-SMCT
805C-PAD-2461(SL2	Maintain Accountability of Personnel (Status Report)	STP 21-24-SMCT

#### SUPPORTING COLLECTIVE TASKS: NONE

#### **OPFOR TASKS AND STANDARDS**

**TASK:** Conduct Electronic Warfare (34-OPFOR-1012)

**CONDITION:** OPFOR employs collection and direction finding assets (ground and air), to monitor and locate enemy forces.

**STANDARD:** The positions of enemy command, intelligence, and logistics units were located. The locations of the positions were forwarded to OPFOR headquarters. Jamming signals were used against enemy radio receivers. Enemy radio nets were monitored and all information of intelligence value was reported to OPFOR HQ.

TASK: Attack (34-OPFOR-1010)

**CONDITION:** Enemy rear area support base has been located. PIR's and other intelligence requirements have been obtained by OPFOR patrols. Element has automatic and anti-armor weapons, and light mortars. Element is approximately the size of two platoons.

**STANDARD:** An attack plan was developed. An attack was initiated using a scheme of maneuver that exploited enemy flanks, gaps, and weaknesses. Covered and concealed routes were used to approach enemy areas. Employed indirect fire to support attack. Penetrated enemy defenses. Destroyed equipment and supplies, inflicted casualties, isolated the support base, and blocked reinforcements. The enemy unit was forced to displace.

TASK: Conduct Raid (34-OPFOR-1009)

**CONDITION:** OPFOR element has occupied an objective rally point and has orders to conduct a raid on a rear area base.

**STANDARD:** Enemy forces were surprised. Assaulted enemy support base and accomplished assigned tasks. Specified equipment and supplies were destroyed. Decisive engagement was avoided. All personnel were withdrawn from the area within the prescribed time. The collected intelligence data satisfied the Priority Intelligence Requirements.

**TASK:** Maintain Contact (34-OPFOR-1011)

**CONDITION:** OPFOR element is tactically engaged with enemy base defense forces. Enemy forces are withdrawing under pressure.

**STANDARD:** The enemy forces were engaged decisively. As the enemy withdrew, the unit or force advanced maintaining contact.

C-E OPS SECTION ANAL & CTRL ELEM HQ

S3 SECTION CE OPS SECTION

S2 SECTION S1 SECTION S4 SECTION

**TASK:** Supervise Battalion Deployment/Redeployment Activities (63-1-8053.34-0001) (FM 100-17) (HANDBOOK REF 97-1)

ITERATION: 1 2 3 4 5 (Circle)

COMMANDER/LEADER ASSESSMENT: T P U (Circle)

**CONDITIONS:** The readiness standing operating procedures, movement plan/order, and other required documents are available. Battalion deployment/redeployment activities have commenced. The battalion is located in the unit assembly area and the emergency operations center/command post is established. The gaining overseas command has provided a deployment message indicating ultimate destination and deployability criteria. The readiness standing operating procedures, movement plan/order, and tactical standing operating procedures are available. The battalion headquarters communicates with the installation emergency operations center, installation transportation officer, the appropriate headquarters, supporting organizations, subordinate units, and rear detachment by radio, telephone, automation means, and courier. This task should not be trained in MOPP4.

**TASK STANDARDS:** Deployment/redeployment activities were planned and implemented in accordance with readiness standing operating procedures, movement plan/order, and commander's guidance.

	NO-GO
* 1. Commander directs deployment/redeployment activities.	
a. Identifies deployment/redeployment mission requirements by reviewing	
warning order and appropriate concept plan.	
b. Provides initial planning guidance to staff and subordinate units.	
c. Directs S1 to coordinate soldier readiness processing.	
<ul> <li>d. Directs personnel and equipment cross-leveling actions.</li> </ul>	
<ul> <li>e. Submits recommendations to appropriate headquarters commander that selected personnel attending formal school be allowed to complete course work, if appropriate (deployment only).</li> </ul>	
f. Directs recall of personnel on temporary duty, attending school, or on	
authorized leave status, if appropriate (deployment only).	
<ul> <li>g. Directs S2/S3 to issue deployment/redeployment warning order and movement plan/order.</li> </ul>	
h. Directs implementation of physical security and operations security plans.	
<ul> <li>Briefs staff and subordinate units on deployment/redeployment mission in accordance with AR 220-10.</li> </ul>	
<ol><li>j. Conducts overseas orientation in accordance with AR 220-10.</li></ol>	
k. Verifies subordinate commanders clear installation prior to deployment.	
<ol> <li>Conducts periodic in-process reviews to monitor preparations for</li> </ol>	
deployment, issue and exchange detailed guidance, refine movement plans, resolve issues, and coordinate support for the deployment.	
m. Conducts liaison to higher headquarters.	

TASK STEPS AND PERFORMANCE MEASURES	GO	NO-GO
<ul> <li>a. Implements commander's directives in staff planning and policy making.</li> <li>b. Assigns staff responsibilities for updating movement plan/order.</li> <li>c. Directs staff sections to provide personnel for deployment/redeployment teams, e.g. advance party, maintenance support teams, rear detachment, etc.</li> <li>d. Directs staff sections to provide input for movement plan/order update.</li> <li>e. Formulates staff operating policies.</li> <li>f. Monitors all staff actions for conformity to commander's guidance.</li> <li>g. Coordinates deployment/redeployment mission with subordinate unit commanders.</li> <li>h. Supervises the operations of the emergency operations center/command post.</li> </ul>		
<ul> <li>* 3. Staff officers supervise staff sections.</li> <li>a. Identify all specified and implied tasks that must be accomplished in order to deploy/redeploy by reviewing the movement directive, readiness standing operating procedures, movement plan/order, operations plan/concept plan, and commander's guidance.</li> <li>b. Exchange pertinent information with other staff sections that is relevant to the deployment/redeployment.</li> <li>c. Provide information update(s) to commander and emergency operations center/command post on areas that are critical to the deployment/redeployment mission.</li> <li>d. Direct preparation of input to the S2/S3 for the update of plans, orders, and commander's overseas orientation.</li> <li>e. Provide personnel for deployment/redeployment teams.</li> <li>f. Forward deployment/redeployment status reports to appropriate headquarters and addressees.</li> <li>g. Forward personnel and logistics reports in accordance with higher headquarters guidance.</li> </ul>		
<ul> <li>4. Command section supervises activities of subordinate units.</li> <li>a. Monitors performance of subordinate elements to ensure required level of proficiency as prescribed in readiness standing operating procedures, plans, policies, directives, and the tactical standing operating procedures.</li> <li>b. Monitors external support to determine overall effectiveness, in accordance with readiness standing operating procedures.</li> <li>c. Assigns specific tasks to subordinate units.</li> <li>d. Monitors implementation of decisions, directives, and instructions to determine subordinate units' compliance.</li> <li>e. Issues fragmentary orders to implement changes to the movement plan/order and annexes.</li> </ul>		
<ul> <li>* 5. Commander and/or XO supervises rear detachment activities.</li> <li>a. Appoints rear detachment commander.</li> <li>b. Approves rear detachment staffing.</li> <li>c. Approves rear detachment plan.</li> <li>d. Monitors rear detachment activities for compliance with rear detachment plan.</li> </ul>		
<ul> <li>6. S1 performs deployment activities.</li> <li>a. Coordinates public affairs office briefings for deploying units.</li> <li>b. Verifies appropriate standard installation/division personnel system transactions are input for all deploying soldiers once soldiers have completed soldier readiness processing.</li> </ul>		

TASK STEPS AND PERFORMANCE MEASURES	GO	NO-GO
<ul> <li>c. Coordinates with legal representatives on pending legal actions for deploying soldiers.</li> </ul>		
d. Completes legal actions, as directed by commander.		
7. Staff sections perform readiness activities.		
<ul> <li>a. Identify readiness shortfalls of subordinate units based on current unit status reports.</li> </ul>		
<ul> <li>b. Evaluate subordinate units' ability to perform mission requirements based on unit status reports and other status reports required by higher headquarters, such as the personnel status and logistics status reports.</li> </ul>		
<ul> <li>c. Develop plan to correct deficiencies to bring subordinate units to deployment standards.</li> </ul>		
<ul> <li>d. Back up all automated systems prior to systems being prepared for movement.</li> </ul>		
<ul> <li>e. Brief battalion commander on readiness activities and status of subordinate units.</li> </ul>		

TASK PERFORMANCE / EVALUATION SUMMARY BLOCK							
ITERATION	1	2	3	4	5		TOTAL
TOTAL TASK STEPS EVALUATED							
TOTAL TASK STEPS "GO"							
TRAINING STATUS "GO"/"NO-GO"							

<sup>&</sup>quot;\*" indicates a leader task step.

Task Number	Task Title	References
01-3303.03-0013	Prepare Battalion Combat Orders	STP 21-II-MQS
		STP 21-I-MQS
01-9007.01-0130	Write to Persuade a Decision Maker to	STP 21-II-MQS
	Choose a Course of Action	
		STP 21-I-MQS
01-9007.01-0250	Brief to Inform, Persuade, or Direct	STP 21-II-MQS
		STP 21-I-MQS
03-0170.01-1005	Perform Wartime Strength Accounting at Unit Level	STP 21-II-MQS
		STP 21-I-MQS
03-9001.10-0004	Apply the Ethical Decision-Making Process as a Commander or Staff Officer	STP 21-II-MQS
		STP 21-I-MQS
03-9001.12-0003	Communicate Effectively as a Commander or Staff Officer	STP 21-II-MQS
		STP 21-I-MQS
03-9001.13-0001	Solve Problems Using the Military Problem Solving Process	STP 21-II-MQS
	-	STP 21-I-MQS
151-357-0002(SL4)	Coordinate Combat Service Support (CSS) Operations	STP 21-24-SMCT
301-371-1050(SL1)	IMPLEMENT OPERATIONS SECURITY (OPSEC) MEASURES	STP 21-1-SMCT

Task Number	Task Title	References
301-371-1052(SL1)	PROTECT CLASSIFIED INFORMATION AND MATERIAL	STP 21-1-SMCT
805C-PAD-2461(SL2	Maintain Accountability of Personnel (Status Report)	STP 21-24-SMCT
805C-PAD-4357(SL4	Manage Subordinate Soldier's Deployment Requirements	STP 21-24-SMCT

#### SUPPORTING COLLECTIVE TASKS: NONE

#### **OPFOR TASKS AND STANDARDS**

**TASK:** Conduct Air Attacks (34-OPFOR-1006)

**CONDITION:** OPFOR elements in the rear area have forwarded the coordinates of enemy facilities/elements. OPFOR aircraft have been dispatched to attack enemy installations or convoys.

**STANDARD:** Support sites, command and control facilities, and/or convoys were located. Attack runs on designated targets were conducted. Enemy equipment, supplies, and vehicles were destroyed and enemy personnel were killed.

TASK: Conduct Aerial Reconnaissance (34-OPFOR-1007)

**CONDITION:** OPFOR HQ requires intelligence on the location and identification of enemy elements. Aircraft is dispatched to take photographs and conduct a visual inspection of enemy area.

**STANDARD:** Located and photographed enemy positions in assigned sectors, to include: support and storage bases and command and control facilities. Visual checks were conducted when possible. The enemy was not engaged. Priority Intelligence Requests and other Information Requirements were reported to OPFOR HQ.

S1 SECTION
S2 SECTION
S3 SECTION
C-E OPS SECTION
CE OPS SECTION
S4 SECTION

TASK: Update Movement Plan/Order (63-1-8054.34-0001)

(<u>FM 100-17</u>)

ITERATION: 1 2 3 4 5 (Circle)

COMMANDER/LEADER ASSESSMENT: T P U (Circle)

**CONDITIONS:** The movement directive, preparation for overseas movement information message, readiness standing operating procedures, movement plan/order, and concept plan/operations plan are available. The commander has directed that the movement plan/order be updated and the XO has assigned staff responsibilities. The commander has provided his deployment guidance and concept of operations. The S2/S3 has staff responsibility for consolidation, publication, and distribution of the movement plan/order. Movement plan becomes movement order upon implementation. The battalion staff continuously receives messages from the installation emergency operation center, installation transportation officer, the appropriate headquarters, and subordinate units by radio, telephone, automation means, and courier. This task should not be trained in MOPP4.

**TASK STANDARDS:** The movement plan/order was updated in accordance with FM 101-5, the readiness standing operating procedures, movement directive, and commander's guidance within the time prescribed by the commander or XO.

TASK STEPS AND PERFORMANCE MEASURES	GO	NO-GO
<ul> <li>* 1. XO and S2/S3 perform a time analysis.</li> <li>a. Calculate total time remaining before deployment/redeployment commences.</li> <li>b. Identify all steps in the deployment/redeployment process.</li> <li>c. Assign time limitation for each step in the deployment/redeployment process.</li> <li>d. Disseminate time limitations to all staff sections.</li> </ul>		
<ul> <li>2. S2/S3 coordinates staffing for deployment teams.</li> <li>a. Identifies personnel, equipment, and accompanying supplies for deployment, to include configuration of equipment as offered for shipment.</li> <li>b. Coordinates deployment team requirements with staff sections.</li> <li>c. Forwards personnel and equipment requirements for deployment teams to commander and/or XO for approval or modification.</li> <li>d. Incorporates personnel and equipment requirements for deployment teams into updated movement plan/order.</li> </ul>		
<ul> <li>3. Staff sections provide input to movement plan/order update.</li> <li>a. Identify internal mission support requirements by reviewing movement directive, deployment information message, commander's guidance, and appropriate concept plan/operations plan.</li> <li>b. Identify external support requirements by reviewing readiness standing operating procedures and status reports from subordinate units.</li> <li>c. Adjust preplanned requirements.</li> </ul>		

TASK STEPS AND PERFORMANCE MEASURES	GO	NO-GO
<ul> <li>d. Verify availability of required support by coordinating with appropriate battalion elements and/or installation deployment support organizations.</li> <li>e. Update appropriate staff portions of the movement plan/order.</li> <li>f. Provide updated movement plan/order input to S2/S3.</li> </ul>		
<ul> <li>4. S2/S3 updates movement plan/order.</li> <li>a. Verifies staff input for completeness and compliance with commander's guidance.</li> <li>b. Prepares updated copy of movement plan/order with annexes.</li> <li>c. Forwards draft copy to commander or XO for approval or modification.</li> <li>d. Distributes movement plan/order update in accordance with movement plan/order distribution list.</li> </ul>		

TASK PERFORMANCE / EVALUATION SUMMARY BLOCK							
							TOTAL
TOTAL TASK STEPS EVALUATED							
TOTAL TASK STEPS "GO"							
TRAINING STATUS "GO"/"NO-GO"							

<sup>&</sup>quot;\*" indicates a leader task step.

Task Number	Task Title	References
01-3303.03-0013	Prepare Battalion Combat Orders	STP 21-II-MQS
		STP 21-I-MQS
01-7300.75-0500	Plan Convoy Operations	STP 21-II-MQS
		STP 21-I-MQS
01-9007.01-0130	Write to Persuade a Decision Maker to Choose a Course of Action	STP 21-II-MQS
		STP 21-I-MQS
01-9007.01-0250	Brief to Inform, Persuade, or Direct	STP 21-II-MQS
		STP 21-I-MQS
03-9001.10-0004	Apply the Ethical Decision-Making Process as a Commander or Staff Officer	STP 21-II-MQS
		STP 21-I-MQS
03-9001.12-0003	Communicate Effectively as a Commander or Staff Officer	STP 21-II-MQS
		STP 21-I-MQS
03-9001.13-0001	Solve Problems Using the Military Problem Solving Process	STP 21-II-MQS
		STP 21-I-MQS
03-9003.03-0001	Supervise the Management of Accident Risk in Unit Operations	STP 21-II-MQS
		STP 21-I-MQS
04-9007.01-0220	Write to Inform or Direct	STP 21-II-MQS
		STP 21-I-MQS
551-88N-0003(SL4)	Plan Unit Move	STP 21-24-SMCT
551-88N-0004(SL3)	Coordinate Unit Movement	STP 21-24-SMCT
850-001-2000(SL2)	Employ Accident Prevention Measures and Risk Mgt Process	STP 21-24-SMCT
850-001-3001(SL3)	Control Mission Safety Hazard	STP 21-24-SMCT

Task NumberTask TitleReferences850-001-4001(SL4)Integrate Risk Mgt Into PlatoonSTP 21-24-SMCT

SUPPORTING COLLECTIVE TASKS: NONE

#### **OPFOR TASKS AND STANDARDS**

TASK: Conduct Aerial Reconnaissance (34-OPFOR-1007)

**CONDITION:** OPFOR HQ requires intelligence on the location and identification of enemy elements. Aircraft is dispatched to take photographs and conduct a visual inspection of enemy area.

**STANDARD:** Located and photographed enemy positions in assigned sectors, to include: support and storage bases and command and control facilities. Visual checks were conducted when possible. The enemy was not engaged. Priority Intelligence Requests and other Information Requirements were reported to OPFOR HQ.

S1 SECTION S2 SECTION S3 SECTION S4 SECTION C-E OPS SECTION CE OPS SECTION

**TASK:** Coordinate Soldier Readiness Program Processing Support (63-1-8055.34-0001)

(<u>FM 100-17</u>)

ITERATION: 1 2 3 4 5 (Circle)

COMMANDER/LEADER ASSESSMENT: T P U (Circle)

**CONDITIONS:** Battalion commander has directed soldier readiness processing be conducted and the overseas orientation be prepared. All subordinate units are deploying as part of the battalion deployment. The movement directive, deployment message, readiness standing operating procedures, movement plan/order, maps, overlays, and other required documents are available. The staff continuously receives messages from the installation emergency operations center, installation transportation officer, installation deployment support organizations, the appropriate headquarters, and subordinate units by radio, telephone, automation means, and courier. This task should not be trained in MOPP4.

**TASK STANDARDS:** Soldier readiness processing support was coordinated in accordance with readiness standing operating procedures, commander's guidance, and AR 220-10. A soldier readiness processing schedule was distributed.

TASK STEPS AND PERFORMANCE MEASURES	GO	NO-GO
<ul> <li>* 1. S1 supervises Soldier Readiness Processing (SRP).</li> <li>a. Identifies deployability criteria by reviewing deployment message.</li> <li>b. Approves SRP schedule.</li> <li>c. Monitors SRP for compliance with readiness standing operating procedures and SRP schedule.</li> <li>d. Coordinates adjustments to the processing schedule with the appropriate subordinate unit.</li> <li>e. Briefs commander, staff, and subordinate unit commanders on SRP status.</li> </ul>		
<ol> <li>S1 Section coordinates SRP support.</li> <li>a. Identifies SRP requirements by reviewing readiness standing operating procedures, movement directive, commander's guidance, and AR 220-10.</li> <li>b. Requests staff elements and subordinate units provide SRP support.</li> <li>c. Coordinates SRP support with the appropriate headquarters.</li> <li>d. Submits SRP requests and deploying personnel rosters to installation support organizations in accordance with readiness standing operating procedures.</li> </ol>		
<ul> <li>3. S1 Section publishes SRP schedule.</li> <li>a. Verifies SRP date and time with installation emergency operations center and supporting organizations.</li> <li>b. Prepares SRP schedule for subordinate units based on coordination with installation emergency operations center and supporting organizations.</li> <li>c. Submits SRP schedule to S1 for approval or modification.</li> <li>d. Distributes SRP schedule to all appropriate staff sections and subordinate units.</li> </ul>		

TASK STEPS AND PERFORMANCE MEASURES	GO	NO-GO
<ul> <li>4. Staff sections prepare input to commander's overseas orientation.</li> <li>a. Identify mission support requirements by reviewing movement directive, deployment information message, commander's guidance, and appropriate concept plan/operations plan.</li> <li>b. Identify characteristics of theater of operations that impact on unit's mission performance, e.g. topography, climate, demographics, political stability, medical threat, traditions, and customs.</li> <li>c. Provide commander's overseas orientation input to S2/S3.</li> </ul>		
<ul> <li>5. S1 prepares the commander's overseas orientation.</li> <li>a. Verifies staff input for completeness.</li> <li>b. Prepares commander's overseas orientation briefing and supporting material.</li> <li>c. Forwards overseas orientation briefing material to commander or XO.</li> </ul>		

TASK PERFORMANCE / EVALUATION SUMMARY BLOCK						
ITERATION	1	2	3	4	5	TOTAL
TOTAL TASK STEPS EVALUATED						
TOTAL TASK STEPS "GO"						
TRAINING STATUS "GO"/"NO-GO"						

<sup>&</sup>quot;\*" indicates a leader task step.

Task Number	Task Title	References
03-9001.10-0004	Apply the Ethical Decision-Making Process as a Commander or Staff Officer	STP 21-II-MQS
		STP 21-I-MQS
03-9001.12-0003	Communicate Effectively as a Commander or Staff Officer	STP 21-II-MQS
		STP 21-I-MQS
03-9001.13-0001	Solve Problems Using the Military Problem Solving Process	STP 21-II-MQS
	-	STP 21-I-MQS
805C-PAD-4357(SL4	Manage Subordinate Soldier's Deployment Requirements	STP 21-24-SMCT

SUPPORTING COLLECTIVE TASKS: NONE

OPFOR TASKS AND STANDARDS: NONE

S3 SECTION S1 SECTION

TASK: Provide Deployment Personnel and Administrative Services Support (63-1-8056.34-0001)

(FM 100-17)

**ITERATION:** 1 2 3 4 5 (Circle)

COMMANDER/LEADER ASSESSMENT: T P U (Circle)

**CONDITIONS:** Adjustments to unit strengths and coordination for administrative support are required prior to the battalion's deployment to an overseas site. All subordinate units are deploying as part of the battalion deployment. The movement directive, deployment information message, readiness standing operating procedures, and movement plan/order are available. The S1 continuously receives messages from the installation emergency operations center, installation transportation officer, deployment support organizations, the appropriate headquarters, and subordinate units by radio, telephone, automation means, and courier. This task should not be trained in MOPP4.

**TASK STANDARDS:** Personnel and administrative service support was provided in accordance with FM 12-6, AR 614-185, AR 614-200, readiness standing operating procedures, and commander's guidance.

TASK STEPS AND PERFORMANCE MEASURES	GO	NO-GO
<ul> <li>* 1. Supervise soldier readiness processing. <ul> <li>a. Direct personnel screening in accordance with AR 220-10.</li> <li>b. Recommend to commander cross-leveling actions and disposition of personnel on temporary duty, attending school, on authorized leave status, and identified as nondeployable.</li> <li>c. Direct recall of personnel on temporary duty, attending school, and on authorized leave status in accordance with commander's guidance.</li> <li>d. Direct cross-leveling of personnel in accordance with commander's guidance.</li> <li>e. Coordinate personnel replacement and disposition of excess and nondeployable personnel with higher echelon S1.</li> <li>f. Direct disposition of excess and nondeployable personnel in accordance with higher echelon S1 instructions.</li> <li>g. Brief commander and XO on personnel readiness status.</li> </ul> </li> </ul>		
<ol> <li>Perform personnel screening.         <ul> <li>a. Identify officer and enlisted personnel attending service schools, on temporary duty, and on authorized leave status.</li> <li>b. Recall personnel on temporary duty, attending school, and on authorized leave status in accordance with S1's guidance.</li> <li>c. Report all unfilled school quotas to higher echelon S1.</li> <li>d. Identify individual deployability criteria by reviewing deployment message.</li> <li>e. Identify nondeployable personnel by reviewing personnel records, soldier readiness processing results, and commander's guidance.</li> <li>f. Prepare deployment personnel status report.</li> <li>g. Forward list of personnel who have completed soldier readiness processing to S1.</li> <li>h. Brief S1 on battalion deployment personnel status.</li> </ul> </li> </ol>		
<ol> <li>Perform cross-leveling of personnel.</li> <li>a. Identify personnel overages and shortages by grade and military occupational specialty by reviewing personnel status reports.</li> </ol>		

TASK STEPS AND PERFORMANCE MEASURES	GO	NO-GO
<ul> <li>b. Verify personnel overages and shortages by reviewing subordinate units' personnel status reports.</li> <li>c. Redistribute personnel within the battalion based on S1 and commander's guidance.</li> <li>d. Transfer non-deployable personnel as directed by higher headquarters.</li> <li>e. Recalculate personnel overages and shortages by grade and military occupational specialty.</li> <li>f. Update standard installation/division personnel system records.</li> </ul>		
<ul> <li>4. Perform personnel disposition functions.</li> <li>a. Forward copies of movement directive to school commandant(s) for personnel who will join unit in theater upon completion of school.</li> <li>b. Request disposition instructions for excess and nondeployable personnel from higher echelon S1.</li> <li>c. Reassigns excess and nondeployable personnel in accordance with higher echelon S1 instructions.</li> <li>d. Clears unavailable, nondeployable personnel in accordance with higher echelon S1 instructions.</li> </ul>		
<ul> <li>5. Perform personnel replacement functions.</li> <li>a. Submit officer requisitions in accordance with AR 614-185.</li> <li>b. Submit enlisted requisitions in accordance with AR 614-200.</li> <li>c. Assign filler personnel in accordance with AR 614-185, AR 614-200, and S1 guidance.</li> </ul>		
<ol> <li>6. Provide personnel services support.         <ul> <li>a. Identify personnel service requirements by reviewing the movement directive, movement plan/order, deployment message, and readiness standing operating procedures.</li> <li>b. Submit requests for personnel service support from higher echelon S1.</li> <li>c. Coordinate postal support with supporting Adjutant General.</li> <li>d. Coordinate for recreational equipment and services with the installation recreational services officer.</li> <li>e. Coordinate support with the local Red Cross office.</li> <li>f. Coordinate religious support with installation chaplain.</li> <li>g. Coordinate press and home town news releases with the installation Public Affairs Office.</li> <li>h. Coordinate disposition of privately owned vehicles and storage of personal property with Provost Marshall Office.</li> <li>i. Appoint subordinate unit class A agents on battalion orders.</li> <li>j. Close out unit funds in accordance with AR 230-1 and the readiness standing operating procedures.</li> <li>k. Provide personnel services input for the movement plan/order to the S2/S3.</li> </ul> </li> <li>7. Provide records management support.</li> </ol>		
<ul> <li>a. Identify personnel records to accompany unit to theater of operations in accordance with AR 340-2.</li> <li>b. Identify records to be transferred to records holding area.</li> <li>c. Direct units to prepare and maintain abbreviated records in accordance with AR 640-10.</li> <li>d. Provide records management input for the rear detachment plan to the S2/S3.</li> </ul>		

TASK PERFORMANCE / EVALUATION SUMMARY BLOCK						
ITERATION	1	2	3	4	5	TOTAL
TOTAL TASK STEPS EVALUATED						
TOTAL TASK STEPS "GO"						
TRAINING STATUS "GO"/"NO-GO"						

<sup>&</sup>quot;\*" indicates a leader task step.

Task Number	Task Title	References
01-9001.19-0002	Take Charge of a Company, Staff Section, or Equivalent Sized Organization	STP 21-II-MQS
		STP 21-I-MQS
03-0170.01-1005	Perform Wartime Strength Accounting at Unit Level	STP 21-II-MQS
		STP 21-I-MQS
03-9001.10-0004	Apply the Ethical Decision-Making Process as a Commander or Staff Officer	STP 21-II-MQS
		STP 21-I-MQS
03-9001.12-0003	Communicate Effectively as a Commander or Staff Officer	STP 21-II-MQS
		STP 21-I-MQS
03-9001.13-0001	Solve Problems Using the Military Problem Solving Process	STP 21-II-MQS
	<b>C</b>	STP 21-I-MQS
181-101-2023(SL2)	Enforce the Uniform Code of Military Justice (UCMJ)	STP 21-24-SMCT
805C-PAD-2461(SL2	Maintain Accountability of Personnel (Status Report)	STP 21-24-SMCT
805C-PAD-4357(SL4	Manage Subordinate Soldier's Deployment Requirements	STP 21-24-SMCT
805C-PAD-4595(SL4	Supervise Cross-leveling of Personnel	STP 21-24-SMCT
S1-0150.00-1001	Monitor the Suspension of Favorable Personnel Actions - FLAG	STP 21-II-MQS
		STP 21-I-MQS
S3-0150.00-1002	Process Administrative Discharges	STP 21-II-MQS
	-	STP 21-I-MQS

SUPPORTING COLLECTIVE TASKS: NONE

**OPFOR TASKS AND STANDARDS: NONE** 

S1 SECTION

TASK: Coordinate Family Assistance Support (63-1-8057.34-0001)

(FM 100-19) (FM 100-23)

**ITERATION:** 1 2 3 4 5 (Circle)

COMMANDER/LEADER ASSESSMENT: T P U (Circle)

**CONDITIONS:** Requests for family assistance are received from subordinate units and individual families. All subordinate units are deploying as part of the battalion deployment. The family assistance plan, readiness standing operating procedures, tactical standing operating procedures, and movement plan/order are available. The staff continuously receives messages from the installation transportation officer, installation support organizations, the appropriate headquarters, and subordinate units by radio, telephone, automation means, and courier. This task should not be trained in MOPP4.

**TASK STANDARDS:** Family assistance support was coordinated and the updated family assistance plan was distributed in accordance with the readiness standing operating procedures and commander's guidance.

TASK STEPS AND PERFORMANCE MEASURES	GO	NO-GO
<ul> <li>* 1. Supervise family assistance support activities . <ul> <li>a. Appoint family assistance officer(s).</li> <li>b. Approve updated family assistance plan.</li> <li>c. Monitor family assistance briefings and activities for compliance with the family assistance plan and commander's guidance.</li> <li>d. Brief commander, XO, subordinate unit commanders, and rear detachment commander on family assistance requirements and availability of support.</li> </ul> </li> </ul>		
<ul> <li>2. Coordinate family assistance support.</li> <li>a. Identify family assistance support requirements by reviewing readiness standing operating procedures, subordinate unit reports, and commander's guidance.</li> <li>b. Coordinate family assistance requirements with staff sections.</li> <li>c. Coordinate for input into the family assistance plan update with staff sections.</li> <li>d. Coordinate family assistance support with installation agencies, e.g., Army Community Service, Army Emergency Relief, Staff Judge Advocate, and Red Cross.</li> <li>e. Coordinate with army community services to conduct or participate in family support briefings in accordance with installation deployment plan.</li> <li>f. Brief the S1 on family assistance requirements and available support.</li> </ul>		
<ul> <li>3. Update family assistance plan.</li> <li>a. Verify staff input for completeness and compliance with commander's guidance.</li> <li>b. Prepare updated copy of family assistance plan.</li> <li>c. Forward draft copy to S1 for approval or modification.</li> <li>d. Distribute updated family assistance plan in accordance with readiness standing operating procedures.</li> </ul>		
Provide support to families.     a. Establish family assistance briefing site and schedules.     b. Prepare family assistance information packet detailing available support.		

TASK STEPS AND PERFORMANCE MEASURES	GO	NO-GO
<ul><li>c. Conduct family assistance briefings in accordance with briefing schedule.</li><li>d. Provide family assistance information packet to families.</li><li>e. Refer personnel requiring assistance to appropriate agencies.</li></ul>		
<ol> <li>Battalion family support group representatives perform family assistance activities.</li> </ol>		
<ul> <li>a. Communicate with all unit level representatives at least once every week during deployment.</li> </ul>		
<ul> <li>b. Conduct battalion family support group meetings with unit level representatives to address family member concerns.</li> </ul>		
c. Disseminate information through family support group channels.		

TASK PERFORMANCE / EVALUATION SUMMARY BLOCK						
ITERATION	1	2	3	4	5	TOTAL
TOTAL TASK STEPS EVALUATED						
TOTAL TASK STEPS "GO"						
TRAINING STATUS "GO"/"NO-GO"						

<sup>&</sup>quot;\*" indicates a leader task step.

Task Number	Task Title	References
03-9001.10-0004	Apply the Ethical Decision-Making Process as a Commander or Staff Officer	STP 21-II-MQS
		STP 21-I-MQS
03-9001.11-0002	Establish a Positive Command Climate	STP 21-II-MQS
		STP 21-I-MQS
03-9001.12-0003	Communicate Effectively as a Commander or Staff Officer	STP 21-II-MQS
		STP 21-I-MQS
03-9001.13-0001	Solve Problems Using the Military Problem Solving Process	STP 21-II-MQS
	· ·	STP 21-I-MQS
805C-PAD-1001(SL4	Prepare a Standing Operating Procedure (SOP)	STP 21-24-SMCT
805C-PAD-1245(SL4	Support Unit And Family Readiness Through The Army Family Team Building (AFTB) Program	STP 21-24-SMCT
805C-PAD-4357(SL4	Manage Subordinate Soldier's Deployment Requirements	STP 21-24-SMCT
S3-0320.00-0011	Describe Elements of Army Family Programs	STP 21-II-MQS STP 21-I-MQS

SUPPORTING COLLECTIVE TASKS: NONE

OPFOR TASKS AND STANDARDS: NONE

S3 SECTION

TASK: Coordinate Deployment Training Support (63-1-8058.34-0001)

(FM 100-17)

ITERATION:12345(Circle)COMMANDER/LEADER ASSESSMENT:TPU(Circle)

**CONDITIONS:** Training deficiencies exist within the battalion. Training is required before the battalion deploys to an overseas site. Training status reports are being received from subordinate units. The movement directive, readiness standing operating procedures, movement plan/order, deployment plan/operations order, and deployment message are available. The battalion staff continuously receives messages from the installation emergency operations center, installation transportation officer, the appropriate headquarters, and subordinate units by radio, telephone, automation means, and courier. This task should not be trained in MOPP4.

**TASK STANDARDS:** Coordination for deployment training support was accomplished in accordance with readiness standing operating procedures and commander's guidance.

TASK STEPS AND PERFORMANCE MEASURES	GO	NO-GO
<ul> <li>* 1. S2/S3 supervises deployment training.</li> <li>a. Identifies training requirements by reviewing readiness standing operating procedures, movement directive, deployment plan/operations order, deployment message, subordinate unit training reports, and commander's guidance.</li> <li>b. Provides guidance on training requirements and priorities.</li> <li>c. Approves training schedule.</li> <li>d. Monitors training for compliance with training schedule and commander's guidance.</li> <li>e. Coordinates adjustments to the training schedule with appropriate subordinate unit commanders and/or agencies providing training support.</li> <li>f. Verifies personnel have completed training by reviewing subordinate units training reports.</li> <li>g. Briefs commander, staff, and subordinate unit commanders on status of training.</li> </ul>		
<ol> <li>Publish deployment training schedule.         <ul> <li>Coordinate for training support with battalion staff and subordinate units.</li> <li>Submit training support requests to appropriate installation support agencies in accordance with readiness standing operating procedures and S2/S3's guidance.</li> <li>Prepare training schedule for subordinate units based on coordination with supporting organizations.</li> <li>Submit training schedule to S2/S3 for approval or modification.</li> <li>Distribute training schedule to appropriate staff sections and subordinate units.</li> </ul> </li> </ol>		

TASK PERFORMANCE / EVALUATION SUMMARY BLOCK						
					TOTAL	
TOTAL TASK STEPS EVALUATED						
TOTAL TASK STEPS "GO"						
TRAINING STATUS "GO"/"NO-GO"						

<sup>&</sup>quot;\*" indicates a leader task step.

Task Number	Task Title	References
01-8951.00-8958	Apply the Battle Focused Training  Management Process at Company Level	STP 21-II-MQS
		STP 21-I-MQS
01-8951.00-8959	Conduct Training at Company Level	STP 21-II-MQS
		STP 21-I-MQS
01-8951.00-8960	Apply the Battle Focused Training	STP 21-II-MQS
	Management Process at Battalion Level	
		STP 21-I-MQS
S1-8951.00-8956	Explain the Training Roles and Responsibilities of Leaders	STP 21-II-MQS
	·	STP 21-I-MQS

SUPPORTING COLLECTIVE TASKS: NONE

**OPFOR TASKS AND STANDARDS: NONE** 

S2 SECTION

**TASK:** Perform Deployment Intelligence Support Functions (63-1-8059.34-0001) (FM 34-2) (FM 34-1) (FM 34-130)

**ITERATION:** 1 2 3 4 5 (Circle)

COMMANDER/LEADER ASSESSMENT: T P U (Circle)

**CONDITIONS:** The battalion has received a deployment warning order and the commander has issued his guidance. All subordinate units are deploying as part of the battalion deployment. The operations security plan, physical security plan, signal operating instructions, movement directive, readiness standing operating procedures, deployment plan/operations order, deployment message, and tactical standing operating procedures are available. The battalion staff continuously receives messages from the installation emergency operations center, installation transportation officer, the appropriate headquarters, and subordinate units by radio, telephone, automation means, and courier. This task should not be trained in MOPP4.

**TASK STANDARDS:** Intelligence was disseminated to subordinate units and intelligence support functions were accomplished in accordance with higher echelon S2 instructions, readiness standing operating procedures, and commander's guidance.

TASK STEPS AND PERFORMANCE MEASURES	GO	NO-GO
<ol> <li>Implement physical security procedures.         <ul> <li>Designate the emergency operations center as a restricted area.</li> <li>Provide access roster of personnel authorized access to restricted areas.</li> <li>Provide list of authorized classified document couriers, security managers, custodians, and alternates to appropriate headquarters.</li> <li>Provide a list of area physical security actions taken to appropriate headquarters.</li> <li>Monitor physical security activities for compliance with the physical security plan, readiness standing operating procedures, and commander's guidance.</li> </ul> </li> </ol>		
<ol> <li>Implement commander's Operations Security (OPSEC) program.         <ul> <li>Conduct analysis to identify OPSEC requirements.</li> <li>Update OPSEC plan based on analysis.</li> <li>Implement OPSEC plan.</li> <li>Provide feedback on status of OPSEC program to commander and subordinate units.</li> <li>Provide OPSEC input to appropriate orders and plans.</li> <li>Coordinate for an OPSEC sweep of battalion headquarters and subordinate units with installation military intelligence detachment.</li> <li>Conduct OPSEC briefings.</li> </ul> </li> </ol>		
<ul> <li>3. Provide classified documents and map services.</li> <li>a. Identify classified documents and map requirements by reviewing requests from subordinate units, readiness standing operating procedures, deployment operations plan/operations orders, and commander's guidance.</li> <li>b. Submit request for classified maps to the S4.</li> <li>c. Submit requisitions for classified documents through appropriate channels.</li> <li>d. Distribute classified documents and maps to staff and subordinate units as appropriate.</li> <li>e. Request disposition instructions for classified documents not required from higher echelon S2.</li> </ul>		

TASK STEPS AND PERFORMANCE MEASURES	GO	NO-GO
Publish policies and procedures for transfer of classified documents in accordance with higher echelon S2 instructions.     Maintain accountability of classified documents in accordance with AR 380-5.		
<ul> <li>4. Perform personnel security functions.</li> <li>a. Identify security clearance requirements by reviewing readiness standing operating procedures, deployment operations plan/operations order, deployment message, and commander's guidance.</li> <li>b. Verify security clearance of deploying soldiers.</li> <li>c. Submit request for security clearances to higher echelon S2/S3.</li> <li>d. Provide instructions to subordinate units on the removal of unit patches, badges, and unit insignia on clothing and equipment.</li> </ul>		
<ul> <li>5. Implement signal security procedures.</li> <li>a. Provide signal security guidance to staff and subordinate units.</li> <li>b. Monitor all methods of unit communications for compliance with signal operating instructions and readiness standing operating procedures.</li> <li>c. Brief the S2/S3 on signal security activities.</li> </ul>		
<ul> <li>6. Provide intelligence briefings on theater of operations.</li> <li>a. Coordinate with commander to identify commander's information requirements.</li> <li>b. Request current intelligence and background information on the theater of operations from higher echelon S2.</li> <li>c. Conduct analysis of theater of operations by reviewing deployment operations plan/operations orders and appropriate publications.</li> <li>d. Develop intelligence briefing on theater of operations.</li> <li>e. Submit briefing to S2/S3 for approval or modification.</li> <li>f. Brief commander, staff, and subordinate units on characteristics of the theater of operations and potential impact on support operations.</li> </ul>		

TASK PERFORMANCE / EVALUATION SUMMARY BLOCK						
					TOTAL	
TOTAL TASK STEPS EVALUATED						
TOTAL TASK STEPS "GO"						
TRAINING STATUS "GO"/"NO-GO"						

<sup>&</sup>quot;\*" indicates a leader task step.

Task Number	Task Title	References
01-5700.02-0001	Enforce Platoon and Company Communications Security Measures	STP 21-II-MQS
	•	STP 21-I-MQS
01-5767.02-0001	Conduct Electronic Counter-Counter Measures	STP 21-II-MQS
		STP 21-I-MQS
03-3751.02-5801	Administer Unit Crime Prevention and Physical Security Programs	STP 21-II-MQS
		STP 21-I-MQS

Task Number	Task Title	References
159-200-2020(SL4)	Integrate threat capabilities into mission planning.	STP 21-24-SMCT
301-371-1050(SL1)	IMPLEMENT OPERATIONS SECURITY (OPSEC) MEASURES	STP 21-1-SMCT
301-371-1052(SL1)	PROTECT CLASSIFIED INFORMATION AND MATERIAL	STP 21-1-SMCT
S3-8988.01-0001	Describe Regional and Special Threats	STP 21-II-MQS STP 21-I-MQS

SUPPORTING COLLECTIVE TASKS: NONE

**OPFOR TASKS AND STANDARDS: NONE** 

S4 SECTION

TASK: Provide Deployment Logistics Support (63-1-8060.34-0001)

(FM 10-27) (FM 10-1) (FM 10-27-4) (FM 55-1) (FM 55-12) (FM 55-15) (FM 55-312) (FM 55-60) (FM 55-9)

(FM 63-2-2) (FM 63-4)

> **ITERATION:** 1 2 3 5 (Circle)

> COMMANDER/LEADER ASSESSMENT: Т U (Circle)

**CONDITIONS:** The battalion has received a deployment warning order and the commander has issued guidance. The movement directive, movement plan/order, deployment message, readiness standing operating procedures, port call messages, subordinate unit automated unit equipment lists, and operations plans/concept plans, and annexes are available. All subordinate units are deploying as part of the battalion deployment. Equipment status reports are being received from subordinate units. The staff continuously receives messages from the installation emergency operations center, installation transportation officer, the appropriate headquarters, and subordinate units by radio, telephone. automation means, and courier. This task should not be trained in MOPP4.

TASK STANDARDS: Deployment logistics support was provided to subordinate units. Coordination for cross-leveling of vehicles and equipment was accomplished in accordance with readiness standing operating procedures and commander's guidance.

TASK STEPS AND PERFORMANCE MEASURES	GO	NO-GO
<ul> <li>* 1. Supervise deployment logistics support activities.</li> <li>a. Identify logistics requirements by reviewing movement directive, deployment message, operation plans/concept plans, and subordinate unit supply, maintenance, and movement status reports.</li> <li>b. Recommend cross-leveling actions to the commander.</li> <li>c. Direct cross-leveling of supplies and equipment in accordance with commander's guidance.</li> <li>d. Direct disposition of excess supplies and equipment in accordance with higher echelon S4 instructions.</li> <li>e. Prioritize equipment requiring support maintenance in accordance with commander's guidance.</li> <li>f. Submit request to higher headquarters staff element for activation of additional unit identification codes for deploying elements.</li> <li>g. Monitor supply and maintenance activities for compliance with movement standing operating procedures, appropriate publications, and commander's guidance.</li> <li>h. Monitor movement preparation activities for compliance with readiness standing operating procedures, mobilization plans (RC), movement plans, appropriate publications, and commander's guidance.</li> <li>i. Direct units to turn in keys to unit buildings and areas to the rear detachment commander prior to main body departing.</li> <li>j. Brief commander and XO on logistics readiness status.</li> </ul>		
<ol> <li>Provide supply and services support.</li> <li>a. Identify special equipment and/or clothing requirements by reviewing movement directive, deployment message, and operation plans/concept plans.</li> </ol>		

	TASK STEPS AND PERFORMANCE MEASURES	GO	NO-GO
	Coordinate issue of special equipment and/or clothing with higher echelon S4, installation Director(ate) of Logistics (DOL), and appropriate supporting agencies.		
c.	Coordinate emergency calibration of deploying equipment.		
d.	Update supply requisitions with correct funding authorization document,		
	deployment unit identification codes, and deployment ship to address.		
	Verify all requisitions have been either canceled or updated with a		
	deployment address.		
	Coordinate disposition of excess equipment and clothing with higher		
	echelon S4 and/or installation DOL.		
	Submit requisitions for containers, materials handling equipment, blocking,		
	bracing, and packing materials to appropriate supporting agencies in		
	accordance with readiness standing operating procedures.		
	Provide disposition instructions for excess equipment and clothing to		
	subordinate units.		
	Coordinate pick-up of basic and prescribed loads with higher echelon S4 or		
	installation DOL.		
	Provide instruction for pick-up of basic and prescribed loads to subordinate		
	units.		
	Coordinate petroleum, oils, and lubricants support for movement to		
	aerial/seaport of embarkation with higher echelon S4 or installation DOL.		
	Monitor the preparation of basic and prescribed loads for compliance with		
	readiness standing operating procedures, movement plan/order, and		
	commander's guidance. Brief S4.		
"".	DHEI 54.		
3. Coor	dinate cross-leveling of vehicles, equipment, and supplies.		
a.	Identify shortages and overages by reviewing subordinate unit's vehicle,		
	equipment, and supply status reports.		
	Reallocate vehicles, equipment, and supplies within the battalion in		
	accordance with commander's guidance.		
	Submit requisitions for vehicles, equipment, and supplies to higher echelon		
	S4.		
	Request disposition instructions for excess vehicles, equipment, and		
	supplies from higher echelon S4.		
	Verify all equipment transactions have been completed and equipment is		
	properly signed for by reviewing property book and unit hand receipts.		
	Update property book.		
g.	Brief S4.		
4. Provi	de maintenance support.		
	Identify maintenance requirements by reviewing readiness standing		
	operating procedures, status reports from subordinate units, and		
	commander's guidance.		
	Provide maintenance support team support to subordinate units.		
	Coordinate for maintenance support team, status of vehicles and equipment		
	in support maintenance, disposition of nondeployable vehicles and		
	equipment, and float equipment support with supporting maintenance		
	activity		
	Provide instructions on the disposition of nondeployable vehicles and		
	equipment, and float equipment support to subordinate units.		
	Coordinate maintenance support at the aerial/seaport of embarkation		
	marshalling area with supporting installation.		
	Submit vehicles and equipment to support maintenance in accordance with S4 instructions.		
I	34 III3II UCUOII3.		l

TASK STEPS AND PERFORMANCE MEASURES	GO	NO-GO
<ul><li>g. Coordinate maintenance support for movement to aerial/seaport of embarkation with higher echelon S4 or installation DOL h. Brief S4.</li></ul>		
<ul> <li>5. Provide movement support.</li> <li>a. Identify transportation requirements by reviewing readiness standing operating procedures, movement plan/order, and subordinate unit automated unit equipment lists.</li> <li>b. Verify subordinate unit personnel and equipment transportation requirements have been submitted and are accurate by coordinating with unit movement coordinator.</li> <li>c. Provide movement and documentation assistance to subordinate unit movement officer.</li> <li>d. Request scales and materials handling equipment support from DOL as required and review deployment equipment list.</li> <li>e. Verify rail and/or commercial transportation availability and movement schedules for containers and outsize, oversize, or overweight pieces of equipment by coordinating with the unit movement coordinator.</li> <li>f. Coordinate convoy clearances and special hauling permits with the unit movement officer.</li> <li>g. Submit request(s) for required road march items to supporting supply activity.</li> <li>h. Coordinate subordinate units enroute support requirements with the unit movement coordinator until all known requirements are fulfilled.</li> <li>i. Coordinate for return transportation support for battalion personnel from the seaport of embarkation to battalion area with unit movement coordinator.</li> <li>j. Coordinate advance party and main body personnel transportation requirements to the aerial of embarkation with appropriate headquarters.</li> <li>k. Conduct movement status briefing(s) for the commander, staff, and subordinate commanders.</li> <li>l. Briefs S4.</li> </ul>		
<ul> <li>* 6. Unit movement officer coordinates seaport of embarkation marshalling area activities.</li> <li>a. Monitors staging and processing of vehicles and equipment for compliance with movement order, call forward instructions, and supporting installation officials' instructions.</li> <li>b. Resolves vehicle and equipment processing deficiencies by coordinating with supporting installation officials.</li> <li>c. Coordinates disposition of frustrated vehicles and cargo with supporting installation personnel.</li> <li>d. Verifies arrangement for supercargoes by coordinating with port commander's representatives.</li> <li>e. Briefs S4.</li> </ul>		

TASK PERFORMANCE / EVALUATION SUMMARY BLOCK							
ITERATION	1	2	3	4	5		TOTAL
TOTAL TASK STEPS EVALUATED							
TOTAL TASK STEPS "GO"							
TRAINING STATUS "GO"/"NO-GO"							

<sup>&</sup>quot;\*" indicates a leader task step.

Task Number	Task Title	References
01-4965.90-0001	Supervise Unit Maintenance Operations	STP 21-II-MQS
04 7000 75 0500	Diag Carrey Operations	STP 21-I-MQS
01-7300.75-0500	Plan Convoy Operations	STP 21-II-MQS STP 21-I-MQS
03-4976.90-0501	Prepare a Materiel Condition Status Report	STP 21-II-MQS
00 107 0.00 000 1	Tropare a Materier Condition States Report	STP 21-I-MQS
03-5101.00-0281	Direct the Preparation and Maintenance of Unit Supply Records	STP 21-II-MQS
	,	STP 21-I-MQS
03-5101.00-0282	Direct the Storage of Unit Supplies, Weapons, Equipment, and Ammunition	STP 21-II-MQS
		STP 21-I-MQS
03-5101.00-0283	Supervise the Maintenance of Unit Prescribed Load List	STP 21-II-MQS
		STP 21-I-MQS
091-CLT-3009(SL4)	Supervise Maintenance Operations	STP 21-24-SMCT
091-CLT-4029(SL2)	Supervise Preventive Maintenance Checks and Services (PMCS)	STP 21-24-SMCT
101-92Y-0001(SL4)	Supervise Supply Activities	STP 21-24-SMCT
101-92Y-0003(SL2)	Enforce Compliance with Supply Discipline Procedures	STP 21-24-SMCT
101-92Y-0004(SL2)	Enforce Property Accountability Policies	STP 21-24-SMCT
101-92Y-0005(SL2)	Enforce Compliance with Property Accountability Policies	STP 21-24-SMCT
151-357-0001(SL4)	Supervise CSS Functions During Platoon Operations	STP 21-24-SMCT
151-357-0002(SL4)	Coordinate Combat Service Support (CSS) Operations	STP 21-24-SMCT
551-88N-0003(SL4)	Plan Unit Move	STP 21-24-SMCT
551-88N-0004(SL3)	Coordinate Unit Movement	STP 21-24-SMCT

#### SUPPORTING COLLECTIVE TASKS: NONE

#### **OPFOR TASKS AND STANDARDS**

TASK: Attack (34-OPFOR-1010)

**CONDITION:** Enemy rear area support base has been located. PIR's and other intelligence requirements have been obtained by OPFOR patrols. Element has automatic and anti-armor weapons, and light mortars. Element is approximately the size of two platoons.

**STANDARD:** An attack plan was developed. An attack was initiated using a scheme of maneuver that exploited enemy flanks, gaps, and weaknesses. Covered and concealed routes were used to approach enemy areas. Employed indirect fire to support attack. Penetrated enemy defenses. Destroyed equipment and supplies, inflicted casualties, isolated the support base, and blocked reinforcements. The enemy unit was forced to displace.

**TASK:** Maintain Contact (34-OPFOR-1011)

**CONDITION:** OPFOR element is tactically engaged with enemy base defense forces. Enemy forces are withdrawing under pressure.

**STANDARD:** The enemy forces were engaged decisively. As the enemy withdrew, the unit or force advanced maintaining contact.

S4 SECTION CE OPS SECTION

**COMPANY HEADQUARTERS** 

S1 SECTION S2 SECTION S3 SECTION C-E OPS SECTION

TASK: Perform Deployment Advance Party Activities (63-1-8061.34-0001)

(FM 55-10) (FM 55-60)

(FM 55-9) (HANDBOOK REF 97-1)

**ITERATION:** 1 2 3 4 5 (Circle)

COMMANDER/LEADER ASSESSMENT: T P U (Circle)

**CONDITIONS:** The battalion has received a movement warning order for deployment. Subordinate units provide personnel and equipment for the advance party. The movement plan/order, readiness standing operating procedures, advance party plan, and tactical standing operating procedures are available. The staff continuously receives messages from the appropriate headquarters and subordinate units by radio, telephone, electronic means, and courier. Continental United States logistics and movement support is provided to the advance party by the supporting installation and military traffic management command, respectively. Theater logistics support is provided to the advance party by the combatant commander's designated support organization. This task should not be trained in MOPP4.

**TASK STANDARDS:** Advance party operations were planned and implemented in accordance with readiness standing operating procedures, movement plan/order, tactical standing operating procedures, and commander's guidance.

	TASK STEPS AND PERFORMANCE MEASURES	GO	NO-GO
a. b. c.	S3 plans advance party operations.  Identifies advance party requirements by reviewing movement order, readiness standing operating procedures, tactical standing operating procedures, and commander's guidance.  Updates advance party plan in accordance with commander's guidance.  Coordinates personnel and equipment for the advance party with staff sections and subordinate units in accordance with advance party plan.  Briefs advance party OIC on advance party requirements and operations.		
a. b. c. d.	ance party OIC supervises advance party predeployment activities.  Identifies advance party support requirements by reviewing advance party plan, movement plan/order, readiness standing operating procedures, and S2/S3 and commander's guidance.  Coordinates advance party logistics and transportation support with S4.  Coordinates for movement instructions and documentation support with headquarters and headquarters operations company unit movement officer. Identifies battalion organization, movement configuration, movement schedule, and ultimate destination by reviewing movement plan/order, subordinate unit deployment equipment lists, and concept plan/operations plan.  Identifies planned operational locations and mission support requirements by reviewing concept plan/operations plan.		

TASK STEPS AND PERFORMANCE MEASURES	GO	NO-GO
g. Briefs commander, staff, subordinate unit commanders, and advance party personnel on advance party plan.		
<ol><li>Advance party deploys through aerial port of embarkation to aerial port of debarkation.</li></ol>		
a. Prepares vehicles for air movement.		
<ul><li>b. Deploys in accordance with movement order.</li><li>c. Performs aerial port of debarkation activities for deployment.</li></ul>		
·		
<ol> <li>Advance party coordinates reception of main body.</li> <li>a. Coordinates for arrival schedule and reception of the main body with arrival airfield control group.</li> </ol>		
<ul> <li>b. Coordinates for movement of personnel to marshaling area with air terminal movement control team.</li> </ul>		
<ul> <li>c. Coordinates for ship arrival and movement of equipment with port support activity.</li> </ul>		
<ul> <li>d. Provides personnel to port commander for movement of equipment from port support activity to marshaling area.</li> </ul>		
<ul> <li>e. Provides battalion organization, movement configuration, movement schedule, and ultimate destination to theater army movement control activity (or agency)/movement control team.</li> </ul>		
f. Coordinates main body logistics and maintenance support requirements with designated supporting organization.		
<ul> <li>g. Briefs commander, staff, and subordinate unit commanders on reception and onward movement plans.</li> </ul>		
5. Advance party coordinates mission operations.		
a. Provides battalion organization, movement configuration, movement		
schedule, and ultimate destination to appropriate headquarters.		
<ul> <li>b. Coordinates for current operational and tactical situation with higher echelon support operations and S2/S3.</li> </ul>		
c. Identifies preliminary liaison requirements with supporting and supported		
activities.		
<ul> <li>d. Briefs commander, staff, and subordinate unit commanders on operational and tactical situation.</li> </ul>		

TASK PERFORMANCE / EVALUATION SUMMARY BLOCK							
ITERATION	1	2	3	4	5		TOTAL
TOTAL TASK STEPS EVALUATED							
TOTAL TASK STEPS "GO"							
TRAINING STATUS "GO"/"NO-GO"							

<sup>&</sup>quot;\*" indicates a leader task step.

Task Number	Task Title	References
01-3303.03-0013	Prepare Battalion Combat Orders	STP 21-II-MQS
		STP 21-I-MQS
01-7200.75-0100	Conduct Convoy Operations	STP 21-II-MQS
		STP 21-I-MQS
01-7300.75-0500	Plan Convoy Operations	STP 21-II-MQS
		STP 21-I-MQS

Task Number	Task Title	References
01-9001.19-0002	Take Charge of a Company, Staff Section, or Equivalent Sized Organization	STP 21-II-MQS
		STP 21-I-MQS
03-0170.01-1005	Perform Wartime Strength Accounting at Unit Level	STP 21-II-MQS
		STP 21-I-MQS
03-4966.90-0010	Supervise Preventive Maintenance Checks and Services	STP 21-II-MQS
		STP 21-I-MQS
03-9001.10-0004	Apply the Ethical Decision-Making Process as a Commander or Staff Officer	STP 21-II-MQS
		STP 21-I-MQS
03-9001.12-0003	Communicate Effectively as a Commander or Staff Officer	STP 21-II-MQS
		STP 21-I-MQS
03-9001.13-0001	Solve Problems Using the Military Problem Solving Process	STP 21-II-MQS
	•	STP 21-I-MQS
03-9003.02-0001	Manage Accident Risk in Unit Operations	STP 21-II-MQS
	3	STP 21-I-MQS
03-9003.03-0001	Supervise the Management of Accident Risk in Unit Operations	STP 21-II-MQS
		STP 21-I-MQS
04-3303.02-0037	Navigate While Mounted	STP 21-II-MQS
	3 · · · · · · · · · · · · · · · · · · ·	STP 21-I-MQS
04-9007.01-0220	Write to Inform or Direct	STP 21-II-MQS
0.000.10.0000		STP 21-I-MQS
091-CLT-3009(SL4)	Supervise Maintenance Operations	STP 21-24-SMCT
091-CLT-4029(SL2)	Supervise Preventive Maintenance Checks and Services (PMCS)	STP 21-24-SMCT
101-92Y-0001(SL4)	Supervise Supply Activities	STP 21-24-SMCT
101-92Y-0002(SL3)	Plan Tactical Re-Supply Operations	STP 21-24-SMCT
551-721-4326(SL4)	PERFORM DUTIES AS CONVOY	STP 21-24-SMCT
, ,	COMMANDER	
551-88M-0001(SL3)	Lead a Convoy Serial/March Unit	STP 21-24-SMCT
551-88M-0005(SL1)	Operate a Vehicle in a Convoy	STP 21-1-SMCT
551-88N-0002(SL2)	Prepare for Unit Movement	STP 21-24-SMCT
551-88N-0003(SL4)	Plan Unit Move	STP 21-24-SMCT
551-88N-0004(SL3)	Coordinate Unit Movement	STP 21-24-SMCT
850-001-2000(SL2)	Employ Accident Prevention Measures and Risk Mgt Process	STP 21-24-SMCT
850-001-3001(SL3)	Control Mission Safety Hazard	STP 21-24-SMCT
850-001-4001(SL4)	Integrate Risk Mgt Into Platoon	STP 21-24-SMCT

SUPPORTING COLLECTIVE TASKS: NONE

### **OPFOR TASKS AND STANDARDS**

TASK: Attack (34-OPFOR-1010)

**CONDITION:** Enemy rear area support base has been located. PIR's and other intelligence requirements have been obtained by OPFOR patrols. Element has automatic and anti-armor weapons, and light mortars. Element is approximately the size of two platoons.

**STANDARD:** An attack plan was developed. An attack was initiated using a scheme of maneuver that exploited enemy flanks, gaps, and weaknesses. Covered and concealed routes were used to approach enemy areas. Employed indirect fire to support attack. Penetrated enemy defenses. Destroyed equipment and supplies, inflicted casualties, isolated the support base, and blocked reinforcements. The enemy unit was forced to displace.

TASK: Maintain Contact (34-OPFOR-1011)

**CONDITION:** OPFOR element is tactically engaged with enemy base defense forces. Enemy forces are withdrawing under pressure.

**STANDARD:** The enemy forces were engaged decisively. As the enemy withdrew, the unit or force advanced maintaining contact.

S1 SECTION S2 SECTION S3 SECTION S4 SECTION C-E OPS SECTION CE OPS SECTION

**TASK:** Coordinate Onward Movement (63-1-8062.34-0001)

(FM 55-1) (FM 55-10) (FM 55-12) (FM 55-15) (FM 55-60) (FM 55-9)

ITERATION: 1 2 3 4 5 M (Circle)

COMMANDER/LEADER ASSESSMENT: T P U (Circle)

**CONDITIONS:** The battalion and subordinate unit main bodies have arrived at the aerial port of debarkation. The advance party OIC has briefed the commander and staff on the support available in the marshaling area. The port support activity moves the battalion's vehicles and equipment from the seaport of debarkation to the marshaling area. Administrative and logistics support is provided by an organization designated by the commander. Theater army movement control activity (or agency) or movement control team provides movement instructions to the tactical assembly area. The readiness standing operating procedures and tactical standing operating procedures are available. Theater army movement control activity (or agency)/movement control team monitors battalion's movement to the tactical assembly area. The staff continuously receives messages from the appropriate headquarters and subordinate units by radio, telephone, electronic means, and courier. Some iterations of this task should be performed in MOPP4.

**TASK STANDARDS:** The main body arrived in the tactical assembly area in accordance with theater army movement control activity (or agency)/movement control team instructions and commander's guidance.

TASK STEPS AND PERFORMANCE MEASURES	GO	NO-GO
* 1. Command section supervises in transit activities.		
<ul> <li>a. Coordinates for tactical situation and future support operation information with higher echelon staff.</li> </ul>		
<ul> <li>b. Provides staff sections guidance on in transit support requirements and onward movement priorities.</li> </ul>		
c. Establishes liaison with supporting organizations that are providing in transit support and movement instructions.		
d. Briefs commander, staff, and subordinate commanders.		
<ol> <li>S2/S3 supervises preparation and movement to tactical assembly area.</li> <li>Consolidates staff input for in transit support and movement instructions.</li> <li>Issues movement order/fragmentary order, maps, and signal operating</li> </ol>		
<ul><li>instructions in accordance with commander's guidance.</li><li>c. Monitors subordinate unit preparation for convoy operations for compliance with movement/fragmentary order.</li></ul>		
<ul> <li>d. Monitors movement of unit.</li> <li>e. Forwards check point times and closing reports to theater army movement control activity (or agency)/movement control team</li> <li>f. Reports arrival at tactical assembly area to higher echelon S2/S3.</li> </ul>		

TASK STEPS AND PERFORMANCE MEASURES	GO	NO-GO
<ul> <li>a. Coordinates administrative and personnel services support with designated support unit.</li> <li>b. Coordinates medical support with designated medical support unit.</li> <li>c. Briefs commander, staff, and subordinate unit commanders on in transit support.</li> </ul>		
<ul> <li>4. S4 coordinates marshaling area logistics support.</li> <li>a. Coordinates field feeding and logistics support with designated support unit.</li> <li>b. Provides instructions to subordinate units on inventory, inspection, and property transfer and accountability procedures.</li> <li>c. Identifies maintenance and repair parts requirements by monitoring subordinate unit maintenance status reports.</li> <li>d. Coordinates maintenance and repair parts support with designated support unit.</li> <li>e. Provides instructions to subordinate units on drawing weapons, fuel, ammunition, and supplies required for movement to tactical assembly area.</li> <li>f. Briefs commander, staff, and subordinate unit commanders on in transit support.</li> </ul>		
<ul> <li>* 5. Unit movement officer coordinates movement to tactical assembly area.</li> <li>a. Coordinates for detailed movement instructions with theater army movement control activity (or agency)/movement control team.</li> <li>b. Provides movement instructions to \$2/\$\$S3.</li> <li>c. Monitors supporting unit's automated unit equipment list updates for compliance with FM 55-65, movement order, and readiness standing operating procedures.</li> <li>d. Monitors vehicle preparation and rail loading operations for compliance with movement instructions, appropriate publications, and commander's guidance.</li> <li>e. Monitors preparation of movement documentation for compliance with appropriate publications and theater army movement control activity (or agency)/movement control team instructions.</li> <li>f. Briefs commander, staff, and subordinate unit commanders/unit movement officers on movement.</li> </ul>		

TASK PERFORMANCE / EVALUATION SUMMARY BLOCK							
ITERATION	1	2	3	4	5	М	TOTAL
TOTAL TASK STEPS EVALUATED							
TOTAL TASK STEPS "GO"							
TRAINING STATUS "GO"/"NO-GO"							

<sup>&</sup>quot;\*" indicates a leader task step.

Task Number	Task Title	References
01-3303.03-0013	Prepare Battalion Combat Orders	STP 21-II-MQS
		STP 21-I-MQS
01-4965.90-0001	Supervise Unit Maintenance Operations	STP 21-II-MQS
		STP 21-I-MQS
01-7200.75-0100	Conduct Convoy Operations	STP 21-II-MQS
		STP 21-I-MQS
01-7300.75-0500	Plan Convoy Operations	STP 21-II-MQS

Task Number	Task Title	References
		STP 21-I-MQS
01-9001.19-0002	Take Charge of a Company, Staff Section, or Equivalent Sized Organization	STP 21-II-MQS
	Equivalent olded organization	STP 21-I-MQS
01-9007.01-0130	Write to Persuade a Decision Maker to	STP 21-II-MQS
01-9007.01-0130	Choose a Course of Action	
		STP 21-I-MQS
01-9007.01-0250	Brief to Inform, Persuade, or Direct	STP 21-II-MQS
		STP 21-I-MQS
03-4966.90-0010	Supervise Preventive Maintenance Checks and Services	STP 21-II-MQS
		STP 21-I-MQS
03-9001.10-0004	Apply the Ethical Decision-Making Process as a Commander or Staff Officer	STP 21-II-MQS
		STP 21-I-MQS
03-9001.12-0003	Communicate Effectively as a Commander or Staff Officer	STP 21-II-MQS
		STP 21-I-MQS
03-9003.02-0001	Manage Accident Risk in Unit Operations	STP 21-II-MQS
		STP 21-I-MQS
03-9003.03-0001	Supervise the Management of Accident Risk in Unit Operations	STP 21-II-MQS
	•	STP 21-I-MQS
04-3303.02-0037	Navigate While Mounted	STP 21-II-MQS
	3	STP 21-I-MQS
04-9007.01-0220	Write to Inform or Direct	STP 21-II-MQS
		STP 21-I-MQS
091-CLT-3009(SL4)	Supervise Maintenance Operations	STP 21-24-SMCT
091-CLT-4029(SL2)	Supervise Preventive Maintenance Checks	STP 21-24-SMCT
,	and Services (PMCS)	
101-92Y-0001(SL4)	Supervise Supply Activities	STP 21-24-SMCT
151-357-0002(SL4)	Coordinate Combat Service Support (CSS)	STP 21-24-SMCT
(-1.)	Operations	
159-200-2020(SL4)	Integrate threat capabilities into mission	STP 21-24-SMCT
	planning.	075 04 04 04 07
551-721-4326(SL4)	PERFORM DUTIES AS CONVOY COMMANDER	STP 21-24-SMCT
551-88M-0001(SL3)	Lead a Convoy Serial/March Unit	STP 21-24-SMCT
551-88M-0005(SL1)	Operate a Vehicle in a Convoy	STP 21-1-SMCT
551-88N-0002(SL2)	Prepare for Unit Movement	STP 21-24-SMCT
551-88N-0003(SL4)	Plan Unit Move	STP 21-24-SMCT
551-88N-0004(SL3)	Coordinate Unit Movement	STP 21-24-SMCT
850-001-2000(SL2)	Employ Accident Prevention Measures and	STP 21-24-SMCT
	Risk Mgt Process	
850-001-3001(SL3)	Control Mission Safety Hazard	STP 21-24-SMCT
850-001-4001(SL4)	Integrate Risk Mgt Into Platoon	STP 21-24-SMCT
	G .:	

SUPPORTING COLLECTIVE TASKS: NONE

### **OPFOR TASKS AND STANDARDS**

TASK: Conduct Aerial Reconnaissance (34-OPFOR-1007)

**CONDITION:** OPFOR HQ requires intelligence on the location and identification of enemy elements. Aircraft is dispatched to take photographs and conduct a visual inspection of enemy area.

**STANDARD:** Located and photographed enemy positions in assigned sectors, to include: support and storage bases and command and control facilities. Visual checks were conducted when possible. The enemy was not engaged. Priority Intelligence Requests and other Information Requirements were reported to OPFOR HQ.

S1 SECTION S2 SECTION S3 SECTION S4 SECTION

**TASK:** Coordinate Rear Detachment Support (63-1-8063.34-0001)

(FM 100-17) (FM 100-19)

ITERATION:12345(Circle)COMMANDER/LEADER ASSESSMENT:TPU(Circle)

**CONDITIONS:** Rear detachment support is required. All subordinate units are deploying/redeploying as part of the battalion deployment/redeployment. The rear detachment plan, readiness standing operating procedures, and deployment/redeployment movement plan/order are available. The battalion staff continuously receives messages from the installation or theater support organizations, the appropriate headquarters, and subordinate units by radio, telephone, electronic means, and courier. This task should not be trained in MOPP4.

**TASK STANDARDS:** Rear detachment support was coordinated. The updated rear detachment plan was distributed in accordance with the readiness standing operating procedures and commander's quidance.

TASK STEPS AND PERFORMANCE MEASURES	GO	NO-GO
<ol> <li>S1coordinates rear detachment personnel and administrative services support.         <ul> <li>Identifies personnel and administrative services support requirements by reviewing the deployment/redeployment movement plan/order, readiness standing operating procedures, and commander's guidance.</li> <li>Coordinates rear detachment staffing requirements with staff sections and subordinate unit commanders.</li> <li>Forwards recommendations for rear detachment staffing to commander for approval.</li> <li>Coordinates personnel and administrative services support with higher echelon S1or installation/theater support organizations.</li> <li>Provides personnel and administrative services support input for the rear detachment plan update to the S2/S3.</li> <li>Coordinates family support group assistance with higher echelon S1.</li> <li>Briefs the commander, XO, and rear detachment commander on personnel and administrative services support.</li> </ul> </li> </ol>		
<ol> <li>S4 coordinates for rear detachment logistics support.         <ul> <li>a. Identifies logistics support requirements by reviewing the deployment/redeployment movement plan/order, readiness standing operating procedures, rear detachment plan, and commander's guidance.</li> <li>b. Coordinates logistics support with higher echelon S4 or installation/theater support organizations.</li> <li>c. Provides copies of property book, document register, and related documentation to the rear detachment commander.</li> <li>d. Provides logistics support input for the rear detachment plan update to the S2/S3.</li> <li>e. Briefs the commander, XO, and rear detachment commander on rear detachment logistics support.</li> </ul> </li> </ol>		

TASK STEPS AND PERFORMANCE MEASURES	GO	NO-GO
<ul> <li>a. Verifies staff input for completeness and compliance with commander's guidance.</li> <li>b. Prepares updated copy of rear detachment plan.</li> <li>c. Forwards draft copy to commander or XO for approval or modification.</li> <li>d. Distributes rear detachment plan update in accordance with readiness standing operating procedures.</li> </ul>		
<ul> <li>4. S2/S3 provides rear detachment support.</li> <li>a. Requests new classified document access roster and safe access listing for the rear detachment from higher headquarters staff elements.</li> <li>b. Coordinates changing of combinations for safes and arms room for the rear detachment with higher headquarters staff element.</li> <li>c. Assists rear detachment to ensure all classified material not deployed with unit is properly stored, transferred, or destroyed.</li> </ul>		

TASK PERFORMANCE / EVALUATION SUMMARY BLOCK						
ITERATION	1	2	3	4	5	TOTAL
TOTAL TASK STEPS EVALUATED						
TOTAL TASK STEPS "GO"						
TRAINING STATUS "GO"/"NO-GO"						

<sup>&</sup>quot;\*" indicates a leader task step.

Task Number	Task Title	References
01-4965.90-0001	Supervise Unit Maintenance Operations	STP 21-II-MQS
		STP 21-I-MQS
03-9001.10-0004	Apply the Ethical Decision-Making Process as a Commander or Staff Officer	STP 21-II-MQS
		STP 21-I-MQS
03-9001.12-0003	Communicate Effectively as a Commander or Staff Officer	STP 21-II-MQS
		STP 21-I-MQS
03-9001.13-0001	Solve Problems Using the Military Problem Solving Process	STP 21-II-MQS
	•	STP 21-I-MQS
03-9003.02-0001	Manage Accident Risk in Unit Operations	STP 21-II-MQS
		STP 21-I-MQS
03-9003.03-0001	Supervise the Management of Accident Risk in Unit Operations	STP 21-II-MQS
	•	STP 21-I-MQS
091-CLT-3009(SL4)	Supervise Maintenance Operations	STP 21-24-SMCT
151-357-0002(SL4)	Coordinate Combat Service Support (CSS) Operations	STP 21-24-SMCT
301-371-1052(SL1)	PROTECT CLASSIFIED INFORMATION AND MATERIAL	STP 21-1-SMCT
805C-PAD-1001(SL4	Prepare a Standing Operating Procedure (SOP)	STP 21-24-SMCT
805C-PAD-1245(SL4	Support Unit And Family Readiness Through The Army Family Team Building (AFTB) Program	STP 21-24-SMCT

Task Number	Task Title	References
805C-PAD-2461(SL2	Maintain Accountability of Personnel (Status	STP 21-24-SMCT
	Report)	
850-001-2000(SL2)	Employ Accident Prevention Measures and	STP 21-24-SMCT
	Risk Mgt Process	
850-001-3001(SL3)	Control Mission Safety Hazard	STP 21-24-SMCT

SUPPORTING COLLECTIVE TASKS: NONE

**ELEMENTS**: S4 SECTION

S1 SECTION

**COMPANY HEADQUARTERS** 

TASK: Perform Home Station Rear Detachment Activities (63-1-8064.34-0001)

(FM 100-17)

ITERATION: 1 2 3 4 5 (Circle)

COMMANDER/LEADER ASSESSMENT: T P U (Circle)

**CONDITIONS:** The battalion and subordinate units' main bodies are preparing to depart home station. Initial coordination for personnel and administrative services and logistics support was accomplished by the staff. Subordinate units have delivered records and files designated by the S1 to the rear detachment. Dependents have been briefed on the availability of support from the installation and rear detachment. The readiness standing operating procedures, movement plan/order, family assistance plan, and rear detachment plan are available. The rear detachment receives home station reception requirements from S2/S3. The rear detachment continuously receives messages from the installation and higher echelon headquarters by telephone and electronic means. This task should not be trained in MOPP4.

**TASK STANDARDS:** Rear detachment activities were performed in accordance with the rear detachment plan and commander's guidance.

* 1. Supervise rear detachment activities.	
a. Identify rear detachment requirements, policies, and procedures by	
reviewing the rear detachment plan, family assistance plan, and	
commander's guidance.	
b. Conduct inventory and sign for all installation property and equipment	
transferred into rear detachment from deploying units.	
c. Publish a chain-of-command based on commander's guidance.	
d. Develop rear detachment program to provide service to soldiers and family	
remaining in rear.	
e. Brief rear detachment personnel on rear detachment plan and command	
policies.	
f. Verify availability of personnel and administrative services and logistics	
support by coordinating with the installation adjutant general and	
director(ate) of logistics.	
g. Brief rear detachment personnel on available personnel, administrative services, and logistics support.	
h. Monitor family support group activities for compliance with family assistance	
plan.	
i. Monitor rear detachment activities for compliance with rear detachment	
plan.	
· ·	
Provide administrative and logistics support.	
a. Coordinate soldier readiness processing of late arrivals and/or replacement	
personnel with the installation adjutant general.	
b. Provide administrative and logistics support to late arrivals and/or	
replacement personnel in accordance with rear detachment plan.	
c. Redirect mail in accordance with rear detachment plan.	
<ul> <li>d. Maintain records and files in accordance with rear detachment plan and appropriate publications.</li> </ul>	

	TASK STEPS AND PERFORMANCE MEASURES	GO	NO-GO
e.	Provide assistance to families in accordance with the family assistance		
	plan.		
	Publish family support chain-of-command roster for family members.		
g.	Coordinate reassignment of rear detachment personnel with the installation adjutant general.		
h.	Coordinate inspection and disposition of real property with supporting installation agencies.		
i.	Conduct physical security inspections of facilities and storage areas.		
j.	Report damage to facilities and storage areas to provost marshal's office		
	and installation engineers.		
* 3. Coo	rdinate reception at home station.		
a.	Identify reception requirements by reviewing the readiness standing		
	operating procedures and S2/S3 instructions.		
b.	Verify availability of transportation and in transit support by coordinating		
	with the installation transportation officer.		
c.	Identify planned welcoming ceremonies by coordinating with installation		
	support activities and public affairs office.		
d.	Coordinate for transportation of dependents to the aerial port of debarkation		
	with installation transportation officer.		
	Notify dependents of transportation and reception plans.		
f.	Provide S2/S3 information on transportation, in transit support, and		
	welcoming ceremonies.		

TASK PERFORMANCE / EVALUATION SUMMARY BLOCK						
					TOTAL	
TOTAL TASK STEPS EVALUATED						
TOTAL TASK STEPS "GO"						
TRAINING STATUS "GO"/"NO-GO"						

<sup>&</sup>quot;\*" indicates a leader task step.

Task Number	Task Title	References
01-4965.90-0001	Supervise Unit Maintenance Operations	STP 21-II-MQS
		STP 21-I-MQS
01-9001.19-0002	Take Charge of a Company, Staff Section, or Equivalent Sized Organization	STP 21-II-MQS
		STP 21-I-MQS
03-9001.10-0004	Apply the Ethical Decision-Making Process as a Commander or Staff Officer	STP 21-II-MQS
		STP 21-I-MQS
03-9001.12-0003	Communicate Effectively as a Commander or Staff Officer	STP 21-II-MQS
		STP 21-I-MQS
03-9001.13-0001	Solve Problems Using the Military Problem Solving Process	STP 21-II-MQS
	•	STP 21-I-MQS
091-CLT-3009(SL4)	Supervise Maintenance Operations	STP 21-24-SMCT
101-92Y-0001(SL4)	Supervise Supply Activities	STP 21-24-SMCT
101-92Y-0004(SL2)	Enforce Property Accountability Policies	STP 21-24-SMCT

Task Number	Task Title	References
805C-PAD-1001(SL4	Prepare a Standing Operating Procedure (SOP)	STP 21-24-SMCT
805C-PAD-1245(SL4	Support Unit And Family Readiness Through The Army Family Team Building (AFTB) Program	STP 21-24-SMCT
805C-PAD-2461(SL2	Maintain Accountability of Personnel (Status Report)	STP 21-24-SMCT
805C-PAD-4595(SL4	Supervise Cross-leveling of Personnel	STP 21-24-SMCT
S3-0320.00-0011	Describe Elements of Army Family Programs	STP 21-II-MQS STP 21-I-MQS

SUPPORTING COLLECTIVE TASKS: NONE

S1 SECTION S4 SECTION

**TASK:** Coordinate Reconstitution for Redeployment (63-1-8065.34-0001)

(FM 100-9)

ITERATION: 1 2 3 4 5 (Circle)

COMMANDER/LEADER ASSESSMENT: T P U (Circle)

**CONDITIONS:** The battalion has received a redeployment warning order and the commander has issued redeployment guidance. The battalion and subordinate units are located in the designated assembly area. All personnel are present or accounted for; weapons and sensitive equipment have been secured; and inventories of vehicles, equipment, and supplies have been conducted. Personnel and equipment status reports are being received from subordinate units. The staff continuously receives messages from the appropriate headquarters and subordinate units by radio, telephone, electronic means, and courier. The readiness standing operating procedures and redeployment warning order are available.

NOTE: The tactical assembly area and redeployment assembly area may be combined, depending on the size of the theater and the commander's guidance. The redeployment sequence is based on theater constraints and Commander-in-Chief's guidance. Intermediate steps and actions may be required to supplement tactical assembly area and redeployment assembly area movement, to include further defining redeployment assembly area activities by establishing a final staging area. This task should not be trained in MOPP4.

**TASK STANDARDS:** Reconstitution for redeployment is coordinated in accordance with readiness standing operating procedures, FM 100-9, and commander's guidance.

TASK STEPS AND PERFORMANCE MEASURES	GO	NO-GO
S1coordinates cross-leveling of personnel.		
a. Identifies personnel shortages and overages by grade and military		
occupational specialty by reviewing subordinate unit's status reports.		
b. Reassigns personnel within the battalion in accordance with commander's		
guidance.		
c. Recalculates personnel shortages and overages by grade and military		
occupational specialty.		
d. Submits personnel requisitions to higher echelon S1.		
e. Requests disposition instructions for excess personnel from higher echelon		
S1.		
f. Assigns filler personnel in accordance with S1 guidance.		
g. Reassigns excess personnel in accordance with higher echelon S1		
instructions.		
h. Updates standard installation/division personnel system records.		
i. Briefs commander and XO on personnel status.		
2. S4 coordinates cross-leveling of vehicles, equipment, and supplies.		
a. Identifies shortages and overages by reviewing subordinate unit's vehicle,		
equipment, and supply status reports.		
b. Reallocates vehicles, equipment, and supplies within the battalion in		
accordance with commander's guidance.		
c. Recalculates shortages and overages.		
d. Submits requisitions for vehicles, equipment, and supplies to higher echelon		
S4 Section.		

TASK STEPS AND PERFORMANCE MEASURES	GO	NO-GO
<ul> <li>e. Requests disposition instructions for excess vehicles, equipment, and supplies from higher echelon S4 Section.</li> <li>f. Issues vehicles, equipment, and supplies in accordance with commander's and S4's guidance.</li> </ul>		
<ul> <li>g. Provides subordinate units disposition instructions for excess vehicles, equipment, and supplies.</li> <li>h. Updates property book.</li> <li>i. Briefs commander and XO on status of vehicles, equipment, and supplies.</li> </ul>		

TASK PERFORMANCE / EVALUATION SUMMARY BLOCK							
						TOTAL	
TOTAL TASK STEPS EVALUATED							
TOTAL TASK STEPS "GO"							
TRAINING STATUS "GO"/"NO-GO"							

<sup>&</sup>quot;\*" indicates a leader task step.

Task Number	Task Title	References
101-92Y-0006(SL2)	Inspect equipment for accountability, cleanliness, and serviceability	STP 21-24-SMCT
805C-PAD-2461(SL2	Maintain Accountability of Personnel (Status Report)	STP 21-24-SMCT
805C-PAD-4357(SL4	Manage Subordinate Soldier's Deployment Requirements	STP 21-24-SMCT
805C-PAD-4595(SL4	Supervise Cross-leveling of Personnel	STP 21-24-SMCT

SUPPORTING COLLECTIVE TASKS: NONE

**ELEMENTS: S1 SECTION** 

S2 SECTION

COMMAND SECTION

S3 SECTION S4 SECTION C-E OPS SECTION CE OPS SECTION

**TASK:** Prepare Redeployment Movement Plan/Order (63-1-8066.34-0001)

(<u>FM 100-17</u>) (HANDBOOK REF 97-1)

ITERATION: 1 2 3 4 5 (Circle)

COMMANDER/LEADER ASSESSMENT: T P U (Circle)

**CONDITIONS:** The commander has provided his redeployment guidance and directed the redeployment movement plan/order be prepared. The XO has assigned staff responsibilities. The S2/S3 has staff responsibility for consolidation, publication, and distribution of the redeployment movement plan/order. Movement plan becomes movement order upon implementation. The battalion and subordinate units are located in the tactical assembly area. Unit movement officers have been designated and briefed by the S4. The rear detachment commander provides information on reception arrangements. The readiness standing operating procedures, tactical standing operating procedures, and higher echelon redeployment movement order are available. The staff continuously receives messages from headquarters and subordinate units by radio, telephone, electronic means, and courier. This task should not be trained in MOPP4.

**TASK STANDARDS:** Redeployment movement plan/order was prepared and distributed in accordance with FM 101-5, the readiness standing operating procedures, and commander's guidance within the time prescribed by the commander or XO.

TASK STEPS AND PERFORMANCE MEASURES	GO	NO-GO
<ol> <li>Provide input to the redeployment movement plan/order.         <ul> <li>Identify redeployment requirements by reviewing redeployment movement order, Readiness Standing Operating Procedures (RSOP), and commander's guidance.</li> <li>Identify external support requirements by reviewing redeployment movement order, RSOP, and status reports from subordinate units.</li> <li>Identify internal support requirements by reviewing redeployment movement order, RSOP, and commander's guidance.</li> <li>Verify availability of required support by coordinating with appropriate battalion elements and/or redeployment support organizations.</li> <li>Forward redeployment movement plan/order input information to S2/S3 section.</li> </ul> </li> </ol>		
<ol> <li>S2/S3 coordinates staffing for redeployment teams.         <ul> <li>a. Identifies personnel and equipment requirements for redeployment teams by reviewing RSOP, movement plan/order, and commander's guidance.</li> <li>b. Coordinates redeployment teams requirements with staff sections.</li> <li>c. Forwards personnel and equipment requirements for redeployment teams to commander and/or XO for approval or modification.</li> <li>d. Incorporates personnel and equipment requirements for redeployment teams into movement plan/order.</li> </ul> </li> </ol>		
<ol> <li>S2 coordinates tactical assembly area and redeployment assembly area physical security requirements.</li> </ol>		

TASK STEPS AND PERFORMANCE MEASURES	GO	NO-GO
<ul> <li>a. Identifies tactical assembly area and redeployment assembly area physical security requirements by reviewing tactical standing operating procedures, higher echelon redeployment movement order, and commander's guidance.</li> <li>b. Coordinates physical security support with higher echelon S2/S3 or supporting logistics support organization.</li> <li>c. Coordinates physical security requirements with subordinate units.</li> <li>d. Incorporates tactical assembly area and redeployment assembly area physical security instructions into movement plan/order.</li> </ul>		
<ul> <li>4. S3 coordinates reception at home station.</li> <li>a. Identifies reception requirements by reviewing RSOP, movement plan/order, and commander's guidance.</li> <li>b. Forwards reception requirements and projected personnel movement schedules to home station rear detachment commander.</li> <li>c. Incorporates planned reception arrangements into the movement plan/order.</li> </ul>		
<ul> <li>5. S2/S3 prepares movement plan/order.</li> <li>a. Verifies staff input for completeness and compliance with commander's guidance.</li> <li>b. Prepares updated copy of movement plan/order.</li> <li>c. Forwards draft copy to commander or XO for approval or modification.</li> <li>d. Distributes movement plan/order update in accordance with movement plan/order distribution list.</li> </ul>		

TASK PERFORMANCE / EVALUATION SUMMARY BLOCK						
ITERATION	1	2	3	4	5	TOTAL
TOTAL TASK STEPS EVALUATED						
TOTAL TASK STEPS "GO"						
TRAINING STATUS "GO"/"NO-GO"						

<sup>&</sup>quot;\*" indicates a leader task step.

Task Number	Task Title	References
071-326-5503(SL2)	Issue a Warning Order	STP 21-24-SMCT
071-410-0012(SL3)	Conduct Occupation of an Assembly Area	STP 21-24-SMCT
301-371-1050(SL1)	IMPLEMENT OPERATIONS SECURITY	STP 21-1-SMCT
	(OPSEC) MEASURES	
551-88N-0002(SL2)	Prepare for Unit Movement	STP 21-24-SMCT
551-88N-0003(SL4)	Plan Unit Move	STP 21-24-SMCT
850-001-2000(SL2)	Employ Accident Prevention Measures and	STP 21-24-SMCT
	Risk Mgt Process	
850-001-3001(SL3)	Control Mission Safety Hazard	STP 21-24-SMCT
850-001-4001(SL4)	Integrate Risk Mgt Into Platoon	STP 21-24-SMCT

# SUPPORTING COLLECTIVE TASKS: NONE

S1 SECTION S2 SECTION S3 SECTION S4 SECTION C-E OPS SECTION

C-E OPS SECTION CE OPS SECTION

TASK: Provide Redeployment Support (63-1-8067.34-0001)

(<u>FM 100-17</u>)

ITERATION: 1 2 3 4 5 (Circle)

COMMANDER/LEADER ASSESSMENT: T P U (Circle)

**CONDITIONS:** The battalion has received a redeployment movement order. The battalion and subordinate units are located in the tactical assembly area and unit movement officers have been designated and briefed by the S4. The battalion commander has issued redeployment guidance. The battalion and higher echelon redeployment movement orders, readiness standing operating procedures, and tactical standing operating procedures are available. The staff continuously receives messages from headquarters and subordinate units by radio, telephone, electronic means, and courier.

This task should not be trained in MOPP4.

**TASK STANDARDS:** Redeployment support provided to subordinate units and coordination for movement of personnel, vehicles, and equipment to the aerial/seaport of embarkation was accomplished in accordance with higher echelon redeployment movement order, tactical standing operating procedures, and commander's guidance.

TASK STEPS AND PERFORMANCE MEASURES	GO	NO-GO
<ol> <li>S1 provides personnel and administrative services support.         <ul> <li>a. Identifies personnel and administrative requirements by reviewing higher echelon redeployment movement order and commander's guidance.</li> <li>b. Establishes redeployment personnel processing procedures in accordance with higher echelon guidance.</li> <li>c. Coordinates reassignment of personnel redeploying as individuals with higher echelon S1.</li> <li>d. Provides personnel service support.</li> <li>e. Provides administrative support.</li> <li>f. Verifies personnel and finance records have been updated by reviewing subordinate unit records.</li> <li>g. Verifies line-of-duty investigations have been completed prior to redeployment.</li> <li>h. Processes personnel actions, to include evaluation reports, decorations, and awards.</li> </ul> </li> <li>Note: In this task, the theater rear detachment is not a theater-level asset.         <ul> <li>i. Coordinates (theater) rear detachment personnel and administrative services support with higher echelon S1.</li> </ul> </li> </ol>		
S2/S3 coordinates training requirements.		

TASK STEPS AND PERFORMANCE MEASURES	GO	NO-GO
<ul> <li>a. Identifies training requirements, e.g. weighing and marking, customs inspections, cleaning of vehicles and equipment, and documentation requirements, by reviewing appropriate headquarters redeployment movement order, subordinate unit requests for training support, and commander's guidance.</li> <li>b. Coordinates redeployment training support with higher echelon S2/S3.</li> <li>c. Notifies subordinate units of scheduled training events.</li> <li>d. Monitors scheduled training events for compliance with appropriate publications and commander's guidance.</li> <li>e. Updates training records.</li> </ul>		
<ul> <li>3. S4 coordinates supply and services support.</li> <li>a. Identifies supply and services support requirements.</li> <li>b. Identifies quantities of supplies on-hand by reviewing subordinate unit supply status reports.</li> <li>c. Identifies supplies due-in by reviewing document registers.</li> <li>d. Identifies excess supplies due-in by comparing supply requirements with quantities on-hand and due-in.</li> <li>e. Cancels requisitions for quantities determined to be excess.</li> <li>f. Identifies required supplies arriving after unit is packed for redeployment by coordinating with direct support supply organization.</li> <li>g. Designates date/time when internal supply and service support terminates.</li> <li>h. Verifies all requisitions have been either canceled or updated with a redeployment address ten days prior to redeployment.</li> <li>i. Submits request to redirect supplies due-in after unit is packed to higher echelon S4 or supporting supply activity.</li> <li>j. Coordinates field feeding and services support with designated support unit.</li> <li>k. Provides copies of the unit hand receipts and related documentation to OIC of the (theater) rear detachment.</li> <li>l. Coordinates supply and service support for main body and (theater) rear detachment during movement with higher echelon S4.</li> </ul>		
<ul> <li>4. S4 coordinates maintenance support.</li> <li>a. Identifies maintenance support requirements by reviewing higher echelon redeployment movement order and commander's guidance.</li> <li>b. Identifies vehicles in organizational and support maintenance by reviewing subordinate unit and battalion maintenance status reports.</li> <li>c. Identifies vehicles available for redeployment by coordinating with battalion and direct support maintenance organizations.</li> <li>d. Requests disposition instructions for vehicles and equipment not available for redeployment from higher echelon S4.</li> <li>e. Tasks battalion maintenance section to provide maintenance support teams in assembly areas, staging areas, and during road movement.</li> <li>f. Designates date/time when organizational maintenance support terminates.</li> <li>g. Coordinates maintenance and recovery support beyond unit's capability with higher echelon S4 or supporting logistics support organization.</li> <li>h. Coordinates vehicle cleaning and support with higher echelon S4 or supporting logistics support organization.</li> <li>* 5. Unit movement officers coordinate redeployment movement.</li> <li>a. Identify redeployment movement requirements by reviewing higher echelon</li> </ul>		
redeployment movement requirements by reviewing higher echelon redeployment movement order and commander's guidance.  b. Verify unit movement data, movement schedules, routes, and location of redeployment assembly area and staging area by coordinating with theater army movement control activity (or agency)/movement control team.		

TASK STEPS AND PERFORMANCE MEASURES	GO	NO-GO
<ul> <li>Develop milestones for planning, packing, loading, and movement operations in accordance with higher echelon redeployment movement order and commander's guidance.</li> </ul>		
d. Coordinates customs and US Department of Agriculture (USDA) inspection support with higher echelon S4.		
<ul> <li>Monitors supporting units automated unit equipment list updates for compliance with redeployment movement order and readiness standing operating procedures.</li> </ul>		
f. Monitors subordinate units' preparation of movement, customs, and USDA forms for compliance with redeployment movement order, readiness standing operating procedures, and appropriate publications.		
g. Monitors supporting units vehicle and equipment preparation and cleaning for compliance with USDA guidance, readiness standing operating procedures, appropriate publications, and commander's guidance.		
h. Monitors subordinate units' customs and USDA inspection results for compliance with appropriate publications.		
<ul> <li>Monitors subordinate units' movement readiness status for compliance with redeployment movement order and commander's guidance.</li> </ul>		
<ul> <li>j. Inspects subordinate units' movement plans/orders for compliance with redeployment movement order and commander's guidance.</li> </ul>		
k. Briefs commander and/or staff on movement readiness status.		

TASK PERFORMANCE / EVALUATION SUMMARY BLOCK						
ITERATION	1	2	3	4	5	TOTAL
TOTAL TASK STEPS EVALUATED						
TOTAL TASK STEPS "GO"						
TRAINING STATUS "GO"/"NO-GO"						

<sup>&</sup>quot;\*" indicates a leader task step.

Task Number	Task Title	References
091-CLT-3009(SL4)	Supervise Maintenance Operations	STP 21-24-SMCT
091-CLT-4029(SL2)	Supervise Preventive Maintenance Checks and Services (PMCS)	STP 21-24-SMCT
101-92Y-0001(SL4)	Supervise Supply Activities	STP 21-24-SMCT
101-92Y-0003(SL2)	Enforce Compliance with Supply Discipline Procedures	STP 21-24-SMCT
101-92Y-0004(SL2)	Enforce Property Accountability Policies	STP 21-24-SMCT
101-92Y-0005(SL2)	Enforce Compliance with Property Accountability Policies	STP 21-24-SMCT
101-92Y-0006(SL2)	Inspect equipment for accountability, cleanliness, and serviceability	STP 21-24-SMCT
101-CLT-0198(SL4)	Supervise Tactical Feeding Operation	STP 21-24-SMCT
850-001-2000(SL2)	Employ Accident Prevention Measures and Risk Mgt Process	STP 21-24-SMCT
850-001-3001(SL3)	Control Mission Safety Hazard	STP 21-24-SMCT
850-001-4001(SL4)	Integrate Risk Mgt Into Platoon	STP 21-24-SMCT

# SUPPORTING COLLECTIVE TASKS: NONE

### **OPFOR TASKS AND STANDARDS**

TASK: Conduct Raid (34-OPFOR-1009)

**CONDITION:** OPFOR element has occupied an objective rally point and has orders to conduct a raid on a rear area base.

**STANDARD:** Enemy forces were surprised. Assaulted enemy support base and accomplished assigned tasks. Specified equipment and supplies were destroyed. Decisive engagement was avoided. All personnel were withdrawn from the area within the prescribed time. The collected intelligence data satisfied the Priority Intelligence Requirements.

**ELEMENTS: CE OPS SECTION** 

COMMAND SECTION C-E OPS SECTION S1 SECTION

S1 SECTION S2 SECTION S3 SECTION S4 SECTION

**COMPANY HEADQUARTERS** 

TASK: Perform Redeployment Advance Party Activities (63-1-8068.34-0001)

 (FM 100-17)
 (FM 100-16)
 (FM 100-17-3)

 (FM 55-10)
 (FM 55-60)
 (FM 55-9)

(HANDBOOK REF 97-1)

ITERATION: 1 2 3 4 5 (Circle)

COMMANDER/LEADER ASSESSMENT: T P U (Circle)

**CONDITIONS:** The battalion has received a redeployment movement order. All subordinate units are redeploying as part of the battalion redeployment. The movement plan/order, readiness standing operating procedures, and tactical standing operating procedures are available. The staff continuously receives messages from the redeploying support organizations, the appropriate headquarters, and subordinate units by radio, telephone, electronic means, and courier. Continental United States logistics support is provided to the advance party by the supporting installation. This task should not be trained in MOPP4.

**TASK STANDARDS:** Advance party operations were planned and implemented IAW readiness standard operating procedures, movement plan/order, tactical standing operating procedures, and commander's guidance.

TASK STEPS AND PERFORMANCE MEASURES	GO	NO-GO
<ol> <li>S2/S3 plans advance party operations.</li> <li>a. Identifies advance party requirements by reviewing movement order, readiness standing operating procedures, tactical standing operating procedures, and commander's guidance.</li> <li>b. Prepares advance party plan in accordance with commander's guidance.</li> <li>c. Coordinates advance party personnel and equipment requirements with staff sections and subordinate units in accordance with advance party plan.</li> <li>d. Briefs advance party OIC on advance party requirements and operations.</li> </ol>		
<ul> <li>* 2. Advance party OIC supervises advance party premovement activities.</li> <li>a. Identifies advance party support requirements by reviewing advance party plan, movement plan/order, readiness standing operating procedures, and S2/S3 and commander's guidance.</li> <li>b. Coordinates advance party logistics and transportation support with the S4.</li> <li>c. Coordinates for advance party movement instructions and documentation support with headquarters and headquarters company unit movement officer.</li> </ul>		
<ul> <li>d. Identifies battalion organization, movement configuration, movement schedule, and ultimate destination by reviewing movement plan/order, and subordinate unit deployment equipment lists.</li> <li>e. Revises advance party plan in coordination with S2/S3.</li> <li>f. Briefs commander, staff, subordinate unit commanders, and advance party personnel on advance party plan.</li> </ul>		

TASK STEPS AND PERFORMANCE MEASURES	GO	NO-GO
<ul> <li>3. Advance party moves through aerial port of embarkation to aerial port of debarkation.</li> <li>a. Prepares vehicles for air movement, as required.</li> <li>b. Deploys in accordance with movement order.</li> <li>c. Performs aerial port of debarkation activities for redeployment.</li> </ul>		
<ul> <li>4. Advance party coordinates reception of main body.</li> <li>a. Coordinates main body arrival schedule and reception with arrival airfield control group.</li> <li>b. Coordinates inspection and processing procedures with US Customs and US Department of Agriculture.</li> <li>c. Coordinates for movement of personnel to home station with military traffic management command, supporting installation transportation officer, and/or movement control element representatives.</li> <li>d. Provides battalion organization, movement configuration, movement schedule, and ultimate destination to military traffic management command representatives, supporting installation representatives, and home station unit movement coordinator.</li> <li>e. Completes required movement documentation in accordance with military traffic management command, supporting installation transportation officer, and/or movement control element representatives.</li> <li>f. Coordinates main body logistics and maintenance support requirements with supporting installation.</li> <li>g. Assists home station rear detachment with final coordination for welcome home reception activities.</li> <li>h. Briefs commander, staff, and subordinate unit commanders on reception and onward movement plans.</li> </ul>		

TASK PERFORMANCE / EVALUATION SUMMARY BLOCK						
ITERATION	1	2	3	4	5	TOTAL
TOTAL TASK STEPS EVALUATED						
TOTAL TASK STEPS "GO"						
TRAINING STATUS "GO"/"NO-GO"						

<sup>&</sup>quot;\*" indicates a leader task step.

Task Number	Task Title	References
091-CLT-4029(SL2)	Supervise Preventive Maintenance Checks and Services (PMCS)	STP 21-24-SMCT
101-92Y-0006(SL2)	Inspect equipment for accountability, cleanliness, and serviceability	STP 21-24-SMCT
191-379-4407(SL2)	PLAN CONVOY SECURITY OPERATIONS	STP 21-24-SMCT
191-379-4412(SL2)	PLAN STRAGGLER CONTROL OPERATIONS	STP 21-24-SMCT
551-88M-0001(SL3)	Lead a Convoy Serial/March Unit	STP 21-24-SMCT
551-88M-0005(SL1)	Operate a Vehicle in a Convoy	STP 21-1-SMCT
551-88N-0002(SL2)	Prepare for Unit Movement	STP 21-24-SMCT
551-88N-0003(SL4)	Plan Unit Move	STP 21-24-SMCT
551-88N-0004(SL3)	Coordinate Unit Movement	STP 21-24-SMCT

Task Number	Task Title	References
850-001-2000(SL2)	Employ Accident Prevention Measures and	STP 21-24-SMCT
	Risk Mgt Process	
850-001-3001(SL3)	Control Mission Safety Hazard	STP 21-24-SMCT
850-001-4001(SL4)	Integrate Risk Mgt Into Platoon	STP 21-24-SMCT

### SUPPORTING COLLECTIVE TASKS: NONE

### **OPFOR TASKS AND STANDARDS**

TASK: Conduct Raid (34-OPFOR-1009)

**CONDITION:** OPFOR element has occupied an objective rally point and has orders to conduct a raid on a rear area base.

**STANDARD:** Enemy forces were surprised. Assaulted enemy support base and accomplished assigned tasks. Specified equipment and supplies were destroyed. Decisive engagement was avoided. All personnel were withdrawn from the area within the prescribed time. The collected intelligence data satisfied the Priority Intelligence Requirements.

S1 SECTION S2 SECTION S3 SECTION S4 SECTION

**TASK:** Coordinate Home Station Activities (63-1-8070.34-0001)

(FM 100-17) (FM 55-60)

ITERATION: 1 2 3 4 5 (Circle)

COMMANDER/LEADER ASSESSMENT: T P U (Circle)

**CONDITIONS:** The battalion has arrived at home station. Main body arrives at home station prior to equipment arrival at seaport of debarkation. The battalion receives notification of ship and (theater) rear detachment arrival from the installation transportation office. The maintenance and readiness standing operating procedures are available. The installation transportation office provides movement instructions and convoy clearances. The supporting installation provides in transit logistics support. The battalion staff continuously receives messages from installation agencies and subordinate units by radio, telephone, electronic means, and courier.

This task should not be trained in MOPP4.

**TASK STANDARDS:** Home station activities were accomplished in accordance with commander's guidance.

TASK STEPS AND PERFORMANCE MEASURES	GO	NO-GO
<ul> <li>* 1. Direct post deployment activities.</li> <li>a. Direct preparation of after action reports.</li> <li>b. Direct inventory and cleaning of vehicles, equipment, and weapons.</li> <li>c. Direct turn-in of hand-receipted and float equipment.</li> <li>d. Approve after action reports.</li> <li>e. Brief appropriate headquarters commander and staff on operations in theater of operations.</li> </ul>		
<ul> <li>2. S1 performs post deployment activities.</li> <li>a. Coordinates personal affairs briefings, such as family and stress briefings.</li> <li>b. Verifies records of deployed soldiers have been updated with deployment information and appropriate personnel actions.</li> <li>c. Processes standard installation/division personnel system transactions for redeploying soldiers.</li> <li>Note: In this task the theater rear detachment is not a theater-level asset.</li> <li>d. Coordinates welcome home activities for (theater) rear detachment personnel.</li> </ul>		
<ul> <li>3. S4 coordinates reception of rear detachment.</li> <li>a. Coordinates transportation support for (theater) rear detachment personnel with installation transportation office.</li> <li>b. Verifies arrival schedule and processing requirements by coordinating with arrival airfield control group.</li> <li>c. Resolves inspection and processing deficiencies by coordinating with military traffic management command, US Customs Service, and US Department of Agriculture officials.</li> <li>d. Briefs commander and XO on status of rear detachment reception.</li> </ul>		
4. S4 Section coordinates reception of equipment at seaport of embarkation.		

TASK STEPS AND PERFORMANCE MEASURES	GO	NO-GO
<ul> <li>a. Identifies transportation requirements by reviewing readiness standing operating procedures, redeployment movement order, and subordinate unit deployment equipment lists.</li> </ul>		
<ul> <li>b. Verifies rail and/or commercial transportation availability and schedules for containers and outsize, oversize, or overweight pieces of equipment by coordinating with the unit movement coordinator.</li> </ul>		
c. Coordinates for convoy clearances with the unit movement coordinator. d. Submits request(s) for required road march items to supporting supply activity.		
Coordinates subordinate units en route support requirements with unit movement coordinator until all known requirements are fulfilled.		
<ul> <li>f. Coordinates transportation support for battalion personnel to the seaport of debarkation with the unit movement coordinator.</li> <li>g. Conducts movement status briefing(s) for the commander, staff, and</li> </ul>		
subordinate commanders.		
<ul> <li>* 5. Unit movement officer coordinates seaport of debarkation marshalling area activities.</li> </ul>		
<ul> <li>a. Monitors inventory, inspection, processing, and staging of vehicles and equipment for compliance with movement instructions; convoy clearances; and military traffic management command and port support activity officials' instructions.</li> </ul>		
<ul> <li>Resolves vehicle and equipment inspection and processing deficiencies by coordinating with port support activity, US Customs Service, and US Department of Agriculture officials.</li> </ul>		
<ul> <li>c. Coordinates disposition of nonoperational vehicles with supporting installation personnel.</li> </ul>		
<ul><li>d. Reports seaport of debarkation status by telephone or radio to S2/S3.</li><li>e. Provides crossing report by telephone or radio to S2/S3.</li></ul>		
6. S4 monitors stand-down of vehicles, equipment, and weapons.     a. Monitors inventory and maintenance status of vehicles, equipment, and weapons for compliance with maintenance standing operating procedures,		
<ul> <li>appropriate publications, and commander's guidance.</li> <li>b. Provides vehicle and equipment technical inspection and excess equipment instructions to subordinate units.</li> </ul>		
c. Monitors vehicle and equipment turn-in for compliance with appropriate publications and S4 instructions.		
d. Briefs commander and XO on status of vehicles, equipment, and weapons.		
S2/S3 drafts after-action report.     a. Verifies staff and subordinate unit input for completeness and compliance		
with commander's guidance.  b. Prepares after-action report.		
c. Forwards draft copy to commander or XO for approval or modification. d. Distributes after-action report in accordance with commander's guidance.		
d. Distributes after-action report in accordance with confindance is guidance.		

TASK PERFORMANCE / EVALUATION SUMMARY BLOCK							
ITERATION	1	2	3	4	5		TOTAL
TOTAL TASK STEPS EVALUATED							
TOTAL TASK STEPS "GO"							
TRAINING STATUS "GO"/"NO-GO"							

<sup>&</sup>quot;\*" indicates a leader task step.

Task Number	Task Title	References
101-92Y-0004(SL2)	Enforce Property Accountability Policies	STP 21-24-SMCT
101-92Y-0005(SL2)	Enforce Compliance with Property Accountability Policies	STP 21-24-SMCT
101-92Y-0006(SL2)	Inspect equipment for accountability, cleanliness, and serviceability	STP 21-24-SMCT
191-376-4110(SL2)	Provide In-Transit Security	STP 21-24-SMCT
191-376-4114(SL1)	Control Entry to and Exit From a Restricted Area	STP 21-1-SMCT
191-379-4407(SL2)	PLAN CONVOY SECURITY OPERATIONS	STP 21-24-SMCT
551-721-4326(SL4)	PERFORM DUTIES AS CONVOY COMMANDER	STP 21-24-SMCT
551-88M-0001(SL3)	Lead a Convoy Serial/March Unit	STP 21-24-SMCT
551-88M-0005(SL1)	Operate a Vehicle in a Convoy	STP 21-1-SMCT
551-88N-0003(SL4)	Plan Unit Move	STP 21-24-SMCT
551-88N-0004(SL3)	Coordinate Unit Movement	STP 21-24-SMCT
805C-PAD-2461(SL2	Maintain Accountability of Personnel (Status Report)	STP 21-24-SMCT
850-001-2000(SL2)	Employ Accident Prevention Measures and Risk Mgt Process	STP 21-24-SMCT
850-001-3001(SL3)	Control Mission Safety Hazard	STP 21-24-SMCT
850-001-4001(SL4)	Integrate Risk Mgt Into Platoon	STP 21-24-SMCT

SUPPORTING COLLECTIVE TASKS: NONE

CE OPS SECTION S1 SECTION S2 SECTION S3 SECTION S4 SECTION

C-E OPS SECTION

**TASK:** Direct Integration Activities (63-1-8071.34-0001)

(FM 100-17-3)

ITERATION:12345M(Circle)COMMANDER/LEADER ASSESSMENT:TPU(Circle)

**CONDITIONS:** The unit is in the process of deploying following receipt of an operations order. The unit has arrived at the port of debarkation, moved through the designated staging site, and has closed in the tactical assemble area. Prior to onward movement from the staging area, the unit verified it met mission readiness criteria. The unit initiates command and control procedures with the gaining command. The unit security plan, unit access rosters, tactical standing operating procedures, and current maps are available. The unit is deploying as part of a higher echelon deployment. Integration activities are performed day or night under all environmental conditions. Some iterations of this task should be performed in MOPP4.

**TASK STANDARDS:** Personnel and equipment were combat ready and integrated into the operational mission of the gaining tactical force commander.

TASK STEPS AND PERFORMANCE MEASURES	GO	NO-GO
<ul> <li>* 1. Commander supervises integration activities.</li> <li>a. Directs tactical operating center be established in accordance with tactical standing operating.</li> <li>b. Directs communications linkup into gaining command net.</li> <li>c. Directs unit headquarters to integrate unit security plan into gaining command's operational force protection measure.</li> <li>d. Directs unit headquarters to integrate into the gaining command's combat service support system.</li> <li>e. Directs unit headquarters to submit reports in accordance with gaining command standing operating procedures/operation plans.</li> <li>f. Provides guidance to staff on corrective actions based on readiness reports from subordinate units.</li> <li>g. Releases consolidated battalion readiness report to higher headquarters.</li> </ul>		
<ul> <li>2. S2/S3 completes integration actions.</li> <li>a. Enters tactical communication net.</li> <li>b. Establishes battalion tactical operating center.</li> <li>c. Integrates unit into tactical assemble area security plan.</li> <li>d. Directs stationing of subordinate units within assigned area.</li> <li>e. Clarifies operational mission parameters with gaining command.</li> <li>f. Assists subordinate units in correcting readiness deficiencies.</li> <li>g. Submits required reports to gaining command.</li> <li>h. Conducts training as directed by gaining command.</li> </ul>		
<ul> <li>3. S1 performs integration activities.</li> <li>a. Submits consolidated personnel status report to higher headquarters.</li> <li>b. Monitors status of soldiers with a special status, such as sick or injured.</li> </ul>		

TASK STEPS AND PERFORMANCE MEASURES	GO	NO-GO
<ul><li>c. Requests replacements.</li><li>d. Coordinates medical, personnel, religious, morale, welfare, recreation, and finance support.</li></ul>		
<ul> <li>4. S4 performs integration activities.</li> <li>a. Establishes direct support relationships with various support elements in the support structure to include supply, field services, automation maintenance, and maintenance.</li> <li>b. Provides subordinate units combat service support information, to include location of supply and maintenance points; field service support information; and procedures for resupply.</li> <li>c. Submits logistics status report in format directed by gaining command.</li> </ul>		
<ul> <li>5. S6 performs communications integration activities.</li> <li>a. Establishes direct support relationship with gaining command for communications security and controlled cryptographic item activities.</li> <li>b. Installs, operates, and maintains communications equipment.</li> <li>c. Establishes and operates battalion net control station.</li> <li>d. Ensures communications linkup with higher, adjacent, and supported commands.</li> <li>e. Selects signal sites and provides advice on interference problems.</li> </ul>		

TASK PERFORMANCE / EVALUATION SUMMARY BLOCK							
ITERATION	1	2	3	4	5	M	TOTAL
TOTAL TASK STEPS EVALUATED							
TOTAL TASK STEPS "GO"							
TRAINING STATUS "GO"/"NO-GO"							

<sup>&</sup>quot;\*" indicates a leader task step.

Task Number	Task Title	References
071-326-5503(SL2)	Issue a Warning Order	STP 21-24-SMCT
071-332-5000(SL3)	Prepare an Operation Overlay	STP 21-24-SMCT
071-332-5021(SL3)	Prepare a Situation Map	STP 21-24-SMCT
071-410-0012(SL3)	Conduct Occupation of an Assembly Area	STP 21-24-SMCT
081-831-1055(SL4)	ENSURE UNIT COMBAT LIFESAVER REQUIREMENTS ARE MET	STP 21-24-SMCT
101-92Y-0001(SL4)	Supervise Supply Activities	STP 21-24-SMCT
101-92Y-0002(SL3)	Plan Tactical Re-Supply Operations	STP 21-24-SMCT
113-600-2001(SL1)	Communicate Via a Tactical Telephone	STP 21-1-SMCT
113-637-2001(SL1)	Communicate via a Tactical Radio	STP 21-1-SMCT
151-357-0001(SL4)	Supervise CSS Functions During Platoon Operations	STP 21-24-SMCT
151-357-0002(SL4)	Coordinate Combat Service Support (CSS) Operations	STP 21-24-SMCT
191-376-4114(SL1)	Control Entry to and Exit From a Restricted Area	STP 21-1-SMCT
301-371-1050(SL1)	IMPLEMENT OPERATIONS SECURITY (OPSEC) MEASURES	STP 21-1-SMCT
805C-PAD-3591(SL3	Protect Classified Information and Materials	STP 21-24-SMCT

Task Number	Task Title	References
805C-PAD-4357(SL4	Manage Subordinate Soldier's Deployment	STP 21-24-SMCT
	Requirements	
805C-PAD-4595(SL4	Supervise Cross-leveling of Personnel	STP 21-24-SMCT
850-001-2000(SL2)	Employ Accident Prevention Measures and	STP 21-24-SMCT
	Risk Mgt Process	
850-001-3001(SL3)	Control Mission Safety Hazard	STP 21-24-SMCT
850-001-4001(SL4)	Integrate Risk Mgt Into Platoon	STP 21-24-SMCT

### SUPPORTING COLLECTIVE TASKS: NONE

### **OPFOR TASKS AND STANDARDS**

TASK: Conduct Raid (34-OPFOR-1009)

**CONDITION:** OPFOR element has occupied an objective rally point and has orders to conduct a raid on a rear area base.

**STANDARD:** Enemy forces were surprised. Assaulted enemy support base and accomplished assigned tasks. Specified equipment and supplies were destroyed. Decisive engagement was avoided. All personnel were withdrawn from the area within the prescribed time. The collected intelligence data satisfied the Priority Intelligence Requirements.

C-E OPS SECTION
CE OPS SECTION
S1 SECTION
S2 SECTION
S3 SECTION
S4 SECTION

TASK: Plan Battalion Deployment in a Peacetime Environment (63-1-8072.34-0001)

(<u>FM 100-23</u>) (FM 100-17) (FM 55-312)

(FM 55-60) (HANDBOOK REF 97-1)

**ITERATION:** 1 2 3 4 5 (Circle)

COMMANDER/LEADER ASSESSMENT: T P U (Circle)

**CONDITIONS:** Higher headquarters is operating in a normal peacetime environment at a normal state of readiness. The unit has a wartime mission with a corresponding operation plan on file. Unit is conducting operational mission and mission essential task list training. The unit mobilization plan reserve component, movement plan, recall plan, readiness standing operating procedures, tactical standing operating procedures, security plan, unit access rosters, and current maps are available. The operations plan calls for subordinate units to deploy as part of the higher headquarters deployment. The higher headquarters communicates with subordinate units by radio, telephone, electronic means, and courier. Peacetime deployment planning activities are performed day or night under all environmental conditions, except nuclear, biological, and chemical.

NOTE: Mobilization plans are required only for reserve component units. Reserve component-specific task steps and performance measures are annotated (reserve component). This task should not be trained in MOPP4.

**TASK STANDARDS:** Mobilization plan (reserve component) and movement plan were completed in accordance with governing regulations and higher headquarters directions.

TASK STEPS AND PERFORMANCE MEASURES	GO	NO-GO
<ul> <li>* 1. Commander directs deployment planning.</li> <li>a. Provides planning guidance to staff and subordinate units.</li> <li>b. Directs S2/S3 to update operation plan.</li> <li>c. Directs S2/S3 to validate mobilization plan (reserve component).</li> <li>d. Directs S2/S3 to validate subordinate units' movement plans.</li> <li>e. Directs security officer to update security plan.</li> <li>f. Directs XO to update readiness standing operating procedures and tactical standing operating procedures.</li> <li>g. Directs S1 to verify soldier readiness processing activities.</li> </ul>		
<ul> <li>* 2. XO coordinates staff planning.</li> <li>a. Implements commander's directives in staff planning and policy making.</li> <li>b. Assigns staff responsibilities for updating movement/deployment plans.</li> <li>c. Monitors all staff actions for conformity to commander's guidance.</li> <li>d. Coordinates deployment mission with subordinate unit commanders.</li> <li>e. Coordinates update of readiness standing operating procedures and tactical standing operating procedures.</li> <li>f. Consolidates input from staff sections for commander's briefing.</li> </ul>		
<ol> <li>S2/S3 analyzes mission.</li> <li>Identifies specified and implied tasks in the operation plan.</li> </ol>		

TASK STEPS AND PERFORMANCE MEASURES	GO	NO-GO
<ul> <li>b. Identifies documented policies and procedures.</li> <li>c. Coordinates mission parameters and details with higher headquarters.</li> <li>d. Coordinates with S1 for personnel analysis of mission.</li> <li>e. Coordinates with S4 for logistics and movement analysis of mission.</li> <li>f. Updates higher headquarters operations plan.</li> <li>g. Maintains current maps and overlays for all missions for subordinate units.</li> <li>h. Approves mobilization plan (reserve component) for subordinate units.</li> <li>i. Briefs commander and staff on deployment mission.</li> </ul>		
<ul> <li>4. Staff conducts readiness review of subordinate units. <ul> <li>a. Provides personnel readiness review.</li> <li>b. Performs logistics readiness review.</li> <li>c. Performs operations security readiness review.</li> <li>d. Identifies readiness issues.</li> <li>e. Provides recommendations to improve readiness.</li> <li>f. Updates higher headquarters readiness standing operating procedures and tactical standing operating procedures.</li> <li>g. Coordinates with supporting active duty readiness organization for support (reserve component).</li> </ul> </li> </ul>		
<ul> <li>5. S2/S3 validates mobilization plan (reserve component).</li> <li>a. Verifies mission is current.</li> <li>b. Updates mobilization plan (reserve component).</li> <li>c. Confirms annex information is correct.</li> <li>d. Coordinates with S4 for review of logistics portions of plan.</li> <li>NOTE: Mobilization plan (reserve component) is updated annually, or whenever a change occurs in unit mission or structure.</li> </ul>		
<ul> <li>6. S4 validates deployment plans.</li> <li>a. Maintains movement plans for all modes of transportation for higher headquarters.</li> <li>b. Validates equipment status.</li> <li>c. Validates automated unit equipment list for subordinate units.</li> <li>d. Coordinates for S2/S3 review of subordinate units and higher headquarters movement plans.</li> <li>e. Verifies logistics annexes of mobilization plan (reserve component).</li> </ul>		
<ul> <li>* 7. Staff officers supervise staff sections.</li> <li>a. Direct sections to update readiness standing operating procedures, tactical standing operating procedures, movement plan/order, operation plan/continuity plan, and commander's guidance annually or whenever changes in unit mission or structure dictate.</li> <li>b. Verify section input for annual commander's mobilization brief.</li> <li>c. Direct preparation of input to the S2/S3 for the update of plans, orders, and commander's brief.</li> <li>d. Identify section requirements for deployment verification checklist.</li> </ul>		

TASK PERFORMANCE / EVALUATION SUMMARY BLOCK							
ITERATION	1	2	3	4	5		TOTAL
TOTAL TASK STEPS EVALUATED							
TOTAL TASK STEPS "GO"							
TRAINING STATUS "GO"/"NO-GO"							

<sup>&</sup>quot;\*" indicates a leader task step.

Task Number	Task Title	References
071-326-5503(SL2)	Issue a Warning Order	STP 21-24-SMCT
071-332-5000(SL3)	Prepare an Operation Overlay	STP 21-24-SMCT
071-332-5021(SL3)	Prepare a Situation Map	STP 21-24-SMCT
071-710-0006(SL1)	Plan Use of Night Vision Devices	STP 21-1-SMCT
101-92Y-0002(SL3)	Plan Tactical Re-Supply Operations	STP 21-24-SMCT
191-379-4407(SL2)	PLAN CONVOY SECURITY OPERATIONS	STP 21-24-SMCT
191-379-4412(SL2)	PLAN STRAGGLER CONTROL	STP 21-24-SMCT
	OPERATIONS	
551-88N-0003(SL4)	Plan Unit Move	STP 21-24-SMCT
805C-PAD-1245(SL4	Support Unit And Family Readiness Through	STP 21-24-SMCT
	The Army Family Team Building (AFTB)	
	Program	
850-001-2000(SL2)	Employ Accident Prevention Measures and	STP 21-24-SMCT
	Risk Mgt Process	
850-001-3001(SL3)	Control Mission Safety Hazard	STP 21-24-SMCT
850-001-4001(SL4)	Integrate Risk Mgt Into Platoon	STP 21-24-SMCT

SUPPORTING COLLECTIVE TASKS: NONE

S1 SECTION S2 SECTION S3 SECTION S4 SECTION CE OPS SECTION C-E OPS SECTION

TASK: Plan Battalion Deployment Upon Receipt of a Warning Order (63-1-8073.34-0001)

(<u>FM 100-17</u>) (FM 55-10) (FM 55-60)

(FM 55-9) (HANDBOOK REF 97-1)

**ITERATION:** 1 2 3 4 5 (Circle)

COMMANDER/LEADER ASSESSMENT: T P U (Circle)

**CONDITIONS:** Higher headquarters is at a normal state of deployment readiness and receives a warning order to go to an increased deployability posture in preparation for overseas movement. The staff duty officer or 1SG has notified the commander. This task occurs concurrently with directing deployment alert activities. The unit mobilization plan reserve component, movement plan, recall plan, readiness standing operating procedures, tactical standing operating procedures, security plan, unit access rosters, and current maps are available. Subordinate units are deploying as part of the higher headquarters deployment. The higher headquarters communicates with subordinate units by radio, telephone, electronic means, and courier. Deployment planning activities are performed day or night under all environmental conditions, except nuclear, biological, and chemical.

NOTE: Mobilization plans are required only for reserve component units. Reserve component-specific tasks steps and performance measures are annotated (reserve component). This task should not be trained in MOPP4.

**TASK STANDARDS:** Mobilization plan (reserve component) and movement plans were completed in accordance with governing regulations and higher headquarters directions.

TASK STEPS AND PERFORMANCE MEASURES	GO	NO-GO
<ul> <li>* 1. Higher headquarters commander directs deployment planning.</li> <li>a. Identifies deployment mission requirements by reviewing the warning order and appropriate continuity plan.</li> <li>b. Briefs staff on deployment mission.</li> <li>c. Provides planning guidance to staff and subordinate units.</li> <li>d. Directs S2/S3 to verify details of mission.</li> <li>e. Directs S2/S3 to update the operation plan.</li> <li>f. Directs mobilization officer to review mobilization plan (reserve component).</li> <li>g. Directs S2/S3 to validate subordinate units movement plans.</li> <li>h. Directs security officer to initiate security plan.</li> <li>i. Directs XO to prepare commander's briefing.</li> </ul>		
<ul><li>j. Conducts commander's briefing.</li><li>k. Verifies readiness status.</li></ul>		
<ul> <li>* 2. XO coordinates staff planning.</li> <li>a. Implements commander's directives in staff planning and policy making.</li> <li>b. Assigns staff responsibilities for preparing movement/deployment plans.</li> <li>c. Monitors all staff actions for conformity to commander's guidance.</li> <li>d. Coordinates deployment mission with subordinate unit commanders.</li> <li>e. Consolidates input from staff sections for commander's briefing.</li> </ul>		

TASK STEPS AND PERFORMANCE MEASURES	GO	NO-GO
f. Prepares commander's briefing. g. Identifies redeployment criteria.		
<ul> <li>3. S2/S3 analyzes mission.</li> <li>a. Identifies all specified and implied tasks in the warning order.</li> <li>b. Identifies all documented policies and procedures.</li> <li>c. Coordinates mission parameters and details with higher headquarters.</li> <li>d. Coordinates with S1 for personnel analysis of mission.</li> <li>e. Coordinates with S4 for logistics and movement analysis of mission.</li> <li>f. Verifies maps and overlays for current mission.</li> <li>g. Coordinates with security officer to incorporate risk management procedures into the operations plan.</li> <li>h. Incorporates force protection measures into operations plan.</li> <li>i. Briefs commander and staff on deployment mission.</li> </ul>		
<ul> <li>4. Staff conducts readiness review of subordinate units.</li> <li>a. Provides personnel readiness review.</li> <li>b. Performs logistics readiness review.</li> <li>c. Performs operations security readiness review.</li> <li>d. Identifies readiness issues.</li> <li>e. Provides recommendations to improve readiness.</li> <li>f. Coordinates with supporting active duty readiness organization for support (reserve component).</li> </ul>		
<ul> <li>5. S2/S3 validates mobilization plan (reserve component).</li> <li>a. Updates mobilization plan with current mission information.</li> <li>b. Confirms annex information is correct.</li> <li>c. Coordinates with S4 for review of logistics portions of plan.</li> </ul>		
<ul> <li>6. S4 validates movement plan.</li> <li>a. Validates movement plans for all modes of transportation indicated in the warning order.</li> <li>b. Validates equipment status against the material condition status report.</li> <li>c. Validates automated unit equipment list of subordinate units against unit property books.</li> <li>d. Coordinates for S2/S3 review of subordinate unit and higher headquarters movement plans.</li> <li>e. Verifies logistics annexes of mobilization plan (reserve component).</li> </ul>		
<ul> <li>* 7. Staff officers supervise staff actions.</li> <li>a. Identify tasks that must be accomplished in order to deploy by reviewing the movement directive, readiness standing operating procedures, movement plan/order, operations plan/continuity plans, and commander's guidance.</li> <li>b. Exchange pertinent information relevant to the deployment with the other staff sections.</li> <li>c. Direct preparation of input to the S2/S3 for the update of plans, orders, and commander's brief.</li> <li>d. Identify section requirements for deployment verification checklist.</li> </ul>		

TASK PERFORMANCE / EVALUATION SUMMARY BLOCK							
ITERATION         1         2         3         4         5         TOTAL						TOTAL	
TOTAL TASK STEPS EVALUATED							
TOTAL TASK STEPS "GO"							
TRAINING STATUS "GO"/"NO-GO"							

<sup>&</sup>quot;\*" indicates a leader task step.

Task Number	Task Title	References
071-326-5503(SL2)	Issue a Warning Order	STP 21-24-SMCT
191-379-4407(SL2)	PLAN CONVOY SECURITY OPERATIONS	STP 21-24-SMCT
191-379-4412(SL2)	PLAN STRAGGLER CONTROL OPERATIONS	STP 21-24-SMCT
224-176-1425(SL1)	INTERACT WITH NEWS MEDIA	STP 21-1-SMCT
301-371-1050(SL1)	IMPLEMENT OPERATIONS SECURITY (OPSEC) MEASURES	STP 21-1-SMCT
551-88N-0003(SL4)	Plan Unit Move	STP 21-24-SMCT
551-88N-0004(SL3)	Coordinate Unit Movement	STP 21-24-SMCT
850-001-2000(SL2)	Employ Accident Prevention Measures and Risk Mgt Process	STP 21-24-SMCT
850-001-3001(SL3)	Control Mission Safety Hazard	STP 21-24-SMCT
850-001-4001(SL4)	Integrate Risk Mgt Into Platoon	STP 21-24-SMCT

SUPPORTING COLLECTIVE TASKS: NONE

S1 SECTION S2 SECTION S3 SECTION S4 SECTION C-E OPS SECTION CE OPS SECTION

**TASK:** Plan Battalion Redeployment (63-1-8074.34-0001)

(<u>FM 100-17</u>) (FM 55-10) (FM 55-60)

(FM 55-9) (HANDBOOK REF 97-1)

**ITERATION:** 1 2 3 4 5 (Circle)

COMMANDER/LEADER ASSESSMENT: T P U (Circle)

**CONDITIONS:** The battalion receives a warning order to deploy to home station. The battalion and subordinate units are located in the tactical assembly area. All personnel are present or accounted for; weapons and sensitive equipment have been secured; and inventories of vehicles, equipment, and supplies have been conducted. Personnel and equipment status reports are being received from subordinate units. The battalion staff continuously receives messages from the appropriate higher headquarters and subordinate units by radio, telephone, electronic means, and courier. The readiness standing operating procedures and deployment warning order are available. This task should not be trained in MOPP4.

**TASK STANDARDS:** The redeployment movement plan was completed in accordance with governing regulations and higher headquarters directions.

TASK STEPS AND PERFORMANCE MEASURES	GO	NO-GO
<ul> <li>* 1. Commander directs redeployment planning.</li> <li>a. Provides planning guidance to staff and subordinate units.</li> <li>b. Directs S2/S3 to prepare operations order.</li> <li>c. Directs S2/S3 to validate subordinate units' movement plans.</li> <li>d. Directs security officer to update security plan.</li> <li>e. Directs S1 to verify soldier readiness processing activities.</li> </ul>		
<ul> <li>* 2. Staff officers analyze mission.</li> <li>a. Identify tasks in the warning order.</li> <li>b. Identify documented policies and procedures.</li> <li>c. Coordinate mission parameters and details with higher headquarters.</li> <li>d. Coordinate with the S1 for personnel analysis of mission.</li> <li>e. Coordinate with the S4 for logistics and movement analysis of mission.</li> <li>f. Prepare battalion operations order.</li> <li>g. Verify redeployment maps and overlays.</li> <li>h. Brief commander on redeployment mission.</li> </ul>		
<ul> <li>* 3. Executive officer coordinates staff planning.</li> <li>a. Implements commander's directives in staff planning and policy making.</li> <li>b. Assigns staff responsibilities for updating redeployment plans.</li> <li>c. Monitors all staff actions for conformity to commander's guidance.</li> <li>d. Coordinates redeployment mission with subordinate unit commanders.</li> <li>e. Consolidates input from staff sections for commander's briefing.</li> </ul>		
Staff sections conduct readiness review of subordinate units.     a. Provide personnel readiness review.		

TASK STEPS AND PERFORMANCE MEASURES	GO	NO-GO
<ul><li>b. Perform logistics readiness review.</li><li>c. Perform operations security readiness review.</li><li>d. Identify readiness issues.</li></ul>		
e. Make recommendations to bring unit to designated readiness level.		
<ul> <li>5. S4 validates deployment plans.</li> <li>a. Validates equipment status.</li> <li>b. Validates automated unit equipment list for subordinate units.</li> <li>c. Coordinates for S2/S3 review of subordinate units and battalion redeployment movement plans.</li> </ul>		
<ul> <li>* 6. Staff officers supervise staff sections.</li> <li>a. Direct preparation of redeployment plans and orders.</li> <li>b. Direct preparation of draft input for commander's brief.</li> </ul>		

TASK PERFORMANCE / EVALUATION SUMMARY BLOCK							
ITERATION         1         2         3         4         5         TOTAL						TOTAL	
TOTAL TASK STEPS EVALUATED							
TOTAL TASK STEPS "GO"							
TRAINING STATUS "GO"/"NO-GO"							

<sup>&</sup>quot;\*" indicates a leader task step.

Task Number	Task Title	References
071-326-5503(SL2)	Issue a Warning Order	STP 21-24-SMCT
071-326-5505(SL2)	Issue an Oral Operation Order	STP 21-24-SMCT
191-379-4407(SL2)	PLAN CONVOY SECURITY OPERATIONS	STP 21-24-SMCT
191-379-4412(SL2)	PLAN STRAGGLER CONTROL	STP 21-24-SMCT
	OPERATIONS	
224-176-1425(SL1)	INTERACT WITH NEWS MEDIA	STP 21-1-SMCT
551-88N-0003(SL4)	Plan Unit Move	STP 21-24-SMCT
551-88N-0004(SL3)	Coordinate Unit Movement	STP 21-24-SMCT
850-001-2000(SL2)	Employ Accident Prevention Measures and	STP 21-24-SMCT
	Risk Mgt Process	
850-001-3001(SL3)	Control Mission Safety Hazard	STP 21-24-SMCT
850-001-4001(SL4)	Integrate Risk Mgt Into Platoon	STP 21-24-SMCT

## SUPPORTING COLLECTIVE TASKS: NONE

## **OPFOR TASKS AND STANDARDS**

TASK: Conduct Raid (34-OPFOR-1009)

**CONDITION:** OPFOR element has occupied an objective rally point and has orders to conduct a raid on a rear area base.

**STANDARD:** Enemy forces were surprised. Assaulted enemy support base and accomplished assigned tasks. Specified equipment and supplies were destroyed. Decisive engagement was avoided. All personnel were withdrawn from the area within the prescribed time. The collected intelligence data satisfied the Priority Intelligence Requirements.

**ELEMENTS: ANAL & CTRL ELEM HQ** 

SVC SPT PLT HQ

**COMPANY** 

COMPANY HEADQUARTERS CE/IEW MAINT PLT HQ

**TASK:** Perform Deployment Alert Activities (63-2-8001.34-0001) (FM 100-17) (HANDBOOK REF 97-1)

ITERATION: 1 2 3 4 5 M (Circle)

COMMANDER/LEADER ASSESSMENT: T P U (Circle)

**CONDITIONS:** The unit is at a normal state of deployment readiness and receives a warning order to prepare for overseas deployment. The charge of quarters or first sergeant has notified the commander of the warning order. The unit movement plan, recall plan, security plan, unit and higher headquarters access rosters, and current maps are available. The unit has a unit movement officer and alternate, main body personnel, advance party personnel, seaport of embarkation team, equipment reception team, packing and crating team, weighing and marking team, rail loading team, and supercargoes have been designated by the commander. The unit is deploying as part of a higher headquarters deployment. Alert notification activities are performed day or night under all environmental conditions. Some iterations of this task should be performed in MOPP4.

**TASK STANDARDS:** Unit personnel were recalled in accordance with the recall plan and were present or accounted for. Briefings were conducted for unit personnel and deployment teams in accordance with the movement plan. Security was established in accordance with the security plan.

TASK STEPS AND PERFORMANCE MEASURES	GO	NO-GO
<ul> <li>* 1. Commander supervises deployment alert notification activities.</li> <li>a. Directs the charge of quarters or first sergeant to implement the recall plan.</li> <li>b. Coordinates with higher headquarters commander for guidance concerning deployment requirements.</li> <li>c. Briefs company leaders on deployment and mission requirements.</li> <li>d. Directs unit movement officer to update movement plan, deployment standing operating procedures, and marshaling plans.</li> <li>e. Assigns additional and/or replacement personnel to deployment teams.</li> <li>f. Monitors security of unit area for compliance with security plan.</li> <li>g. Monitors recall of unit personnel to ensure recall time standards are met and personnel accountability is accomplished.</li> <li>h. Submits reports to higher headquarters in accordance with recall plan, security plan, movement plan, and deployment operations order.</li> <li>i. Briefs higher headquarters commander and staff on status of deployment alert activities.</li> </ul>		
<ul> <li>2. Unit headquarters performs recall personnel accountability functions.</li> <li>a. Initiates recall procedures.</li> <li>b. Sets up central check-in.</li> <li>c. Checks personnel as they arrive, to ensure only personnel listed on access rosters enter the unit area.</li> <li>d. Annotates recall roster to indicate personnel are present for duty as they arrive.</li> <li>e. Computes percent present-for-duty.</li> </ul>		

TASK STEPS AND PERFORMANCE MEASURES	GO	NO-GO
g. Terminates control check-in point when 100 percent of unit is present or accounted for.		
<ul> <li>* 3. Unit movement officer assembles deployment teams.</li> <li>a. Identifies unit deployment team requirements by reviewing movement plan.</li> <li>b. Confirms personnel are available for designated deployment teams.</li> <li>c. Requests commander assign additional and/or replacement deployment team members, if required.</li> <li>d. Briefs deployment teams on their duties and responsibilities.</li> <li>e. Briefs commander on status of deployment teams.</li> </ul>		
<ul> <li>* 4. Supervise unit elements alert activities.</li> <li>a. Monitor arrival of unit element personnel to ensure all personnel are accounted for.</li> <li>b. Supervise establishment of security of assigned area.</li> <li>c. Brief personnel on deployment.</li> </ul>		
<ul> <li>* 5. Section chiefs and/or team leaders supervise alert activities.</li> <li>a. Inspect personnel as they arrive to ensure all have required clothing and personal gear.</li> <li>b. Inspect alert bags to ensure all personal gear is present and serviceable.</li> <li>c. Assign personnel to security posts.</li> <li>d. Brief unit element leaders on alert status.</li> </ul>		
<ul> <li>6. Perform recall activities.</li> <li>a. Relay alert notification.</li> <li>b. Report to duty unit headquarters in accordance with recall plan.</li> <li>c. Repair or replace personal gear, as required.</li> <li>d. Perform security functions.</li> <li>e. Provide dependents with information on deployment.</li> </ul>		

TASK PERFORMANCE / EVALUATION SUMMARY BLOCK							
ITERATION	1	2	3	4	5	М	TOTAL
TOTAL TASK STEPS EVALUATED							
TOTAL TASK STEPS "GO"							
TRAINING STATUS "GO"/"NO-GO"							

<sup>&</sup>quot;\*" indicates a leader task step.

Task Number	Task Title	References
071-331-1004(SL1)	Perform Duty as a Guard	STP 21-1-SMCT
101-92Y-0006(SL2)	Inspect equipment for accountability, cleanliness, and serviceability	STP 21-24-SMCT
301-371-1050(SL1)	IMPLEMENT OPERATIONS SECURITY (OPSEC) MEASURES	STP 21-1-SMCT
805C-PAD-1245(SL4	Support Unit And Family Readiness Through The Army Family Team Building (AFTB) Program	STP 21-24-SMCT
805C-PAD-2461(SL2	Maintain Accountability of Personnel (Status Report)	STP 21-24-SMCT

Task Number	Task Title	References
805C-PAD-4357(SL4	Manage Subordinate Soldier's Deployment	STP 21-24-SMCT
	Requirements	
850-001-2000(SL2)	Employ Accident Prevention Measures and	STP 21-24-SMCT
	Risk Mgt Process	
850-001-3001(SL3)	Control Mission Safety Hazard	STP 21-24-SMCT
850-001-4001(SL4)	Integrate Risk Mgt Into Platoon	STP 21-24-SMCT

SUPPORTING COLLECTIVE TASKS: NONE

**ELEMENTS: COMPANY** 

COMPANY HEADQUARTERS ANAL & CTRL ELEM HQ SVC SPT PLT HQ CE/IEW MAINT PLT HQ

TASK: Perform Personnel and Administrative Predeployment Activities (63-2-8002.34-0001)

(<u>FM 100-17</u>)

ITERATION: 1 2 3 4 5 M (Circle)

COMMANDER/LEADER ASSESSMENT: T P U (Circle)

**CONDITIONS:** The unit has activated the recall plan. Unit personnel are accounted for and are prepared for predeployment processing. S1 has provided a soldier readiness processing schedule to the commander. The unit has coordinated with the S1 for assistance. Transportation is available to move the unit. The deployment standing operating procedures, movement plan, family assistance plan, and higher headquarters deployment operations order are available. The unit is deploying as part of a higher headquarters deployment. Soldier readiness processing activities are performed day or night under all environmental conditions. Some iterations of this task should be performed in MOPP4.

**TASK STANDARDS:** Predeployment personnel and administrative activities were accomplished in accordance with the movement plan, deployment operations order, S1 soldier readiness processing schedule, and commander's guidance.

TASK STEPS AND PERFORMANCE MEASURES	GO	NO-GO
* 1. Direct personnel and administrative Preparation for Overseas Movement (POM)		
activities.		
<ul> <li>a. Provide POM processing schedule to the unit movement officer/NCO.</li> </ul>		
<ul> <li>b. Direct the XO/1SG to publish a company POM processing schedule based on the S1 POM processing schedule.</li> </ul>		
c. Forward list of nondeployable personnel to the higher headquarters staff element.		
d. Direct personnel to complete POM processing activities.		
e. Direct personnel to secure privately owned vehicles and personal property.		
f. Direct XO to prepare briefing for dependents.		
g. Direct XO to update family assistance plan.		
<ul> <li>Request higher headquarters staff personnel appoint Class A pay agents during deployment.</li> </ul>		
i. Coordinate with higher headquarters staff element to close out unit fund account.		
j. Brief battalion commander on status of POM activities.		
2. Company headquarters processes POM records.		
a. Delivers unit POM records to POM processing site.		
b. Verifies all deploying personnel have processed.		
c. Returns POM records to company headquarters.		
d. Delivers POM records to battalion rear detachment prior to departure.		
Company headquarters performs personnel replacement functions.     a. Identifies nondeployable personnel by reviewing monthly unit status report,		
first sergeant daily report, and POM processing results.		
<ul> <li>b. Coordinates with higher headquarters staff element for replacement personnel.</li> </ul>		

TASK STEPS AND PERFORMANCE MEASURES	GO	NO-GO
<ul> <li>c. Recommends assignment of replacement personnel to commander.</li> <li>d. Assigns replacement personnel in accordance with commander's instructions.</li> <li>e. Updates the family assistance plan.</li> </ul>		
<ul> <li>4. Company headquarters monitors company POM activities.</li> <li>a. Publishes company POM processing schedule based on movement plan, S1 POM processing schedule, and commander's guidance.</li> <li>b. Distributes company POM processing schedule to platoons and sections.</li> <li>c. Monitors POM processing to ensure activities are completed.</li> <li>d. Coordinates with higher headquarters staff element for additional POM processing.</li> <li>e. Briefs commander on POM processing status.</li> </ul>		
<ul> <li>* 5. Supervise personnel and administrative POM activities.</li> <li>a. Designate personnel to assist contact teams in POM processing activities.</li> <li>b. Direct personnel to complete POM processing.</li> <li>c. Coordinate with the unit movement officer/NCO, if necessary, for additional POM processing.</li> <li>d. Coordinate personnel replacement with company headquarters.</li> <li>e. Monitor securing of privately owned vehicles and personal property for compliance with movement plan and commander's instructions.</li> <li>f. Brief personnel on family assistance plan.</li> <li>g. Brief commander on results of POM processing.</li> </ul>		
Perform POM activities.     a. Perform POM contact team functions.     b. Complete POM processing activities.     c. Secure privately owned vehicles and personal property in accordance with movement plan and commander's instructions.		

TASK PERFORMANCE / EVALUATION SUMMARY BLOCK							
ITERATION	1	2	3	4	5	М	TOTAL
TOTAL TASK STEPS EVALUATED							
TOTAL TASK STEPS "GO"							
TRAINING STATUS "GO"/"NO-GO"							

<sup>&</sup>quot;\*" indicates a leader task step.

Task Number	Task Title	References
805C-PAD-1245(SL4	Support Unit And Family Readiness Through The Army Family Team Building (AFTB)	STP 21-24-SMCT
	Program	
805C-PAD-4357(SL4	Manage Subordinate Soldier's Deployment Requirements	STP 21-24-SMCT
850-001-2000(SL2)	Employ Accident Prevention Measures and Risk Mgt Process	STP 21-24-SMCT
850-001-3001(SL3)	Control Mission Safety Hazard	STP 21-24-SMCT
850-001-4001(SL4)	Integrate Risk Mgt Into Platoon	STP 21-24-SMCT

# SUPPORTING COLLECTIVE TASKS: NONE

**OPFOR TASKS AND STANDARDS: NONE** 

**ELEMENTS: ANAL & CTRL ELEM HQ** 

**COMPANY** 

COMPANY HEADQUARTERS

SVC SPT PLT HQ CE/IEW MAINT PLT HQ

**TASK:** Perform Predeployment Training Activities (63-2-8003.34-0001)

(FM 100-17)

ITERATION: 1 2 3 4 5 M (Circle)

COMMANDER/LEADER ASSESSMENT: T P U (Circle)

**CONDITIONS:** The unit is preparing for deployment to an overseas site. Sufficient time exists for the unit to conduct predeployment training. The commander has designated a training officer and noncommissioned officer. The unit deployment standing operating procedures, movement plan, higher headquarters deployment operations order, and training records are available. The unit is deploying as part of a higher headquarters deployment. Predeployment training is performed day or night under all environmental conditions. Some iterations of this task should be performed in MOPP4.

**TASK STANDARDS:** Predeployment training was accomplished in accordance with the training schedule and commander's guidance.

TASK STEPS AND PERFORMANCE MEASURES	GO	NO-GO
<ul> <li>* 1. Commander directs predeployment training activities.</li> <li>a. Identifies training requirements through coordination with unit leaders and review of the movement plan and training records.</li> <li>b. Identifies special training requirements by reviewing deployment operations order and coordinating with the higher headquarters staff personnel.</li> <li>c. Directs training officer to develop a unit training schedule to correct training deficiencies.</li> <li>d. Designates personnel to receive training in accordance with higher headquarters staff personnel's instructions.</li> <li>e. Briefs higher headquarters commander on status of predeployment training.</li> </ul>		
<ul> <li>* 2. Training officer/noncommissioned officer supervise predeployment training activities.</li> <li>a. Develop training schedule based on movement plan, deployment operations order, specialized training requirements identified by higher headquarters, and commander's guidance.</li> <li>b. Coordinate training support with the higher headquarters staff personnel.</li> <li>c. Provide training schedule to \$2/\$S\$3 and unit leaders.</li> <li>d. Monitor training to ensure appropriate training is provided to personnel.</li> <li>e. Brief commander on status of predeployment training.</li> </ul>		
<ul> <li>* 3. Unit leaders perform predeployment training activities.</li> <li>a. Coordinate with unit movement officer for required training support.</li> <li>b. Conduct training in accordance with training schedule.</li> <li>c. Annotate training results on individual and team training records.</li> </ul>		

TASK PERFORMANCE / EVALUATION SUMMARY BLOCK							
ITERATION	1	2	3	4	5	M	TOTAL
TOTAL TASK STEPS EVALUATED							
TOTAL TASK STEPS "GO"							
TRAINING STATUS "GO"/"NO-GO"							

<sup>&</sup>quot;\*" indicates a leader task step.

Task Number	Task Title	References
850-001-2000(SL2)	Employ Accident Prevention Measures and	STP 21-24-SMCT
	Risk Mgt Process	
850-001-3001(SL3)	Control Mission Safety Hazard	STP 21-24-SMCT
850-001-4001(SL4)	Integrate Risk Mgt Into Platoon	STP 21-24-SMCT

SUPPORTING COLLECTIVE TASKS: NONE

**OPFOR TASKS AND STANDARDS: NONE** 

**ELEMENTS: COMPANY HEADQUARTERS** 

SVC SPT PLT HQ COMPANY

CE/IEW MAINT PLT HQ ANAL & CTRL ELEM HQ

**TASK:** Prepare Vehicles and Equipment for Deployment (63-2-8006.34-0001)

(<u>FM 100-17</u>) (HANDBOOK REF 97-1)

TERATION: 1 2 3 4 5 M (Circle)

COMMANDER/LEADER ASSESSMENT: T P U (Circle)

**CONDITIONS:** The unit receives a movement directive to deploy to an overseas site. A railhead is available on the installation. Packing and crating; weighing and loading; and rail loading teams have been designated. The movement directive, movement plan, deployment standing operating procedures, and deployment operations order are available. The unit has officers or noncommissioned officers appointed as unit movement officer and alternate unit movement officer. The unit is deploying as part of a higher headquarters deployment. Equipment preparation is performed day or night under all environmental conditions. Some iterations of this task should be performed in MOPP4.

**TASK STANDARDS:** Vehicles and equipment to be deployed were prepared for deployment and loaded for movement to the aerial/seaport of embarkation in accordance with the deployment standing operating procedures, movement plan, and commander's guidance.

TASK STEPS AND PERFORMANCE MEASURES	GO	NO-GO
* 1. Commander directs vehicle and equipment preparation activities.		
<ul> <li>a. Identifies vehicles, equipment, and supplies to be deployed based on</li> </ul>		
movement directive; movement plan; deployment operations order; hig		
headquarters commander's guidance; and mission, enemy, troops, terr time available and civilian consideration.	rain-	
b. Identifies personnel, equipment, and vehicles scheduled to move to the	<u> </u>	
aerial/seaport of embarkation by road or rail by reviewing movement pl		
and higher headquarters commander's guidance.		
c. Designates a unit marshalling area.		
d. Designates storage areas for equipment not to be deployed.		
e. Coordinates with S4 for disposition of equipment not to be deployed or		
stored by the unit.  f. Provides unit leaders with disposition instructions for equipment not be	ina	
deployed.	ing	
g. Coordinates with S4 for transportation support to the aerial/seaport of		
embarkation.		
h. Inspects area to ensure all excess vehicles, equipment, and supplies h	ave	
been turned-in or placed in a designated holding area.		
<ul> <li>i. Notifies higher headquarters S2/S3 when vehicles and containers are loaded and ready to move.</li> </ul>		
loaded and ready to move.		
* 2. Unit Movement Officer (UMO) supervises vehicle and equipment preparation	n	
activities.		
a. Updates Automated Unit Equipment List (AUEL) to reflect vehicles,	nd	
equipment, and supplies to be deployed based on physical inventory a commander's guidance.	iiu	

TASK STEPS AND PERFORMANCE MEASURES	GO	NO-GO
b. Updates AUEL to reflect actual weights based on results of weighing and		
any dimensions beyond those listed in current technical publications for		
equipment table of organization and equipment line item number/index		
number.		
c. Inputs updated AUEL into the installation transportation office or field		
movement control element transportation coordinator automated command		
and control information system station.		
NOTE: When verified by the UMO, the updated AEUL becomes the deployment equipment list produced by the transportation coordinator automated command and		
control information system.		
d. Provides Unit Movement Coordinator (UMC) and/or S4 with information on		
oversize and overweight vehicles, equipment, and cargo requiring special		
handling.		
e. Coordinates with UMC for deployment equipment list, blocking, bracing,		
packing, crating, and tie-down material requirements lists; vehicle/rail		
loading plans and schedules; special hauling permit requests; military		
shipping labels; and convoy clearance requests produced by the		
transportation coordinator automated command and control information		
system.		
f. Coordinates with S4 for radio frequency tags for in-transit visibility of		
sensitive/classified cargo.		
g. Coordinates with S4 for packing materials, weighing scales, material		
handling equipment, containers, inserts, pallets, and other equipment		
preparation and loading materials.		
<ul> <li>h. Coordinates with S4 for customs inspection per unit standing operating procedures.</li> </ul>		
i. Provides unit leaders with deployment forms, shipping labels, and		
documents.		
j. Coordinates container pick-up with higher headquarters staff element.		
k. Provides special instructions to packing and crating teams.		
Provides container packing schedule to unit leaders.		
m. Identifies transportation support requirements by reviewing movement plan		
and current vehicle status reports.		
n. Coordinates with S4 for movement of vehicles and equipment to rail loading		
site.		
o. Provides rail loading plan to rail loading team chief.		
p. Provides rail loading team proper tools to conduct rail loadout.		
q. Coordinates with UMC for port call message and verification of movement		
plan aerial/seaport of embarkation requirements and procedures.		
r. Conducts risk assessment considering factors such as time, duration, and		
cargo to ensure the mission is completed safely. s. Briefs commander on status of preparation of vehicles and equipment for		
deployment.		
чартоуттели.		
* 3. Unit leaders supervise preparation of unit elements for deployment.		
a. Verify adequate space has been allowed for personnel items and secondary		
loads by reviewing loading plans.		
b. Revise loading plans.		
c. Monitor packing and loading for compliance with deployment standing		
operating procedures, movement plan, and UMO's instructions.		
d. Inspect area to ensure all equipment to be deployed has been packed		
and/or loaded. e. Inspect area to ensure all excess vehicles, equipment, and supplies have		
been turned-in or placed in a designated holding area.		
1 been turned in or placed in a designated notding area.	1	ı l

TASK STEPS AND PERFORMANCE MEASURES	GO	NO-GO
<ul><li>f. Inspect internal loads to ensure loads are secure and in compliance with loading plans.</li><li>g. Notify UMO of any load plan revisions.</li></ul>		
<ul> <li>* 4. UMO maintains an up-to-date AUEL.</li> <li>a. Conducts physical inventory of vehicles and equipment to be deployed to verify accuracy of AUEL.</li> <li>b. Revises AUEL.</li> <li>c. Submits AUEL changes to UMC.</li> </ul>		
<ol> <li>Packing and crating teams prepare equipment for deployment.         <ul> <li>a. Pack containers in accordance with load plans, deployment equipment list, and UMO's instructions.</li> <li>b. Pack hazardous materials in accordance with deployment standing operating procedures, UMO's instructions, and applicable publications.</li> <li>c. Prepare container packing lists and shipping documents in accordance with UMO's instructions, and applicable publications.</li> <li>d. Distribute container packing lists and shipping documents in accordance with UMO's instructions, and applicable publications.</li> <li>e. Place military shipping labels and designated markings on containers in accordance with movement plan, deployment standing operating procedures, and UMO's instructions.</li> <li>f. Assist container pick-up crew in loading operations.</li> <li>g. Employ safety procedures.</li> <li>h. Employ environmental stewardship protective procedures.</li> </ul> </li> <li>6. Prepare vehicles, equipment, and personal gear for deployment.</li> </ol>		
<ul> <li>a. Place equipment not being deployed in designated storage area in accordance with movement plan and commander's instructions.</li> <li>b. Turn-in excess vehicles, equipment, and supplies to supply sergeant in accordance with deployment standing operating procedures and/or commander's instructions.</li> <li>c. Pack personal gear in accordance with movement plan.</li> <li>d. Mark and/or tag vehicles, equipment, and personal gear in accordance with deployment standing operating procedures, movement plan, and UMO's instructions.</li> <li>e. Place military shipping labels on vehicles and equipment in accordance with movement plan and UMO's instructions.</li> <li>f. Move equipment to be packed in containers, to the container packing area.</li> <li>g. Load vehicles in accordance with deployment standing operating procedures, movement plan, load plans, and UMO's instructions.</li> <li>h. Move vehicles to designated area for marshaling or rail loading site.</li> <li>i. Employ safety procedures.</li> </ul>		
<ol> <li>Weighing and marking team weighs and marks vehicles for deployment.         <ul> <li>Sets up weighing and marking area in designated area.</li> <li>Guides vehicles onto scales as they arrive.</li> <li>Identifies vehicle gross weight.</li> <li>Identifies vehicle axle weights (air movement only).</li> <li>Computes vehicle center of balance based on axle weights (air movement only).</li> <li>Marks center of balance on vehicles in accordance with FM 55-12 (air movement only).</li> <li>Reports gross weights for each deploying vehicle to UMO.</li> <li>Tears down weighing and marking area.</li> </ul> </li> </ol>		

TASK STEPS AND PERFORMANCE MEASURES	GO	NO-GO
<ul> <li>Returns vehicle weighing scales in accordance with UMO or owning facility officials' instructions.</li> </ul>		
<ul> <li>* 8. Rail loading team officer/noncommissioned officer in charge supervises rail loading activities.</li> <li>a. Conducts safety briefing for all unit personnel at the rail loading site.</li> <li>b. Coordinates with UMO for rail loading plans.</li> <li>c. Coordinates with installation UMC to identify special rail loading</li> </ul>		
requirements.  d. Verifies the presence of all rail guards by conducting roll call.  e. Verifies the presence of manifested vehicles and equipment by conducting physical inventory.  f. Inspects vehicles and equipment for military shipping labels and proper		
markings. g. Provides a cargo manifest to conductor. h. Notifies commander when rail loading is complete. i. Enforces safety procedures. j. Enforces environmental stewardship protection procedures.		
<ul> <li>9. Rail loading team performs rail loading.</li> <li>a. Stages vehicles in accordance with rail loading plan.</li> <li>b. Loads vehicles and equipment on railcars in accordance with rail loading plan and UMO's instructions.</li> <li>c. Secures vehicles and equipment in accordance with rail loading plan and UMO's instructions.</li> <li>d. Notifies rail loading team chief when rail loading is complete.</li> <li>e. Employs safety procedures.</li> <li>f. Employs environmental stewardship procedures.</li> </ul>		

TASK PERFORMANCE / EVALUATION SUMMARY BLOCK							
ITERATION	1	2	3	4	5	М	TOTAL
TOTAL TASK STEPS EVALUATED							
TOTAL TASK STEPS "GO"							
TRAINING STATUS "GO"/"NO-GO"							

<sup>&</sup>quot;\*" indicates a leader task step.

Task Number	Task Title	References
551-88N-0002(SL2)	Prepare for Unit Movement	STP 21-24-SMCT
551-88N-0003(SL4)	Plan Unit Move	STP 21-24-SMCT
551-88N-0004(SL3)	Coordinate Unit Movement	STP 21-24-SMCT
850-001-2000(SL2)	Employ Accident Prevention Measures and	STP 21-24-SMCT
	Risk Mgt Process	
850-001-3001(SL3)	Control Mission Safety Hazard	STP 21-24-SMCT
850-001-4001(SL4)	Integrate Risk Mgt Into Platoon	STP 21-24-SMCT

# SUPPORTING COLLECTIVE TASKS: NONE

# **OPFOR TASKS AND STANDARDS: NONE**

**ELEMENTS: ANAL & CTRL ELEM HQ** 

**COMPANY** 

COMPANY HEADQUARTERS

SVC SPT PLT HQ CE/IEW MAINT PLT HQ

**TASK:** Prepare Unit for Nontactical Move (63-2-8007.34-0001)

(FM 55-30) (FM 55-10) (HANDBOOK REF 97-1)

**ITERATION:** 1 2 3 4 5 M (Circle)

COMMANDER/LEADER ASSESSMENT: T P U (Circle)

**CONDITIONS:** The unit receives a movement directive to move to the aerial/seaport of embarkation for deployment to an overseas site. Routes, scheduled halts, and logistics and administrative support are available in accordance with the movement plan. Higher headquarters has an advanced party at the aerial/seaport of embarkation and the advance party has conducted a route reconnaissance. The convoy, serial, and march commanders have been designated. Security for the move has been coordinated. The movement directive, movement plan, port call message, load plans, and strip maps are available. Vehicles are loaded and staged for movement in a designated area. The unit has an officer/noncommissioned officer appointed as unit movement officer and alternate unit movement officer. The unit is deploying as part of a higher headquarters deployment. Preparation for movement is performed day or night under all environmental conditions. Some iterations of this task should be performed in MOPP4.

**TASK STANDARDS:** Unit was ready to cross the start point no later than the time prescribed in the movement directive.

TASK STEPS AND PERFORMANCE MEASURES	GO	NO-GO
* 1. Unit movement officer supervises preparation for movement to Aerial/Seaport of Embarkation (A/SPOE).		
a. Coordinates with higher headquarters staff personnel to verify movement plan information for accuracy.		
<ul> <li>b. Computes travel time and distance from proposed start point to release point.</li> </ul>		
<ul> <li>c. Compares travel time and start time to verify company will arrive at A/SPOE in accordance with port call message.</li> </ul>		
d. Inspects vehicles and equipment for proper markings, and military shipping labels in accordance with FM 55-9, FM 55-12, movement plan, and current instructions.		
<ul> <li>e. Notifies higher headquarters staff element that unit is ready to move using Force XXI Battle Command Brigade &amp; Below (FBCB2), radio, telephone, or messenger.</li> </ul>		
f. Briefs commander on preparations for movement.		
Unit prepares vehicles and equipment for movement to A/SPOE.     a. Performs before-operations preventive maintenance checks and services on all vehicles and equipment.		
<ul> <li>b. Corrects maintenance discrepancies within the operator's capabilities in accordance with applicable technical manual.</li> </ul>		
<ul> <li>Reports all maintenance deficiencies beyond operator's capability to immediate supervisor.</li> </ul>		
<ul><li>d. Corrects loading deficiencies in accordance with loading plan.</li><li>e. Recomputes vehicle center of balance (APOE only).</li></ul>		

TASK STEPS AND PERFORMANCE MEASURES	GO	NO-GO
<ul> <li>f. Re-marks center of balance on vehicle (APOE only).</li> <li>g. Marks vehicles for movement to A/SPOE in accordance with FM 55-12, FM 55-30, movement order, and unit movement officer's instructions.</li> <li>h. Places military shipping labels on vehicles and equipment in accordance with movement plan and unit movement officer's instructions.</li> <li>i. Employs safety procedures.</li> </ul>		
<ul> <li>* 3. Convoy, serial, and march commanders and leaders organize convoy for movement to A/SPOE.</li> <li>a. Assign vehicle positions with the heavier, slower vehicles placed first.</li> <li>b. Assign FBCB2 equipped vehicles as control vehicles.</li> <li>c. Assign recovery vehicle(s) positions, where they can move to disabled vehicles without disrupting convoy movement.</li> <li>d. Assign sufficient number of recovery vehicles and mechanics to trail party.</li> <li>e. Coordinate trail maintenance party with minimum quantities of petroleum, oil, lubricant supplies, and Class IX authorized stockage level/prescribed load list parts to support the convoy.</li> <li>f. Provide vehicle position listing with location of all vehicles to the trail party leader.</li> <li>g. Open FBCB2 and radio net(s) as specified in the movement plan.</li> </ul>		
<ul> <li>* 4. Convoy, serial, and march commanders and leaders conduct premovement inspections.</li> <li>a. Inspect personnel and their equipment for compliance with movement directive, movement plan, and commander's instructions.</li> <li>b. Inspect organizational equipment for accountability and serviceability.</li> <li>c. Inspect vehicles, trailers, and loads for serviceability, proper stowing, and security.</li> <li>d. Forward personnel and equipment status to unit headquarters and S2/S3.</li> </ul>		
* 5. Convoy commander conducts briefings for convoy personnel.  a. Provides strip maps to each vehicle driver. b. Briefs convoy chain of command. c. Briefs convoy route. d. Prescribes the rate of march and catch-up speeds. e. Briefs vehicle intervals. f. Identifies scheduled halts. g. Briefs safety, accident, and break-down procedures. h. Identifies location of maintenance support. i. Provides location and identification of destination. j. Briefs arm/hand signals, radio frequencies, and call signs.		
<ul> <li>6. Unit prepares to cross start point.</li> <li>a. Stages vehicles for convoy in accordance with convoy commander's instructions.</li> <li>b. Notifies march commander vehicles are ready to cross start point for convoy to A/SPOE using FBCB2, movement tracking system, radio, or messenger.</li> </ul>		

TASK PERFORMANCE / EVALUATION SUMMARY BLOCK							
ITERATION	1	2	3	4	5	M	TOTAL
TOTAL TASK STEPS EVALUATED							
TOTAL TASK STEPS "GO"							
TRAINING STATUS "GO"/"NO-GO"							

<sup>&</sup>quot;\*" indicates a leader task step.

Task Number	Task Title	References
071-329-1030(SL1)	Navigate from One Point on the Ground to Another Point While Mounted	STP 21-1-SMCT
091-CLT-3009(SL4)	Supervise Maintenance Operations	STP 21-24-SMCT
091-CLT-4029(SL2)	Supervise Preventive Maintenance Checks and Services (PMCS)	STP 21-24-SMCT
101-92Y-0006(SL2)	Inspect equipment for accountability, cleanliness, and serviceability	STP 21-24-SMCT
191-379-4407(SL2)	PLAN CONVOY SECURITY OPERATIONS	STP 21-24-SMCT
191-379-4412(SL2)	PLAN STRAGGLER CONTROL OPERATIONS	STP 21-24-SMCT
551-721-4326(SL4)	PERFORM DUTIES AS CONVOY COMMANDER	STP 21-24-SMCT
551-88M-0001(SL3)	Lead a Convoy Serial/March Unit	STP 21-24-SMCT
551-88M-0005(SL1)	Operate a Vehicle in a Convoy	STP 21-1-SMCT
551-88N-0002(SL2)	Prepare for Unit Movement	STP 21-24-SMCT
551-88N-0003(SL4)	Plan Unit Move	STP 21-24-SMCT
551-88N-0004(SL3)	Coordinate Unit Movement	STP 21-24-SMCT
850-001-2000(SL2)	Employ Accident Prevention Measures and Risk Mgt Process	STP 21-24-SMCT
850-001-3001(SL3)	Control Mission Safety Hazard	STP 21-24-SMCT
850-001-4001(SL4)	Integrate Risk Mgt Into Platoon	STP 21-24-SMCT

### SUPPORTING COLLECTIVE TASKS: NONE

### **OPFOR TASKS AND STANDARDS**

TASK: Conduct Air Attacks (34-OPFOR-1006)

**CONDITION:** OPFOR elements in the rear area have forwarded the coordinates of enemy facilities/elements. OPFOR aircraft have been dispatched to attack enemy installations or convoys.

**STANDARD:** Support sites, command and control facilities, and/or convoys were located. Attack runs on designated targets were conducted. Enemy equipment, supplies, and vehicles were destroyed and enemy personnel were killed.

**COMPANY HEADQUARTERS** 

SVC SPT PLT HQ CE/IEW MAINT PLT HQ

TASK: Perform Aerial Port of Embarkation Activities for Deployment (63-2-8010.34-0001)

(<u>FM 100-17</u>) (FM 55-10) (FM 55-12)

(FM 55-9) (HANDBOOK REF 97-1)

**ITERATION:** 1 2 3 4 5 M (Circle)

COMMANDER/LEADER ASSESSMENT: T P U (Circle)

**CONDITIONS:** The unit arrives at the aerial port of embarkation marshalling area for aerial deployment. Equipment and vehicles not deploying by air have been moved to the seaport of embarkation. Equipment to accompany troops by air is present. The installation transportation office or theater army movement control activity /movement control team has a unit movement coordinator and advance party at the aerial port of embarkation to assist in deployment activities. Transportation support is available. The deployment standing operating procedures, movement plan, port call message, and higher headquarters deployment operations order are available. The unit has a unit movement officer and alternate. The unit is deploying as part of a higher headquarters deployment. Aerial port of embarkation activities are performed day or night under all environmental conditions. Some iterations of this task should be performed in MOPP4.

**TASK STANDARDS:** Aerial port of embarkation activities were performed in accordance with deployment standing operating procedures, movement plan, departure airfield control group officials, and commander's instructions.

TASK STEPS AND PERFORMANCE MEASURES	GO	NO-GO
<ul> <li>* 1. Commander directs Aerial Port of Embarkation (APOE) activities.</li> <li>a. Notifies unit movement coordinator and Departure Airfield Control Group (DACG) officials that the unit has arrived at the APOE.</li> <li>b. Verifies APOE movement schedules, procedures, and requirements.</li> <li>c. Provides manifest of personnel and equipment to accompany troops and shipper's declaration of dangerous goods to higher headquarters for review by DACG or port movement control team</li> <li>d. Briefs unit on APOE duties and responsibilities.</li> <li>e. Directs unit to conduct final preparation of deploying vehicles and equipment.</li> <li>f. Conducts acceptance inspection of vehicles and equipment with DACG officials at the alert holding area.</li> <li>g. Directs unit to correct deficiencies noted during acceptance inspection.</li> <li>h. Transfers custody of equipment and cargo to DACG officials.</li> <li>i. Briefs the higher headquarters commander on status of APOE activities.</li> </ul>		
<ul> <li>* 2. Unit movement officer supervises APOE activities.</li> <li>a. Coordinates with DACG and/or supporting installation officials for transportation, maintenance, logistics, and other support.</li> <li>b. Coordinates with DACG officials to verify APOE movement schedules, procedures, and requirements.</li> <li>c. Coordinates with S4 representative to ensure adequate shoring, dunnage, and floor protection are on hand and readily available for loading.</li> <li>d. Verifies unit vehicles, equipment, cargo, and secondary loads are properly marked and prepared for airlift.</li> </ul>		

TASK STEPS AND PERFORMANCE MEASURES	GO	NO-GO
Coordinates with DACG to verify loading sequence of vehicles and equipment.		
<ul> <li>f. Verifies that deficiencies noted during DACG acceptance inspection have been corrected.</li> </ul>		
<ul> <li>g. Verifies the presence of all manifested personnel by conducting roll call.</li> <li>h. Provides verified personnel and cargo manifest to DACG at the alert holding area.</li> </ul>		
i. Provides load teams to load and tie down unit equipment.		
* 3. Supervise final preparation of vehicles, equipment, cargo, and personal gear for deployment.		
<ul> <li>a. Inspect vehicles, equipment, cargo, and personal gear for completeness, damage, and compliance with loading plans.</li> </ul>		
<ul> <li>Inspect vehicles, equipment, cargo, and personal gear for proper marking and documentation.</li> </ul>		
c. Inspect vehicles and cargo to ensure deficiencies noted during acceptance inspection have been corrected.		
<ul><li>d. Coordinate with the unit movement officer for maintenance assistance.</li><li>e. Enforce safety procedures.</li></ul>		
f. Enforce environmental stewardship procedures.		
4. Perform APOE marshalling activities.  a. Perform after operations preventive maintenance checks and services.  b. Notify supervisor of maintenance problems beyond operator's capability to repair.		
c. Conduct final preparation of vehicles and equipment. d. Adjust vehicle fuel levels in accordance with TM 38-250. e. Turn-in excess fuel.		
f. Correct deficiencies on vehicles, cargo, and personal gear. g. Correct deficiencies on placement of placards, labels, and certification documents on hazardous material. h. Move to APOE alert holding area. i. Employ safety procedures.		
<ul> <li>5. Perform APOE alert holding area activities.</li> <li>a. Correct deficiencies in shipping documents, markings, custom labels, and decontamination tags on vehicles and equipment.</li> <li>b. Drive vehicles to call forward area.</li> </ul>		
<ul> <li>6. Perform APOE passenger activities.</li> <li>a. Report to designated location for DACG safety and anti-terrorism briefing.</li> <li>b. Provide baggage detail to load unit baggage on aircraft.</li> <li>c. Complete security screen.</li> <li>d. Board aircraft.</li> </ul>		

TASK PERFORMANCE / EVALUATION SUMMARY BLOCK							
ITERATION	1	2	3	4	5	М	TOTAL
TOTAL TASK STEPS EVALUATED							
TOTAL TASK STEPS "GO"							
TRAINING STATUS "GO"/"NO-GO"							

<sup>&</sup>quot;\*" indicates a leader task step.

Task Number	Task Title	References
101-92Y-0006(SL2)	Inspect equipment for accountability, cleanliness, and serviceability	STP 21-24-SMCT
551-88N-0002(SL2)	Prepare for Unit Movement	STP 21-24-SMCT
551-88N-0003(SL4)	Plan Unit Move	STP 21-24-SMCT
551-88N-0004(SL3)	Coordinate Unit Movement	STP 21-24-SMCT
850-001-2000(SL2)	Employ Accident Prevention Measures and Risk Mgt Process	STP 21-24-SMCT
850-001-3001(SL3)	Control Mission Safety Hazard	STP 21-24-SMCT
850-001-4001(SL4)	Integrate Risk Mgt Into Platoon	STP 21-24-SMCT

### SUPPORTING COLLECTIVE TASKS: NONE

#### **OPFOR TASKS AND STANDARDS**

TASK: Conduct Air Attacks (34-OPFOR-1006)

**CONDITION:** OPFOR elements in the rear area have forwarded the coordinates of enemy facilities/elements. OPFOR aircraft have been dispatched to attack enemy installations or convoys.

**STANDARD:** Support sites, command and control facilities, and/or convoys were located. Attack runs on designated targets were conducted. Enemy equipment, supplies, and vehicles were destroyed and enemy personnel were killed.

TASK: Conduct Aerial Reconnaissance (34-OPFOR-1007)

**CONDITION:** OPFOR HQ requires intelligence on the location and identification of enemy elements. Aircraft is dispatched to take photographs and conduct a visual inspection of enemy area.

**COMPANY HEADQUARTERS** 

SVC SPT PLT HQ CE/IEW MAINT PLT HQ

TASK: Perform Aerial Port of Debarkation Activities for Deployment (63-2-8011.34-0001)

(FM 100-17) (FM 55-10) (FM 55-12)

(FM 55-9) (HANDBOOK REF 97-1)

**ITERATION**: 1 2 3 4 5 M (Circle)

COMMANDER/LEADER ASSESSMENT: T P U (Circle)

**CONDITIONS:** Aircraft carrying main body lands at the Aerial Port of Debarkation (APOD). The unit has advance party personnel at the APOD to assist the unit. Representatives from the unit advance party and arrival airfield control group meet the aircraft. Unit personnel assist in offloading vehicles. The arrival airfield control group has designated a holding area and a marshalling area for the unit to complete APOD activities. Transportation is available to move the unit to the marshalling area and theater staging base. The commander has designated an equipment reception team to travel to the seaport of debarkation to receive unit vehicles and equipment deployed by ship. The deployment standing operating procedures is available. APOD activities are performed day or night under all environmental conditions.

NOTE: The equipment reception team is an ad hoc group of personnel designated by the unit commander to receive the unit's equipment upon arrival at the port. Some iterations of this task should be performed in MOPP4.

**TASK STANDARDS:** Aerial port of debarkation activities were performed in accordance with deployment standing operating procedures, arrival airfield control group officials and commander's instructions.

TASK STEPS AND PERFORMANCE MEASURES	GO	NO-GO
* 1. Commander coordinates arrival of personnel.		
a. Coordinates with unit advance party and movement control team upon		
arrival for location of holding area, marshalling area, maintenance support,		
movement, security, and other special Aerial Port of Debarkation (APOD)		
requirements.		
b. Assembles unit in holding area.		
c. Directs unit leaders to establish security.		
d. Coordinates with higher headquarters or movement control team for		
transportation support to marshalling area.		
e. Coordinates with S2/S3 for tactical intelligence.		
f. Briefs unit leaders on tactical situation, security requirements, movement		
schedule, and any special requirements.		
g. Directs unit leaders to prepare unit for movement.		
* 2. Unit movement officer supervises unit movement activities at APOD.		
a. Coordinates with arrival airfield control group for offloading and movement		
schedules.		
<ul> <li>b. Briefs unit leaders on offloading and movement schedules.</li> </ul>		
c. Provides arrival airfield control group, supporting installation officials, and		
S2/S3 a copy of deployment equipment list.		
d. Coordinates with S2/S3 for convoy routes, maps, and timetable for road		
movements.		
e. Coordinates with S4 representatives for fuel and supplies for road		
movements.		1

TASK STEPS AND PERFORMANCE MEASURES	GO	NO-GO
f. Briefs commander on APOD activities.		
<ul> <li>* 3. Unit leaders supervise unit activities at APOD.</li> <li>a. Inspect personnel and weapons for accountability as they exit aircraft.</li> <li>b. Brief personnel on location of holding area, marshalling area, movement requirements, and special APOD requirements.</li> <li>c. Establish security in accordance with commander's instructions.</li> <li>d. Designate personnel to assist in offloading aircraft.</li> <li>e. Inspect personnel and personal gear at the holding area and marshalling area to ensure all personnel have arrived with required personal gear and baggage.</li> <li>f. Brief commander on unit activities at APOD.</li> <li>g. Enforce safety procedures.</li> <li>h. Enforce environmental stewardship procedures.</li> </ul>		
<ul> <li>4. Unit headquarters prepares soldiers for movement.</li> <li>a. Issues individual supplies as needed, such as ammunition, food, water, health, and comfort items.</li> <li>b. Coordinates with the arrival airfield control group for life support for unit personnel in the transit holding area.</li> <li>c. Maintains daily personnel accountability.</li> </ul>		
<ul> <li>5. Main body performs unit activities at the APOD. <ul> <li>a. Disembarks aircraft in accordance with loadmaster's instructions.</li> <li>b. Assembles in APOD holding area.</li> <li>c. Performs offloading activities.</li> <li>d. Performs security functions.</li> <li>e. Moves to APOD marshalling area.</li> <li>f. Performs security functions.</li> <li>g. Ensures all equipment and vehicles are offloaded and serviceable.</li> <li>h. Notifies unit leaders of vehicle and/or equipment deficiencies that can not be corrected.</li> <li>i. Reconfigures vehicles and cargo for road movement.</li> <li>j. Loads baggage on transportation for movement to holding area or main body area.</li> </ul> </li> </ul>		
<ul> <li>k. Fuels vehicles for convoy.</li> <li>l. Boards transportation for movement to seaport of debarkation holding area or main body area.</li> <li>m. Employs safety procedures.</li> <li>n. Employs environmental stewardship procedures.</li> </ul>		

TASK PERFORMANCE / EVALUATION SUMMARY BLOCK							
ITERATION	1	2	3	4	5	M	TOTAL
TOTAL TASK STEPS EVALUATED							
TOTAL TASK STEPS "GO"							
TRAINING STATUS "GO"/"NO-GO"							

<sup>&</sup>quot;\*" indicates a leader task step.

Task Number	Task Title	References
101-92Y-0006(SL2)	Inspect equipment for accountability, cleanliness, and serviceability	STP 21-24-SMCT
551-88N-0002(SL2)	Prepare for Unit Movement	STP 21-24-SMCT
551-88N-0004(SL3)	Coordinate Unit Movement	STP 21-24-SMCT
850-001-2000(SL2)	Employ Accident Prevention Measures and Risk Mgt Process	STP 21-24-SMCT
850-001-3001(SL3)	Control Mission Safety Hazard	STP 21-24-SMCT
850-001-4001(SL4)	Integrate Risk Mgt Into Platoon	STP 21-24-SMCT

### SUPPORTING COLLECTIVE TASKS: NONE

### **OPFOR TASKS AND STANDARDS**

TASK: Conduct Air Attacks (34-OPFOR-1006)

**CONDITION:** OPFOR elements in the rear area have forwarded the coordinates of enemy facilities/elements. OPFOR aircraft have been dispatched to attack enemy installations or convoys.

**STANDARD:** Support sites, command and control facilities, and/or convoys were located. Attack runs on designated targets were conducted. Enemy equipment, supplies, and vehicles were destroyed and enemy personnel were killed.

TASK: Conduct Aerial Reconnaissance (34-OPFOR-1007)

**CONDITION:** OPFOR HQ requires intelligence on the location and identification of enemy elements. Aircraft is dispatched to take photographs and conduct a visual inspection of enemy area.

**STANDARD:** Located and photographed enemy positions in assigned sectors, to include: support and storage bases and command and control facilities. Visual checks were conducted when possible. The enemy was not engaged. Priority Intelligence Requests and other Information Requirements were reported to OPFOR HQ.

TASK: Conduct Raid (34-OPFOR-1009)

**CONDITION:** OPFOR element has occupied an objective rally point and has orders to conduct a raid on a rear area base.

**STANDARD:** Enemy forces were surprised. Assaulted enemy support base and accomplished assigned tasks. Specified equipment and supplies were destroyed. Decisive engagement was avoided. All personnel were withdrawn from the area within the prescribed time. The collected intelligence data satisfied the Priority Intelligence Requirements.

**COMPANY HEADQUARTERS** 

SVC SPT PLT HQ CE/IEW MAINT PLT HQ

TASK: Perform Seaport of Debarkation Activities for Deployment (63-2-8012.34-0001)

(<u>FM 100-17</u>) (FM 55-50) (HANDBOOK REF 97-1)

ITERATION: 1 2 3 4 5 M (Circle)

COMMANDER/LEADER ASSESSMENT: T P U (Circle)

**CONDITIONS:** Unit equipment and supercargoes have arrived at the Seaport of Debarkation (SPOD). The equipment reception team has been briefed on their duties and responsibilities. The battalion headquarters has deployed and the battalion commander/staff are located in the SPOD. A rail loading team has been designated. Transportation support is available and security is provided. The port support activity has designated an area for equipment to be inventoried and inspected as it is offloaded. Rail and road marshalling area have been designated for the unit to complete SPOD activities and prepare for movement to the theater staging base. Sufficient railcars and vehicles are available to move the unit to the theater staging base. The unit's main body is located in the theater staging base. The deployment standing operating procedures is available. SPOD activities are performed day or night under all environmental conditions. Some iterations of this task should be performed in MOPP4.

**TASK STANDARDS:** Seaport of debarkation activities were performed in accordance with deployment standing operating procedures and commander's guidance.

TASK STEPS AND PERFORMANCE MEASURES	GO	NO-GO
* 1. Equipment reception team directs unit activities at the Seaport of Debarkation		
(SPOD).		
<ul> <li>a. Coordinates with higher headquarters staff personnel and/or port support activity officials upon arrival for location of holding area, marshalling area, maintenance, logistics, movement support, security, and other special requirements.</li> </ul>		
<ul> <li>b. Coordinates with S4 and/or port support activity officials for needed support while at the SPOD.</li> </ul>		
c. Identifies amount of prepositioned stocks required by the unit.		
d. Assembles equipment reception team in holding area.		
e. Conducts acceptance inspection with port support activity officials.		
f. Notifies battalion commander and S4 of missing or damaged equipment.		
g. Assumes custody of equipment and cargo.		
h. Coordinates with S4 for transportation support to theater staging base.		
<ul> <li>i. Coordinates with S2/S3 and movement control team for movement schedules to the theater staging base.</li> </ul>		
<ul> <li>j. Verifies arrival, morale, and welfare of supercargoes.</li> </ul>		
<ul> <li>Reestablishes accountability and responsibility for supercargoes.</li> </ul>		
<ol> <li>Directs convoy and rail loading parties to proceed to rail loading or road convoy marshalling area.</li> </ol>		
<ul> <li>m. Monitors preparation of equipment for road convoy or rail movement to ensure compliance with tactical standing operating procedures.</li> </ul>		
n. Briefs unit leaders on SPOD requirements.		
o. Advises unit commander and battalion representative on SPOD activities.		
* 2. Unit movement officer supervises unit activities at SPOD.		

TASK STEPS AND PERFORMANCE MEASURES	GO	NO-GO
<ul> <li>a. Coordinates with S4 to identify offloading schedules, location of holding area and marshalling area, location of prepositioned vehicles and materiel, and other SPOD information.</li> <li>b. Briefs personnel on offloading schedules, drawing prepositioned vehicles and materiel, special SPOD requirements, and location of marshalling area.</li> <li>c. Coordinates with S2/S3 to identify equipment, loading times and sites, and unit loading requirements to prepare designated equipment for rail movement to theater staging base.</li> <li>d. Coordinates with S2/S3 for convoy routes, maps, tactical intelligence, and timetable for road move to theater staging base.</li> <li>e. Coordinates with S4 for fuel, ammunition, and supplies for road move to theater staging base.</li> <li>f. Provides rail loading plan to rail loading team chief.</li> <li>g. Monitors rail loading procedures to ensure compliance with movement control team's instructions.</li> <li>h. Monitors preparation of equipment for road convoy to ensure compliance with tactical standing operating procedures.</li> <li>i. Briefs equipment reception party on rail loading and convoy requirements.</li> <li>j. Briefs commander on SPOD activities.</li> <li>k. Enforces safety procedures.</li> <li>l. Enforces environmental stewardship procedures.</li> </ul>		
<ul><li>3. Supercargoes perform SPOD activities.</li><li>a. Disembark ship.</li><li>b. Report to equipment reception team for instructions.</li></ul>		
<ul> <li>4. Equipment reception team performs equipment reception activities. <ul> <li>a. Offloads vehicles.</li> <li>b. Inspects equipment to be sure it is operational.</li> <li>c. Moves vehicles and materiel from prepositioned locations to rail or convoy marshalling area.</li> <li>d. Moves unit vehicles and cargo to SPOD rail or convoy marshalling area.</li> <li>e. Performs before-operations preventive maintenance checks and services on all vehicles and equipment.</li> <li>f. Corrects all vehicle and equipment discrepancies within the operator's capabilities.</li> <li>g. Reports all deficiencies beyond operator's capability to immediate supervisor.</li> <li>h. Reconfigures vehicles and cargo for road movement.</li> <li>i. Fuels vehicles for convoy to theater staging base.</li> <li>j. Draws weapons, ammunition, and other tactical supplies from S4.</li> <li>k. Notifies unit movement officer that vehicles are offloaded and operational.</li> <li>l. Employs safety procedures.</li> <li>m. Employs environmental stewardship procedures.</li> </ul> </li> </ul>		
<ul> <li>* 5. Rail loading team chief supervises rail loading activities.</li> <li>a. Coordinates with unit movement officer for rail loading plans.</li> <li>b. Coordinates with unit movement officer to identify special rail loading requirements.</li> <li>c. Verifies the presence of all rail guards by conducting roll call.</li> <li>d. Verifies the presence of manifested vehicles and equipment by conducting physical inventory.</li> <li>e. Provides a copy of the personnel and cargo manifest to conductor.</li> <li>f. Notifies commander when rail loading is completed.</li> <li>g. Enforces safety procedures.</li> </ul>		

TASK STEPS AND PERFORMANCE MEASURES	GO	NO-GO
6. Rail loading team performs rail loading.  a. Stages vehicles.  b. Loads vehicles and equipment on railcar.  c. Secures vehicles and equipment.  d. Notifies rail loading team chief when rail loading is completed.  e. Employs safety procedures.		

TASK PERFORMANCE / EVALUATION SUMMARY BLOCK							
ITERATION	1	2	3	4	5	M	TOTAL
TOTAL TASK STEPS EVALUATED							
TOTAL TASK STEPS "GO"							
TRAINING STATUS "GO"/"NO-GO"							

<sup>&</sup>quot;\*" indicates a leader task step.

Task Number	Task Title	References
101-92Y-0006(SL2)	Inspect equipment for accountability,	STP 21-24-SMCT
	cleanliness, and serviceability	
551-88N-0002(SL2)	Prepare for Unit Movement	STP 21-24-SMCT
551-88N-0004(SL3)	Coordinate Unit Movement	STP 21-24-SMCT

### SUPPORTING COLLECTIVE TASKS: NONE

### **OPFOR TASKS AND STANDARDS**

TASK: Conduct Air Attacks (34-OPFOR-1006)

**CONDITION:** OPFOR elements in the rear area have forwarded the coordinates of enemy facilities/elements. OPFOR aircraft have been dispatched to attack enemy installations or convoys.

**STANDARD:** Support sites, command and control facilities, and/or convoys were located. Attack runs on designated targets were conducted. Enemy equipment, supplies, and vehicles were destroyed and enemy personnel were killed.

TASK: Conduct Aerial Reconnaissance (34-OPFOR-1007)

**CONDITION:** OPFOR HQ requires intelligence on the location and identification of enemy elements. Aircraft is dispatched to take photographs and conduct a visual inspection of enemy area.

**COMPANY HEADQUARTERS** 

SVC SPT PLT HQ CE/IEW MAINT PLT HQ

TASK: Prepare Equipment Reception Team for Tactical Road March (63-2-8013.34-0001)

(FM 100-14) (FM 55-10) (FM 63-2-2)

(HANDBOOK REF 97-1)

**ITERATION:** 1 2 3 4 5 M (Circle)

COMMANDER/LEADER ASSESSMENT: T P U (Circle)

**CONDITIONS:** The unit has received a movement order from S2/S3 to move from the seaport of debarkation marshaling area to the theater staging base or tactical assembly area. The unit's vehicles have been offloaded and are operational. Movement can occur in a field or military operations on urbanized terrain environment. The movement control team has provided routes of march and a movement schedule. Area reconnaissance and coordination for fire support and medical evacuation support has been accomplished by S2/S3. Higher headquarters and unit tactical standing operating procedures are available. The unit march commander has been designated. Strip maps are provided by higher headquarters staff element. Some iterations of this task should be performed in MOPP4.

**TASK STANDARDS:** Equipment reception team was ready to cross start point no later than time prescribed in movement order.

TASK STEPS AND PERFORMANCE MEASURES	GO	NO-GO
Equipment reception team prepares vehicles and equipment.     a. Removes all unit identification markings on vehicles.     b. Covers all reflective surfaces of all vehicles or cargo with available materials.     c. Hardens all vehicles using sandbags and/or other authorized materials.     d. Places antennas at lowest height.     e. Turns radio volume and squelch to lowest operational setting consistent with operational requirements.     f. Sets squelch setting "on" and call-light "off" when operating at night.		
g. Attaches radio frequency tags to vehicles.		
<ul> <li>* 2. Convoy commander and leaders organize convoy.</li> <li>a. Assign vehicle positions with the heavier, slower vehicles placed first.</li> <li>b. Assign Force XXI battle command brigade &amp; below equipped vehicles as control vehicles without setting a pattern.</li> <li>c. Assign recovery vehicle(s) positions where they can move to disabled vehicles without disrupting convoy movement.</li> <li>d. Assign hardened vehicle(s) with crew-served weapons interspersed throughout the convoy.</li> <li>e. Assign passenger locations where all unit personnel have a position and semi-automatic and automatic weapons are alternated throughout the convoy to cover front, rear, and flanks.</li> <li>f. Assign soldiers to air guard duties with specific search sectors covering 360 degrees.</li> <li>g. Request sufficient number of recovery vehicles and mechanics to assign to trail party element.</li> <li>h. Provide vehicle position listing with locations of all vehicles to the trail party leader.</li> </ul>		

TASK STEPS AND PERFORMANCE MEASURES	GO	NO-GO
<ul> <li>i. Open Force XXI battle command brigade &amp; below and radio net(s).</li> </ul>		
<ul> <li>* 3. March commander and leaders conduct premovement inspections.</li> <li>a. Inspect personnel and equipment for compliance with commander's guidance.</li> <li>b. Inspect organizational equipment for accountability and serviceability.</li> <li>c. Inspect vehicles, trailers, and loads for serviceability, proper stowing, and security.</li> <li>d. Forward personnel and equipment status to commander and higher headquarters staff element.</li> </ul>		
* 4. Convoy commander conducts briefings for convoy personnel.  a. Provides strip maps to each vehicle driver.  b. Briefs convoy chain of command.  c. Briefs convoy route.  d. Prescribes the rate of march and catch-up speeds.  e. Briefs vehicle intervals.  f. Identifies scheduled halts, to include convoy support centers.  g. Briefs safety, accident, and breakdown procedures.  h. Briefs immediate action security measures.  i. Briefs blackout condition procedures.  j. Identifies location of medical support.  k. Identifies location of maintenance support.  l. Provides location and identification of destination.  m. Briefs arm and hand signals.  n. Briefs radio frequencies and call signs for control personnel, fire support elements, and medical evacuation support.		
<ol> <li>Equipment reception team prepares to cross start point.         <ul> <li>a. Positions all vehicles in accordance with convoy commander's instructions.</li> <li>b. Clears all individual and crew-served weapons.</li> <li>c. Posts air guards in positions designated by march commander.</li> <li>d. Posts security guards to maintain 360-degree surveillance.</li> <li>e. Forwards movement readiness report to S2/S3 using Force XXI battle command brigade &amp; below, radio, or messenger.</li> </ul> </li> </ol>		

TASK PERFORMANCE / EVALUATION SUMMARY BLOCK							
ITERATION	1	2	3	4	5	М	TOTAL
TOTAL TASK STEPS EVALUATED							
TOTAL TASK STEPS "GO"							
TRAINING STATUS "GO"/"NO-GO"							

<sup>&</sup>quot;\*" indicates a leader task step.

Task Number	Task Title	References
551-88N-0002(SL2)	Prepare for Unit Movement	STP 21-24-SMCT
551-88N-0004(SL3)	Coordinate Unit Movement	STP 21-24-SMCT
850-001-2000(SL2)	Employ Accident Prevention Measures and	STP 21-24-SMCT
	Risk Mgt Process	

### SUPPORTING COLLECTIVE TASKS: NONE

### **OPFOR TASKS AND STANDARDS**

TASK: Conduct Air Attacks (34-OPFOR-1006)

**CONDITION:** OPFOR elements in the rear area have forwarded the coordinates of enemy facilities/elements. OPFOR aircraft have been dispatched to attack enemy installations or convoys.

**STANDARD:** Support sites, command and control facilities, and/or convoys were located. Attack runs on designated targets were conducted. Enemy equipment, supplies, and vehicles were destroyed and enemy personnel were killed.

TASK: Conduct Aerial Reconnaissance (34-OPFOR-1007)

**CONDITION:** OPFOR HQ requires intelligence on the location and identification of enemy elements. Aircraft is dispatched to take photographs and conduct a visual inspection of enemy area.

**ELEMENTS: ANAL & CTRL ELEM HQ** 

**COMPANY** 

**COMPANY HEADQUARTERS** 

SVC SPT PLT HQ CE/IEW MAINT PLT HQ

TASK: Perform Redeployment Personnel and Administrative Actions (63-2-8014.34-0001)

(<u>FM 100-17</u>) (HANDBOOK REF 97-1)

TERATION: 1 2 3 4 5 M (Circle)

COMMANDER/LEADER ASSESSMENT: T P U (Circle)

**CONDITIONS:** The unit is located in the tactical assembly area and receives a warning order to redeploy to home station. Some personnel and administrative actions are initiated in the tactical assembly area and completed in the redeployment assembly area. The unit is redeploying as part of a higher headquarters redeployment. The S1 has provided a soldier readiness processing schedule to the commander. The S1 has coordinated for area support group contact team support. The redeployment movement plan is available. The unit has a unit movement officer. Preparation activities for redeployment are performed day or night under all environmental conditions. Some iterations of this task should be performed in MOPP4.

**TASK STANDARDS:** Redeployment soldier readiness processing activities were accomplished in accordance with redeployment movement plan, S1 soldier readiness processing schedule, and commander's guidance.

TASK STEPS AND PERFORMANCE MEASURES	GO	NO-GO
<ul> <li>* 1. Commander directs personnel and administrative redeployment activities.</li> <li>a. Coordinates with S1 to identify personnel and administrative requirements for redeployment.</li> <li>b. Designates higher headquarters advance party representatives and seaport of embarkment team.</li> <li>c. Briefs unit leaders on personnel and administrative requirements for redeployment.</li> </ul>		
<ul> <li>d. Provides personnel and administrative processing schedule to unit headquarters.</li> <li>e. Directs the unit headquarters to develop a unit personnel and administrative processing schedule.</li> <li>f. Forwards list of personnel unable to redeploy to S1.</li> <li>g. Forwards list of personnel redeploying as individuals.</li> <li>h. Directs personnel to complete personnel and administrative requirements for redeployment.</li> <li>i. Approves award and decoration recommendations.</li> <li>j. Coordinates with S1 for personnel and administrative support.</li> <li>k. Briefs higher headquarters commander on status of personnel and administrative actions.</li> </ul>		
<ul> <li>2. Headquarters supervises redeployment personnel and administrative actions.</li> <li>a. Develops unit personnel and administrative processing schedule based on the redeployment movement plan, S1 soldier readiness processing schedule, and commander's guidance.</li> <li>b. Distributes unit personnel and administrative processing schedule to platoons and sections.</li> </ul>		

TASK STEPS AND PERFORMANCE MEASURES	GO	NO-GO
c. Monitors personnel and administrative processing to ensure personnel		
complete actions.		
<ul> <li>d. Verifies redeployment records are updated prior to soldier's departure from</li> </ul>		
theater.		
Headquarters performs personnel redeployment processing functions.		
a. Identifies course of action for soldiers not eligible for redeployment, to		
include temporary gaining command, transfer procedures, and		
administrative requirements.		
<ul> <li>b. Provides list of soldiers eligible and not eligible for redeployment.</li> </ul>		
<ul> <li>c. Provides redeploying soldiers medical, dental, and personnel records for redeployment processing.</li> </ul>		
d. Provides necessary forms to unit personnel for redeployment processing.		
e. Dispatches all soldiers updated records back to the unit's home station		
before soldiers depart.		
<ul> <li>f. Sends records to home station on different conveyance as soldiers.</li> </ul>		
<ul> <li>g. Completes personnel and administrative requirements for deployment.</li> </ul>		
h. Prepares passenger manifest.		
<ol> <li>Processes recommendations for decorations and awards.</li> </ol>		
<ul> <li>j. Completes evaluation reports for eligible soldiers who are scheduled to</li> </ul>		
redeploy individually.		
<ul> <li>k. Inputs status changes and other actions to pay and personnel systems.</li> </ul>		
<ol> <li>Coordinates with the S1for personnel and administrative support.</li> </ol>		
m. Briefs commander on personnel and administrative actions.		
* 4. Supervise personnel and administrative actions.		
<ul> <li>a. Direct personnel to complete personnel and administrative actions.</li> </ul>		
<ul> <li>b. Monitor personnel and administrative processing to ensure personnel</li> </ul>		
complete all administrative actions.		
c. Submit performance reports, award and decoration recommendations, and		
other personnel actions to the commander for approval/certification.		
<ul> <li>d. Coordinate with unit headquarters for personnel and administrative support.</li> </ul>		
<ul> <li>Submit records and reports to unit headquarters in accordance with the</li> </ul>		
redeployment movement plan.		
f. Brief commander on personnel and administrative actions.		
<ul> <li>g. Brief personnel on personnel and administrative requirements.</li> </ul>		

TASK PERFORMANCE / EVALUATION SUMMARY BLOCK							
ITERATION	1	2	3	4	5	M	TOTAL
TOTAL TASK STEPS EVALUATED							
TOTAL TASK STEPS "GO"							
TRAINING STATUS "GO"/"NO-GO"							

<sup>&</sup>quot;\*" indicates a leader task step.

Task Number	Task Title	References
805C-PAD-2044(SL2	Recommend Individual for Award and/or	STP 21-24-SMCT
	Decoration	
805C-PAD-2461(SL2	Maintain Accountability of Personnel (Status	STP 21-24-SMCT
	Report)	

### SUPPORTING COLLECTIVE TASKS: NONE

#### **OPFOR TASKS AND STANDARDS**

**TASK:** Conduct Aerial Reconnaissance (34-OPFOR-1007)

**CONDITION:** OPFOR HQ requires intelligence on the location and identification of enemy elements. Aircraft is dispatched to take photographs and conduct a visual inspection of enemy area.

COMPANY HEADQUARTERS ANAL & CTRL ELEM HQ SVC SPT PLT HQ CE/IEW MAINT PLT HQ

**TASK:** Perform Redeployment Training Activities (63-2-8015.34-0001)

(<u>FM 100-17</u>) (HANDBOOK REF 97-1)

ITERATION: 1 2 3 4 5 M (Circle)

COMMANDER/LEADER ASSESSMENT: T P U (Circle)

**CONDITIONS:** The unit is preparing for redeployment to home station. Sufficient time exists for the unit to conduct redeployment training. Training support is available to train unit personnel in customs, US Department of Agriculture, and other redeployment requirements. Training is conducted in the tactical assembly area/redeployment assembly area. The redeployment movement plan, higher headquarters redeployment operations order, and training records are available. The unit has a movement officer and alternate. The unit is redeploying as part of a higher headquarters redeployment. Redeployment training activities are performed day or night under all environmental conditions. Some iterations of this task should be performed in MOPP4.

**TASK STANDARDS:** Redeployment training was accomplished in accordance with the training schedule and commander's guidance.

TASK STEPS AND PERFORMANCE MEASURES	GO	NO-GO
<ul> <li>* 1. Commander directs redeployment training activities.</li> <li>a. Identifies redeployment training requirements by reviewing the redeployment movement plan and higher headquarters redeployment operations order in coordination with the higher headquarters staff personnel.</li> <li>b. Directs training officer to develop a unit training schedule to correct training deficiencies.</li> <li>c. Designates personnel to receive redeployment training.</li> <li>d. Briefs higher headquarters commander on status of redeployment training.</li> <li>e. Completes verification statement and checklists indicating the status of the unit.</li> </ul>		
<ul> <li>* 2. Training officer/noncommissioned officer supervises redeployment training activities.</li> <li>a. Develops training schedule based on redeployment operations order, specialized training requirements identified by higher headquarters, and commander's guidance.</li> <li>b. Coordinates with S2/S3 for training support.</li> <li>c. Provides training schedule to S2/S3 and unit leaders.</li> <li>d. Provides stress control and family support reorientation briefings and higher headquarters directives.</li> <li>e. Ensures appropriate training is provided to personnel.</li> <li>f. Briefs commander on status of redeployment training.</li> </ul>		
<ul> <li>* 3. Perform redeployment training activities.</li> <li>a. Coordinate with unit movement officer for required training support.</li> <li>b. Conduct training in accordance with training schedule.</li> <li>c. Annotate training results on individual and team training records.</li> </ul>		

TASK PERFORMANCE / EVALUATION SUMMARY BLOCK							
ITERATION	1	2	3	4	5	M	TOTAL
TOTAL TASK STEPS EVALUATED							
TOTAL TASK STEPS "GO"							
TRAINING STATUS "GO"/"NO-GO"							

<sup>&</sup>quot;\*" indicates a leader task step.

Task Number	Task Title	References
805C-PAD-1245(SL4	Support Unit And Family Readiness Through	STP 21-24-SMCT
	The Army Family Team Building (AFTB)	
	Program	
805C-PAD-2461(SL2	Maintain Accountability of Personnel (Status Report)	STP 21-24-SMCT

### SUPPORTING COLLECTIVE TASKS: NONE

### **OPFOR TASKS AND STANDARDS**

TASK: Conduct Aerial Reconnaissance (34-OPFOR-1007)

**CONDITION:** OPFOR HQ requires intelligence on the location and identification of enemy elements. Aircraft is dispatched to take photographs and conduct a visual inspection of enemy area.

**ELEMENTS: CE/IEW MAINT PLT HQ** 

SVC SPT PLT HQ

**COMPANY** 

**COMPANY HEADQUARTERS** 

**TASK:** Perform Redeployment Supply Activities (63-2-8016.34-0001)

(FM 100-17) (HANDBOOK REF 97-1)

**ITERATION:** 1 2 3 4 5 M (Circle)

COMMANDER/LEADER ASSESSMENT: T P U (Circle)

**CONDITIONS:** The unit is preparing for redeployment to home station. Vehicles, equipment, and supplies are available to resupply units redeploying. Redeployment supply activities are accomplished in the tactical assembly area and redeployment assembly area. The tactical standing operating procedure, redeployment movement plan, and higher headquarters redeployment operations order are available. The unit is redeploying as part of a higher headquarters deployment. Redeployment supply activities are performed day or night under all environmental conditions. Some iterations of this task should be performed in MOPP4.

**TASK STANDARDS:** Redeployment supply activities were accomplished in accordance with the redeployment movement plan, tactical standing operating procedures, higher headquarters redeployment operations order, and commander's guidance.

TASK STEPS AND PERFORMANCE MEASURES	GO	NO-GO
* 1. Commander directs redeployment supply activities.		
a. Identifies vehicles and equipment to be left in-country.		
<ul> <li>b. Identifies vehicles and equipment required to reconstitute the unit before or after redeployment.</li> </ul>		
<ul> <li>c. Coordinates with S4 for issue of vehicles, equipment, and supplies required to resupply the unit.</li> </ul>		
d. Identifies supplies and equipment needed to redeploy to home station by reviewing the redeployment movement plan, redeployment operations order, and coordination with S4.		
<ul> <li>e. Directs unit leaders to turn-in vehicles, ammunition, supplies, and equipment to be left in-country.</li> </ul>		
<ul> <li>f. Directs unit leaders to provide supply and equipment requests to supply section.</li> </ul>		
g. Directs supply section to turn-in excess supplies and equipment.		
<ul> <li>Inspects area and facilities to ensure excess vehicles, equipment, and supplies have been turned-in.</li> </ul>		
<ol> <li>Briefs higher headquarters commander on supply status.</li> </ol>		
2. Perform redeployment supply activities.		
<ul> <li>a. Identify shortages of vehicles, supplies, and equipment by conducting inventories and reviewing deployment equipment list.</li> </ul>		
<ul> <li>b. Identify shortages by inventorying organizational clothing and individual equipment.</li> </ul>		
c. Submit requests for vehicles, supplies, and equipment to supply section.		
3. Headquarters provides supply support.		
a. Provides a copy of the deployment equipment list to platoons and sections.		
b. Submits request for supplies and equipment to S4.		
c. Coordinates with S4 to resolve, cancel, or validate outstanding requisitions.	1	

TASK STEPS AND PERFORMANCE MEASURES	GO	NO-GO
<ul> <li>d. Submits changes of the "ship to" address to reflect home station address for all outstanding requisitions.</li> </ul>		
<ul> <li>e. Coordinates with commander or S4 for transportation and material handling equipment support to turn-in, pick-up, issue, and/or pack ammunition, equipment, and supplies.</li> </ul>		
<ul> <li>f. Coordinates with S4 for customs and US Department of Agriculture inspection schedule and procedures.</li> </ul>		
<ul> <li>g. Inspects issued vehicles and equipment for serviceability and completeness.</li> </ul>		
h. Issues vehicles, equipment, and supplies to appropriate platoons/sections.		
<ol> <li>Secures unissued supplies and equipment.</li> </ol>		
j. Turns in equipment, supplies, and hazardous material to designated facility.		
k. Briefs commander on supply status.		

TASK PERFORMANCE / EVALUATION SUMMARY BLOCK							
						TOTAL	
TOTAL TASK STEPS EVALUATED							
TOTAL TASK STEPS "GO"							
TRAINING STATUS "GO"/"NO-GO"							

<sup>&</sup>quot;\*" indicates a leader task step.

Task Number	Task Title	References
091-CLT-3009(SL4)	Supervise Maintenance Operations	STP 21-24-SMCT
091-CLT-4029(SL2)	Supervise Preventive Maintenance Checks and Services (PMCS)	STP 21-24-SMCT
101-92Y-0001(SL4)	Supervise Supply Activities	STP 21-24-SMCT

### SUPPORTING COLLECTIVE TASKS: NONE

### **OPFOR TASKS AND STANDARDS**

**TASK:** Conduct Aerial Reconnaissance (34-OPFOR-1007)

**CONDITION:** OPFOR HQ requires intelligence on the location and identification of enemy elements. Aircraft is dispatched to take photographs and conduct a visual inspection of enemy area.

**COMPANY HEADQUARTERS** 

SVC SPT PLT HQ CE/IEW MAINT PLT HQ ANAL & CTRL ELEM HQ

TASK: Prepare Vehicles and Equipment for Redeployment (63-2-8018.34-0001)

(<u>FM 100-17</u>) (HANDBOOK REF 97-1)

ITERATION: 1 2 3 4 5 M (Circle)

COMMANDER/LEADER ASSESSMENT: T P U (Circle)

**CONDITIONS:** The unit receives a movement directive to redeploy to home station. Preparation of vehicles and equipment for redeployment is performed in the tactical/redeployment assembly area and aerial/seaport of embarkation unit marshalling area. A railhead is available. Packing and crating; weighing and loading; vehicle and equipment cleaning; and rail loading teams have been designated. Transportation support, railcars, weighing scales, packing materials, material handling equipment, shipping containers, inserts, pallets and other equipment preparation and loading materials are available. The movement directive, redeployment movement plan and higher headquarters redeployment operations order are available. The unit has a Unit movement officer and alternate. The unit is redeploying as part of a higher headquarters redeployment. Equipment preparation is performed day or night under all environmental conditions. Some iterations of this task should be performed in MOPP4.

**TASK STANDARDS:** Vehicles and equipment were prepared for redeployment and loaded for movement to aerial/seaport of embarkation in accordance with the redeployment movement plan and commander's guidance.

TASK STEPS AND PERFORMANCE MEASURES	GO	NO-GO
<ul> <li>* 1. Commander directs vehicle and equipment preparation activities.</li> <li>a. Identifies equipment and supplies to be redeployed.</li> <li>b. Identifies personnel, equipment, and vehicles scheduled to move to the aerial/seaport of embarkation (A/SPOE) by road or rail.</li> <li>c. Designates a unit marshalling area.</li> <li>d. Coordinates with S2/S3 for US Department of Agriculture and customs contact team support.</li> <li>e. Coordinates with S4 for transportation support to A/SPOE.</li> <li>f. Inspects area to ensure all excess vehicles, equipment, and supplies have been turned-in.</li> <li>g. Notifies S2/S3 when vehicles and containers are loaded and ready to move.</li> </ul>		
<ul> <li>* 2. Unit movement officer supervises vehicle and equipment preparation activities. <ul> <li>a. Coordinates with theater army movement control activity/movement control team and the transportation coordinator's automated command &amp; control information system site for deployment equipment list, military shipping labels, and documents.</li> </ul> </li> <li>NOTE: If the unit did not deploy with a deployment equipment list produced by the transportation coordinator's automated command &amp; control information system, a deployment equipment list will be generated based on the unit property book and vehicle and secondary load lists.</li> <li>b. Updates automated unit equipment list (AUEL) to reflect vehicles, equipment, and supplies to be redeployed.</li> <li>c. Updates AUEL to reflect actual weights.</li> </ul>		

	TASK STEPS AND PERFORMANCE MEASURES	GO	NO-GO
d.	Inputs updated AUEL into the transportation coordinator's automated		
	command & control information system.		
e.	Provides theater army movement control activity/movement control team		
	and/or S4 with information on oversize and overweight vehicles, equipment,		
	and cargo requiring special handling.		
f.	Coordinates with transportation coordinator's automated command &		
	control information system site for deployment equipment list, blocking,		
	bracing, packing, crating, and tie-down material requirements lists;		
	vehicle/rail loading plans and schedules; special hauling permit requests;		
	military shipping labels; and convoy clearance requests.		
g.	Coordinates with S4 for packing materials, weighing scales, material		
J	handling equipment, containers, inserts, pallets, and other equipment		
	preparation and loading materials.		
h.	Coordinates with S4 for radio frequency tags for sensitive/classified cargo.		
	Coordinates with US Department of Agriculture and customs contact team		
	leaders for vehicle and equipment packing, loading, and cleaning		
	instructions early in the preparation process.		
i.	Provides unit leaders with a vehicle and equipment cleaning schedule.		
	Provides unit leaders with redeployment forms, shipping labels, and		
•••	documents.		
ı	Coordinates container pick-up with S4.		
	Provides special instructions to packing and crating teams.		
	Provides container packing schedule to unit leaders and customs contact		
	team.		
0	Identifies transportation support requirements.		
	Coordinates with S4 for movement of vehicles and equipment to rail loading		
ρ.	site.		
a	Provides rail loading plan to rail loading team chief.		
	Provides rail loading team proper tools to conduct rail loadout.		
	Coordinates with S4 or theater army movement control activity/movement		
0.	control team officials for port call message and verification of redeployment		
	movement plan A/SPOE requirements and procedures.		
t	Briefs commander on status of preparation of vehicles and equipment for		
ι.	deployment.		
	, ,		
	ervise preparation of unit elements for redeployment.		
a.	Verify adequate space has been allowed for personal items and secondary		
	loads by reviewing loading plans.		
b.	Revise loading plans.		
C.	Monitor packing and loading.		
d.	Direct personnel to deliver vehicles and equipment to the vehicle and		
	equipment cleaning site.		
e.	Monitor vehicle and equipment cleaning operations to ensure vehicles and		
	equipment are cleaned.		
f.	Inspect area to ensure all equipment to be redeployed has been packed		
	and/or loaded.		
g.	Inspect area to ensure all excess vehicles, equipment, and supplies have		
J	been turned-in.		
h.	Inspect internal loads to ensure loads are secure.		
	Notify unit movement officer of any load plan revisions.		
	Enforce safety procedures.		
	Enforce environmental stewardship protective procedures.		
	ement officer maintains an up-to-date AUEL.		
4. IVIOV	ement omeer maintains an up-to-date AUEL.		

TASK STEPS AND PERFORMANCE MEASURES	GO	NO-GO
<ul> <li>a. Conducts physical inventory of vehicles and equipment to be redeployed to verify accuracy of AUEL.</li> <li>b. Revises AUEL.</li> <li>c. Submits AUEL changes to theater army movement control activity/movement control team.</li> </ul>		
<ul> <li>5. Packing and crating teams prepare equipment for redeployment.</li> <li>a. Pack hazardous materials.</li> <li>b. Prepare container packing lists and shipping documents.</li> <li>c. Distribute container packing lists and shipping documents.</li> <li>d. Mark containers.</li> <li>e. Assist container pick-up crew in loading operations.</li> <li>f. Employ safety procedures.</li> <li>g. Employ environmental stewardship protective procedures.</li> </ul>		
<ul> <li>6. Vehicle and equipment cleaning team cleans vehicles and equipment for redeployment.</li> <li>a. Guides vehicles into cleaning site.</li> <li>b. Cleans vehicles and equipment.</li> <li>c. Reports completion of vehicle and equipment cleaning operations to unit movement officer.</li> </ul>		
<ol> <li>Prepare vehicles, equipment, and personal gear for redeployment.         <ul> <li>a. Turn in excess vehicles, equipment, and supplies to supply sergeant.</li> <li>b. Pack personal gear.</li> <li>c. Mark and/or tag personal gear and equipment.</li> <li>d. Move equipment to be packed in containers to the container packing area.</li> <li>e. Load vehicles.</li> <li>f. Place radio frequency tags on sensitive/classified cargo and/or vehicles.</li> <li>g. Deliver vehicles and equipment to the vehicle and equipment cleaning site.</li> <li>h. Move vehicles to marshalling area.</li> <li>i. Employ safety procedures.</li> <li>j. Employ environmental stewardship protective procedures.</li> </ul> </li> </ol>		
<ul> <li>8. Weighing and marking team weighs and marks vehicles for deployment.</li> <li>a. Sets up weighing and marking.</li> <li>b. Guides vehicles onto scales as they arrive.</li> <li>c. Identifies vehicle gross weight.</li> <li>d. Identifies vehicle axle weights (air movement only).</li> <li>e. Computes vehicle center of balance based on axle weights (air movement only).</li> <li>f. Marks center of balance on vehicles.</li> <li>g. Reports gross weights for each deploying vehicle to movement officer.</li> <li>h. Tears down weighing and marking area.</li> <li>i. Returns vehicle weighing scales.</li> </ul>		
<ol> <li>Prepare vehicles and equipment for movement to A/SPOE or rail loading site.         <ul> <li>a. Stage vehicles for convoy.</li> <li>b. Correct loading deficiencies.</li> <li>c. Recompute center of gravity (air movement only).</li> <li>d. Re-mark center of gravity on vehicles (air movement only).</li> <li>e. Mark vehicles for movement to A/SPOE.</li> <li>f. Place military shipping labels on vehicles and equipment.</li> <li>g. Move designated vehicles and equipment to the rail loading site.</li> <li>h. Prepare convoy for movement to A/SPOE.</li> </ul> </li> </ol>		

TASK STEPS AND PERFORMANCE MEASURES	GO	NO-GO
<ul> <li>i. Notify movement officer that vehicles are ready to cross start point for convoy to A/SPOE.</li> </ul>		
*10. Rail loading team supervises rail loading activities.		
<ul> <li>a. Conducts safety briefing for unit personnel at the rail loading site.</li> </ul>		
<ul> <li>b. Coordinates with unit movement officer for rail loading plans.</li> </ul>		
<ul> <li>c. Coordinates with unit movement officer to identify special rail loading requirements.</li> </ul>		
d. Verifies the presence of rail guards by conducting roll call.		
<ul> <li>e. Verifies the presence of manifested vehicles and equipment by conducting physical inventory.</li> </ul>		
f. Provides cargo manifest to conductor.		
<ul> <li>g. Inspects vehicles and equipment for military shipping labels and proper markings</li> </ul>		
h. Notifies commander when rail loading is complete.		
i. Enforces safety procedures.		
j. Enforces environmental stewardship protective procedures.		
11. Rail loading team performs rail loading.		
a. Stages vehicles.		
b. Loads vehicles and equipment on railcars.		
c. Secures vehicles and equipment.		
d. Notifies rail loading team loading is complete.		
e. Employs safety procedures.		
f. Employs environmental stewardship protective procedures.		

TASK PERFORMANCE / EVALUATION SUMMARY BLOCK							
ITERATION 1 2 3 4 5 M TOTAL						TOTAL	
TOTAL TASK STEPS EVALUATED							
TOTAL TASK STEPS "GO"							
TRAINING STATUS "GO"/"NO-GO"							

<sup>&</sup>quot;\*" indicates a leader task step.

Task Number	Task Title	References
091-CLT-3009(SL4)	Supervise Maintenance Operations	STP 21-24-SMCT
091-CLT-4029(SL2)	Supervise Preventive Maintenance Checks and Services (PMCS)	STP 21-24-SMCT
101-92Y-0006(SL2)	Inspect equipment for accountability, cleanliness, and serviceability	STP 21-24-SMCT
850-001-2000(SL2)	Employ Accident Prevention Measures and Risk Mgt Process	STP 21-24-SMCT

# SUPPORTING COLLECTIVE TASKS: NONE

## **OPFOR TASKS AND STANDARDS**

TASK: Conduct Aerial Reconnaissance (34-OPFOR-1007)

**CONDITION:** OPFOR HQ requires intelligence on the location and identification of enemy elements. Aircraft is dispatched to take photographs and conduct a visual inspection of enemy area.

**STANDARD:** Located and photographed enemy positions in assigned sectors, to include: support and storage bases and command and control facilities. Visual checks were conducted when possible. The enemy was not engaged. Priority Intelligence Requests and other Information Requirements were reported to OPFOR HQ.

TASK: Conduct Raid (34-OPFOR-1009)

**CONDITION:** OPFOR element has occupied an objective rally point and has orders to conduct a raid on a rear area base.

**STANDARD:** Enemy forces were surprised. Assaulted enemy support base and accomplished assigned tasks. Specified equipment and supplies were destroyed. Decisive engagement was avoided. All personnel were withdrawn from the area within the prescribed time. The collected intelligence data satisfied the Priority Intelligence Requirements.

**COMPANY HEADQUARTERS** 

SVC SPT PLT HQ CE/IEW MAINT PLT HQ

TASK: Perform Sea Port of Embarkation Activities for Redeployment (63-2-8019.34-0001)

(FM 100-17) (FM 55-10)

(FM 55-50) (HANDBOOK REF 97-1)

**ITERATION:** 1 2 3 4 5 M (Circle)

COMMANDER/LEADER ASSESSMENT: T P U (Circle)

CONDITIONS: The unit's wheeled-vehicle convoy crosses the release point in the Seaport of Embarkation (SPOE) marshalling area. The commander has designated a unit SPOE team. Commercial support is not available. The commander or SPOE team has notified higher headquarters and port support activity officials of the unit's arrival. Port support activity officials have requested unit vehicle operators' assistance in offloading unit vehicles deployed to the SPOE by rail. Transportation, maintenance, logistics, and equipment cleaning support is available. A SPOE sterile area has been designated. The redeployment movement plan/operations order are available. The unit is redeploying as part of a higher headquarters deployment and has a unit movement officer. A theater support command is in place and has assumed overall responsibility for all logistics in the theater, to include port operations. SPOE activities are performed day or night under all environmental conditions. Some iterations of this task should be performed in MOPP4.

**TASK STANDARDS:** Seaport of embarkation activities were performed in accordance with the redeployment movement plan and higher headquarters staff and port support activity officials' instructions.

TASK STEPS AND PERFORMANCE MEASURES	GO	NO-GO
* 1. Commander or Seaport of Embarkation team directs SPOE activities.		
a. Directs team to perform after-operations preventive maintenance checks and services on vehicles.		
b. Identifies transportation requirements for return to unit area.		
<ul> <li>c. Coordinates with theater support command for transportation, maintenance, and logistics support.</li> </ul>		
d. Coordinates with Port Support Activity (PSA) officials to verify SPOE movement schedules, procedures, safety guidelines, and requirements.		
<ul> <li>e. Briefs team leaders on SPOE movement schedules, procedures, and requirements.</li> </ul>		
f. Directs team to offload and inspect equipment arriving by rail.		
g. Coordinates with PSA to identify number of supercargoes authorized and the point of contact for supercargoes.		
h. Inspects supercargoes to ensure they are prepared for redeployment by sea movement, to include proper orders and equipment.		
i. Briefs supercargoes on boarding schedule and responsibilities.		
j. Conducts acceptance inspection of vehicles, equipment, and cargo.		
<ul> <li>k. Directs team to correct deficiencies noted during PSA acceptance inspection.</li> </ul>		
<ul> <li>I. Transfers custody of vehicles, equipment, and cargo to SPOE officials.</li> <li>m. Briefs the higher headquarters commander on status of SPOE activities.</li> </ul>		
Supercargoes perform SPOE activities.     a. Report to port commander's representative.		

TASK STEPS AND PERFORMANCE MEASURES	GO	NO-GO
<ul> <li>b. Perform SPOE activities.</li> <li>c. Coordinate with vessel point of contact for instructions on responsibilities and accommodations.</li> <li>d. Report to the customs inspector.</li> <li>e. Load baggage.</li> <li>f. Board ship.</li> </ul>		
<ul> <li>* 3. Unit movement officer coordinates SPOE activities.</li> <li>a. Coordinates with PSA officials to verify loading sequence of vehicles and equipment (ship stow plan).</li> <li>b. Monitors PSA acceptance inspection of vehicles and cargo to identify deficiencies.</li> <li>c. Coordinates with maintenance support for disposition of excess fuel, petroleum, oil, lubricant products, and maintenance support.</li> <li>d. Coordinates with PSA officials for vehicle cleaning support and location of SPOE sterile area.</li> <li>e. Inspects shipping documents and labels, markings, customs labels, and decontamination tags on vehicles and equipment for compliance with theater army movement control activity/movement control team, customs, and US Department of Agriculture officials' instructions.</li> <li>f. Coordinates with theater army movement control activity/movement control team, US Department of Agriculture and/or customs officials to correct deficiencies in shipping documents and labels, customs labels, and decontamination tags.</li> <li>g. Briefs commander on status of SPOE activities.</li> </ul>		
<ul> <li>* 4. Unit movement officer coordinates rail offloading. <ul> <li>a. Coordinates with PSA officials for rail offloading schedule and requirements.</li> <li>b. Designates personnel to assist in rail offloading activities.</li> <li>c. Briefs personnel designated to assist in rail offloading activities on schedule and requirements.</li> <li>d. Supervises rail offloading activities.</li> <li>e. Assumes custody of equipment deployed by rail by signing appropriate shipping documents.</li> <li>f. Notifies SPOE team leaders, equipment deployed by rail has arrived in the marshalling area.</li> <li>g. Briefs commander and/or SPOE team OIC on status of rail offloading activities.</li> </ul> </li> </ul>		
<ul> <li>5. SPOE team performs rail offloading operations.</li> <li>a. Reports to the railhead in accordance with unit movement officer's instructions.</li> <li>b. Offloads equipment from railcars in accordance with PSA officials' instructions.</li> <li>c. Moves equipment to SPOE marshalling area in accordance with PSA officials' instructions.</li> <li>d. Employs safety procedures.</li> </ul>		
<ul> <li>6. SPOE team performs SPOE marshalling area maintenance.</li> <li>a. Performs after-operations preventive maintenance checks and services in accordance with the redeployment movement plan and appropriate technical manuals.</li> <li>b. Notifies supervisor of maintenance problems beyond operator's capability.</li> <li>c. Checks vehicles, cargo, and personal gear for completeness, damage, proper markings and compliance with loading plans.</li> </ul>		

TASK STEPS AND PERFORMANCE MEASURES	GO	NO-GO
d. Conducts final preparation of vehicles and equipment in accordance with the redeployment movement plan.  e. Adjusts vehicle fuel levels in accordance with port call message and PSA officials and unit movement officer's instructions.  f. Turns in excess fuel and petroleum, oil, and lubricant products in accordance with unit movement officer's instructions.  g. Verifies placement of placards, labels, and certification documents on hazardous material in accordance with PSA officials and unit movement officer's instructions.  h. Corrects deficiencies on vehicles, cargo, and personal gear in accordance with SPOE team leaders' instructions.  i. Moves to SPOE vehicle and equipment cleaning site. j. Employs safety procedures. k. Employs environmental stewardship procedures.  7. SPOE team performs US Department of Agriculture cleaning activities. a. Performs vehicle cleaning in accordance with instructions from cleaning site personnel.	GO	NO-GO
<ul> <li>b. Corrects US Department of Agriculture inspection deficiencies in accordance with US Department of Agriculture officials' instructions.</li> <li>c. Moves vehicles and equipment to designated sterile area in accordance with unit leaders' instructions.</li> </ul>		
<ul> <li>* 8. SPOE team leaders supervise final preparation of vehicles, equipment, cargo, and personal gear for redeployment by sealift.</li> <li>a. Inspect military shipping labels, markings, customs labels, and decontamination tags on vehicles and equipment for compliance with redeployment standing operating procedures, port call message, and unit movement officer's instructions.</li> <li>b. Monitor customs inspection to ensure deficiencies are corrected.</li> <li>c. Inspect vehicles and cargo to ensure deficiencies noted during acceptance inspection have been corrected.</li> <li>d. Coordinate maintenance assistance with commander and/or SPOE team OIC.</li> <li>e. Enforce safety procedures.</li> <li>f. Enforce environmental stewardship procedures.</li> </ul>		
<ul> <li>9. SPOE team performs final preparation of vehicles, equipment, cargo and personal gear for redeployment.</li> <li>a. Moves vehicles and equipment to SPOE staging area.</li> <li>b. Stages vehicles for loading.</li> <li>c. Corrects deficiencies in shipping documents, markings, customs labels, and decontamination tags on vehicles and equipment.</li> <li>d. Corrects deficiencies noted during customs inspection.</li> <li>e. Drives vehicles to call forward area.</li> <li>f. Employs safety procedures.</li> <li>g. Employs environmental stewardship procedures.</li> </ul>		
<ul> <li>*10. Unit movement officer updates transportation documentation.</li> <li>a. Verifies deployment equipment list by conducting physical inspection of equipment.</li> <li>b. Updates deployment equipment list.</li> <li>c. Verifies the presence of supercargoes by conducting roll call.</li> <li>d. Updates supercargo manifest.</li> <li>e. Provides changes to deployment equipment list and supercargo manifest to PSA officials.</li> </ul>		

TASK STEPS AND PERFORMANCE MEASURES	GO	NO-GO
<ul> <li>11. SPOE team returns to unit area.</li> <li>a. Assembles personnel for return to unit area in accordance with commander or SPOE team OIC's instructions.</li> <li>b. Reports to transportation loading area.</li> <li>c. Loads baggage on vehicles.</li> <li>d. Boards transportation to return to unit.</li> </ul>		

TASK PERFORMANCE / EVALUATION SUMMARY BLOCK							
ITERATION	1	2	3	4	5	M	TOTAL
TOTAL TASK STEPS EVALUATED							
TOTAL TASK STEPS "GO"							
TRAINING STATUS "GO"/"NO-GO"							

<sup>&</sup>quot;\*" indicates a leader task step.

Task Number	Task Title	References
091-CLT-3009(SL4)	Supervise Maintenance Operations	STP 21-24-SMCT
091-CLT-4029(SL2)	Supervise Preventive Maintenance Checks and Services (PMCS)	STP 21-24-SMCT
101-92Y-0004(SL2)	Enforce Property Accountability Policies	STP 21-24-SMCT
101-92Y-0005(SL2)	Enforce Compliance with Property Accountability Policies	STP 21-24-SMCT
101-92Y-0006(SL2)	Inspect equipment for accountability, cleanliness, and serviceability	STP 21-24-SMCT
850-001-2000(SL2)	Employ Accident Prevention Measures and Risk Mgt Process	STP 21-24-SMCT
850-001-3001(SL3)	Control Mission Safety Hazard	STP 21-24-SMCT
850-001-4001(SL4)	Integrate Risk Mgt Into Platoon	STP 21-24-SMCT

### SUPPORTING COLLECTIVE TASKS: NONE

#### **OPFOR TASKS AND STANDARDS**

TASK: Conduct Air Attacks (34-OPFOR-1006)

**CONDITION:** OPFOR elements in the rear area have forwarded the coordinates of enemy facilities/elements. OPFOR aircraft have been dispatched to attack enemy installations or convoys.

**STANDARD:** Support sites, command and control facilities, and/or convoys were located. Attack runs on designated targets were conducted. Enemy equipment, supplies, and vehicles were destroyed and enemy personnel were killed.

**TASK:** Conduct Aerial Reconnaissance (34-OPFOR-1007)

**CONDITION:** OPFOR HQ requires intelligence on the location and identification of enemy elements. Aircraft is dispatched to take photographs and conduct a visual inspection of enemy area.

**STANDARD:** Located and photographed enemy positions in assigned sectors, to include: support and storage bases and command and control facilities. Visual checks were conducted when possible. The enemy was not engaged. Priority Intelligence Requests and other Information Requirements were reported to OPFOR HQ.

TASK: Conduct Raid (34-OPFOR-1009)

**CONDITION:** OPFOR element has occupied an objective rally point and has orders to conduct a raid on a rear area base.

**STANDARD:** Enemy forces were surprised. Assaulted enemy support base and accomplished assigned tasks. Specified equipment and supplies were destroyed. Decisive engagement was avoided. All personnel were withdrawn from the area within the prescribed time. The collected intelligence data satisfied the Priority Intelligence Requirements.

**COMPANY HEADQUARTERS** 

SVC SPT PLT HQ CE/IEW MAINT PLT HQ

**TASK:** Perform Aerial Port of Embarkation Activities for Redeployment (63-2-8020.34-0001)

(<u>FM 100-17</u>) (FM 55-1) (FM 55-10)

(FM 55-60) (FM 55-9) (HANDBOOK REF 97-1)

**ITERATION:** 1 2 3 4 5 M (Circle)

COMMANDER/LEADER ASSESSMENT: T P U (Circle)

**CONDITIONS:** The unit arrives at the aerial port of embarkation marshalling area for aerial redeployment. The higher headquarters has an advance party to assist in coordinating aerial port of embarkation activities. Transportation support is available. The redeployment movement plan and port call message are available. The unit has a unit movement officer and alternate. The unit is redeploying as part of higher headquarters redeployment. A theater support command is in place and has assumed overall responsibility for all logistics operations in the theater, to include port operations. Aerial port of embarkation activities are performed day or night under all environmental conditions. Some iterations of this task should be performed in MOPP4.

**TASK STANDARDS:** Aerial port of embarkation activities are performed in accordance with the redeployment movement plan and departure airfield control group instructions.

TASK STEPS AND PERFORMANCE MEASURES	GO	NO-GO
* 1. Commander directs aerial port of embarkation activities.		
<ul> <li>a. Notifies higher headquarters advance party that the unit has arrived at the aerial port of embarkation.</li> </ul>		
b. Coordinates with S2/S3, departure airfield control group, or theater support		
command to verify movement schedules, procedures, and requirements.  c. Provides manifest of unit personnel and shipper's declaration of dangerous goods to higher headquarters for review.		
<ul> <li>d. Briefs unit on duties and responsibilities, to include reverse manifesting schedule, customs requirements, and transportation of personnel and</li> </ul>		
baggage. e. Directs unit to conduct final preparation of vehicles and equipment.		
f. Conducts acceptance inspection of vehicles and equipment with departure airfield control group officials at the alert holding area.		
<ul> <li>g. Directs unit to correct deficiencies noted during acceptance inspection.</li> <li>h. Transfers custody of equipment and cargo to departure airfield control group officials.</li> </ul>		
<ul> <li>Briefs the higher headquarters commander on status of aerial port of embarkation activities.</li> </ul>		
* 2. Unit movement officer supervises aerial port of embarkation activities.		
a. Coordinates with S2/S3 for transportation, maintenance, logistics support.		
b. Coordinates with S2/S3 or departure airfield control group to verify		
movement schedules, procedures, and requirements.		
<ul> <li>c. Coordinates with S4 to ensure adequate shoring, dunnage, and floor protection is on hand and readily available for loading.</li> </ul>		
d. Verifies unit vehicles, equipment, cargo, and secondary loads are properly		
marked and prepared for redeployment.		
e. Coordinates with S2/S3 or site coordinator for equipment cleaning support.		

TASK STEPS AND PERFORMANCE MEASURES	GO	NO-GO
f. Coordinates with departure airfield control group to verify loading sequence of vehicles and equipment. g. Designates personnel to verify weight and center of balance marks. h. Briefs designated personnel on weight and center of balance marks verification requirements. i. Verifies that deficiencies noted during inspection have been corrected. j. Verifies the presence of all manifested personnel by conducting roll call. k. Provides verified personnel and cargo manifest to departure airfield control group at the alert holding area. l. Provides load teams to load and tie down unit equipment.		
<ol> <li>Unit performs departure airfield control group marshalling activities.         <ul> <li>a. Performs after-operations PMCS IAW appropriate TMs.</li> <li>b. Notifies supervisor of maintenance problems beyond operator's capability to repair.</li> <li>c. Conducts final preparation of vehicles and equipment IAW FM 55-12 and UMO's instructions.</li> <li>d. Adjusts vehicle fuel levels IAW TM 38-250 and DACG officials' instructions.</li> <li>e. Turns-in excess fuel and POL products IAW UMO's instructions.</li> <li>f. Corrects deficiencies on vehicles, cargo and personal gear IAW unit leaders' instructions.</li> </ul> </li> <li>g. Corrects deficiencies on placement of placards, labels and certification documents on hazardous material IAW UMO/NCO, unit leaders' and customs and USDA officials' instructions, if necessary.</li> <li>h. Moves vehicles and equipment to APOE cleaning site or alert holding area, as directed.</li> <li>i. Employs safety procedures.</li> <li>j. Employs environmental stewardship procedures.</li> </ol>		
4. Unit processes vehicles and equipment through the APOE cleaning site.  a. Delivers vehicles to APOE cleaning site IAW UMO's instructions.  b. Performs vehicle cleaning IAW DACG officials' instructions.  c. Returns vehicles and equipment to unit area IAW unit leaders' instructions.		
<ul> <li>* 5. Unit leaders supervise final preparation of vehicles, equipment, cargo and personal gear for redeployment.</li> <li>a. Inspect shipping documents, markings, customs labels and decontamination tags on vehicles, equipment, cargo and personal gear for compliance with the redeployment movement plan and UMO's instructions.</li> <li>b. Monitor customs inspection to ensure deficiencies are corrected.</li> <li>c. Inspect vehicles and cargo to ensure deficiencies noted during acceptance inspection have been corrected.</li> <li>d. Coordinate with the UMO for assistance in correcting shipping documentation and maintenance deficiencies, as required.</li> <li>e. Enforce safety procedures.</li> <li>f. Enforce environmental stewardship procedures.</li> </ul>		
6. Unit performs APOE alert holding area activities.  a. Drives vehicles to call forward area, as directed.  b. Boards transportation to terminal, as directed.  c. Employs safety procedures.		
7. Unit performs APOE passenger activities.	l	

TASK STEPS AND PERFORMANCE MEASURES	GO	NO-GO
<ul> <li>a. Reports to designated location for safety and antiterrorism briefing, security screen, and customs inspection IAW UMO's instructions.</li> <li>b. Remains in quarantined area IAW DACG officials' instructions.</li> <li>c. Provides baggage detail, as directed, to load unit baggage on aircraft.</li> <li>d. Boards aircraft IAW loadmaster's instructions.</li> </ul>		

TASK PERFORMANCE / EVALUATION SUMMARY BLOCK							
ITERATION	1	2	3	4	5	M	TOTAL
TOTAL TASK STEPS EVALUATED							
TOTAL TASK STEPS "GO"							
TRAINING STATUS "GO"/"NO-GO"							

<sup>&</sup>quot;\*" indicates a leader task step.

Task Number	Task Title	References
091-CLT-3009(SL4)	Supervise Maintenance Operations	STP 21-24-SMCT
091-CLT-4029(SL2)	Supervise Preventive Maintenance Checks and Services (PMCS)	STP 21-24-SMCT
551-88N-0004(SL3)	Coordinate Unit Movement	STP 21-24-SMCT
850-001-2000(SL2)	Employ Accident Prevention Measures and Risk Mgt Process	STP 21-24-SMCT
850-001-3001(SL3) 850-001-4001(SL4)	Control Mission Safety Hazard Integrate Risk Mgt Into Platoon	STP 21-24-SMCT STP 21-24-SMCT

#### SUPPORTING COLLECTIVE TASKS: NONE

#### **OPFOR TASKS AND STANDARDS**

TASK: Conduct Air Attacks (34-OPFOR-1006)

**CONDITION:** OPFOR elements in the rear area have forwarded the coordinates of enemy facilities/elements. OPFOR aircraft have been dispatched to attack enemy installations or convoys.

**STANDARD:** Support sites, command and control facilities, and/or convoys were located. Attack runs on designated targets were conducted. Enemy equipment, supplies, and vehicles were destroyed and enemy personnel were killed.

TASK: Conduct Aerial Reconnaissance (34-OPFOR-1007)

**CONDITION:** OPFOR HQ requires intelligence on the location and identification of enemy elements. Aircraft is dispatched to take photographs and conduct a visual inspection of enemy area.

**STANDARD:** Located and photographed enemy positions in assigned sectors, to include: support and storage bases and command and control facilities. Visual checks were conducted when possible. The enemy was not engaged. Priority Intelligence Requests and other Information Requirements were reported to OPFOR HQ.

TASK: Conduct Raid (34-OPFOR-1009)

**CONDITION:** OPFOR element has occupied an objective rally point and has orders to conduct a raid on a rear area base.

**STANDARD:** Enemy forces were surprised. Assaulted enemy support base and accomplished assigned tasks. Specified equipment and supplies were destroyed. Decisive engagement was avoided. All personnel were withdrawn from the area within the prescribed time. The collected intelligence data satisfied the Priority Intelligence Requirements.

**COMPANY HEADQUARTERS** 

SVC SPT PLT HQ CE/IEW MAINT PLT HQ

TASK: Perform Aerial Port of Debarkation Activities for Redeployment (63-2-8021.34-0001)

(FM 55-1) (FM 55-60)

(FM 55-9) (HANDBOOK REF 97-1)

**ITERATION:** 1 2 3 4 5 (Circle)

COMMANDER/LEADER ASSESSMENT: T P U (Circle)

**CONDITIONS:** Aircraft carrying main body lands at the APOD. The higher HQ has an advance party at the APOD to assist in coordinating APOD activities. Representatives from the higher HQ advance party, supporting installation and AACG meet the aircraft. AACG officials request that unit personnel assist in offloading the aircraft. The AACG has designated a holding area and an MA for the unit to complete APOD activities. Transportation is available to move the unit to the MA and home station. The Redeployment Movement Plan is available. APOD activities are performed day or night under all environmental conditions. This task should not be trained in MOPP4.

**TASK STANDARDS:** APOD activities are performed IAW the Redeployment Movement Plan and AACG officials and commander's instructions.

NOTE: RC-specific tasks and performance measures are annotated "RC".

TASK STEPS AND PERFORMANCE MEASURES	GO	NO-GO
<ul> <li>* 1. Commander coordinates arrival of personnel.</li> <li>a. Coordinates with higher HQ advance party and AACG officials upon arrival for USDA and customs inspections, location of holding and marshalling areas, maintenance support, movement support, security and other special APOD requirements.</li> <li>b. Assembles unit in holding area.</li> <li>c. Coordinates with S2/S3 to verify arrangements for movement to home station or demobilization station (RC).</li> <li>d. Coordinates with S2/S3 Section to verify demobilization station reporting procedures and POC (RC).</li> <li>e. Briefs unit leaders on APOD requirements and movement arrangements.</li> <li>f. Briefs higher HQ advance party OIC on APOD activities, as required.</li> </ul>		
<ul> <li>* 2. UMO coordinates APOD activities.</li> <li>a. Coordinates with AACG for offloading and movement schedules.</li> <li>b. Briefs unit leaders on offloading and movement schedules.</li> <li>c. Provides AACG, supporting installation officials and higher HQ staff personnel representative a copy of DEL.</li> <li>d. Coordinates with S2/S3 representatives for convoy routes, maps and timetable for road move to home station or designated demobilization station (RC).</li> <li>e. Coordinates with S4 representatives for fuel and supplies for road move to home station or demobilization station (RC).</li> <li>f. Briefs commander on APOD activities.</li> </ul>		
* 3. Unit leaders supervise APOD activities. a. Inspects personnel and weapons for accountability as they exit aircraft.		

TASK STEPS AND PERFORMANCE MEASURES	GO	NO-GO
b. Briefs personnel on APOD requirements based on commander's		
instructions.		
c. Monitors USDA and customs inspections to ensure personnel comply with		
USDA and customs officials' instructions.		
d. Designates personnel to assist in offloading aircraft, as required.		
<ul> <li>e. Inspects personnel and personal gear at the holding area and MA to ensure all personnel have arrived with required personal gear.</li> </ul>		
f. Briefs commander on APOD activities.		
1. Bhois commander on Air OB activities.		
Unit performs APOD activities.		
a. Disembarks aircraft IAW loadmaster's instructions.		
b. Assembles in APOD holding area, as directed.		
<ul> <li>c. Performs offloading activities IAW AACG officials and loadmaster's instructions.</li> </ul>		
d. Moves to APOD MA IAW commander's instructions.		
<ul> <li>e. Inspects vehicles and equipment to ensure all equipment is offloaded and serviceable.</li> </ul>		
<ul> <li>f. Notifies unit leaders of vehicle and/or equipment deficiencies that can not be corrected.</li> </ul>		
<ul> <li>g. Reconfigures vehicles and cargo for road movement, if necessary.</li> </ul>		
<ul> <li>h. Prepares convoy for movement to home station or demobilization station, if necessary.</li> </ul>		
NOTE: See task steps two through five of Task 63-2-8008 for detailed convoy		
preparation procedures.		
<ul> <li>i. Loads baggage on transportation for movement to home station or demobilization station (RC), as directed.</li> </ul>		
j. Boards transportation for movement to home station or demobilization		
station (RC), as directed.		
k. Employs safety procedures.		

TASK PERFORMANCE / EVALUATION SUMMARY BLOCK							
ITERATION	1	2	3	4	5		TOTAL
TOTAL TASK STEPS EVALUATED							
TOTAL TASK STEPS "GO"							
TRAINING STATUS "GO"/"NO-GO"							

<sup>&</sup>quot;\*" indicates a leader task step.

Task Number	Task Title	References
101-92Y-0006(SL2)	Inspect equipment for accountability, cleanliness, and serviceability	STP 21-24-SMCT
551-88N-0002(SL2)	Prepare for Unit Movement	STP 21-24-SMCT
551-88N-0004(SL3)	Coordinate Unit Movement	STP 21-24-SMCT
850-001-2000(SL2)	Employ Accident Prevention Measures and Risk Mgt Process	STP 21-24-SMCT
850-001-3001(SL3)	Control Mission Safety Hazard	STP 21-24-SMCT
850-001-4001(SL4)	Integrate Risk Mgt Into Platoon	STP 21-24-SMCT

#### SUPPORTING COLLECTIVE TASKS: NONE

#### **OPFOR TASKS AND STANDARDS**

TASK: Conduct Air Attacks (34-OPFOR-1006)

**CONDITION:** OPFOR elements in the rear area have forwarded the coordinates of enemy facilities/elements. OPFOR aircraft have been dispatched to attack enemy installations or convoys.

**STANDARD:** Support sites, command and control facilities, and/or convoys were located. Attack runs on designated targets were conducted. Enemy equipment, supplies, and vehicles were destroyed and enemy personnel were killed.

TASK: Conduct Aerial Reconnaissance (34-OPFOR-1007)

**CONDITION:** OPFOR HQ requires intelligence on the location and identification of enemy elements. Aircraft is dispatched to take photographs and conduct a visual inspection of enemy area.

**STANDARD:** Located and photographed enemy positions in assigned sectors, to include: support and storage bases and command and control facilities. Visual checks were conducted when possible. The enemy was not engaged. Priority Intelligence Requests and other Information Requirements were reported to OPFOR HQ.

**COMPANY HEADQUARTERS** 

SVC SPT PLT HQ CE/IEW MAINT PLT HQ

**TASK:** Perform Home Station Activities (63-2-8022.34-0001)

(FM 100-17) (DA PAM 360-525)

ITERATION: 1 2 3 4 5 (Circle)

COMMANDER/LEADER ASSESSMENT: T P U (Circle)

**CONDITIONS:** The unit main body arrives at home station. The higher HQ main body has arrived and the higher echelon HQ is operational. Unit main body arrives at home station prior to equipment arrival at SPOD. The unit receives notification of ship arrival schedule from the ITO. The Redeployment Movement Plan is available. Unit's welcome home reception activities have been coordinated with higher HQ support installations and rear detachment OIC prior to the unit's arrival. RC units have processed through a designated demobilization station prior to arrival at home station. Home station activities are performed day or night under all environmental conditions. This task should not be trained in MOPP4.

**TASK STANDARDS:** Home Station activities are accomplished IAW the Redeployment Movement Plan and commander's instructions.

NOTE: RC-specific tasks and performance measures are annotated "RC".

TASK STEPS AND PERFORMANCE MEASURES	GO	NO-GO
<ul> <li>* 1. Commander directs home station activities.</li> <li>a. Coordinates with higher HQ commander and staff to identify requirements prior to arrival of equipment.</li> <li>b. Directs personnel to complete redeployment requirements based on the Redeployment Movement Plan and higher HQ commander's instructions.</li> <li>c. Coordinates with S2/S3 or ITO to identify unit's SPOD requirements for returning equipment.</li> <li>d. Designates an Equipment Reception Team to receive vehicles and equipment at SPOD.</li> <li>e. Directs personnel to inventory, clean and inspect vehicles, equipment, weapons and personal gear, as it is redeployed to home station.</li> <li>f. Coordinates with S4 for procedures to turn-in float and replacement equipment.</li> <li>g. Coordinates with battalion commander and staff for guidance on reception activities.</li> <li>h. Approves after action reports.</li> <li>i. Briefs unit on reception activities.</li> </ul>		
<ol> <li>UMO performs home station activities.         <ul> <li>a. Coordinates with ITO for transportation support.</li> <li>b. Briefs Equipment Reception Team Leader on SPOD requirements.</li> <li>c. Verifies that all DEL listed vehicles and equipment have been redeployed, by conducting physical inventory.</li> <li>d. Notifies commander of discrepancies in DEL, if necessary.</li> <li>e. Updates AUEL, as required.</li> </ul> </li> <li>Unit HQ performs home station personnel and administrative actions.</li> </ol>		
a. Debriefs personnel IAW commander's instructions.     b. Coordinates reception activities IAW commander's guidance.		

TASK STEPS AND PERFORMANCE MEASURES	GO	NO-GO
<ul> <li>c. Consolidates unit after action reports.</li> <li>d. Prepares after action reports IAW the Redeployment Movement Plan and commander's instructions.</li> <li>e. Submits after action reports to commander for approval.</li> <li>f. Distributes after action reports IAW the Redeployment Movement Plan and commander's instructions.</li> <li>g. Maintains after action reports and records IAW the Redeployment Movement Plan and commander's instructions.</li> <li>h. Briefs redeploying personnel on all entitlements resulting from AD tour (RC).</li> <li>i. Identifies pending personnel actions of redeploying soldiers to determine unit and/or soldier actions needed, if any, such as ratings, awards, financial actions, UCMJ actions, LOD investigations, physicals, and etc.</li> </ul>		
4. Unit HQ performs home station supply activities.  a. Turns in float and replacement equipment, IAW commander's instructions.  b. Inspects weapons, basic loads and CTA items for accountability and serviceability.		
<ul> <li>* 5. Unit leaders supervise home station activities.</li> <li>a. Inspects vehicles, equipment, weapons and personal gear for accountability compliance with the Redeployment Movement Plan, Maintenance SOP and commander's instructions.</li> <li>b. Directs personnel to correct deficiencies in vehicles, equipment, weapons and personal gear, as required.</li> <li>c. Submits after action reports to unit HQ, IAW commander's instructions.</li> </ul>		
<ul> <li>6. Equipment Reception Team Leader performs home station equipment reception activities.</li> <li>a. Coordinates with UMO or ITO for transportation support to SPOD.</li> <li>b. Briefs Equipment Reception Team on equipment reception schedule and requirements.</li> <li>c. Supervises movement to SPOD IAW UMO's instructions.</li> </ul>		
<ul> <li>7. Unit performs home station activities.</li> <li>a. Completes redeployment personnel and administrative requirements based on the Redeployment Movement Plan and commander's instructions.</li> <li>b. Inventories, cleans and inspects vehicles, equipment, weapons and personal gear, IAW the Redeployment Movement Plan, Maintenance SOP and commander's instructions.</li> </ul>		

TASK PERFORMANCE / EVALUATION SUMMARY BLOCK							
ITERATION	1	2	3	4	5		TOTAL
TOTAL TASK STEPS EVALUATED							
TOTAL TASK STEPS "GO"							
TRAINING STATUS "GO"/"NO-GO"							

<sup>&</sup>quot;\*" indicates a leader task step.

Task Number	Task Title	References
091-CLT-4029(SL2)	Supervise Preventive Maintenance Checks and Services (PMCS)	STP 21-24-SMCT
101-92Y-0004(SL2)	Enforce Property Accountability Policies	STP 21-24-SMCT
101-92Y-0005(SL2)	Enforce Compliance with Property Accountability Policies	STP 21-24-SMCT
101-92Y-0006(SL2)	Inspect equipment for accountability, cleanliness, and serviceability	STP 21-24-SMCT

SUPPORTING COLLECTIVE TASKS: NONE

**OPFOR TASKS AND STANDARDS: NONE** 

**COMPANY HEADQUARTERS** 

SVC SPT PLT HQ CE/IEW MAINT PLT HQ

TASK: Perform Sea Port of Debarkation Activities for Redeployment (63-2-8023.34-0001)

(<u>FM 100-17</u>) (FM 55-1) (FM 55-10)

(FM 55-50) (HANDBOOK REF 97-1)

**ITERATION:** 1 2 3 4 5 M (Circle)

COMMANDER/LEADER ASSESSMENT: T P U (Circle)

**CONDITIONS:** Unit equipment and supercargoes have arrived at the Seaport of Debarkation (SPOD). The commander has designated an OIC/NCOIC to accompany the unit equipment reception team to the SPOD holding area. The equipment reception team has been trained and briefed on duties and responsibilities. The redeployment movement plan is available. Higher headquarters staff element is located in the SPOD to assist in coordinating SPOD activities. Transportation support is available. The port support authority has coordinated for ship offloading and designated an area for equipment to be inventoried and inspected as it is offloaded. Rail and road marshalling areas have been designated to prepare vehicles and equipment for movement. Sufficient railcars and vehicles are available to move the unit equipment and designated personnel to home station. SPOD activities are performed day or night under all environmental conditions.

NOTE: If SPOD is a military seaport, the commander may designate a rail loading team chief and rail loading team to perform rail loading activities. Some iterations of this task should be performed in MOPP4.

**TASK STANDARDS:** Seaport of debarkation activities were performed in accordance with the redeployment movement plan and port support activity officials and commander's guidance.

TASK STEPS AND PERFORMANCE MEASURES	GO	NO-GO
* 1. Equipment reception team OIC/NCOIC directs Seaport of Debarkation (SPOD) activities.  a. Coordinates with higher headquarters staff element and port support activity officials upon arrival for US Department of Agriculture and customs inspections, location of holding and marshalling areas, maintenance support, movement, security, and other special SPOD requirements.  b. Coordinates with higher headquarters S4 and/or port support activity officials for support for unit personnel while at the SPOD.  c. Assembles equipment reception team in holding area.  d. Conducts acceptance inspection with port support activity officials.  e. Notifies higher headquarters staff element OIC and S4 representative of missing or damaged equipment.  f. Assumes custody of equipment and cargo in accordance with higher headquarters staff personnel representatives and port support activity officials' instructions.	GO	NO-GO
g. Coordinates with S2/S3 to verify arrangements for movement to home station.		
<ul> <li>h. Verifies arrival, morale, and welfare of supercargoes.</li> <li>i. Reestablishes accountability and responsibility for supercargoes.</li> <li>j. Directs equipment reception team to proceed to convoy marshalling area, in accordance with S2/S3's instructions.</li> </ul>		

TASK STEPS AND PERFORMANCE MEASURES	GO	NO-GO
<ul> <li>k. Monitors preparation of equipment for road convoy or rail movement to ensure compliance with tactical standing operating procedures.</li> <li>l. Briefs equipment reception team leaders on SPOD requirements.</li> <li>m. Briefs unit commander and higher headquarters staff element OIC on SPOD activities.</li> </ul>		
<ul> <li>* 2. Unit movement officer supervises unit activities at SPOD.</li> <li>a. Coordinates with S4 representative to identify offloading schedules, location of holding and marshalling areas, and other SPOD information.</li> <li>b. Briefs personnel on offloading schedules, location of marshalling areas, and US Department of Agriculture, customs, and other special SPOD requirements.</li> <li>c. Coordinates with S4 representative and/or port support activity officials to identify loading plans, schedules, and sites for rail movement.</li> <li>d. Provides rail loading plans to rail loading team chief.</li> <li>e. Monitors rail loading procedures to ensure compliance with port support activity officials' instructions.</li> <li>f. Monitors preparation of equipment for road convoy to ensure compliance with movement plan.</li> <li>g. Coordinates with S2/S3 representatives for convoy routes, maps, and timetable for road move.</li> <li>h. Coordinates with S4 representatives for fuel and supplies for road move.</li> <li>i. Briefs equipment reception team on convoy requirements.</li> <li>j. Briefs commander on SPOD activities.</li> </ul>		
<ul> <li>3. Supercargoes perform SPOD activities.</li> <li>a. Disembark ship.</li> <li>b. Report to customs inspection site.</li> <li>c. Report to equipment reception team OIC upon completion of customs inspection.</li> </ul>		
<ul> <li>4. Equipment reception team performs equipment reception activities. <ul> <li>a. Offloads vehicles and equipment in accordance with port support activity officials' instructions.</li> <li>b. Inspects equipment to ensure all equipment is offloaded and operational.</li> <li>c. Notifies unit movement officer of deficiencies that can not be corrected.</li> <li>d. Moves vehicles to US Department of Agriculture and customs inspection site(s) in accordance with unit movement officer's instructions.</li> <li>e. Moves vehicles to rail loading site.</li> <li>f. Performs rail loading activities.</li> </ul> </li> <li>NOTE: See task steps 10 and 11 of task 63-2-8018 for detailed rail loading procedures. <ul> <li>g. Moves vehicles and cargo to SPOD rail or convoy marshalling area.</li> <li>h. Reconfigures vehicles and cargo for road movement.</li> <li>i. Fuels vehicles for convoy.</li> <li>j. Prepares convoy for movement.</li> </ul> </li> <li>NOTE: See task steps two through five of task 63-2-8007 for detailed convoy preparation procedures. <ul> <li>k. Notifies commander when equipment reception team is prepared to move.</li> </ul> </li> </ul>		

TASK PERFORMANCE / EVALUATION SUMMARY BLOCK							
ITERATION	1	2	3	4	5	M	TOTAL
TOTAL TASK STEPS EVALUATED							
TOTAL TASK STEPS "GO"							
TRAINING STATUS "GO"/"NO-GO"							

<sup>&</sup>quot;\*" indicates a leader task step.

Task Number	Task Title	References
101-92Y-0006(SL2)	Inspect equipment for accountability, cleanliness, and serviceability	STP 21-24-SMCT
551-88N-0002(SL2)	Prepare for Unit Movement	STP 21-24-SMCT
551-88N-0004(SL3)	Coordinate Unit Movement	STP 21-24-SMCT
850-001-2000(SL2)	Employ Accident Prevention Measures and Risk Mgt Process	STP 21-24-SMCT
850-001-3001(SL3)	Control Mission Safety Hazard	STP 21-24-SMCT
850-001-4001(SL4)	Integrate Risk Mgt Into Platoon	STP 21-24-SMCT

#### SUPPORTING COLLECTIVE TASKS: NONE

### **OPFOR TASKS AND STANDARDS**

TASK: Conduct Air Attacks (34-OPFOR-1006)

**CONDITION:** OPFOR elements in the rear area have forwarded the coordinates of enemy facilities/elements. OPFOR aircraft have been dispatched to attack enemy installations or convoys.

**STANDARD:** Support sites, command and control facilities, and/or convoys were located. Attack runs on designated targets were conducted. Enemy equipment, supplies, and vehicles were destroyed and enemy personnel were killed.

TASK: Conduct Aerial Reconnaissance (34-OPFOR-1007)

**CONDITION:** OPFOR HQ requires intelligence on the location and identification of enemy elements. Aircraft is dispatched to take photographs and conduct a visual inspection of enemy area.

**STANDARD:** Located and photographed enemy positions in assigned sectors, to include: support and storage bases and command and control facilities. Visual checks were conducted when possible. The enemy was not engaged. Priority Intelligence Requests and other Information Requirements were reported to OPFOR HQ.

**COMPANY HEADQUARTERS** 

SVC SPT PLT HQ CE/IEW MAINT PLT HQ

**TASK:** Perform Demobilization Station Activities (63-2-8024.34-0001)

(FM 100-17)

ITERATION: 1 2 3 4 5 (Circle)

COMMANDER/LEADER ASSESSMENT: T P U (Circle)

**CONDITIONS:** The unit has redeployed to CONUS via airlift and arrived at the designated demobilization station via prearranged transportation. Aerial port of debarkation activities (63-2-8021) have been completed. The higher headquarters has an advance party at the demobilization station to assist in coordinating demobilization activities. Transportation support is available. The redeployment movement plan and port call message are available. The unit has a trained officer and/or NCO appointed as unit movement officer and alternate unit movement officer. The unit is deploying as part of a higher headquarters redeployment. Demobilization station activities are performed day or night. This task should not be trained in MOPP4.

**TASK STANDARDS:** Demobilization station activities were performed in accordance with the redeployment movement plan and higher headquarters guidance.

TASK STEPS AND PERFORMANCE MEASURES	GO	NO-GO
<ul> <li>* 1. Commander directs demobilization station activities.</li> <li>a. Verifies accountability of personnel, weapons, and equipment.</li> <li>b. Notifies higher headquarter's advance party representative the unit has arrived at the demobilization station.</li> <li>c. Directs unit headquarters to coordinate with demobilization station operations section to verify support for unit personnel, processing schedules, procedures, and requirements.</li> <li>d. Briefs unit on demobilization station duties and responsibilities.</li> <li>e. Directs convoy preparation activities.</li> <li>f. Verifies unit personnel have been fully briefed on entitlements.</li> <li>g. Verifies unit has completed arrangements for holdover personnel.</li> <li>h. Coordinates with higher headquarters staff elements and rear detachment, if applicable, on status of welcome home activities at home station.</li> <li>i. Verifies unit convoy is prepared to cross start point.</li> <li>j. Briefs the higher headquarters commander or designated representative on status of demobilization station activities.</li> </ul>		
<ul> <li>* 2. Unit movement officer supervises demobilization station movement activities.</li> <li>a. Prepares and/or updates movement plans for all modes of transportation.</li> <li>b. Coordinates with S4 and/or arrival airfield control group officials for transportation, maintenance, logistics, and other support.</li> <li>c. Coordinates with S2/S3 representative, air terminal movement control team, or arrival airfield control group to verify movement schedules, procedures, and requirements.</li> <li>d. Supervises off-loading and staging of unit vehicles in accordance with arrival airfield control group guidance.</li> <li>e. Coordinates with S2/S3 representative for convoy clearance.</li> <li>f. Supervises preparation of convey for movement to home station, if necessary.</li> </ul>		

TASK STEPS AND PERFORMANCE MEASURES	GO	NO-GO
g. Enforces safety procedures.  NOTE: See task steps two through five of task 63-2-8008 for detailed convoy preparation procedures.		
<ul> <li>3. Headquarters supervises demobilization station activities. <ul> <li>a. Establishes accountability of personnel, weapons and equipment.</li> <li>b. Verifies life support and logistical support for unit personnel with demobilization station staff elements.</li> <li>c. Directs unit to secure weapons in designated arms room.</li> <li>d. Directs unit to report to designated location for reverse soldier readiness processing briefing.</li> <li>e. Monitors reverse soldier readiness processing for unit personnel to resolve problems if they occur.</li> <li>f. Verifies unit personnel have completed all reverse soldier readiness processing stations.</li> <li>g. Verifies transportation arrangements for all unit personnel.</li> </ul> </li> </ul>		
<ul> <li>4. Perform demobilization station activities. <ul> <li>a. Assemble in designated location for reverse soldier readiness processing briefings.</li> <li>b. Perform reverse soldier readiness processing activities.</li> <li>c. Prepare for departure via convoy and/or government transportation to home station.</li> <li>d. Prepare convoy for movement to home station, if necessary.</li> </ul> </li> <li>NOTE: See task steps two through five of task 63-2-8008 for detailed convoy preparation. <ul> <li>e. Load baggage on transportation for movement to home station.</li> <li>f. Board transportation for movement to home station.</li> <li>g. Employ safety procedures.</li> </ul> </li> </ul>		

TASK PERFORMANCE / EVALUATION SUMMARY BLOCK							
ITERATION	1	2	3	4	5		TOTAL
TOTAL TASK STEPS EVALUATED							
TOTAL TASK STEPS "GO"							
TRAINING STATUS "GO"/"NO-GO"							

<sup>&</sup>quot;\*" indicates a leader task step.

Task Number	Task Title	References
101-92Y-0004(SL2)	Enforce Property Accountability Policies	STP 21-24-SMCT
101-92Y-0006(SL2)	Inspect equipment for accountability,	STP 21-24-SMCT
,	cleanliness, and serviceability	
551-88N-0002(SL2)	Prepare for Unit Movement	STP 21-24-SMCT
551-88N-0003(SL4)	Plan Unit Move	STP 21-24-SMCT
551-88N-0004(SL3)	Coordinate Unit Movement	STP 21-24-SMCT
805C-PAD-2461(SL2	Maintain Accountability of Personnel (Status	STP 21-24-SMCT
,	Report)	

# SUPPORTING COLLECTIVE TASKS: NONE

### **OPFOR TASKS AND STANDARDS**

TASK: Conduct Air Attacks (34-OPFOR-1006)

**CONDITION:** OPFOR elements in the rear area have forwarded the coordinates of enemy facilities/elements. OPFOR aircraft have been dispatched to attack enemy installations or convoys.

**STANDARD:** Support sites, command and control facilities, and/or convoys were located. Attack runs on designated targets were conducted. Enemy equipment, supplies, and vehicles were destroyed and enemy personnel were killed.

COMPANY HEADQUARTERS ANAL & CTRL ELEM HQ SVC SPT PLT HQ CE/IEW MAINT PLT HQ

**TASK:** Conduct Integration Activities (63-2-8025.34-0001)

(FM 100-17-3)

TERATION: 1 2 3 4 5 M (Circle)

COMMANDER/LEADER ASSESSMENT: T P U (Circle)

**CONDITIONS:** Unit is in the process of deploying following receipt of an operations order. The unit has arrived at the port of debarkation, moved through the designated staging site and has closed in the theater assembly area. Prior to onward movement from the staging area, the unit verified that it met mission readiness criteria. The unit initiates command and control procedures with the gaining command. The unit security plan, unit access rosters, tactical standing operating procedures and current maps are available. The unit is deploying as part of a higher echelon deployment. Integration activities are performed day or night under all environmental conditions. Some iterations of this task should be performed in MOPP4.

**TASK STANDARDS:** Personnel and equipment were combat ready and integrated into the operational mission of the gaining tactical force commander.

TASK STEPS AND PERFORMANCE MEASURES	GO	NO-GO
* 1. Commander supervises integration activities.		
a. Directs communications link-up into gaining command net.		
b. Directs unit to occupy area designated by gaining command.		
c. Directs unit headquarters to integrate unit security plan into gaining		
command's operational force protection measures.		
d. Directs unit headquarters to integrate into the gaining command's combat		
service support system.		
e. Directs unit headquarters to submit reports in accordance with gaining		
command standing operating procedures/operations plans.		
Headquarters completes integration actions.		
a. Enters tactical communications net.		
b. Integrates unit into theater assembly area security plan.		
c. Clarifies operational mission parameters with S2/S3.		
d. Submits required reports to gaining command.		
e. Conducts training as directed by gaining command.		
f. Coordinates support requirements with gaining command.		
g. Establishes direct support relationships with various support elements in the		
support structure to include supply, services, maintenance, and medical.		
h. Assumes missions as directed by gaining command.		

TASK PERFORMANCE / EVALUATION SUMMARY BLOCK							
ITERATION	1	2	3	4	5	M	TOTAL
TOTAL TASK STEPS EVALUATED							
TOTAL TASK STEPS "GO"							
TRAINING STATUS "GO"/"NO-GO"							

<sup>&</sup>quot;\*" indicates a leader task step.

Task Number	Task Title	References
113-637-2001(SL1)	Communicate via a Tactical Radio	STP 21-1-SMCT
151-357-0002(SL4)	Coordinate Combat Service Support (CSS) Operations	STP 21-24-SMCT
159-200-2020(SL4)	Integrate threat capabilities into mission planning.	STP 21-24-SMCT
805C-PAD-2461(SL2	Maintain Accountability of Personnel (Status Report)	STP 21-24-SMCT

SUPPORTING COLLECTIVE TASKS: NONE

OPFOR TASKS AND STANDARDS: NONE

ANAL & CTRL ELEM HQ SVC SPT PLT HQ CE/IEW MAINT PLT HQ COMPANY HEADQUARTERS

TASK: Conduct Staging Activities (63-2-8026.34-0001)

(FM 100-17-3) (HANDBOOK REF 97-1)

ITERATION: 1 2 3 4 5 M (Circle)

COMMANDER/LEADER ASSESSMENT: T P U (Circle)

**CONDITIONS:** The unit is in the process of deploying following receipt of an operations order. The unit has arrived in-theater at the aerial port of debarkation and has moved to the theater staging base to reunite with unit equipment. The unit's equipment reception team has just arrived at the theater staging base from the sea port of debarkation with the equipment. The unit movement plan, security plan, unit access roster, tactical standing operating procedures, and current maps are available. The unit has a trained officer/NCO appointed as unit movement officer and alternate unit movement officer. The unit is deploying as part of a higher echelon deployment. Staging activities are performed day or night under all environmental conditions. Some iterations of this task should be performed in MOPP4.

**TASK STANDARDS:** Personnel and equipment were mission capable, configured for the specific mission, and prepared for onward movement to the tactical assembly area.

NOTE: Since staging bases are not always available, units should be prepared to move directly to the tactical assembly area or into their area of operations from the port staging area. When this is necessary, the marshaling/staging functions are performed in a designated staging area in the vicinity of the port.

TASK STEPS AND PERFORMANCE MEASURES	GO	NO-GO
* 1. Commander supervises staging activities.		
a. Directs accountability be established for unit personnel and equipment		
<ul> <li>Marshals unit personnel and equipment in preparation for onward movement.</li> </ul>		
<ul> <li>Notifies command and control element of the theater staging base of unit arrival.</li> </ul>		
d. Files initial unit status report as directed.		
e. Conducts "Road-to-War" brief.		
f. Conducts threat brief for all soldiers.		
g. Conducts rules of engagement brief.		
h. Directs movement planning.		
i. Notifies higher headquarters on status of unit.		
j. Receives daily situational briefings from unit leaders.		
k. Notifies theater staging base when readiness is achieved.		
2. Headquarters performs staging activities.		
a. Establishes command post.		
<ul> <li>b. Verifies accountability of personnel and equipment.</li> </ul>		
c. Coordinates for life support.		
<ul> <li>d. Provides information concerning staging area activities based on standing operating procedures to element leaders.</li> </ul>		
e. Conducts risk assessment for onward movement.		
<ul> <li>f. Establishes communications with reception, staging, onward movement, and integration providers and higher-level commands.</li> </ul>		

TASK STEPS AND PERFORMANCE MEASURES	GO	NO-GO
<ul> <li>g. Establishes training objectives to be completed in the staging area.</li> <li>h. Verifies routes of march and support arrangements.</li> <li>i. Reports incremental buildup of combat power in accordance with theater staging base standing operating procedures.</li> <li>j. Conducts daily meetings with staging base operators.</li> </ul>		
* 3. Unit movement officer performs staging activities.  a. Stages equipment in correct configuration for onward movement.  b. Plans onward movement to the tactical assembly area.  c. Coordinates with movement control team for onward movement.  d. Prepares vehicles and equipment for movement.  e. Verifies equipment is properly loaded on vehicles.  f. Identifies convoy support centers.  g. Prepares movement order.  h. Briefs convoy personnel.  i. Verifies start point time is established.		
<ul> <li>4. Conduct staging activities. <ul> <li>a. Verify support needs are met for unit personnel.</li> <li>b. Perform maintenance activities to ensure all equipment is serviceable and operational, to include refueling and preventive maintenance checks and services.</li> <li>c. Upload equipment and supplies onto vehicles.</li> <li>d. Inventory all property.</li> <li>e. Identify all shortages.</li> <li>f. Sign hand receipts.</li> <li>g. Maintain personnel accountability.</li> <li>h. Draw basic loads of Class I, II, V and VIII.</li> <li>i. Initiate security measures as directed.</li> <li>j. Perform force protection operations.</li> <li>k. Conduct training.</li> <li>l. Conduct test driving, bore sighting, and range activities.</li> </ul> </li> </ul>		

TASK PERFORMANCE / EVALUATION SUMMARY BLOCK							
ITERATION 1 2 3 4 5 M TOTAL							
TOTAL TASK STEPS EVALUATED							
TOTAL TASK STEPS "GO"							
TRAINING STATUS "GO"/"NO-GO"							

<sup>&</sup>quot;\*" indicates a leader task step.

Task NumberTask TitleReferences071-331-0815(SL1)Practice Noise, Light, and Litter DisciplineSTP 21-1-SMCT805C-PAD-2461(SL2)Maintain Accountability of Personnel (Status Report)STP 21-24-SMCT

### SUPPORTING COLLECTIVE TASKS: NONE

#### **OPFOR TASKS AND STANDARDS**

TASK: Conduct Air Attacks (34-OPFOR-1006)

**CONDITION:** OPFOR elements in the rear area have forwarded the coordinates of enemy facilities/elements. OPFOR aircraft have been dispatched to attack enemy installations or convoys.

**STANDARD:** Support sites, command and control facilities, and/or convoys were located. Attack runs on designated targets were conducted. Enemy equipment, supplies, and vehicles were destroyed and enemy personnel were killed.

TASK: Conduct Aerial Reconnaissance (34-OPFOR-1007)

**CONDITION:** OPFOR HQ requires intelligence on the location and identification of enemy elements. Aircraft is dispatched to take photographs and conduct a visual inspection of enemy area.

**STANDARD:** Located and photographed enemy positions in assigned sectors, to include: support and storage bases and command and control facilities. Visual checks were conducted when possible. The enemy was not engaged. Priority Intelligence Requests and other Information Requirements were reported to OPFOR HQ.

**COMPANY HEADQUARTERS** 

**TASK:** Plan Unit Mobilization in a Peacetime Environment (63-2-8027.34-0001)

(FM 100-17) (FM 100-23) (HANDBOOK REF 97-1)

**ITERATION:** 1 2 3 4 5 (Circle)

COMMANDER/LEADER ASSESSMENT: T P U (Circle)

**CONDITIONS:** The unit is operating in a normal peacetime environment at a normal state of readiness. The unit has a wartime mission with a corresponding operations plan on file. Unit is conducting its operational mission and mission essential task list training. The unit mobilization plan, movement plan, recall plan, security plan, unit access rosters, and current maps are available. The unit is deploying as part of a higher echelon deployment. Training requirements identified during this task are performed in the task: Perform Predeployment Training Activities. Peacetime deployment planning activities are performed day or night under all environmental conditions, except nuclear, biological, and chemical.

NOTE: Mobilization plans are required only for reserve components units. Reserve component-specific task steps and performance measures are annotated "reserve component". This task should not be trained in MOPP4.

**TASK STANDARDS:** Mobilization plan (reserve component), movement plan, and readiness standing operating procedures were completed in accordance with governing regulations and higher headquarters directions.

TASK STEPS AND PERFORMANCE MEASURES	GO	NO-GO
* 1. Commander analyzes mission.		
a. Identifies tasks in the operations plan/concept plan.		
<ul> <li>b. Identifies documented deployment policies and procedures from the readiness standing operating procedures. Mobilization plan (reserve component) and movement plan.</li> </ul>		
c. Updates unit mission essential task list to reflect current mission.		
<ul> <li>d. Verifies mission parameters and details with higher headquarters.</li> </ul>		
e. Briefs unit leaders on deployment and mission requirements.		
* 2. Commander directs deployment planning.		
<ul> <li>Directs mobilization officer to update mobilization plan (reserve component) based on current mission guidance.</li> </ul>		
<ul> <li>Directs unit movement officer to update the unit movement plan based on current mission guidance.</li> </ul>		
<ul> <li>c. Verifies unit movement officer and alternate unit movement officer are on orders and trained.</li> </ul>		
d. Direct unit leaders to update unit readiness standing operating procedures.		
<ul> <li>e. Directs unit leaders to update unit battle book, to include the unit missions, organization, locations of mobilization station and ports, and extracts from the applicable plans.</li> </ul>		
f. Coordinates mission parameters and details with higher headquarters.		
g. Identifies deployment training requirements.		
h. Validates mobilization plan (reserve component).		
* 3. Mobilization officer updates mobilization plan (reserve component).		
NOTE: Mobilization plan is updated annually or whenever a change occurs in unit mission or structure.		
a. Revalidates support agreements.		

TASK STEPS AND PERFORMANCE MEASURES	GO	NO-GO
b. Updates annexes. c. Validates unit retrieval plan.		
<ul> <li>* 4. Unit movement officer updates unit movement plan.</li> <li>NOTE: The unit movement plan is updated annually or whenever a change occurs in unit mission or structure.</li> <li>a. Identifies the administrative, logistics, and coordinating requirements for the plan.</li> <li>b. Verifies load plans are current and entered into the automated unit</li> </ul>		
equipment list. c. Updates deployment equipment list based on current mission. d. Updates air load plan based on current mission. e. Prepares movement binders with key data, to include checklists, the current copy of the automated unit equipment list, the deployment equipment list, and strip maps.		
f. Identifies hazardous and sensitive/classified cargo and handling procedures. g. Identifies blocking, bracing, packing, and crating team material		
requirements.  h. Coordinates ground movement plan to designated ports with supporting installation transportation office and local authorities.  i. Verifies personnel identified for deployment equipment teams, super cargoes, and advance parties are deployable.  j. Coordinates tactical information and security requirements with the S2/S3 Section.		
<ul> <li>* 5. Commander reviews unit readiness status. <ul> <li>a. Validates requisitions for all equipment shortages.</li> <li>b. Directs unit supply to conduct an inventory of unit basic load items.</li> <li>c. Identifies unit training status for deployment mission, to include individual/crew served weapons; nuclear, biological, and chemical team; driver certification; special equipment; rail teams; air load/pallet build team; blocking, bracing, packing, and crating team; and hazardous material handlers.</li> <li>d. Directs unit headquarters to coordinate unit soldier readiness processing with S1 or supporting installation.</li> <li>e. Directs unit to maintain mobilization packet for each soldier in accordance with directives (reserve component).</li> <li>f. Directs personnel section to screen members not available for deployment.</li> <li>g. Resolves nondeployable personnel issues.</li> <li>h. Maintains unit liaison with mobilization station.</li> <li>i. Directs maintenance section to identify maintenance affecting readiness.</li> <li>j. Initiates action to resolve unit maintenance problems affecting readiness.</li> <li>k. Directs unit safety officer to prepare risk assessment of the deployment operation.</li> </ul> </li> </ul>		
<ul> <li>* 6. Prepare for mobilization.</li> <li>a. Update section portions of the readiness standing operating procedures and tactical standing operating procedures.</li> <li>b. Update section portions of the unit battle book, to include the unit mission, organization, locations of mobilization station and ports and extracts from the applicable operations plans.</li> <li>c. Provide input to commander for update of unit mission essential task list.</li> </ul>		
7. Headquarters plans for deployment. a. Identifies rear detachment requirements.		

	TASK STEPS AND PERFORMANCE MEASURES	GO	NO-GO
b.	Plans for property transfer, turnover, and control procedures.		
C.	Verifies family support group program has been established and key		
	personnel are available.		
	Prepares plan for storing personnel property and privately owned vehicles.		
e.	Coordinates accreditation of automated information systems (reserve component).		
f.	Identifies key personnel to be ordered to duty in advance of the unit (reserve component).		
g.	Coordinates with S1 for all unit personnel to go through soldier readiness processing.		
h.	Maintains a mobilization packet for each soldier in accordance with directives (reserve component).		
i.	Coordinates update of readiness standing operating procedures and tactical standing operating procedures by section.		
l i.	Prepares communications plan.		
	Identifies force protection measures.		
	Prepares risk assessment of the deployment operation.		
8. Con	duct deployment training.		
	Conduct load out test as directed.		
b.	Train load teams, such as rail loading teams, packing and crating teams,		
	blocking and bracing teams, aerial/sea port load teams in specific team		
	operations.		
C.	Conduct mobilization status briefing for all unit personnel (reserve		
	component).		
	Conduct test of alert notification plan.		
e.	Conduct hazardous material training as needed.		

TASK PERFORMANCE / EVALUATION SUMMARY BLOCK							
ITERATION	1	2	3	4	5		TOTAL
TOTAL TASK STEPS EVALUATED							
TOTAL TASK STEPS "GO"							
TRAINING STATUS "GO"/"NO-GO"							

<sup>&</sup>quot;\*" indicates a leader task step.

Task Number	Task Title	References
551-88N-0002(SL2)	Prepare for Unit Movement	STP 21-24-SMCT
551-88N-0003(SL4)	Plan Unit Move	STP 21-24-SMCT
551-88N-0004(SL3)	Coordinate Unit Movement	STP 21-24-SMCT
850-001-2000(SL2)	Employ Accident Prevention Measures and	STP 21-24-SMCT
	Risk Mgt Process	
850-001-4001(SL4)	Integrate Risk Mgt Into Platoon	STP 21-24-SMCT

# SUPPORTING COLLECTIVE TASKS: NONE

# **OPFOR TASKS AND STANDARDS: NONE**

**COMPANY HEADQUARTERS** 

TASK: Plan Unit Deployment Activities Upon Receipt of a Warning Order (63-2-8028.34-0001)

(<u>FM 100-17</u>) (FM 55-10) (FM 55-312)

(FM 55-9) (HANDBOOK REF 97-1)

**ITERATION:** 1 2 3 4 5 (Circle)

COMMANDER/LEADER ASSESSMENT: T P U (Circle)

**CONDITIONS:** The unit is at a normal state of deployment readiness and receives a warning order to prepare for deployment. The charge of quarters or 1SG has notified the commander. This task occurs concurrently with the task perform deployment alert activities. The mobilization plan (reserve component), movement plan, recall plan, security plan, unit access rosters, and current maps are available. The unit has a trained officer and/or NCO appointed as unit movement officer and alternate unit movement officer. The unit is deploying as part of a higher echelon deployment. Deployment planning activities are performed day or night under all environment conditions, except nuclear, biological, and chemical.

NOTE: Mobilization plans are required only for reserve component units. Reserve component-specific task steps and performance measures are annotated "(reserve component)". This task should not be trained in MOPP4.

**TASK STANDARDS:** Mobilization plan (reserve component) and movement plan were completed in accordance with governing regulations and higher headquarters directions.

TASK STEPS AND PERFORMANCE MEASURES	GO	NO-GO
<ul> <li>* 1. Commander analyzes mission.</li> <li>a. Identifies tasks in the deployment warning order.</li> <li>b. Identifies documented relocation policies and procedures form the tactical standing operating procedures, readiness standing operating procedures, mobilization plan (reserve component), and movement order.</li> <li>c. Issues warning notice to unit leaders.</li> <li>d. Coordinates mission parameters and details with higher headquarters.</li> <li>e. Briefs unit leaders on deployment and mission requirements.</li> </ul>		
<ul> <li>* 2. Commander reviews unit readiness status.</li> <li>a. Identifies equipment shortages.</li> <li>b. Requests assistance from higher headquarters to rectify equipment shortages.</li> <li>c. Directs unit supply to conduct an inventory of on-hand unit basic load items.</li> <li>d. Identifies unit training status for deployment mission, to include for individual/crew served weapons; nuclear, biological, and chemical teams; driver certification; special equipment; rail teams; air load/pallet build team; blocking, bracing, packing, and crating team; automated airload planning system; hazardous material certified personnel; and other automated systems operators.</li> <li>e. Directs unit headquarters to coordinate unit soldier readiness processing with S1 or with supporting installation.</li> <li>f. Directs maintenance section to identify maintenance issues affecting readiness.</li> </ul>		
<ul><li>g. Initiates action to resolve unit maintenance problems affecting readiness.</li><li>h. Directs unit headquarters to review personnel status.</li></ul>		

TASK STEPS AND PERFORMANCE MEASURES	GO	NO-GO
i. Initiates action to resolve nondeployable personnel issues.		
<ul> <li>* 3. Commander directs deployment planning. <ul> <li>a. Directs mobilization officer to update mobilization plan based on current mission guidance (reserve component).</li> <li>b. Directs unit movement officer to update movement plan based on current mission guidance.</li> <li>c. Directs unit leaders to update battle book, to include the unit mission, organization, locations of mobilization stations, and ports and extracts from the applicable operations plans.</li> <li>d. Coordinates mission parameters and details with higher headquarters.</li> <li>e. Directs unit safety officer to prepare risk assessment of the deployment operation.</li> <li>f. Identifies deployment training requirements.</li> </ul> </li> <li>* 4. Mobilization officer updates mobilization plan (reserve component).</li> </ul>		
a. Validates support agreements.     b. Updates mobilization plan annexes.		
<ul> <li>* 5. Unit movement officer updates unit movement plan.</li> <li>a. Identifies the administrative, logistics, and coordinating requirements for the plan based on the current mission.</li> <li>b. Verifies load plans are current and entered into the automated unit equipment list.</li> <li>c. Updates deployment equipment list based on current mission.</li> <li>d. Updates air load plan based on current mission.</li> <li>e. Updates movement binders with current mission data.</li> <li>f. Identifies hazardous and sensitive cargo to be deployed.</li> <li>g. Verifies hazardous and sensitive/classified cargo handling procedures with installation unit movement coordinator.</li> <li>h. Updates blocking, bracing, packing and crating team materiel requirements.</li> <li>i. Verifies ground movement plan to designated ports is current.</li> <li>j. Verifies personnel listed for deployment equipment teams, supercargoes, and advance parties are deployable.</li> <li>k. Coordinates tactical information and security requirements with the S2/S3 Section.</li> </ul>		
<ul> <li>6. Headquarters plans for deployment.</li> <li>a. Identifies rear detachment requirements based on current mission.</li> <li>b. Identifies advance party personnel requirements.</li> <li>c. Plans for property transfer, turnover, and control procedures.</li> <li>d. Verifies family support group program key personnel are available.</li> <li>e. Verifies unit deployment team personnel are available.</li> <li>f. Requests commander assign additional and/or replacement personnel for deployment teams and advance party.</li> <li>g. Prepares plan for storing personal property and privately owned vehicles.</li> <li>h. Coordinates accreditation of automated information systems (reserve component).</li> <li>i. Identifies key personnel to be ordered to duty in advance of the unit (reserve component).</li> <li>j. Updates readiness standing operating procedures.</li> <li>k. Prepares communications plan.</li> <li>l. Identifies force protection measures for each step of the deployment process.</li> <li>m. Identifies required reports to higher headquarters during deployment process.</li> </ul>		

TASK STEPS AND PERFORMANCE MEASURES	GO	NO-GO
n. Identifies rules of engagement for gaining theater.		
<ul> <li>Performs risk assessment of deployment operation.</li> </ul>		

TASK PERFORMANCE / EVALUATION SUMMARY BLOCK							
ITERATION	1	2	3	4	5		TOTAL
TOTAL TASK STEPS EVALUATED							
TOTAL TASK STEPS "GO"							
TRAINING STATUS "GO"/"NO-GO"							

<sup>&</sup>quot;\*" indicates a leader task step.

Task Number	Task Title	References
101-92Y-0001(SL4)	Supervise Supply Activities	STP 21-24-SMCT
101-92Y-0006(SL2)	Inspect equipment for accountability, cleanliness, and serviceability	STP 21-24-SMCT
551-88N-0002(SL2)	Prepare for Unit Movement	STP 21-24-SMCT
551-88N-0003(SL4)	Plan Unit Move	STP 21-24-SMCT
551-88N-0004(SL3)	Coordinate Unit Movement	STP 21-24-SMCT
850-001-2000(SL2)	Employ Accident Prevention Measures and Risk Mgt Process	STP 21-24-SMCT
850-001-4001(SL4)	Integrate Risk Mgt Into Platoon	STP 21-24-SMCT

SUPPORTING COLLECTIVE TASKS: NONE

**OPFOR TASKS AND STANDARDS: NONE** 

**COMPANY HEADQUARTERS** 

**TASK:** Plan Unit Redeployment (63-2-8029.34-0001)

(<u>FM 100-17</u>) (FM 55-1) (FM 55-10)

(HANDBOOK REF 97-1)

**ITERATION:** 1 2 3 4 5 (Circle)

COMMANDER/LEADER ASSESSMENT: T P U (Circle)

**CONDITIONS:** The unit receives a warning order to deploy to home station. The unit is located in the tactical assembly area. Some personnel and administrative actions are initiated in the tactical assembly area and completed in the rear assembly area. The unit is redeploying as part of a higher headquarters redeployment. The redeployment movement plan is available. The unit has a unit movement officer. Preparation activities for redeployment are performed day or night. This task should not be trained in MOPP4.

**TASK STANDARDS:** The redeployment movement plan was completed in accordance with governing regulations and higher headquarters directions.

TASK STEPS AND PERFORMANCE MEASURES	GO	NO-GO
<ul> <li>* 1. Commander analyzes redeployment mission.</li> <li>a. Identifies tasks in the deployment warning order.</li> <li>b. Identifies documented redeployment policies and procedures from the tactical standing operating procedures, redeployment plan, movement order, operations plans, and operations orders.</li> <li>c. Issues warning notice to unit leaders.</li> <li>d. Coordinates mission parameters and details with higher headquarters.</li> <li>e. Identifies redeployment criteria required for unit validation.</li> <li>f. Verifies unit follow-on mission.</li> <li>g. Briefs unit leaders on redeployment and mission requirements.</li> </ul>		
<ul> <li>* 2. Commander reviews unit readiness status.</li> <li>a. Identifies equipment shortages.</li> <li>b. Inventories unit basic load items.</li> <li>c. Identifies training status of individual/crew-served weapons; nuclear, biological, and chemical teams; driver certification; special equipment; rail teams; air load/pallet build team; blocking, bracing, packing, and crating team; automated airland planning system; hazardous material certified personnel; and other automated system operators.</li> <li>d. Identifies unit maintenance problems.</li> <li>e. Directs unit headquarters to review personnel status.</li> <li>f. Requests support to correct readiness deficiencies.</li> </ul>		
<ul> <li>* 3. Commander directs redeployment planning.</li> <li>a. Directs unit movement officer to update redeployment movement plan based on current mission guidance and timeline from higher headquarters.</li> <li>b. Directs unit leaders to update battle book, to include the unit mission, organization, redeployment ports information, and extracts from the applicable operations plans.</li> <li>c. Directs unit safety officer to prepare a risk assessment of the deployment operation.</li> <li>d. Issues redeployment operations order.</li> </ul>		

TASK STEPS AND PERFORMANCE MEASURES	GO	NO-GO
<ul> <li>* 4. Unit movement officer updates redeployment movement plan.</li> <li>a. Updates the administrative, logistics, and coordinating requirements for the plan based on current mission.</li> <li>b. Updates redeployment movement plan based on current mission guidance.</li> <li>c. Verifies load plans are current and entered into the automated unit equipment list.</li> <li>d. Updates deployment equipment list based on current missions.</li> <li>e. Updates movement binders with mission specific information.</li> <li>f. Identifies hazardous and sensitive/classified handling procedures for each mode of transport and each port.</li> <li>g. Updates blocking, bracing, packing, and crating team materiel requirements.</li> <li>h. Verifies status of personnel listed for redeployment equipment teams, supercargoes, and advance parties.</li> <li>i. Coordinates tactical information and security requirements with the operations section.</li> </ul>		
<ul> <li>5. Headquarters plans for redeployment.</li> <li>a. Plans steps to meet redeployment validation criteria.</li> <li>b. Identifies force protection measures in the assembly areas and marshaling areas.</li> <li>c. Incorporates redeployment family reunion requirements into planning timeline.</li> <li>d. Plans media contact for return to home station.</li> <li>e. Initiates planning for welcome home ceremony.</li> <li>f. Identifies requirements and plan for stress control briefings.</li> <li>g. Provides rear detachment with information on redeployment for dissemination to families.</li> <li>h. Performs risk assessment on redeployment operations.</li> </ul>		

TASK PERFORMANCE / EVALUATION SUMMARY BLOCK							
ITERATION	1	2	3	4	5		TOTAL
TOTAL TASK STEPS EVALUATED							
TOTAL TASK STEPS "GO"							
TRAINING STATUS "GO"/"NO-GO"							

<sup>&</sup>quot;\*" indicates a leader task step.

Task Title	References
Plan Unit Move	STP 21-24-SMCT
Coordinate Unit Movement	STP 21-24-SMCT
Employ Accident Prevention Measures and	STP 21-24-SMCT
Risk Mgt Process	
Control Mission Safety Hazard	STP 21-24-SMCT
Integrate Risk Mgt Into Platoon	STP 21-24-SMCT
	Plan Unit Move Coordinate Unit Movement Employ Accident Prevention Measures and Risk Mgt Process Control Mission Safety Hazard

# SUPPORTING COLLECTIVE TASKS: NONE

# **OPFOR TASKS AND STANDARDS: NONE**

**ELEMENTS: CE/IEW MAINT PLT HQ** 

COMMAND SECTION ANAL & CTRL ELEM HQ SVC SPT PLT HQ

**COMPANY** 

**COMPANY HEADQUARTERS** 

**TASK:** Move Tactically (07-3-C211.34-0001)

(FM 7-7) (FM 7-10) (FM 7-20)

(STP 7-11B24-SM-TG)

ITERATION: 1 2 3 4 5 M (Circle)

COMMANDER/LEADER ASSESSMENT: T P U (Circle)

**CONDITIONS:** While conducting tactical operations as part of a task force, the platoon receives an OPFORD/FRAGO directing it to conduct tactical movement. The order includes graphic control measures for movement; it may or may not designate the route or axis of advance. Enemy contact may or may not be expected during the movement. Some iterations of this task should be performed in MOPP4.

**TASK STANDARDS:** The platoon moves on the route or axis of advance using formations and techniques of movement as specified in the OPORD/FRAGO or as directed by their platoon leader. As necessary, the platoon adjusts the route/axis, formation, and/or movement technique in response to the changing probability of enemy contact and/or changes in the tactical situation. Maintains movement security at all times.

TASK STEPS AND PERFORMANCE MEASURES	GO	NO-GO
<ul> <li>* 1. Platoon leader conducts troop-leading procedures, with emphasis on the following planning considerations: <ul> <li>a. Executes the eight troop-leading steps as thoroughly as the tactical situation permits.</li> <li>b. Develops a thorough mission analysis, focusing on the factors of mission, enemy, terrain, troops-time and civilian considerations (METT-TC). Assign all squads an area of responsibility.</li> <li>c. Conducts reconnaissance and develops a movement plan as time permits. Direct squad leaders to assign individual areas of responsibility.</li> <li>d. Plan the use of dismounts when any of the following condition apply: <ul> <li>(1) Detailed reconnaissance is required.</li> <li>(2) Stealth is required</li> <li>(3) Enemy contact is expected or visual contact has been made.</li> <li>(4) Vehicle movement is restricted by terrain.</li> <li>(5) Time is not limited</li> <li>(6) Security is the primary concern.</li> <li>e. Initiates movement to designated route or sector as required to support the plan.</li> </ul> </li> </ul></li></ul>		
<ul> <li>* 2. Determine appropriate movement route, technique, and formation based on mission analysis and reconnaissance.</li> <li>a. Select movement route that provides adequate cover and concealment (unless specified in the OPORD/FRAGO).</li> <li>b. Selects technique of movement based on METT-TC (unless specified in the OPORD/FRAGO).</li> <li>(1) Selects traveling technique when speed is necessary and enemy contact is not likely. OR</li> </ul>		

TASK STEPS AND PERFORMANCE MEASURES	GO	NO-GO
(2) Selects traveling overwatch technique when speed is necessary, but enemy contact is possible. OR (3) Selects bounding overwatch technique when enemy contact is expected or when crossing a danger area. (a) Selects alternate bounding method when a secure, but more rapid, advance is required. (b) Selects successive bounding methods when maximum security and ease of control are required. c. Selects movement formation based on METT-TC (unless specified in the OPORD/FRAGO or unit SOP. (1) Selects column formation when speed is critical, when the platoon is moving through restrictive terrain on a specific route, and/or when enemy contact is not likely. OR (2) Selects staggered column formation when speed is critical, when there is limited area for lateral dispersion, and/or when enemy contact is not likely. OR (3) Selects vee formation when terrain restricts movement or when overwatch within the platoon is required. OR (4) Selects line formation when the commander specifies maximum reconnaissance forward and/or multiple separate reconnaissance sources. 3. Employ the selected technique of movement and formation.	GO	NO-GO
a. Uses the correct visual signal and/or voice command. OR     b. Uses graphic control measures or other cues to initiate the technique of movement.		
* 4. Designate the movement technique to be used based on METT-TC considerations.  a. As ordered, employs traveling techniques of movements.  (1) Assumes correct order of march as directed.  (2) Moves continuously as one unit, with one element trailing the other.  (3) Maintains interval and dispersion between vehicles as terrain and weather permit.  (4) Uses terrain driving techniques by individual vehicles to reduce exposure.  (5) Maintains visual contact between lead and trail elements.  (6) As much as possible, maintains team integrity and organizes the formation for the ease of deployment for the upcoming mission.  (7) Maintains areas of responsibility for observation and fire to ensure 360 degree security.  b. As ordered, employs traveling overwatch technique of movement.  (1) Choose the appropriate formation  (a) Team vee  (b) Team wedge  (2) Assumes positions as lead and tail elements as designated.  (3) Lead elements moves continuously while the trail element halts periodically at vantage points from which it can provide overwatch/support by fire for the lead elements  (4) Uses terrain driving (when mounted) techniques by individual vehicles to reduce exposure.  (5) Maintain command and control of platoon/team, using hand-and-arm signals of FM communications as the terrain allows  (6) Maintains 360 degree security.  (7) Scouts as necessary to maintain security.		

TASK STEPS AND PERFORMANCE MEASURES	GO	NO-GO
c. As ordered, employs bounding overwatch technique of movement		
(1) Assumes appropriate formation (team vee or team wedge) as		
designated. (2) Assumes positions as lead (bounding) and trail (overwatch) elements		
as designated.		
(3) Executes the following actions when using alternate bounds:		
(a) The designated overwatch element (called A team in this		
example; it can also be a single vehicle) occupies firing positions		
that afford optimum fields of observation and fire and provides		
overwatch/support by fire or the bounding element (team B in this example).		
(b) Once team A reports "SET", team B begins its bound past team		
A, taking care not to obstruct the overwatch element's fields of		
observation and fire (IAW METT-TC)		
(c) Team B occupies overwatch/SBF position within observation		
range of team A and no more than half the distance of the		
maximum effective range of team A's main weapon system.  ( d) Once team B reports "SET", team A begins its bound in the		
direction of team B's position.		
(e) Team A occupies the position an overwatch/SBF position abreast		
of team B, taking care not obstruct fields of observation and fire		
(IAW METT-TC).		
(f) The two elements/vehicles repeat this sequence of bounding until		
the platoon/team halt or the technique of movement is changed.  (g) Platoon/team dismounts scouts as necessary to provide security.		
1		
5. Platoon/team moves using appropriate formation as directed by the platoon/team		
leader. a. Executes column formation.		
(1) Briefs team leaders on the route of march(and specifies use of way		
points		
(2) Position himself where the platoon can most effectively execute the		
formation and where he can best command and control the platoon		
<ul><li>(3) direct teams to move to designated position with in the formation.</li><li>(4) Ensures proper intervals and speed is maintained.</li></ul>		
(4) Ensures proper intervals and speed is maintained. (5) Provides 360 degree security.		
b. Executes staggered column formation		
(1) Brief team leaders on the route of march, specifies use of waypoints.		
(2) Positions himself where the platoon can most effectively execute the		
formation and where he can best command and control the platoon		
(3) Directs teams to move into designated positions within the formation, with individuals staggered on alternate sides of the prescribe route and		
the trail sections positioned to provide overwatch for the lead section,		
as necessary		
(4) Ensure soldiers maintain proper lateral dispersion, interval and speed.		
(5) Provide 360 degree security.		
c. Execute a vee formation  (1) Plotoon leader deploys team C. Plotoon Sergeont deploys team P.		
<ul><li>(1) Platoon leader deploys team C, Platoon Sergeant deploys team B.</li><li>(2) A and B teams reconnoiter forward while team C provides</li></ul>		
overwatch/support by fire.		
(3) Ensure soldiers maintain positions so that the trail team can monitoring		
the lead teams' movement.		
(4) Ensures soldiers maintain proper later dispersion, interval and speed.		
(5) Provide security to the front and flanks.		
d. Execute a line formation	I .	

TASK STEPS AND PERFORMANCE MEASURES	GO	NO-GO
(1) Platoon deploys in linear configuration, allowing maximum		
reconnaissance forward.		
<ul><li>(2) Platoon leader deploys team C; Platoon Sergeant should deploy team B.</li></ul>		
<ul><li>(3) Ensure soldiers maintain proper lateral dispersion, interval, and speed.</li><li>(4) Provide security to the front</li></ul>		
<ul> <li>6. Platoon executes herringbone or coil formation when it must establish local security during a halt or at the completion of tactical movement.</li> <li>a. Executes a herring bone formation when the platoon makes a scheduled or unscheduled halt (assume a hasty defense with 360 degree security while remaining postured to resume movement in the direction of travel.</li> <li>(1) Uses graphic control measures or a cue to initiate the formation change. or</li> <li>(2) Uses proper voice command or visual signals.</li> </ul>		
(3) Directs soldiers to move into covered and concealed positions on alternating sides of the route.		
<ul><li>(4) Directs soldiers to orient outward and maintain proper dispersion.</li><li>(5) Maintain 360 degree security.</li></ul>		
(6) In an unscheduled halt, take the following actions.		
(a) Determine the cause of the halt.		
(b) Inform leaders of the halt and its cause.		
(c) Develop a course of action.		
( d) Resume movement as soon as possible. (7) In a scheduled halt, take the following actions.		
(a) Direct platoon to perform maintenance operations.		
( a) Direct platoon to perform maintenance operations.  ( b) Direct platoon to conduct resupply operations if required.		
b. Executes a coil formation when the platoon/team is operating independently and must establish 360 degrees of security during extended halts or lulls in combat IAW METT-TC factors		
(1) Uses graphic control measures or a cute to initiate the formation		
change. or		
(2) Uses proper voice command or visual signal.		
(3) In a HMMWV, vehicles move into designated positions within the formation. These steps apply:		
<ul> <li>(a) A Team occupies a cover and concealed position in the direction of travel (12 o'clock).</li> </ul>		
(b) B Team occupies a covered and concealed position at 3 o'clock.		
(c) C Team occupies a covered and concealed position at 9 o'clock.		
(d) D Team occupies a covered and concealed position at 6 o'clock.		
<ul> <li>(e) Headquarters team occupies a covered and concealed position in the center of the formation.</li> </ul>		
(4) Orient vehicles outward and maintains proper dispersion IAW METT- TC and/or OPORD/FRAGO.		
(5) Orient weapons outward to maintain 360 degree security.		

TASK PERFORMANCE / EVALUATION SUMMARY BLOCK							
ITERATION	1	2	3	4	5	М	TOTAL
TOTAL TASK STEPS EVALUATED							
TOTAL TASK STEPS "GO"							
TRAINING STATUS "GO"/"NO-GO"							

<sup>&</sup>quot;\*" indicates a leader task step.

Task Number	Task Title	References
04-3306.01-0001	Control Movement Techniques	STP 21-II-MQS STP 21-I-MQS
071-326-0502(SL1)	Move Under Direct Fire	STP 21-1-SMCT
071-326-0503(SL1)	Move Over, Through, or Around Obstacles (Except Minefields)	STP 21-1-SMCT
071-326-0510(SL1)	React to Indirect Fire While Dismounted	STP 21-1-SMCT
071-326-0515	SELECT A MOVEMENT ROUTE USING A MAP	STP 21-24-SMCT
071-326-3002(SL1)	React to Indirect Fire While Mounted	STP 21-1-SMCT
071-326-5630	CONDUCT MOVEMENT TECHNIQUES BY A PLATOON	STP 21-24-SMCT
071-329-1006(SL1)	Navigate from One Point on the Ground to Another Point While Dismounted	STP 21-1-SMCT
071-329-1030(SL1)	Navigate from One Point on the Ground to Another Point While Mounted	STP 21-1-SMCT
191-380-0109(SL4)	PLAN PATROL ACTIVITIES	STP 21-24-SMCT
850-001-2000(SL2)	Employ Accident Prevention Measures and Risk Mgt Process	STP 21-24-SMCT
850-001-3001(SL3)	Control Mission Safety Hazard	STP 21-24-SMCT
850-001-4001(SL4)	Integrate Risk Mgt Into Platoon	STP 21-24-SMCT

### SUPPORTING COLLECTIVE TASKS: NONE

## **OPFOR TASKS AND STANDARDS**

**TASK:** Conduct Hasty Ambush (34-OPFOR-1003)

**CONDITION:** OPFOR element is moving in a concealed area when an enemy element is reported moving along an adjacent route.

**STANDARD:** The ambush site was prepared before the arrival of enemy element. The enemy force was surprised and casualties were inflicted within the designated kill zone. Delayed enemy march element from reaching its specified destination. Withdrew, on order, within two minutes of ambush initiation. Reported results of mission to headquarters.

**TASK:** Conduct Air Attacks (34-OPFOR-1006)

**CONDITION:** OPFOR elements in the rear area have forwarded the coordinates of enemy facilities/elements. OPFOR aircraft have been dispatched to attack enemy installations or convoys.

**STANDARD:** Support sites, command and control facilities, and/or convoys were located. Attack runs on designated targets were conducted. Enemy equipment, supplies, and vehicles were destroyed and enemy personnel were killed.

TASK: Disrupt Enemy Movement and Operations Using Tactical Nuclear Weapons (34-OPFOR-1002)

**CONDITION:** Orders have been received to use tactical nuclear weapons in the enemy's rear. Key locations have been identified.

**STANDARD:** Tactical nuclear missiles were delivered on target. Movement of equipment and supplies was disrupted or delayed to forward areas. Enemy equipment and supplies were destroyed. A high rate of nuclear casualties was inflicted among enemy troops.

TASK: Conduct Aerial Reconnaissance (34-OPFOR-1007)

**CONDITION:** OPFOR HQ requires intelligence on the location and identification of enemy elements. Aircraft is dispatched to take photographs and conduct a visual inspection of enemy area.

**STANDARD:** Located and photographed enemy positions in assigned sectors, to include: support and storage bases and command and control facilities. Visual checks were conducted when possible. The enemy was not engaged. Priority Intelligence Requests and other Information Requirements were reported to OPFOR HQ.

**TASK:** Disrupt Enemy Movement and Operations Using Persistent and Non-Persistent Chemical Weapons (34-OPFOR-1001)

**CONDITION:** Conventional artillery weapons or aircraft are available to deliver chemical weapons. Routes and key bases in the rear area have been selected.

**STANDARD:** Chemical agents were delivered into targeted areas. The movement of enemy supplies and equipment to forward areas was delayed by disrupting command and control systems. Enemy movement was successfully channeled into predesignated ambush areas. Enemy supplies and equipment were contaminated. A high rate of casualties were inflicted on enemy forces.

**TASK:** Conduct Deliberate Ambush (34-OPFOR-1004)

**CONDITION:** OPFOR element is operating along an enemy major supply route. Intelligence has reported an enemy convoy approaching the element. Headquarters has ordered complete destruction of the march element. The march element is approximately fifteen minutes from the ambush point. OPFOR element possesses automatic weapons, anti-armor weapons, and command detonated mines.

**STANDARD:** Prepared ambush site before arrival of enemy convoy. Surprised enemy forces. Forced enemy march element to halt in kill zone. Killed, wounded, or captured enemy personnel and destroyed all vehicles and equipment. Consolidated and withdrew from the area on order. Results of the mission were reported to headquarters.

**TASK:** Maintain Contact (34-OPFOR-1011)

**CONDITION:** OPFOR element is tactically engaged with enemy base defense forces. Enemy forces are withdrawing under pressure.

**STANDARD:** The enemy forces were engaged decisively. As the enemy withdrew, the unit or force advanced maintaining contact.

**TASK:** Conduct Sniper Operations (34-OPFOR-1005)

**CONDITION:** OPFOR element has received a sniper mission from headquarters. Snipers are assigned missions in the enemy rear area along major supply routes and near support sites.

**STANDARD:** Infiltrated enemy area of operations and set up a well concealed location. Vehicle drivers or personnel on foot were engaged with short bursts of semiautomatic fire. Selected targets were killed or wounded. Prevented position from being discovered and evacuated the area without being detected. Results of the operation were reported to OPFOR headquarters.

TASK: Attack (34-OPFOR-1010)

**CONDITION:** Enemy rear area support base has been located. PIR's and other intelligence requirements have been obtained by OPFOR patrols. Element has automatic and anti-armor weapons, and light mortars. Element is approximately the size of two platoons.

**STANDARD:** An attack plan was developed. An attack was initiated using a scheme of maneuver that exploited enemy flanks, gaps, and weaknesses. Covered and concealed routes were used to approach enemy areas. Employed indirect fire to support attack. Penetrated enemy defenses. Destroyed equipment and supplies, inflicted casualties, isolated the support base, and blocked reinforcements. The enemy unit was forced to displace.

TASK: Conduct Electronic Warfare (34-OPFOR-1012)

**CONDITION:** OPFOR employs collection and direction finding assets (ground and air), to monitor and locate enemy forces.

**STANDARD:** The positions of enemy command, intelligence, and logistics units were located. The locations of the positions were forwarded to OPFOR headquarters. Jamming signals were used against enemy radio receivers. Enemy radio nets were monitored and all information of intelligence value was reported to OPFOR HQ.

TASK: Conduct Raid (34-OPFOR-1009)

**CONDITION:** OPFOR element has occupied an objective rally point and has orders to conduct a raid on a rear area base.

**STANDARD:** Enemy forces were surprised. Assaulted enemy support base and accomplished assigned tasks. Specified equipment and supplies were destroyed. Decisive engagement was avoided. All personnel were withdrawn from the area within the prescribed time. The collected intelligence data satisfied the Priority Intelligence Requirements.

**ELEMENTS: SVC SPT PLT HQ** 

CE/IEW MAINT PLT HQ

**COMPANY** 

COMPANY HEADQUARTERS ANAL & CTRL ELEM HQ

**TASK:** Perform a Tactical Road March (07-3-C227.34-0001)

(<u>FM 21-18</u>) (FM 7-10) (FM 7-70)

(FM 7-8)

**ITERATION:** 1 2 3 4 5 M (Circle)

COMMANDER/LEADER ASSESSMENT: T P U (Circle)

**CONDITIONS:** The platoon has received an OPORD/FRAGO, completed with graphics to conduct a tactical road march as part of brigade task force operation. The order specifies the arrival time at the SP as well as the march speed, interval, and order of march. All planning and preparation are complete, including reconnaissance to determine the time-distance factor to the start point. Enemy contact is not expected. Some iterations of this task should be performed in MOPP4.

**TASK STANDARDS:** The platoon moves through the start point, check points, and release point at the times specified in the OPORD/FRAGO and completes movement to the location designated in the order.

TASK STEPS AND PERFORMANCE MEASURES	GO	NO-GO
<ul> <li>* 1. Platoon leader initiates road march and controls platoon movement toward the start point.</li> <li>a. Directs platoon to begin movement using designated formation, movement technique, and vehicle interval and speed.</li> <li>b. Position himself where he can best control the movement of the platoon.</li> <li>c. Uses visual signals or FM radio to communicate with platoon in accordance with OPORD/FRAGO or unit SOP.</li> </ul>		
<ul> <li>2. Conduct the road movement.</li> <li>a. Cross start point at the designated time.</li> <li>b. Maintain personnel and vehicle intervals and rate of march specified in the order or unit SOP.</li> <li>c. Follow the prescribed route.</li> </ul>		
<ol> <li>Maintain local security throughout the movement.</li> <li>a. Maintain all-around observation at all times to include air guards.</li> <li>b. Orient as directed to establish unit local security.</li> </ol>		
<ol> <li>Report and react to enemy contact.</li> <li>Report and react in accordance with directions in OPORD.</li> <li>Report and react in accordance with unit SOP.</li> </ol>		
<ul> <li>5. Unit halts.</li> <li>a. Conduct halt at regular intervals in accordance with unit SOP (as the tactical situation permits) to rest troops, adjust and redistribute equipment, and perform foot hygiene.</li> <li>b. Position element to provide all-around security.</li> <li>c. Report all halts to next higher headquarters.</li> <li>d. Position vehicles in a herringbone formation.</li> <li>e. Dismount personnel to provide local security.</li> <li>f. Check condition of personnel and equipment.</li> </ul>		

TASK STEPS AND PERFORMANCE MEASURES	GO	NO-GO
g. Coordinate with adjacent unit.		
h. Report status to higher headquarters.		
* 6. Control the unit.		
<ul> <li>a. Use visual, messenger, or radio signals for control throughout the movement.</li> </ul>		
<ul> <li>Report control measures as directed by the SOP or the order.</li> </ul>		
c. Use or modify control measures from the order, as needed.		
7. Arrive at the release point at the time specified in the order.		
a. Meet the quartering party guide (if designated).		
b. Pass through the release point without halting.		
c. Report crossing to higher headquarters.		

TASK PERFORMANCE / EVALUATION SUMMARY BLOCK							
ITERATION	1	2	3	4	5	M	TOTAL
TOTAL TASK STEPS EVALUATED							
TOTAL TASK STEPS "GO"							
TRAINING STATUS "GO"/"NO-GO"							

<sup>&</sup>quot;\*" indicates a leader task step.

Task Number	Task Title	References
071-326-0510(SL1)	React to Indirect Fire While Dismounted	STP 21-1-SMCT
071-326-0608(SL2)	Use Visual Signaling Techniques	STP 21-24-SMCT
071-326-3002(SL1)	React to Indirect Fire While Mounted	STP 21-1-SMCT
071-326-3013(SL3)	CONDUCT A TACTICAL ROAD MARCH	STP 21-24-SMCT
071-326-5805(SL3)	Conduct a Route Reconnaissance Mission	STP 21-24-SMCT
071-329-1006(SL1)	Navigate from One Point on the Ground to	STP 21-1-SMCT
	Another Point While Dismounted	
071-329-1019(SL2)	Use a Map Overlay	STP 21-24-SMCT
071-329-1030(SL1)	Navigate from One Point on the Ground to	STP 21-1-SMCT
	Another Point While Mounted	
113-637-2001(SL1)	Communicate via a Tactical Radio	STP 21-1-SMCT
191-379-4407(SL2)	PLAN CONVOY SECURITY OPERATIONS	STP 21-24-SMCT
551-88M-0001(SL3)	Lead a Convoy Serial/March Unit	STP 21-24-SMCT
551-88M-0005(SL1)	Operate a Vehicle in a Convoy	STP 21-1-SMCT
850-001-2000(SL2)	Employ Accident Prevention Measures and	STP 21-24-SMCT
	Risk Mgt Process	
850-001-3001(SL3)	Control Mission Safety Hazard	STP 21-24-SMCT
850-001-4001(SL4)	Integrate Risk Mgt Into Platoon	STP 21-24-SMCT

## SUPPORTING COLLECTIVE TASKS: NONE

# **OPFOR TASKS AND STANDARDS**

TASK: Conduct Deliberate Ambush (34-OPFOR-1004)

**CONDITION:** OPFOR element is operating along an enemy major supply route. Intelligence has reported an enemy convoy approaching the element. Headquarters has ordered complete destruction of the march element. The march element is approximately fifteen minutes from the ambush point. OPFOR element possesses automatic weapons, anti-armor weapons, and command detonated mines.

**STANDARD:** Prepared ambush site before arrival of enemy convoy. Surprised enemy forces. Forced enemy march element to halt in kill zone. Killed, wounded, or captured enemy personnel and destroyed all vehicles and equipment. Consolidated and withdrew from the area on order. Results of the mission were reported to headquarters.

TASK: Conduct Sniper Operations (34-OPFOR-1005)

**CONDITION:** OPFOR element has received a sniper mission from headquarters. Snipers are assigned missions in the enemy rear area along major supply routes and near support sites.

**STANDARD:** Infiltrated enemy area of operations and set up a well concealed location. Vehicle drivers or personnel on foot were engaged with short bursts of semiautomatic fire. Selected targets were killed or wounded. Prevented position from being discovered and evacuated the area without being detected. Results of the operation were reported to OPFOR headquarters.

TASK: Conduct Air Attacks (34-OPFOR-1006)

**CONDITION:** OPFOR elements in the rear area have forwarded the coordinates of enemy facilities/elements. OPFOR aircraft have been dispatched to attack enemy installations or convoys.

**STANDARD:** Support sites, command and control facilities, and/or convoys were located. Attack runs on designated targets were conducted. Enemy equipment, supplies, and vehicles were destroyed and enemy personnel were killed.

TASK: Disrupt Enemy Movement and Operations Using Tactical Nuclear Weapons (34-OPFOR-1002)

**CONDITION:** Orders have been received to use tactical nuclear weapons in the enemy's rear. Key locations have been identified.

**STANDARD:** Tactical nuclear missiles were delivered on target. Movement of equipment and supplies was disrupted or delayed to forward areas. Enemy equipment and supplies were destroyed. A high rate of nuclear casualties was inflicted among enemy troops.

**TASK:** Conduct Aerial Reconnaissance (34-OPFOR-1007)

**CONDITION:** OPFOR HQ requires intelligence on the location and identification of enemy elements. Aircraft is dispatched to take photographs and conduct a visual inspection of enemy area.

**STANDARD:** Located and photographed enemy positions in assigned sectors, to include: support and storage bases and command and control facilities. Visual checks were conducted when possible. The enemy was not engaged. Priority Intelligence Requests and other Information Requirements were reported to OPFOR HQ.

**TASK:** Disrupt Enemy Movement and Operations Using Persistent and Non-Persistent Chemical Weapons (34-OPFOR-1001)

**CONDITION:** Conventional artillery weapons or aircraft are available to deliver chemical weapons. Routes and key bases in the rear area have been selected.

**STANDARD:** Chemical agents were delivered into targeted areas. The movement of enemy supplies and equipment to forward areas was delayed by disrupting command and control systems. Enemy movement was successfully channeled into predesignated ambush areas. Enemy supplies and equipment were contaminated. A high rate of casualties were inflicted on enemy forces.

**TASK:** Conduct Hasty Ambush (34-OPFOR-1003)

**CONDITION:** OPFOR element is moving in a concealed area when an enemy element is reported moving along an adjacent route.

**STANDARD:** The ambush site was prepared before the arrival of enemy element. The enemy force was surprised and casualties were inflicted within the designated kill zone. Delayed enemy march element from reaching its specified destination. Withdrew, on order, within two minutes of ambush initiation. Reported results of mission to headquarters.

TASK: Maintain Contact (34-OPFOR-1011)

**CONDITION:** OPFOR element is tactically engaged with enemy base defense forces. Enemy forces are withdrawing under pressure.

**STANDARD:** The enemy forces were engaged decisively. As the enemy withdrew, the unit or force advanced maintaining contact.

TASK: Attack (34-OPFOR-1010)

**CONDITION:** Enemy rear area support base has been located. PIR's and other intelligence requirements have been obtained by OPFOR patrols. Element has automatic and anti-armor weapons, and light mortars. Element is approximately the size of two platoons.

**STANDARD:** An attack plan was developed. An attack was initiated using a scheme of maneuver that exploited enemy flanks, gaps, and weaknesses. Covered and concealed routes were used to approach enemy areas. Employed indirect fire to support attack. Penetrated enemy defenses. Destroyed equipment and supplies, inflicted casualties, isolated the support base, and blocked reinforcements. The enemy unit was forced to displace.

TASK: Conduct Raid (34-OPFOR-1009)

**CONDITION:** OPFOR element has occupied an objective rally point and has orders to conduct a raid on a rear area base.

**STANDARD:** Enemy forces were surprised. Assaulted enemy support base and accomplished assigned tasks. Specified equipment and supplies were destroyed. Decisive engagement was avoided. All personnel were withdrawn from the area within the prescribed time. The collected intelligence data satisfied the Priority Intelligence Requirements.

**ELEMENTS: SVC SPT PLT HQ** 

CE/IEW MAINT PLT HQ

**COMPANY** 

ANAL & CTRL ELEM HQ COMPANY HEADQUARTERS

**TASK:** Occupy Assembly Area (07-3-C228.34-0001)

(<u>FM 7-10</u>) (FM 20-3) (FM 71-1)

(FM 7-7) (FM 7-8)

**ITERATION:** 1 2 3 4 5 M (Circle)

COMMANDER/LEADER ASSESSMENT: T P U (Circle)

**CONDITIONS:** The platoon has been ordered to occupy an assembly area in preparation for combat operations. The enemy has the capability to attack by air, ground and indirect fire. Some iterations of this task should be performed in MOPP4.

**TASK STANDARDS:** The platoon moved all personnel and essential equipment into thief assigned positions within the time specified in the operations order. Platoon occupation was not hindered by the enemy. The time required to prepare is increased when conducting this task in mission oriented protective posture-4 (MOPP-4).

TASK STEPS AND PERFORMANCE MEASURES	GO	NO-GO
<ul> <li>* 1. Quartering party under the supervision of the platoon leader, moves to the assembly are and prepares the area for the main body. <ul> <li>a. Establish initial site security.</li> <li>b. Reconnoiters the area.</li> <li>c. Prepare the area in accordance with the tactical standing operating procedures.</li> <li>d. Assign the section sectors.</li> <li>e. Check for and mark or remove enemy obstacles and mines.</li> <li>f. Check for nuclear, biological, and chemical contamination.</li> <li>g. Select crew weapons firing positions and avenues of approach.</li> <li>h. Select command post location.</li> <li>i. Establish internal/external wire communications.</li> </ul> </li> </ul>		
<ol><li>As the platoon enters the assembly area, quartering party members, waiting in covered and concealed positions, move out to guide them to their designated areas.</li></ol>		
<ul> <li>* 3. The platoon establishes and maintains local security from enemy air and ground forces.</li> <li>a. Squad leaders confirm defense sectors with platoon leader/platoon sergeant.</li> <li>b. Observation posts are placed on critical avenues of approach, and establish communications.</li> <li>c. Unit maintains noise, light and camouflage discipline.</li> <li>d. Conduct patrols in accordance with tactical standing operating procedures.</li> <li>e. Issue a contingency plan in case of enemy contact.</li> </ul>		
The unit prepares for the next mission in accordance with tactical standing operating procedures.		

TASK STEPS AND PERFORMANCE MEASURES	GO	NO-GO
<ul> <li>5. The platoon leader/platoon sergeant coordinates, as a minimum, with the element on the left and right.</li> <li>a. Establishes responsibility for overlapping enemy avenues of approach between adjacent.</li> <li>b. Exchanges information on observation posts and unit signals.</li> </ul>		
<ul> <li>6. The platoon leader/platoon sergeant develops a defense plan to occupy assembly area.</li> <li>a. Prepares the defense diagram.</li> <li>b. Employs crew served weapons</li> <li>c. Establishes left and right perimeters.</li> <li>d. Emplaces mines and obstacles, ensuring they are covered by fire.</li> </ul>		
7. Forward the defense sketch to the battalion command post; retain one copy for platoon use.		
<ul> <li>8. On leaving the assembly area the following must be accomplished.</li> <li>a. Recovers all mines and obstacles.</li> <li>b. Eliminates signs of the unit's presence in the area (trash, aiming stakes, communication wire, etc.)</li> <li>c. Does not leave anything of intelligence value.</li> </ul>		

TASK PERFORMANCE / EVALUATION SUMMARY BLOCK							
ITERATION	1	2	3	4	5	M	TOTAL
TOTAL TASK STEPS EVALUATED							
TOTAL TASK STEPS "GO"							
TRAINING STATUS "GO"/"NO-GO"							

<sup>&</sup>quot;\*" indicates a leader task step.

Task Number	Task Title	References
031-503-3008(SL2)	IMPLEMENT MISSION-ORIENTED PROTECTIVE POSTURE	STP 21-24-SMCT
052-191-1361(SL1)	CAMOUFLAGE YOURSELF AND YOUR INDIVIDUAL EQUIPMENT	STP 21-1-SMCT
052-191-1362(SL1)	CAMOUFLAGE EQUIPMENT	STP 21-1-SMCT
052-192-1135(SL1)	LOCATE MINES BY PROBING	STP 21-1-SMCT
071-022-0015(SL1)	Prepare a Range Card for a Caliber .50 M2 Machine Gun	STP 21-1-SMCT
071-030-0002(SL1)	Prepare a Range Card for an MK19 Machine Gun	STP 21-1-SMCT
071-312-4032(SL1)	Prepare a Range Card for an M249 Machine Gun	STP 21-1-SMCT
071-326-0503(SL1)	Move Over, Through, or Around Obstacles (Except Minefields)	STP 21-1-SMCT
071-326-0513(SL1)	Select Temporary Fighting Positions	STP 21-1-SMCT
071-326-5703(SL1)	Construct Individual Fighting Positions	STP 21-1-SMCT
071-326-5704(SL2)	Supervise Construction of a Fighting Position	STP 21-24-SMCT
071-326-5705(SL2)	Establish an Observation Post	STP 21-24-SMCT
071-326-5775(SL4)	Coordinate with an Adjacent Platoon	STP 21-24-SMCT

Task Number	Task Title	References
071-329-1006(SL1)	Navigate from One Point on the Ground to Another Point While Dismounted	STP 21-1-SMCT
071-329-1030(SL1)	Navigate from One Point on the Ground to Another Point While Mounted	STP 21-1-SMCT
071-331-0815(SL1)	Practice Noise, Light, and Litter Discipline	STP 21-1-SMCT
071-410-0012(SL3)	Conduct Occupation of an Assembly Area	STP 21-24-SMCT
071-430-0002(SL2)	Conduct a Defense by a Squad	STP 21-24-SMCT
071-430-0006(SL4)	Conduct a Defense by a Platoon	STP 21-24-SMCT
071-710-0006(SL1)	Plan Use of Night Vision Devices	STP 21-1-SMCT
113-600-2001(SL1)	Communicate Via a Tactical Telephone	STP 21-1-SMCT
113-637-2001(SL1)	Communicate via a Tactical Radio	STP 21-1-SMCT
805C-PAD-2461(SL2	Maintain Accountability of Personnel (Status Report)	STP 21-24-SMCT
850-001-2000(SL2)	Employ Accident Prevention Measures and Risk Mgt Process	STP 21-24-SMCT
850-001-3001(SL3)	Control Mission Safety Hazard	STP 21-24-SMCT
850-001-4001(SL4)	Integrate Risk Mgt Into Platoon	STP 21-24-SMCT

### SUPPORTING COLLECTIVE TASKS: NONE

### **OPFOR TASKS AND STANDARDS**

TASK: Conduct Raid (34-OPFOR-1009)

**CONDITION:** OPFOR element has occupied an objective rally point and has orders to conduct a raid on a rear area base.

**STANDARD:** Enemy forces were surprised. Assaulted enemy support base and accomplished assigned tasks. Specified equipment and supplies were destroyed. Decisive engagement was avoided. All personnel were withdrawn from the area within the prescribed time. The collected intelligence data satisfied the Priority Intelligence Requirements.

TASK: Conduct Air Attacks (34-OPFOR-1006)

**CONDITION:** OPFOR elements in the rear area have forwarded the coordinates of enemy facilities/elements. OPFOR aircraft have been dispatched to attack enemy installations or convoys.

**STANDARD:** Support sites, command and control facilities, and/or convoys were located. Attack runs on designated targets were conducted. Enemy equipment, supplies, and vehicles were destroyed and enemy personnel were killed.

TASK: Gather Intelligence (34-OPFOR-1008)

**CONDITION:** OPFOR elements, operating in the rear area, are planning attacks on enemy bases. Information is needed before plans are finalized.

**STANDARD:** All Priority Intelligence Requests and other intelligence requirements were identified. Passed through any outpost, defensive wire, or warning device undetected. Moved to an observation point that offered cover and concealment and was close enough to gather required information. Gathered data which answered intelligence requirements. Withdrew from area undetected. All information of value was reported to OPFOR headquarters.

**TASK:** Disrupt Enemy Movement and Operations Using Persistent and Non-Persistent Chemical Weapons (34-OPFOR-1001)

**CONDITION:** Conventional artillery weapons or aircraft are available to deliver chemical weapons. Routes and key bases in the rear area have been selected.

**STANDARD:** Chemical agents were delivered into targeted areas. The movement of enemy supplies and equipment to forward areas was delayed by disrupting command and control systems. Enemy movement was successfully channeled into predesignated ambush areas. Enemy supplies and equipment were contaminated. A high rate of casualties were inflicted on enemy forces.

**TASK:** Conduct Hasty Ambush (34-OPFOR-1003)

**CONDITION:** OPFOR element is moving in a concealed area when an enemy element is reported moving along an adjacent route.

**STANDARD:** The ambush site was prepared before the arrival of enemy element. The enemy force was surprised and casualties were inflicted within the designated kill zone. Delayed enemy march element from reaching its specified destination. Withdrew, on order, within two minutes of ambush initiation. Reported results of mission to headquarters.

TASK: Maintain Contact (34-OPFOR-1011)

**CONDITION:** OPFOR element is tactically engaged with enemy base defense forces. Enemy forces are withdrawing under pressure.

**STANDARD:** The enemy forces were engaged decisively. As the enemy withdrew, the unit or force advanced maintaining contact.

**TASK:** Conduct Sniper Operations (34-OPFOR-1005)

**CONDITION:** OPFOR element has received a sniper mission from headquarters. Snipers are assigned missions in the enemy rear area along major supply routes and near support sites.

**STANDARD:** Infiltrated enemy area of operations and set up a well concealed location. Vehicle drivers or personnel on foot were engaged with short bursts of semiautomatic fire. Selected targets were killed or wounded. Prevented position from being discovered and evacuated the area without being detected. Results of the operation were reported to OPFOR headquarters.

TASK: Attack (34-OPFOR-1010)

**CONDITION:** Enemy rear area support base has been located. PIR's and other intelligence requirements have been obtained by OPFOR patrols. Element has automatic and anti-armor weapons, and light mortars. Element is approximately the size of two platoons.

**STANDARD:** An attack plan was developed. An attack was initiated using a scheme of maneuver that exploited enemy flanks, gaps, and weaknesses. Covered and concealed routes were used to approach enemy areas. Employed indirect fire to support attack. Penetrated enemy defenses. Destroyed equipment and supplies, inflicted casualties, isolated the support base, and blocked reinforcements. The enemy unit was forced to displace.

**ELEMENTS: SVC SPT PLT HQ** 

CE/IEW MAINT PLT HQ

**COMPANY** 

ANAL & CTRL ELEM HQ COMPANY HEADQUARTERS

**TASK:** Perform Passage of Lines (07-3-C229.34-0001)

(FM 7-10) (FM 7-7) (FM 7-70)

(FM 7-8)

**ITERATION:** 1 2 3 4 5 M (Circle)

COMMANDER/LEADER ASSESSMENT: T P U (Circle)

**CONDITIONS:** The element is operating as a separate unit and is required to conduct a passage of lines. The enemy can attack with indirect fire, aircraft, or company size mounted or dismounted forces. Some iterations of this task should be performed in MOPP4.

**TASK STANDARDS:** The unit moved all personnel and equipment through the stationary unit not later than the time specified in the order. The unit main body did not encountered the enemy during the departure from friendly lines and sustained no casualties from friendly fire. The time required to prepare is increased when conducting this task in mission oriented protective posture-4.

TASK STEPS AND PERFORMANCE MEASURES	GO	NO-GO
<ul> <li>* 1. Receive the operations order.</li> <li>a. Initiate planning for the operation.</li> <li>b. Conduct coordination for the operation.</li> </ul>		
<ul> <li>* 2. The passing force leader meets with the stationary unit leader:</li> <li>a. Arrange for a specific time.</li> <li>b. Determine meeting location.</li> </ul>		
<ul> <li>* 3. The passing unit leader coordinates the passage through and reentry of lines with the forward unit leader.</li> <li>a. Ensure both unit personnel are aware of each units identification.</li> <li>b. Keep stationary unit leader informed as to size of passing unit.</li> <li>c. Coordinate time(s) of departure and return.</li> <li>d. Define area of operation.</li> </ul>		
* 4. The passing leader coordinates with the stationary leader.  a. Exchange enemy intelligence information. b. Completes joint reconnaissance of the position. c. Explain passing unit scheme of maneuver. d. Coordinate recognition signals for the passage both near and far. e. Plan for guides and passage control measures. f. Coordinate security measure for the passage. g. Designate fire support responsibilities and fire plans. h. Exchange information on terrain and existing obstacles. i. Determine when and where battle hand-over occurs. j. Coordinate combat service support (items left on the position).		
<ul> <li>* 5. Both leaders coordinate specific control measures for the passage.</li> <li>a. Plan locations of contact points.</li> <li>b. Point out locations of passage points.</li> <li>c. Identify release points and battle hand-over line.</li> </ul>		

TASK STEPS AND PERFORMANCE MEASURES	GO	NO-GO
<ul> <li>d. Exchange call signs, frequencies, code words, signals, and challenge and passwords.</li> <li>* 6. Both leaders perform leaders reconnaissance of the passage area:</li> </ul>		
<ul> <li>a. Physically locate the passage-of-lines points.</li> <li>b. Identify obstacle locations and safety lines.</li> <li>c. Point out release points.</li> <li>d. Physically reconnoiter the assembly area (for rearward passage).</li> <li>e. Identify contact points.</li> <li>f. Walk the stationary force positions.</li> </ul>		
<ul> <li>g. Identify combat support and combat service support elements (command posts, observation posts, and antiarmor and mortar positions).</li> <li>h. Ensure reconnaissance and other activities do not reveal the operation to the enemy.</li> </ul>		
<ul> <li>* 7. The passing leader checks with other leaders who will be operating in the same or adjacent areas.</li> <li>a. Exchange intelligence information on the enemy.</li> <li>b. Exchange terrain data.</li> </ul>		
<ul> <li>8. Passing unit arrives in the stationary unit area.</li> <li>a. Move into secure position as designated in the primary coordination meeting with the stationary leader.</li> <li>b. Start final preparations for the passage of line.</li> </ul>		
<ul> <li>9. The passing unit leader issues a contingency plan before moving out to make final coordination.</li> <li>a. Brief the unit on what is happening and what is going to happen.</li> <li>b. Confirm chain of command.</li> <li>c. Prescribe actions to be taken on contact.</li> <li>d. Brief actions to be taken in the absence of the leader.</li> <li>e. Provide time schedule, suspenses, and any limits on actions.</li> </ul>		
*10. Passing unit leader completes coordination with the stationary unit leader.  a. Confirm recognition signals for the passage both near and far.  b. Coordinate with guides.  c. Confirm traffic control measures.  d. Confirm security measures for the passage.  e. Collocate both leaders to observe critical areas, to make timely decisions, and to facilitate battle handover.		
<ul><li>11. The passing unit moves to position near the point of contact.</li><li>a. Move at the designated time.</li><li>b. Provide cover and concealment, during movement and at the stop position.</li></ul>		
<ul> <li>12. Passing unit security element passes through the passage lanes.</li> <li>a. Link up with guides from the stationary unit.</li> <li>b. Move with guides from the contact point(s) through the passage lane(s) and passage point(s) to the release point(s).</li> <li>c. Clear the area forward of the release point(s) to the first covered and concealed position.</li> <li>d. Report when area is secure.</li> </ul>		
<ul><li>13. Remainder of the passage force moves through the passage lanes.</li><li>a. Move forward to the release point(s).</li><li>b. Identify and account for passage personnel as confirmed by the guides as the unit passes through the release point.</li></ul>		

TASK STEPS AND PERFORMANCE MEASURES	GO	NO-GO
<ul> <li>c. Ensure movement is continuous throughout the passage.</li> <li>d. Execute a security halt after the company has moved beyond the friendly unit's final protective fire.</li> <li>e. Execute movement of the XO/1SG/PSG from the release point forward only after the leader is sure he will not have to withdraw through the passage point.</li> </ul>		
<ul> <li>14. The passing unit makes a reentry through the friendly lines. <ul> <li>a. Halt unit and establish the reentry rally point.</li> </ul> </li> <li>NOTE: If in contact with the enemy, the unit does not halt. Contact party or guides from the stationary unit lead the unit through the passage points, or long-range signals are used. <ul> <li>b. Contact forward unit by radio and tell them by use of prearranged code word that the unit is ready to reenter. (The leader may opt to keep the unit outside of friendly lines until daybreak).</li> <li>c. Acknowledge receipt of message.</li> </ul> </li> </ul>		
<ul> <li>15. Direct a security team on an azimuth and pace to the contact point.</li> <li>a. Establish contact with the stationary unit guides (far and near recognition signals).</li> <li>b. Signal the unit forward, or go back and lead the unit to the passage point.</li> <li>c. Count and identify each element as they pass through the passage point.</li> </ul>		
16. Move through the passage point to the assembly area behind the friendly unit.  a. Lead by the guide from the stationary unit.  b. Treat and evacuate casualties upon arrival at assembly area.  c. Leader reports to the stationary unit command post. Provide tactical information concerning the area of responsibility.		
<ul><li>17. The passing leader links up with his unit in the assembly area.</li><li>a. Prepare unit for movement to a secure area.</li><li>b. Lead unit to secure area.</li><li>c. Conduct debriefing.</li></ul>		

TASK PERFOR	TASK PERFORMANCE / EVALUATION SUMMARY BLOCK						
ITERATION	1	2	3	4	5	M	TOTAL
TOTAL TASK STEPS EVALUATED							
TOTAL TASK STEPS "GO"							
TRAINING STATUS "GO"/"NO-GO"							

<sup>&</sup>quot;\*" indicates a leader task step.

Task Number	Task Title	References
071-326-3013(SL3)	CONDUCT A TACTICAL ROAD MARCH	STP 21-24-SMCT
071-326-5502(SL2)	Issue a Fragmentary Order	STP 21-24-SMCT
071-326-5505(SL2)	Issue an Oral Operation Order	STP 21-24-SMCT
071-326-5775(SL4)	Coordinate with an Adjacent Platoon	STP 21-24-SMCT
071-326-5805(SL3)	Conduct a Route Reconnaissance Mission	STP 21-24-SMCT
071-329-1006(SL1)	Navigate from One Point on the Ground to	STP 21-1-SMCT
,	Another Point While Dismounted	

Task Number	Task Title	References
071-329-1030(SL1)	Navigate from One Point on the Ground to Another Point While Mounted	STP 21-1-SMCT
113-637-2001(SL1)	Communicate via a Tactical Radio	STP 21-1-SMCT
301-371-1000(SL1)	REPORT INTELLIGENCE INFORMATION	STP 21-1-SMCT
301-371-1052(SL1)	PROTECT CLASSIFIED INFORMATION	STP 21-1-SMCT
	AND MATERIAL	
551-88N-0002(SL2)	Prepare for Unit Movement	STP 21-24-SMCT
551-88N-0003(SL4)	Plan Unit Move	STP 21-24-SMCT
551-88N-0004(SL3)	Coordinate Unit Movement	STP 21-24-SMCT
850-001-2000(SL2)	Employ Accident Prevention Measures and Risk Mgt Process	STP 21-24-SMCT
850-001-3001(SL3)	Control Mission Safety Hazard	STP 21-24-SMCT
850-001-4001(SL4)	Integrate Risk Mgt Into Platoon	STP 21-24-SMCT

#### SUPPORTING COLLECTIVE TASKS: NONE

#### **OPFOR TASKS AND STANDARDS**

TASK: Maintain Contact (34-OPFOR-1011)

**CONDITION:** OPFOR element is tactically engaged with enemy base defense forces. Enemy forces are withdrawing under pressure.

**STANDARD:** The enemy forces were engaged decisively. As the enemy withdrew, the unit or force advanced maintaining contact.

TASK: Disrupt Enemy Movement and Operations Using Tactical Nuclear Weapons (34-OPFOR-1002)

**CONDITION:** Orders have been received to use tactical nuclear weapons in the enemy's rear. Key locations have been identified.

**STANDARD:** Tactical nuclear missiles were delivered on target. Movement of equipment and supplies was disrupted or delayed to forward areas. Enemy equipment and supplies were destroyed. A high rate of nuclear casualties was inflicted among enemy troops.

**TASK:** Disrupt Enemy Movement and Operations Using Persistent and Non-Persistent Chemical Weapons (34-OPFOR-1001)

**CONDITION:** Conventional artillery weapons or aircraft are available to deliver chemical weapons. Routes and key bases in the rear area have been selected.

**STANDARD:** Chemical agents were delivered into targeted areas. The movement of enemy supplies and equipment to forward areas was delayed by disrupting command and control systems. Enemy movement was successfully channeled into predesignated ambush areas. Enemy supplies and equipment were contaminated. A high rate of casualties were inflicted on enemy forces.

**TASK:** Counter Passage of Lines (34-OPFOR-1016)

**CONDITION:** Friendly units are in defense positions but are expected to attempt a passage of lines. Friendly forces have close air support and NBC capabilities. The OPFOR element receives orders to disrupt the friendly passage of lines.

**STANDARD:** The friendly force passage of lines was delayed by the OPFOR element for a minimum of two hours.

TASK: Conduct Deliberate Ambush (34-OPFOR-1004)

**CONDITION:** OPFOR element is operating along an enemy major supply route. Intelligence has reported an enemy convoy approaching the element. Headquarters has ordered complete destruction of the march element. The march element is approximately fifteen minutes from the ambush point. OPFOR element possesses automatic weapons, anti-armor weapons, and command detonated mines.

**STANDARD:** Prepared ambush site before arrival of enemy convoy. Surprised enemy forces. Forced enemy march element to halt in kill zone. Killed, wounded, or captured enemy personnel and destroyed all vehicles and equipment. Consolidated and withdrew from the area on order. Results of the mission were reported to headquarters.

TASK: Attack (34-OPFOR-1010)

**CONDITION:** Enemy rear area support base has been located. PIR's and other intelligence requirements have been obtained by OPFOR patrols. Element has automatic and anti-armor weapons, and light mortars. Element is approximately the size of two platoons.

**STANDARD:** An attack plan was developed. An attack was initiated using a scheme of maneuver that exploited enemy flanks, gaps, and weaknesses. Covered and concealed routes were used to approach enemy areas. Employed indirect fire to support attack. Penetrated enemy defenses. Destroyed equipment and supplies, inflicted casualties, isolated the support base, and blocked reinforcements. The enemy unit was forced to displace.

TASK: Conduct Electronic Warfare (34-OPFOR-1012)

**CONDITION:** OPFOR employs collection and direction finding assets (ground and air), to monitor and locate enemy forces.

**STANDARD:** The positions of enemy command, intelligence, and logistics units were located. The locations of the positions were forwarded to OPFOR headquarters. Jamming signals were used against enemy radio receivers. Enemy radio nets were monitored and all information of intelligence value was reported to OPFOR HQ.

TASK: Conduct Raid (34-OPFOR-1009)

**CONDITION:** OPFOR element has occupied an objective rally point and has orders to conduct a raid on a rear area base.

**STANDARD:** Enemy forces were surprised. Assaulted enemy support base and accomplished assigned tasks. Specified equipment and supplies were destroyed. Decisive engagement was avoided. All personnel were withdrawn from the area within the prescribed time. The collected intelligence data satisfied the Priority Intelligence Requirements.

**ELEMENTS: COMPANY HEADQUARTERS** 

SVC SPT PLT HQ CE/IEW MAINT PLT HQ

**COMPANY** 

TASK: Conduct a Chemical Survey (03-2-C310.34-0001)

(FM 3-19) (FM 3-3)

ITERATION: 1M 2M 3M 4M 5M (Circle)

COMMANDER/LEADER ASSESSMENT: T P U (Circle)

**CONDITIONS:** Chemical contamination is present in an area of operational concern. Monitoring reports do not provide an accurate picture of the hazard area. Higher headquarters directs the area be surveyed. This task is always performed in MOPP4.

**TASK STANDARDS:** The unit moved to the suspected area of contamination, determined the initial limits, and defined the actual boundary of contamination within 50 meters accuracy. Results of the survey were submitted to higher headquarters.

TASK STEPS AND PERFORMANCE MEASURES	GO	NO-GO
* 1. Commander issues guidance to survey team.		
2. Survey team prepares to conduct the survey.  a. Assume MOPP 4 before entering the suspected area of contamination.  b. Attach M9 detection paper to personnel and vehicles.  c. Load chemical agent detection equipment.  NOTE: Chemical detection equipment should include: Automatic chemical agent alarm; M256A1 detector kit; M8 and M9 detector paper; M272 water test kit; M34 sampling kit; chemical agent monitor (if available).		
<ul> <li>3. Survey control party briefs survey team.</li> <li>a. State the amount of time allowed for completion of survey.</li> <li>b. Describe the operational situation as it pertains to the conduct of the survey.</li> <li>c. Describe the opposing force and friendly situation.</li> <li>d. State any factual information available about the suspect contaminated area.</li> </ul>		
NOTE: Information should include source of contamination, terrain and weather, and		
how the contamination was delivered.  e. Issue a clear and concise statement of mission to include specific tasks to be accomplished.		
f. Brief the survey team on the concept of operation.		
g. State the specific coordinating instructions.		
<ul> <li>h. Indicate the time of departure and return.</li> <li>i. Identify primary and alternate routes to and from the suspected area of contamination.</li> </ul>		
j. Identify administrative and logistical requirements.		
k. Identify required forms.  I. Identify required equipment.		
m. Identify command and signal procedures.		
Survey team conducts the survey.     a. Move to the suspected area of contamination.     b. Survey team leader identifies a starting point for the team IAW initial overlay.		

TASK STEPS AND PERFORMANCE MEASURES	GO	NO-GO
c. Survey team leader ensures the team conducts tests with a M256A1 detector kit at the initial testing point.  d. Use detector paper and chemical agent monitor to take readings at every 200 meter interval until agent reacts with the detector paper or until each team member comes within 200 meters of the attack center.  e. Collect samples at selected intervals.  f. All team members reach the last test point at approximately the same time. g. Survey team leader determines the initial limits of contamination. h. Execute 180-degree turn and proceeds backward along the previously used path halfway to the last sampling point. i. Recheck again for contamination. j. Continue the bracketing technique to refine the initial limits of hazard.  NOTE: Steps for bracketing technique: (1) Survey team leader analyzes the situation o approximate the suspected boundary of hazard. (2) From the initial point of contamination, the survey leader aligns the survey team perpendicular to the		NO-GO
suspected boundary of contamination with 10 to 100 meter intervals (depending on terrain). (3) Survey team continues testing and collecting samples until the entire boundary of the contamination is defined.  k. Survey team leader ensures all members exit the area using the route established.		
<ul> <li>* 5. Team leader records the results of the chemical survey on DA Form 1971-2-R (Chemical Data Sheet Monitoring or Survey).</li> <li>a. Annotate the type of agents present within the area.</li> <li>b. Annotate the location of contamination.</li> <li>c. Annotate the type of detector used.</li> </ul>		
6. Survey team completes survey.  a. Survey team leader reports results to the control party.  b. Mark contaminated area.  c. Move to designated decontamination area.		

TASK PERFORMANCE / EVALUA				JMMARY	BLOCK	
ITERATION	1M	2M	3M	4M	5M	TOTAL
TOTAL TASK STEPS EVALUATED						
TOTAL TASK STEPS "GO"						
TRAINING STATUS "GO"/"NO-GO"						

<sup>&</sup>quot;\*" indicates a leader task step.

Task Number	Task Title	References
031-503-1013(SL1)	DECONTAMINATE YOURSELF AND	STP 21-1-SMCT
	INDIVIDUAL EQUIPMENT USING	
	CHEMICAL DECONTAMINATING KITS	
031-503-1015(SL1)	PROTECT YOURSELF FROM NBC	STP 21-1-SMCT
	INJURY/CONTAMINATION WITH THE	
	APPROPRIATE MISSION-ORIENTED	
	PROTECTIVE POSTURE (MOPP) GEAR	

Task Number	Task Title	References
031-503-1023(SL2)	PROTECT YOURSELF FROM NBC INJURY/CONTAMINATION WHEN	STP 21-24-SMCT
031-503-1035(SL1)	CHANGING MISSION-ORIENTED PROTECTIVE POSTURE (MOPP) GEAR PROTECT YOURSELF FROM	STP 21-1-SMCT
	CHEMICAL/BIOLOGICAL CONTAMINATION USING YOUR ASSIGNED PROTECTIVE MASK	
031-503-1037(SL1)	DETECT CHEMICAL AGENTS USING M8 OR M9 DETECTOR PAPER	STP 21-1-SMCT
031-503-2001(SL2)	IDENTIFY CHEMICAL AGENTS USING M256-SERIES CHEMICAL AGENT DETECTOR KIT	STP 21-24-SMCT
031-503-3002(SL2)	CONDUCT UNMASKING PROCEDURES	STP 21-24-SMCT
031-503-3004(SL2)	SUPERVISE THE CROSSING OF A CONTAMINATED AREA	STP 21-24-SMCT
031-503-3008(SL2)	IMPLEMENT MISSION-ORIENTED PROTECTIVE POSTURE	STP 21-24-SMCT
031-506-2061(SL2)	CONDUCT A MASK FIT TEST	STP 21-24-SMCT
071-326-0503(SL1)	Move Over, Through, or Around Obstacles (Except Minefields)	STP 21-1-SMCT
850-001-2000(SL2)	Employ Accident Prevention Measures and Risk Mgt Process	STP 21-24-SMCT
850-001-3001(SL3)	Control Mission Safety Hazard	STP 21-24-SMCT
850-001-4001(SL4)	Integrate Risk Mgt Into Platoon	STP 21-24-SMCT

### SUPPORTING COLLECTIVE TASKS: NONE

### **OPFOR TASKS AND STANDARDS**

**TASK:** Disrupt Enemy Movement and Operations Using Tactical Nuclear Weapons (34-OPFOR-1002)

**CONDITION:** Orders have been received to use tactical nuclear weapons in the enemy's rear. Key locations have been identified.

**STANDARD:** Tactical nuclear missiles were delivered on target. Movement of equipment and supplies was disrupted or delayed to forward areas. Enemy equipment and supplies were destroyed. A high rate of nuclear casualties was inflicted among enemy troops.

**TASK:** Disrupt Enemy Movement and Operations Using Persistent and Non-Persistent Chemical Weapons (34-OPFOR-1001)

**CONDITION:** Conventional artillery weapons or aircraft are available to deliver chemical weapons. Routes and key bases in the rear area have been selected.

**STANDARD:** Chemical agents were delivered into targeted areas. The movement of enemy supplies and equipment to forward areas was delayed by disrupting command and control systems. Enemy movement was successfully channeled into predesignated ambush areas. Enemy supplies and equipment were contaminated. A high rate of casualties were inflicted on enemy forces.

TASK: Conduct Air Attacks (34-OPFOR-1006)

**CONDITION:** OPFOR elements in the rear area have forwarded the coordinates of enemy facilities/elements. OPFOR aircraft have been dispatched to attack enemy installations or convoys.

**STANDARD:** Support sites, command and control facilities, and/or convoys were located. Attack runs on designated targets were conducted. Enemy equipment, supplies, and vehicles were destroyed and enemy personnel were killed.

TASK: Conduct Deliberate Ambush (34-OPFOR-1004)

**CONDITION:** OPFOR element is operating along an enemy major supply route. Intelligence has reported an enemy convoy approaching the element. Headquarters has ordered complete destruction of the march element. The march element is approximately fifteen minutes from the ambush point. OPFOR element possesses automatic weapons, anti-armor weapons, and command detonated mines.

**STANDARD:** Prepared ambush site before arrival of enemy convoy. Surprised enemy forces. Forced enemy march element to halt in kill zone. Killed, wounded, or captured enemy personnel and destroyed all vehicles and equipment. Consolidated and withdrew from the area on order. Results of the mission were reported to headquarters.

TASK: Conduct Hasty Ambush (34-OPFOR-1003)

**CONDITION:** OPFOR element is moving in a concealed area when an enemy element is reported moving along an adjacent route.

**STANDARD:** The ambush site was prepared before the arrival of enemy element. The enemy force was surprised and casualties were inflicted within the designated kill zone. Delayed enemy march element from reaching its specified destination. Withdrew, on order, within two minutes of ambush initiation. Reported results of mission to headquarters.

TASK: Conduct Raid (34-OPFOR-1009)

**CONDITION:** OPFOR element has occupied an objective rally point and has orders to conduct a raid on a rear area base.

**STANDARD:** Enemy forces were surprised. Assaulted enemy support base and accomplished assigned tasks. Specified equipment and supplies were destroyed. Decisive engagement was avoided. All personnel were withdrawn from the area within the prescribed time. The collected intelligence data satisfied the Priority Intelligence Requirements.

**ELEMENTS: COMPANY** 

COMPANY HEADQUARTERS ANAL & CTRL ELEM HQ SVC SPT PLT HQ CE/IEW MAINT PLT HQ

**TASK:** Conduct Thorough Decontamination Operations (03-2-C312.34-0001)

(<u>FM 3-5</u>) (FM 3-100) (FM 3-3)

(FM 3-4)

ITERATION: 1M 2M 3M 4M 5M (Circle)

COMMANDER/LEADER ASSESSMENT: T P U (Circle)

**CONDITIONS:** The unit has just completed operations in a contaminated area. The tactical situation allows the unit time to conduct deliberate decontamination enroute to a new location at the brigade support area. A chemical decontamination platoon is available to assist the company. This task is always performed in MOPP4.

**TASK STANDARDS:** Conducted deliberate decontamination of vehicles and personnel in order to continue the mission.

TASK STEPS AND PERFORMANCE MEASURES	GO	NO-GO
* 1. Company commander coordinates for deliberate decontamination.		
<ul> <li>* 2. Unit leader determines extent of contamination and establishes decontamination priorities.</li> <li>a. Coordinate with higher headquarters and decontamination element for the location of the decontamination site.</li> <li>b. Receive input from subordinate leaders and/or staff.</li> <li>c. Coordinate with higher headquarters for routes to the decontamination site.</li> <li>d. Establish priorities of decontamination.</li> <li>e. Ensure basic skills decontamination is complete (personal wipe down and operator spray down) prior to leaving the area of operations.</li> </ul>		
* 3. Send an advance party to rendezvous with the decontamination site.		
<ul> <li>* 4. Submit request for decontamination to higher headquarters. Request should, at a minimum, include: <ul> <li>a. Designation of the contaminated unit.</li> <li>b. Location of the contaminated unit.</li> <li>c. Frequency and call sign of the contaminated unit.</li> <li>d. Time the unit became contaminated.</li> <li>e. Number of vehicles/equipment, by type, that are contaminated.</li> <li>f. Type of contamination.</li> <li>g. Earliest possible time the unit can move/begin decontamination.</li> <li>h. Special requirements (patient decontamination station, recovery assets, unit decontamination team, etc.).</li> </ul> </li> </ul>		
<ul> <li>5. Unit's higher headquarters chemical staff:</li> <li>a. Issue a warning order to the supporting chemical unit.</li> <li>b. Coordinate the movement of the contaminated unit to the link -up point and decontamination site.</li> <li>c. Coordinate with supporting elements (medical, engineer, air defense, military police, smoke support, etc.).</li> </ul>		

TASK STEPS AND PERFORMANCE MEASURES	GO	NO-GO
NOTE: The contaminated unit is responsible for providing security for the decontamination site. Security support must be coordinated prior to arriving at the link-up point.  d. Ensure decontamination platoon set up the unit decontamination station. e. Ensure the contaminated unit's main body moved to pre-decontamination staging area.		
<ul> <li>6. Unit arrives at the pre-decontamination staging area.</li> <li>a. Check personnel, vehicle, and equipment for contamination and segregates accordingly.</li> <li>b. Determine priorities and segregate vehicles based on mission requirements.</li> <li>c. Prepare vehicles for decontamination (for example, button up and remove items that cannot be contaminated using DS2).</li> <li>d. Ensure drivers moved vehicles/equipment through the site.</li> <li>e. Ensure dismounted crews moved to troop decontamination site.</li> </ul>		
<ol> <li>7. Prep for decontamination.         <ul> <li>a. Segregate contaminated vehicles/equipment from uncontaminated, if possible.</li> <li>b. Crews, except drivers, dismount the vehicles, ensuring they:</li></ul></li></ol>		
<ul> <li>8. Process vehicle/equipment through the decontamination site stations. <ul> <li>a. Ensure contaminated units follow directions of chemical unit personnel.</li> <li>b. Ensure contaminated unit provides traffic control.</li> <li>c. Ensure contaminated unit provides site security for decontamination site.</li> </ul> </li> <li>NOTE: Halfway through the equipment decontamination site, a decontaminated assistant driver takes over for the contaminated driver who moves to the troop decontamination station. Assistant drivers should be the first through the troop decontamination site so they will be available for this exchange. After decontamination, soldiers from the troop area and vehicles from the equipment decontamination area are reunited.</li> <li>d. Provide guides to control vehicle traffic through the site.</li> <li>e. Drivers move the vehicles/equipment through the stations.</li> <li>f. Assistant drivers who have processed through the detailed troop decontamination stations replace the primary drivers at station three, once interior decontamination is completed.</li> <li>g. The primary drivers proceed to the detailed troop decontamination site to process through the stations.</li> <li>h. Soldiers from the detailed troop decontamination site and vehicles/equipment from the detailed equipment decontamination site reunite and move to the reconstitution area.</li> </ul>		
Five basic vehicle decontamination site stations.     a. Station one: Initial wash.		

TASK STEPS AND PERFORMANCE MEASURES	GO	NO-GO
<ul> <li>b. Station two: DS2 application.</li> <li>c. Station three: Wait/interior decontamination.</li> <li>d. Station four: Rinse.</li> <li>e. Station five: Check.</li> </ul>		
<ol> <li>Details of the vehicle decontamination site stations.         <ul> <li>Station one.</li> <li>Decontaminate all equipment used at the station (PDDE, hoses, nozzles, etc).</li> <li>Check all equipment for contamination, and decontamination again if necessary.</li> <li>Drain water from blivets or fabric tanks.</li> <li>Load equipment on vehicles.</li> <li>Spread a can of sub tropical bleach in each sump and cover the sumps.</li> <li>Mark the sumps.</li> </ul> </li> <li>Station two (for chemical/biological only).</li> <li>Apply DS2 to PDDE, mops, handles, decontamination apparatus, and containers.</li> <li>Discard mop heads, brushes, and station sign into station four sump and then pull PDDE forward and wash entire application point.</li> <li>Load unused decontaminants onto vehicles.</li> <li>Mark the area and move all reusable equipment from station two to</li> </ol>		
station three.  c. Station three.  (1) Inspect unused supplies for contamination; if uncontaminated, load onto vehicles.  (2) Throw contaminated supplies into station four sump.  d. Station four.  (1) Spray vehicle from top to bottom with water.  (2) Failure to remove all DS2 from the vehicle may cause false positive readings.  (3) Use high water pressure systems, if available.  e. Station five.  (1) Decontaminate all equipment used at the station.  (2) Load all reusable equipment onto vehicles.		
(3) Discard unusable items into station four sump.  11. Eight basic detailed troop decontamination site stations.  a. Station one: Individual gear decontamination.  b. Station two: Over boot and hood decontamination.  c. Station three: Overgarment removal.  d. Station four: Over boot and glove removal.  e. Station five: Monitor.  f. Station six: Mask removal.  g. Station seven: Mask decontamination point.  h. Station eight: Reissue point.  * NOTE: The decontamination unit leader must establish a route to move vehicle operators from Station 3 of the detailed equipment decontamination site to the detailed troop decontamination site.		
<ul><li>12. Station operators clean up the detailed troop decontamination site.</li><li>a. Place all used supplies from station seven into the station seven sump.</li><li>b. Move all usable equipment and supplies from all stations to station one.</li></ul>		

TASK STEPS AND PERFORMANCE MEASURES	GO	NO-GO
c. Discard unusable supplies from stations five, four, and three into the sump		
at station one.		
d. Decontaminate all supplies and equipment collected at station one.		
<ul> <li>e. Empty and rinse the decontaminant containers from station one into the sump at that station.</li> </ul>		
f. Mark the area.		
g. Dispose of used overgarments into the station one sump.		
h. Decontaminate rubber gloves and move all equipment from station one upwind of the decontamination area (Keep this equipment separate from		
the equipment used the fill the sump).		
i. Spread a can of sub tropical bleach in each sump and cover the sumps.		
j. Mark the sumps.		
k. Move all equipment used to fill the sump upwind of the decontamination		
area.		
13. After cleanup.		
a. Submit NBC-4 Report to higher headquarters defining the areas of		
contamination resulting from the decontamination operation.		
b. Coordinate for and request maintenance support.		
c. Coordinate for and establish logistical support for resupply activities.		

TASK PERFORMANCE / EVALUATION SUMMARY BLOCK						
ITERATION	1M	2M	3M	4M	5M	TOTAL
TOTAL TASK STEPS EVALUATED						
TOTAL TASK STEPS "GO"						
TRAINING STATUS "GO"/"NO-GO"						

<sup>&</sup>quot;\*" indicates a leader task step.

Task Number	Task Title	References
031-503-1013(SL1)	DECONTAMINATE YOURSELF AND	STP 21-1-SMCT
	INDIVIDUAL EQUIPMENT USING	
	CHEMICAL DECONTAMINATING KITS	
031-503-1015(SL1)	PROTECT YOURSELF FROM NBC	STP 21-1-SMCT
	INJURY/CONTAMINATION WITH THE	
	APPROPRIATE MISSION-ORIENTED	
	PROTECTIVE POSTURE (MOPP) GEAR	
031-503-1019(SL1)	REACT TO CHEMICAL OR BIOLOGICAL	STP 21-1-SMCT
	HAZARD OR ATTACK	
031-503-1023(SL2)	PROTECT YOURSELF FROM NBC	STP 21-24-SMCT
	INJURY/CONTAMINATION WHEN	
	CHANGING MISSION-ORIENTED	
004 500 4005(014)	PROTECTIVE POSTURE (MOPP) GEAR	0.75 04 4 0.407
031-503-1035(SL1)	PROTECT YOURSELF FROM	STP 21-1-SMCT
	CHEMICAL/BIOLOGICAL CONTAMINATION	
	USING YOUR ASSIGNED PROTECTIVE	
024 502 4020(\$1.4)	MASK	CTD 24 4 CMCT
031-503-1036(SL1)	MAINTAIN YOUR ASSIGNED PROTECTIVE	STP 21-1-SMCT
	MASK	

Task Number	Task Title	References
031-503-1037(SL1)	DETECT CHEMICAL AGENTS USING M8 OR M9 DETECTOR PAPER	STP 21-1-SMCT
031-503-2001(SL2)	IDENTIFY CHEMICAL AGENTS USING M256-SERIES CHEMICAL AGENT DETECTOR KIT	STP 21-24-SMCT
031-503-3002(SL2)	CONDUCT UNMASKING PROCEDURES	STP 21-24-SMCT
031-503-3010(SL2)	SUPERVISE EMPLOYMENT OF NUCLEAR, BIOLOGICAL, OR CHEMICAL MARKERS	STP 21-24-SMCT
031-506-1053(SL2)	REPORT NBC INFORMATION USING NBC 4 REPORT	STP 21-24-SMCT
850-001-2000(SL2)	Employ Accident Prevention Measures and Risk Mgt Process	STP 21-24-SMCT
850-001-3001(SL3)	Control Mission Safety Hazard	STP 21-24-SMCT
850-001-4001(SL4)	Integrate Risk Mgt Into Platoon	STP 21-24-SMCT

#### SUPPORTING COLLECTIVE TASKS: NONE

### **OPFOR TASKS AND STANDARDS**

TASK: Disrupt Enemy Movement and Operations Using Tactical Nuclear Weapons (34-OPFOR-1002)

**CONDITION:** Orders have been received to use tactical nuclear weapons in the enemy's rear. Key locations have been identified.

**STANDARD:** Tactical nuclear missiles were delivered on target. Movement of equipment and supplies was disrupted or delayed to forward areas. Enemy equipment and supplies were destroyed. A high rate of nuclear casualties was inflicted among enemy troops.

TASK: Conduct Air Attacks (34-OPFOR-1006)

**CONDITION:** OPFOR elements in the rear area have forwarded the coordinates of enemy facilities/elements. OPFOR aircraft have been dispatched to attack enemy installations or convoys.

**STANDARD:** Support sites, command and control facilities, and/or convoys were located. Attack runs on designated targets were conducted. Enemy equipment, supplies, and vehicles were destroyed and enemy personnel were killed.

**TASK:** Conduct Sniper Operations (34-OPFOR-1005)

**CONDITION:** OPFOR element has received a sniper mission from headquarters. Snipers are assigned missions in the enemy rear area along major supply routes and near support sites.

**STANDARD:** Infiltrated enemy area of operations and set up a well concealed location. Vehicle drivers or personnel on foot were engaged with short bursts of semiautomatic fire. Selected targets were killed or wounded. Prevented position from being discovered and evacuated the area without being detected. Results of the operation were reported to OPFOR headquarters.

TASK: Conduct Hasty Ambush (34-OPFOR-1003)

**CONDITION:** OPFOR element is moving in a concealed area when an enemy element is reported moving along an adjacent route.

**STANDARD:** The ambush site was prepared before the arrival of enemy element. The enemy force was surprised and casualties were inflicted within the designated kill zone. Delayed enemy march element from reaching its specified destination. Withdrew, on order, within two minutes of ambush initiation. Reported results of mission to headquarters.

**ELEMENTS: ANAL & CTRL ELEM HQ** 

SVC SPT PLT HQ

COMPANY HEADQUARTERS CE/IEW MAINT PLT HQ

**COMPANY** 

**TASK:** Prepare for Operations Under Nuclear, Biological, and Chemical Conditions (03-3-C201.34-0001)

(FM 3-4) (FM 3-100) (FM 3-3)

ITERATION: 1M 2M 3M 4M 5M (Circle)

COMMANDER/LEADER ASSESSMENT: T P U (Circle)

**CONDITIONS:** Higher headquarters informs the platoon the threat is using nuclear, biological, and chemical warfare. The platoon has nuclear, biological, and chemical equipment. Individual soldiers have protective masks, Mission- Oriented Protective Posture (MOPP) gear, and load carrying equipment readily available. This task is always performed in MOPP4.

**TASK STANDARDS:** The platoon used collective protection or took measures to limit the effects of nuclear, biological, and chemical contamination and continued the mission. The time required to prepare is increased when operating in MOPP 4.

TASK STEPS AND PERFORMANCE MEASURES	GO	NO-GO
<ul> <li>* 1. Check accountability and serviceability of NBC defense equipment.</li> <li>a. Ensure NBC detection equipment is issued to trained operators.</li> <li>b. Ensure NBC detection equipment is employed and operating within 15 minutes.</li> <li>c. Identify equipment shortages.</li> <li>d. Take action to obtain replacement equipment.</li> </ul>		
<ol> <li>Assume MOPP levels as directed by higher headquarters or as the NBC situation dictates. Prepare to operate at the time specified in the OPORD.         <ul> <li>Mask and hood within 15 seconds.</li> <li>Assume MOPP 4 within eight minutes.</li> </ul> </li> </ol>		
<ul> <li>3. Take actions to protect against NBC attack.</li> <li>a. Set up and use collective protective shelters (if available).</li> <li>b. Prepare protective shelters such as foxholes with overhead cover.</li> <li>c. Ensure battery powered lights are available for emergency use.</li> <li>e. Camouflage shelter areas.</li> <li>f. Conceal actions during construction.</li> </ul>		
* 4. Adjust MOPP level using MOPP analysis.  a. Receive and analyze the enemy NBC threat capability.  NOTE: Threat considerations: Is the unit targeted or can it be targeted? Does the enemy have the capability to deliver chemical or nuclear weapons? When or where would the enemy most likely deliver the chemical or nuclear weapons?  b. Collect and analyze weather data.  NOTE: Weather considerations: Is it day or night? What are the current weather conditions? What are the weather conditions two, four, or six hours in the future (see Chemical Downwind Message or weather report)?  c. Identify and inform personnel of field expedient protective shelter locations.  d. Ensure personnel improve individual fighting positions with overhead cover.  g. Analyze the unit status and mission.		

TASK STEPS AND PERFORMANCE MEASURES	GO	NO-GO
NOTE: Mission considerations: What is the mission? What is the work rate? How long will the work take? What is the training and physical condition of the unit? How long will it take to warn all soldiers of an NBC attack?		

TASK PERFORMANCE / EVALUATION SUMMARY BLOCK						
ITERATION	1M	2M	3M	4M	5M	TOTAL
TOTAL TASK STEPS EVALUATED						
TOTAL TASK STEPS "GO"						
TRAINING STATUS "GO"/"NO-GO"						

<sup>&</sup>quot;\*" indicates a leader task step.

Task Number	Task Title	References
031-503-1015(SL1)	PROTECT YOURSELF FROM NBC INJURY/CONTAMINATION WITH THE APPROPRIATE MISSION-ORIENTED PROTECTIVE POSTURE (MOPP) GEAR	STP 21-1-SMCT
031-503-1023(SL2)	PROTECT YOURSELF FROM NBC INJURY/CONTAMINATION WHEN CHANGING MISSION-ORIENTED PROTECTIVE POSTURE (MOPP) GEAR	STP 21-24-SMCT
031-503-1035(SL1)	PROTECT YOURSELF FROM CHEMICAL/BIOLOGICAL CONTAMINATION USING YOUR ASSIGNED PROTECTIVE MASK	STP 21-1-SMCT
031-503-1036(SL1)	MAINTAIN YOUR ASSIGNED PROTECTIVE MASK	STP 21-1-SMCT
031-503-1037(SL1)	DETECT CHEMICAL AGENTS USING M8 OR M9 DETECTOR PAPER	STP 21-1-SMCT
031-503-3004(SL2)	SUPERVISE THE CROSSING OF A CONTAMINATED AREA	STP 21-24-SMCT
031-503-3008(SL2)	IMPLEMENT MISSION-ORIENTED PROTECTIVE POSTURE	STP 21-24-SMCT
031-503-3010(SL2)	SUPERVISE EMPLOYMENT OF NUCLEAR, BIOLOGICAL, OR CHEMICAL MARKERS	STP 21-24-SMCT
031-503-4002(SL2)	SUPERVISE UNIT PREPARATION FOR NBC ATTACK	STP 21-24-SMCT
850-001-2000(SL2)	Employ Accident Prevention Measures and Risk Mgt Process	STP 21-24-SMCT
850-001-3001(SL3) 850-001-4001(SL4)	Control Mission Safety Hazard Integrate Risk Mgt Into Platoon	STP 21-24-SMCT STP 21-24-SMCT

SUPPORTING COLLECTIVE TASKS: NONE

# **OPFOR TASKS AND STANDARDS**

**TASK:** Disrupt Enemy Movement and Operations Using Persistent and Non-Persistent Chemical Weapons (34-OPFOR-1001)

**CONDITION:** Conventional artillery weapons or aircraft are available to deliver chemical weapons. Routes and key bases in the rear area have been selected.

**STANDARD:** Chemical agents were delivered into targeted areas. The movement of enemy supplies and equipment to forward areas was delayed by disrupting command and control systems. Enemy movement was successfully channeled into predesignated ambush areas. Enemy supplies and equipment were contaminated. A high rate of casualties were inflicted on enemy forces.

TASK: Disrupt Enemy Movement and Operations Using Tactical Nuclear Weapons (34-OPFOR-1002)

**CONDITION:** Orders have been received to use tactical nuclear weapons in the enemy's rear. Key locations have been identified.

**STANDARD:** Tactical nuclear missiles were delivered on target. Movement of equipment and supplies was disrupted or delayed to forward areas. Enemy equipment and supplies were destroyed. A high rate of nuclear casualties was inflicted among enemy troops.

**TASK:** Disrupt Friendly Defensive Operations (34-OPFOR-1014)

**CONDITION:** Friendly forces are establishing local defensive positions and obstacles. OPFOR element receives orders to harass and disrupt these efforts. OPFOR has offensive air support and NBC weapons available.

**STANDARD:** OPFOR element located and penetrated friendly positions and caused a halt or disruption in work being completed on defenses.

TASK: Counter Passage of Lines (34-OPFOR-1016)

**CONDITION:** Friendly units are in defense positions but are expected to attempt a passage of lines. Friendly forces have close air support and NBC capabilities. The OPFOR element receives orders to disrupt the friendly passage of lines.

**STANDARD:** The friendly force passage of lines was delayed by the OPFOR element for a minimum of two hours.

**TASK:** Conduct Air Attacks (34-OPFOR-1006)

**CONDITION:** OPFOR elements in the rear area have forwarded the coordinates of enemy facilities/elements. OPFOR aircraft have been dispatched to attack enemy installations or convoys.

**STANDARD:** Support sites, command and control facilities, and/or convoys were located. Attack runs on designated targets were conducted. Enemy equipment, supplies, and vehicles were destroyed and enemy personnel were killed.

**TASK:** Maintain Contact (34-OPFOR-1011)

**CONDITION:** OPFOR element is tactically engaged with enemy base defense forces. Enemy forces are withdrawing under pressure.

**STANDARD:** The enemy forces were engaged decisively. As the enemy withdrew, the unit or force advanced maintaining contact.

**TASK:** Conduct Sniper Operations (34-OPFOR-1005)

**CONDITION:** OPFOR element has received a sniper mission from headquarters. Snipers are assigned missions in the enemy rear area along major supply routes and near support sites.

**STANDARD:** Infiltrated enemy area of operations and set up a well concealed location. Vehicle drivers or personnel on foot were engaged with short bursts of semiautomatic fire. Selected targets were killed or wounded. Prevented position from being discovered and evacuated the area without being detected. Results of the operation were reported to OPFOR headquarters.

TASK: Attack (34-OPFOR-1010)

**CONDITION:** Enemy rear area support base has been located. PIR's and other intelligence requirements have been obtained by OPFOR patrols. Element has automatic and anti-armor weapons, and light mortars. Element is approximately the size of two platoons.

**STANDARD:** An attack plan was developed. An attack was initiated using a scheme of maneuver that exploited enemy flanks, gaps, and weaknesses. Covered and concealed routes were used to approach enemy areas. Employed indirect fire to support attack. Penetrated enemy defenses. Destroyed equipment and supplies, inflicted casualties, isolated the support base, and blocked reinforcements. The enemy unit was forced to displace.

**ELEMENTS: SVC SPT PLT HQ** 

CE/IEW MAINT PLT HQ ANAL & CTRL ELEM HQ

**COMPANY** 

**COMPANY HEADQUARTERS** 

TASK: Prepare for a Chemical Attack (03-3-C202.34-0001)

(<u>FM 3-4</u>) (FM 3-100)

ITERATION: 1M 2M 3M 4M 5M (Circle)

COMMANDER/LEADER ASSESSMENT: T P U (Circle)

**CONDITIONS:** The opposing force is using chemical warfare or intelligence indicates its use is imminent. Higher headquarters directs implementation of actions to minimize casualties and equipment. This task is always performed in MOPP4.

**TASK STANDARDS:** Platoon personnel assumed mission oriented protective posture-4 (MOPP-4) within eight minutes, and completed their preparation efforts prior to the attack or its effects reaching thief location. Personnel, equipment, food, and water were protected and the mission continued.

TASK STEPS AND PERFORMANCE MEASURES	GO	NO-GO
* 1. Issue a warning order.		
<ol> <li>Start defensive preparations for a chemical attack.         <ul> <li>a. Assume MOPP-4 within eight minutes after notification.</li> <li>b. Attach M9 detector paper to right arm and left wrist; to either right or left ankle; and to vehicles.</li> <li>c. Conduct MOPP field sanitation procedures.</li> <li>d. Emplace chemical agent alarms upwind of position.</li> </ul> </li> </ol>		
3. Prepare fighting positions/shelters.  a. Use existing natural or manmade facilities as fighting positions and shelters (such as caves, ditches, culverts, and tunnels).  b. Dig fighting positions and bunkers with overhead cover.  NOTE: Fighting positions should have overhead cover consisting of at least a minimum of 18 inches of soil, if time permits.		
<ul> <li>* 4. Check personnel and fighting positions.</li> <li>a. Ensure personnel are at MOPP-4.</li> <li>b. Ensure individual and platoon fighting positions are hardened with sandbags and overhead cover.</li> <li>c. Ensure personnel practice proper field sanitation measures and personal hygiene.</li> <li>d. Ensures individual and platoon fighting positions are hardened with sandbags and overhead cover.</li> </ul>		
<ul> <li>* 5. Takes additional actions consistent with the tactical situation by increasing, decreasing, or modifying MOPP level as appropriate.</li> </ul>		

TASK PERFORMANCE / EVALUATION SUMMARY BLOCK							
ITERATION	1M	2M	3M	4M	5M		TOTAL
TOTAL TASK STEPS EVALUATED							
TOTAL TASK STEPS "GO"							
TRAINING STATUS "GO"/"NO-GO"							

<sup>&</sup>quot;\*" indicates a leader task step.

Task Number	Task Title	References
031-503-1015(SL1)	PROTECT YOURSELF FROM NBC INJURY/CONTAMINATION WITH THE	STP 21-1-SMCT
	APPROPRIATE MISSION-ORIENTED PROTECTIVE POSTURE (MOPP) GEAR	
031-503-1019(SL1)	REACT TO CHEMICAL OR BIOLOGICAL HAZARD OR ATTACK	STP 21-1-SMCT
031-503-1023(SL2)	PROTECT YOURSELF FROM NBC	STP 21-24-SMCT
	INJURY/CONTAMINATION WHEN CHANGING MISSION-ORIENTED	
	PROTECTIVE POSTURE (MOPP) GEAR	
031-503-1035(SL1)	PROTECT YOURSELF FROM	STP 21-1-SMCT
	CHEMICAL/BIOLOGICAL CONTAMINATION	
	USING YOUR ASSIGNED PROTECTIVE MASK	
031-503-1037(SL1)	DETECT CHEMICAL AGENTS USING M8	STP 21-1-SMCT
33. 333 .33. (32.)	OR M9 DETECTOR PAPER	
031-503-2001(SL2)	IDENTIFY CHEMICAL AGENTS USING	STP 21-24-SMCT
	M256-SERIES CHEMICAL AGENT DETECTOR KIT	
031-503-3008(SL2)	IMPLEMENT MISSION-ORIENTED	STP 21-24-SMCT
· · · · · · · · · · · · · · · · · · ·	PROTECTIVE POSTURE	• · · · · · · · · · · · · · · · · · · ·
031-503-3010(SL2)	SUPERVISE EMPLOYMENT OF NUCLEAR,	STP 21-24-SMCT
031-503-4002(SL2)	BIOLOGICAL, OR CHEMICAL MARKERS SUPERVISE UNIT PREPARATION FOR	STP 21-24-SMCT
031-303-4002(SL2)	NBC ATTACK	317 21-24-3WC1
850-001-2000(SL2)	Employ Accident Prevention Measures and	STP 21-24-SMCT
(2)	Risk Mgt Process	
850-001-3001(SL3)	Control Mission Safety Hazard	STP 21-24-SMCT STP 21-24-SMCT
850-001-4001(SL4)	Integrate Risk Mgt Into Platoon	317 21-24-3WU

## SUPPORTING COLLECTIVE TASKS: NONE

### **OPFOR TASKS AND STANDARDS**

**TASK:** Disrupt Enemy Movement and Operations Using Persistent and Non-Persistent Chemical Weapons (34-OPFOR-1001)

**CONDITION:** Conventional artillery weapons or aircraft are available to deliver chemical weapons. Routes and key bases in the rear area have been selected.

**STANDARD:** Chemical agents were delivered into targeted areas. The movement of enemy supplies and equipment to forward areas was delayed by disrupting command and control systems. Enemy movement was successfully channeled into predesignated ambush areas. Enemy supplies and equipment were contaminated. A high rate of casualties were inflicted on enemy forces.

**TASK:** Disrupt Friendly Defensive Operations (34-OPFOR-1014)

**CONDITION:** Friendly forces are establishing local defensive positions and obstacles. OPFOR element receives orders to harass and disrupt these efforts. OPFOR has offensive air support and NBC weapons available.

**STANDARD:** OPFOR element located and penetrated friendly positions and caused a halt or disruption in work being completed on defenses.

**TASK:** Breach an Obstacle (34-OPFOR-1015)

**CONDITION:** OPFOR lead element encounters an obstacle blocking its avenue of approach as it advances toward friendly forces.

**STANDARD:** OPFOR lead element breached the obstacle before the OPFOR main body reached the site

TASK: Counter Passage of Lines (34-OPFOR-1016)

**CONDITION:** Friendly units are in defense positions but are expected to attempt a passage of lines. Friendly forces have close air support and NBC capabilities. The OPFOR element receives orders to disrupt the friendly passage of lines.

**STANDARD:** The friendly force passage of lines was delayed by the OPFOR element for a minimum of two hours.

TASK: Conduct Air Attacks (34-OPFOR-1006)

**CONDITION:** OPFOR elements in the rear area have forwarded the coordinates of enemy facilities/elements. OPFOR aircraft have been dispatched to attack enemy installations or convoys.

**STANDARD:** Support sites, command and control facilities, and/or convoys were located. Attack runs on designated targets were conducted. Enemy equipment, supplies, and vehicles were destroyed and enemy personnel were killed.

**TASK:** Conduct Sniper Operations (34-OPFOR-1005)

**CONDITION:** OPFOR element has received a sniper mission from headquarters. Snipers are assigned missions in the enemy rear area along major supply routes and near support sites.

**STANDARD:** Infiltrated enemy area of operations and set up a well concealed location. Vehicle drivers or personnel on foot were engaged with short bursts of semiautomatic fire. Selected targets were killed or wounded. Prevented position from being discovered and evacuated the area without being detected. Results of the operation were reported to OPFOR headquarters.

**ELEMENTS: ANAL & CTRL ELEM HQ** 

SVC SPT PLT HQ CE/IEW MAINT PLT HQ

**COMPANY** 

**COMPANY HEADQUARTERS** 

**TASK:** Respond to a Chemical Attack (03-3-C203.34-0001)

(<u>FM 3-100</u>) (FM 3-3) (FM 3-4)

(FM 3-5)

ITERATION: 1M 2M 3M 4M 5M (Circle)

COMMANDER/LEADER ASSESSMENT: T P U (Circle)

**CONDITIONS:** The unit is deployed in mission oriented protective posture-2 (MOPP-2). Intelligence indicates the opposing force has initiated chemical warfare. Automatic alarm sounds, or detector paper changes color, causing the unit to react. This task is always performed in MOPP4.

**TASK STANDARDS:** Soldiers sounded the alarm (vocal/nonvocal), immediately assumed mission oriented protective posture-4 (MOPP-4), and used available shelter to prevent further exposure to contamination. The unit reacted to the chemical alarm within 15 seconds.

TASK STEPS AND PERFORMANCE MEASURES	GO	NO-GO
<ul> <li>* 1. Unit Leaders ensure that soldiers react to the sound of the chemical agent alarm or recognize the indicators for a chemical attack.</li> <li>a. Don protective mask within the allotted time for the type of mask.</li> <li>b. Give the alarm vocal/nonvocal.</li> <li>c. Assume MOPP-4 as soon as possible.</li> <li>d. Seek additional shelter if available.</li> <li>e. Administer a nerve agent antidote (buddy aid) to members with symptoms of nerve agent poisoning.</li> <li>f. Administer nerve agent antidote to self (if applicable).</li> <li>g. Check platoon members to ensure protective measures are followed.</li> </ul>		
Take additional protective measures.     a. Protect exposed equipment and supplies.     b. Monitor the area by testing with detector kits.     c. Use prevention procedures such as marking contaminated areas.		
3. Conduct basic decontaminate skills.  a. Conduct skin decontamination.  b. Conduct wipe down of personnel equipment with M258A1 decontamination kit.  c. Conduct operator's spray down of equipment.		
<ul> <li>* 4. Initiate unmasking procedures and report to higher headquarters.</li> <li>a. Ensure casualties are provided medical care.</li> <li>b. Report casualties.</li> <li>c. Submit NBC-1 report to higher headquarters immediately.</li> <li>d. Continue mission or request movement to alternate location.</li> </ul>		

TASK PERFORMANCE / EVALUATION SUMMARY BLOCK						
ITERATION	1M	2M	3M	4M	5M	TOTAL
TOTAL TASK STEPS EVALUATED						
TOTAL TASK STEPS "GO"						
TRAINING STATUS "GO"/"NO-GO"						

<sup>&</sup>quot;\*" indicates a leader task step.

Task Number	Task Title	References
031-503-1013(SL1)	DECONTAMINATE YOURSELF AND INDIVIDUAL EQUIPMENT USING	STP 21-1-SMCT
	CHEMICAL DECONTAMINATING KITS	
031-503-1015(SL1)	PROTECT YOURSELF FROM NBC	STP 21-1-SMCT
	INJURY/CONTAMINATION WITH THE APPROPRIATE MISSION-ORIENTED	
	PROTECTIVE POSTURE (MOPP) GEAR	
031-503-1019(SL1)	REACT TO CHEMICAL OR BIOLOGICAL	STP 21-1-SMCT
(	HAZARD OR ATTACK	
031-503-1035(SL1)	PROTECT YOURSELF FROM	STP 21-1-SMCT
	CHEMICAL/BIOLOGICAL CONTAMINATION	
	USING YOUR ASSIGNED PROTECTIVE	
004 500 4007/01 4)	MASK	OTD 04 4 OMOT
031-503-1037(SL1)	DETECT CHEMICAL AGENTS USING M8 OR M9 DETECTOR PAPER	STP 21-1-SMCT
031-503-2001(SL2)	IDENTIFY CHEMICAL AGENTS USING	STP 21-24-SMCT
001 000 2001(OL2)	M256-SERIES CHEMICAL AGENT	OTT ZT ZT OMOT
	DETECTOR KIT	
031-503-3002(SL2)	CONDUCT UNMASKING PROCEDURES	STP 21-24-SMCT
031-503-3004(SL2)	SUPERVISE THE CROSSING OF A	STP 21-24-SMCT
	CONTAMINATED AREA	
031-503-3005(SL2)	SUBMIT NBC 1 REPORT	STP 21-24-SMCT
031-503-3008(SL2)	IMPLEMENT MISSION-ORIENTED PROTECTIVE POSTURE	STP 21-24-SMCT
031-503-3010(SL2)	SUPERVISE EMPLOYMENT OF NUCLEAR,	STP 21-24-SMCT
001 000 0010(022)	BIOLOGICAL, OR CHEMICAL MARKERS	011 21 21 0M01
081-831-0101(SL2)	REQUEST MEDICAL EVACUATION	STP 21-24-SMCT
081-831-1000(SL1)	EVALUATE A CASUALTY	STP 21-1-SMCT
081-831-1044(SL1)	PERFORM FIRST AID FOR NERVE AGENT	STP 21-1-SMCT
004 004 4040/01 4)	INJURY	OTD 04 4 OMOT
081-831-1046(SL1)	TRANSPORT A CASUALTY	STP 21-1-SMCT
081-831-1054(SL2) 805C-PAD-2060(SL2	EVACUATE CASUALTIES Report Casualties	STP 21-24-SMCT STP 21-24-SMCT
850-001-2000(SL2)	Employ Accident Prevention Measures and	STP 21-24-SMCT
333 301 2000(OLZ)	Risk Mgt Process	OTT ZT ZT OWOT
850-001-3001(SL3)	Control Mission Safety Hazard	STP 21-24-SMCT
850-001-4001(SL4)	Integrate Risk Mgt Into Platoon	STP 21-24-SMCT

# SUPPORTING COLLECTIVE TASKS: NONE

### **OPFOR TASKS AND STANDARDS**

**TASK:** Disrupt Enemy Movement and Operations Using Persistent and Non-Persistent Chemical Weapons (34-OPFOR-1001)

**CONDITION:** Conventional artillery weapons or aircraft are available to deliver chemical weapons. Routes and key bases in the rear area have been selected.

**STANDARD:** Chemical agents were delivered into targeted areas. The movement of enemy supplies and equipment to forward areas was delayed by disrupting command and control systems. Enemy movement was successfully channeled into predesignated ambush areas. Enemy supplies and equipment were contaminated. A high rate of casualties were inflicted on enemy forces.

TASK: Disrupt Enemy Movement and Operations Using Tactical Nuclear Weapons (34-OPFOR-1002)

**CONDITION:** Orders have been received to use tactical nuclear weapons in the enemy's rear. Key locations have been identified.

**STANDARD:** Tactical nuclear missiles were delivered on target. Movement of equipment and supplies was disrupted or delayed to forward areas. Enemy equipment and supplies were destroyed. A high rate of nuclear casualties was inflicted among enemy troops.

TASK: Disrupt Friendly Defensive Operations (34-OPFOR-1014)

**CONDITION:** Friendly forces are establishing local defensive positions and obstacles. OPFOR element receives orders to harass and disrupt these efforts. OPFOR has offensive air support and NBC weapons available.

**STANDARD:** OPFOR element located and penetrated friendly positions and caused a halt or disruption in work being completed on defenses.

**TASK:** Breach an Obstacle (34-OPFOR-1015)

**CONDITION:** OPFOR lead element encounters an obstacle blocking its avenue of approach as it advances toward friendly forces.

**STANDARD:** OPFOR lead element breached the obstacle before the OPFOR main body reached the site.

TASK: Counter Passage of Lines (34-OPFOR-1016)

**CONDITION:** Friendly units are in defense positions but are expected to attempt a passage of lines. Friendly forces have close air support and NBC capabilities. The OPFOR element receives orders to disrupt the friendly passage of lines.

**STANDARD:** The friendly force passage of lines was delayed by the OPFOR element for a minimum of two hours.

TASK: Conduct Air Attacks (34-OPFOR-1006)

**CONDITION:** OPFOR elements in the rear area have forwarded the coordinates of enemy facilities/elements. OPFOR aircraft have been dispatched to attack enemy installations or convoys.

**STANDARD:** Support sites, command and control facilities, and/or convoys were located. Attack runs on designated targets were conducted. Enemy equipment, supplies, and vehicles were destroyed and enemy personnel were killed.

TASK: Conduct Sniper Operations (34-OPFOR-1005)

**CONDITION:** OPFOR element has received a sniper mission from headquarters. Snipers are assigned missions in the enemy rear area along major supply routes and near support sites.

**STANDARD:** Infiltrated enemy area of operations and set up a well concealed location. Vehicle drivers or personnel on foot were engaged with short bursts of semiautomatic fire. Selected targets were killed or wounded. Prevented position from being discovered and evacuated the area without being detected. Results of the operation were reported to OPFOR headquarters.

**ELEMENTS:** SVC SPT PLT HQ

CE/IEW MAINT PLT HQ ANAL & CTRL ELEM HQ

**COMPANY** 

**COMPANY HEADQUARTERS** 

**TASK:** Prepare for a Friendly Nuclear Strike (03-3-C205.34-0001)

(FM 3-4) (FM 3-3)

ITERATION: 1 2 3 4 5 M (Circle)

COMMANDER/LEADER ASSESSMENT: T P U (Circle)

**CONDITIONS:** The platoon receives a STRIKEWARN (Strike Warning) message from higher headquarters directing specific actions to implemented. Some iterations of this task should be performed in MOPP4.

**TASK STANDARDS:** The platoon completed preparations within 30 minutes of friendly nuclear strike warning.

TASK STEPS AND PERFORMANCE MEASURES	GO	NO-GO
Radio operator acknowledges warning.     a. Authenticate the call.     b. Acknowledge warning by return message.		
<ul> <li>* 2. Issue warning order.</li> <li>a. Warn subordinate elements and affected units.</li> <li>b. Ensure subordinates execute actions as directed.</li> </ul>		
<ul> <li>3. Complete actions before detonation occurs.</li> <li>a. Place vehicles and equipment for best terrain shielding.</li> <li>b. Disconnect nonessential electronic equipment.</li> <li>c. Tie down essential antennas.</li> <li>d. Take down nonessential antennas and antennae leads.</li> <li>e. Improve shelters with consideration for blast, thermal, and radiation effects.</li> <li>NOTE: Add sandbags to shelters, foxholes, or tents in the direction of the strike.</li> <li>Cover openings or position them away from the strike.</li> <li>f. Zero dosimeters (two are normally issued to each platoon).</li> </ul>		
g. Secure loose, flammable or explosive items, and food or water containers to protect them from nuclear weapons effects.		

TASK PERFORMANCE / EVALUATION SUMMARY BLOCK							
ITERATION	1	2	3	4	5	М	TOTAL
TOTAL TASK STEPS EVALUATED							
TOTAL TASK STEPS "GO"							
TRAINING STATUS "GO"/"NO-GO"							

<sup>&</sup>quot;\*" indicates a leader task step.

Task Number	Task Title	References
031-503-1015(SL1)	PROTECT YOURSELF FROM NBC	STP 21-1-SMCT
	INJURY/CONTAMINATION WITH THE	
	APPROPRIATE MISSION-ORIENTED	
	PROTECTIVE POSTURE (MOPP) GEAR	
031-503-1018(SL1)	REACT TO NUCLEAR HAZARD OR ATTACK	STP 21-1-SMCT
031-503-1023(SL2)	PROTECT YOURSELF FROM NBC	STP 21-24-SMCT
	INJURY/CONTAMINATION WHEN	
	CHANGING MISSION-ORIENTED	
	PROTECTIVE POSTURE (MOPP) GEAR	
031-503-3006	SUPERVISE RADIATION MONITORING	STP 21-24-SMCT
031-503-3010(SL2)	SUPERVISE EMPLOYMENT OF NUCLEAR,	STP 21-24-SMCT
	BIOLOGICAL, OR CHEMICAL MARKERS	
031-503-4002(SL2)	SUPERVISE UNIT PREPARATION FOR	STP 21-24-SMCT
	NBC ATTACK	
850-001-2000(SL2)	Employ Accident Prevention Measures and	STP 21-24-SMCT
	Risk Mgt Process	
850-001-3001(SL3)	Control Mission Safety Hazard	STP 21-24-SMCT
850-001-4001(SL4)	Integrate Risk Mgt Into Platoon	STP 21-24-SMCT

### SUPPORTING COLLECTIVE TASKS: NONE

### **OPFOR TASKS AND STANDARDS**

TASK: Disrupt Enemy Movement and Operations Using Tactical Nuclear Weapons (34-OPFOR-1002)

**CONDITION:** Orders have been received to use tactical nuclear weapons in the enemy's rear. Key locations have been identified.

**STANDARD:** Tactical nuclear missiles were delivered on target. Movement of equipment and supplies was disrupted or delayed to forward areas. Enemy equipment and supplies were destroyed. A high rate of nuclear casualties was inflicted among enemy troops.

TASK: Conduct Air Attacks (34-OPFOR-1006)

**CONDITION:** OPFOR elements in the rear area have forwarded the coordinates of enemy facilities/elements. OPFOR aircraft have been dispatched to attack enemy installations or convoys.

**STANDARD:** Support sites, command and control facilities, and/or convoys were located. Attack runs on designated targets were conducted. Enemy equipment, supplies, and vehicles were destroyed and enemy personnel were killed.

TASK: Maintain Contact (34-OPFOR-1011)

**CONDITION:** OPFOR element is tactically engaged with enemy base defense forces. Enemy forces are withdrawing under pressure.

**STANDARD:** The enemy forces were engaged decisively. As the enemy withdrew, the unit or force advanced maintaining contact.

**TASK:** Conduct Sniper Operations (34-OPFOR-1005)

**CONDITION:** OPFOR element has received a sniper mission from headquarters. Snipers are assigned missions in the enemy rear area along major supply routes and near support sites.

**STANDARD:** Infiltrated enemy area of operations and set up a well concealed location. Vehicle drivers or personnel on foot were engaged with short bursts of semiautomatic fire. Selected targets were killed or wounded. Prevented position from being discovered and evacuated the area without being detected. Results of the operation were reported to OPFOR headquarters.

TASK: Attack (34-OPFOR-1010)

**CONDITION:** Enemy rear area support base has been located. PIR's and other intelligence requirements have been obtained by OPFOR patrols. Element has automatic and anti-armor weapons, and light mortars. Element is approximately the size of two platoons.

**STANDARD:** An attack plan was developed. An attack was initiated using a scheme of maneuver that exploited enemy flanks, gaps, and weaknesses. Covered and concealed routes were used to approach enemy areas. Employed indirect fire to support attack. Penetrated enemy defenses. Destroyed equipment and supplies, inflicted casualties, isolated the support base, and blocked reinforcements. The enemy unit was forced to displace.

**ELEMENTS: SVC SPT PLT HQ** 

CE/IEW MAINT PLT HQ ANAL & CTRL ELEM HQ

**COMPANY** 

**COMPANY HEADQUARTERS** 

**TASK:** Prepare for Nuclear Attack (03-3-C206.34-0001)

(<u>FM 3-4</u>) (FM 3-100) (FM 3-3)

**ITERATION:** 1 2 3 4 5 M (Circle)

COMMANDER/LEADER ASSESSMENT: T P U (Circle)

**CONDITIONS:** The platoon receives notice that a nuclear attack is probable and must implement actions to minimize casualties and damage to equipment. Some iterations of this task should be performed in MOPP4.

**TASK STANDARDS:** The platoon hardened and shielded positions and equipment, and conducted periodic monitoring. The time required to prepare is increased when conducting this task in mission oriented protective posture-4 (MOPP-4).

TASK STEPS AND PERFORMANCE MEASURES	GO	NO-GO
* 1. Issue a warning order to subordinate units, ensuring all soldiers understand the order.		
<ol> <li>Begin defensive preparation for a nuclear attack.         <ul> <li>a. Place vehicles and equipment for best terrain shielding (hill masses, slopes, culverts, depressions).</li> <li>b. Turn off and disconnect nonessential electronic equipment IAW unit SOP or other guidance.</li> <li>c. Tie down essential antennas.</li> <li>d. Take down nonessential antenna leads in accordance with unit SOP or other guidance.</li> <li>e. Improve shelters with consideration for blast, thermal, and radiation effects.</li> <li>f. Zero dosimeter(s).</li> <li>g. Secure loose, flammable or explosive items, and food or water containers to protect them from nuclear weapons effects.</li> <li>h. Take cover in hardened shelters (if available).</li> <li>i. Use field expedient shelters.</li> </ul> </li> </ol>		
Monitor and report.     a. Continue periodic monitoring.     b. Report all dose rate and dosimeter readings to higher headquarters.		

TASK PERFORMANCE / EVALUATION SUMMARY BLOCK							
ITERATION	1	2	3	4	5	М	TOTAL
TOTAL TASK STEPS EVALUATED							
TOTAL TASK STEPS "GO"							
TRAINING STATUS "GO"/"NO-GO"							

<sup>&</sup>quot;\*" indicates a leader task step.

Task Number	Task Title	References
031-503-1015(SL1)	PROTECT YOURSELF FROM NBC	STP 21-1-SMCT
	INJURY/CONTAMINATION WITH THE	
	APPROPRIATE MISSION-ORIENTED	
004 500 4040(014)	PROTECTIVE POSTURE (MOPP) GEAR	OTD 04 4 OMOT
031-503-1018(SL1)	REACT TO NUCLEAR HAZARD OR ATTACK	STP 21-1-SMCT
031-503-1023(SL2)	PROTECT YOURSELF FROM NBC	STP 21-24-SMCT
	INJURY/CONTAMINATION WHEN	
	CHANGING MISSION-ORIENTED PROTECTIVE POSTURE (MOPP) GEAR	
031-503-2023(SL2)	MEASURE RADIATION DOSE RATE AND	STP 21-24-SMCT
031-303-2023(3L2)	TOTAL DOSE	31F 21-24-3IVIC1
031-503-3005(SL2)	SUBMIT NBC 1 REPORT	STP 21-24-SMCT
031-503-3010(SL2)	SUPERVISE EMPLOYMENT OF NUCLEAR,	STP 21-24-SMCT
	BIOLOGICAL, OR CHEMICAL MARKERS	
031-503-4002(SL2)	SUPERVISE UNIT PREPARATION FOR	STP 21-24-SMCT
	NBC ATTACK	
031-506-1053(SL2)	REPORT NBC INFORMATION USING NBC 4 REPORT	STP 21-24-SMCT
071-326-0513(SL1)	Select Temporary Fighting Positions	STP 21-1-SMCT
081-831-1007(SL1)	PERFORM FIRST AID FOR BURNS	STP 21-1-SMCT
850-001-2000(SL2)	Employ Accident Prevention Measures and	STP 21-1-3MCT STP 21-24-SMCT
000 001 2000(OL2)	Risk Mgt Process	OTT ZT ZT-OIVIOT
850-001-3001(SL3)	Control Mission Safety Hazard	STP 21-24-SMCT
850-001-4001(SL4)	Integrate Risk Mgt Into Platoon	STP 21-24-SMCT

## SUPPORTING COLLECTIVE TASKS: NONE

## **OPFOR TASKS AND STANDARDS**

**TASK:** Disrupt Enemy Movement and Operations Using Tactical Nuclear Weapons (34-OPFOR-1002)

**CONDITION:** Orders have been received to use tactical nuclear weapons in the enemy's rear. Key locations have been identified.

**STANDARD:** Tactical nuclear missiles were delivered on target. Movement of equipment and supplies was disrupted or delayed to forward areas. Enemy equipment and supplies were destroyed. A high rate of nuclear casualties was inflicted among enemy troops.

TASK: Conduct Air Attacks (34-OPFOR-1006)

**CONDITION:** OPFOR elements in the rear area have forwarded the coordinates of enemy facilities/elements. OPFOR aircraft have been dispatched to attack enemy installations or convoys.

**STANDARD:** Support sites, command and control facilities, and/or convoys were located. Attack runs on designated targets were conducted. Enemy equipment, supplies, and vehicles were destroyed and enemy personnel were killed.

TASK: Conduct Sniper Operations (34-OPFOR-1005)

**CONDITION:** OPFOR element has received a sniper mission from headquarters. Snipers are assigned missions in the enemy rear area along major supply routes and near support sites.

**STANDARD:** Infiltrated enemy area of operations and set up a well concealed location. Vehicle drivers or personnel on foot were engaged with short bursts of semiautomatic fire. Selected targets were killed or wounded. Prevented position from being discovered and evacuated the area without being detected. Results of the operation were reported to OPFOR headquarters.

**ELEMENTS: SVC SPT PLT HQ** 

ANAL & CTRL ELEM HQ CE/IEW MAINT PLT HQ

COMPANY

**COMPANY HEADQUARTERS** 

TASK: Cross a Radiologically Contaminated Area (03-3-C208.34-0001)

(<u>FM 3-3</u>) (FM 3-100) (FM 3-4)

ITERATION: 1M 2M 3M 4M 5M (Circle)

COMMANDER/LEADER ASSESSMENT: T P U (Circle)

**CONDITIONS:** The platoon receives orders to cross a radiologically contaminated area. Approximate boundaries of the area are known or marked. This task is always performed in MOPP4.

**TASK STANDARDS:** The platoon crossed the contaminated area using the shortest possible route without receiving radiation casualties or spreading contamination.

TASK STEPS AND PERFORMANCE MEASURES	GO	NO-GO
<ul> <li>* 1. Prepare the platoon for the crossing.</li> <li>a. Direct individuals who may be exposed to radioactive dust particles to cover their noses and mouths with handkerchiefs or clean rags, roll sleeves down, and wear gloves.</li> <li>b. Receive operational exposure guidance from commander (turn back dose and dose rate).</li> <li>c. Ensure radiac equipment operators check instruments.</li> </ul>		
<ul> <li>2. Prepare for crossing.</li> <li>a. Identify extra shielding requirements (for example, vehicles use sandbags on the floor).</li> <li>b. Place externally stored equipment inside or cover it with available material.</li> <li>c. Start continuous monitoring.</li> </ul>		
<ul> <li>3. Cross the area.</li> <li>a. Avoid stirring up dust.</li> <li>b. Keep out of dust cloud by increasing the intervals and distances between vehicles.</li> <li>c. Conduct movement as rapidly as possible (tracked vehicles should be buttoned up).</li> </ul>		
<ul> <li>4. Perform hasty decontamination of personnel and equipment.</li> <li>a. Check for casualties.</li> <li>b. Report casualties (if applicable).</li> <li>c. Conduct necessary decontamination.</li> <li>d. Evacuate casualties.</li> <li>e. Continue the mission.</li> </ul>		

TASK PERFORMANCE / EVALUATION SUMMARY BLOCK						
ITERATION	1M	2M	3M	4M	5M	TOTAL
TOTAL TASK STEPS EVALUATED						
TOTAL TASK STEPS "GO"						
TRAINING STATUS "GO"/"NO-GO"						

<sup>&</sup>quot;\*" indicates a leader task step.

Task Number	Task Title	References
031-503-1015(SL1)	PROTECT YOURSELF FROM NBC INJURY/CONTAMINATION WITH THE	STP 21-1-SMCT
	APPROPRIATE MISSION-ORIENTED PROTECTIVE POSTURE (MOPP) GEAR	
031-503-1018(SL1)	REACT TO NUCLEAR HAZARD OR ATTACK	STP 21-1-SMCT
031-503-1023(SL2)	PROTECT YOURSELF FROM NBC	STP 21-24-SMCT
	INJURY/CONTAMINATION WHEN CHANGING MISSION-ORIENTED	
	PROTECTIVE POSTURE (MOPP) GEAR	
031-503-2023(SL2)	MEASURE RADIATION DOSE RATE AND TOTAL DOSE	STP 21-24-SMCT
031-503-3004(SL2)	SUPERVISE THE CROSSING OF A CONTAMINATED AREA	STP 21-24-SMCT
031-503-3010(SL2)	SUPERVISE EMPLOYMENT OF NUCLEAR, BIOLOGICAL, OR CHEMICAL MARKERS	STP 21-24-SMCT
071-326-0503(SL1)	Move Over, Through, or Around Obstacles (Except Minefields)	STP 21-1-SMCT
071-329-1006(SL1)	Navigate from One Point on the Ground to Another Point While Dismounted	STP 21-1-SMCT
071-329-1030(SL1)	Navigate from One Point on the Ground to Another Point While Mounted	STP 21-1-SMCT
805C-PAD-2060(SL2	Report Casualties	STP 21-24-SMCT
850-001-2000(SL2)	Employ Accident Prevention Measures and Risk Mgt Process	STP 21-24-SMCT
850-001-3001(SL3)	Control Mission Safety Hazard	STP 21-24-SMCT
850-001-4001(SL4)	Integrate Risk Mgt Into Platoon	STP 21-24-SMCT

### SUPPORTING COLLECTIVE TASKS: NONE

### **OPFOR TASKS AND STANDARDS**

**TASK:** Conduct Hasty Ambush (34-OPFOR-1003)

**CONDITION:** OPFOR element is moving in a concealed area when an enemy element is reported moving along an adjacent route.

**STANDARD:** The ambush site was prepared before the arrival of enemy element. The enemy force was surprised and casualties were inflicted within the designated kill zone. Delayed enemy march element from reaching its specified destination. Withdrew, on order, within two minutes of ambush initiation. Reported results of mission to headquarters.

TASK: Counter Passage of Lines (34-OPFOR-1016)

**CONDITION:** Friendly units are in defense positions but are expected to attempt a passage of lines. Friendly forces have close air support and NBC capabilities. The OPFOR element receives orders to disrupt the friendly passage of lines.

**STANDARD:** The friendly force passage of lines was delayed by the OPFOR element for a minimum of two hours.

TASK: Conduct Deliberate Ambush (34-OPFOR-1004)

**CONDITION:** OPFOR element is operating along an enemy major supply route. Intelligence has reported an enemy convoy approaching the element. Headquarters has ordered complete destruction of the march element. The march element is approximately fifteen minutes from the ambush point. OPFOR element possesses automatic weapons, anti-armor weapons, and command detonated mines.

**STANDARD:** Prepared ambush site before arrival of enemy convoy. Surprised enemy forces. Forced enemy march element to halt in kill zone. Killed, wounded, or captured enemy personnel and destroyed all vehicles and equipment. Consolidated and withdrew from the area on order. Results of the mission were reported to headquarters.

TASK: Conduct Air Attacks (34-OPFOR-1006)

**CONDITION:** OPFOR elements in the rear area have forwarded the coordinates of enemy facilities/elements. OPFOR aircraft have been dispatched to attack enemy installations or convoys.

**STANDARD:** Support sites, command and control facilities, and/or convoys were located. Attack runs on designated targets were conducted. Enemy equipment, supplies, and vehicles were destroyed and enemy personnel were killed.

TASK: Conduct Sniper Operations (34-OPFOR-1005)

**CONDITION:** OPFOR element has received a sniper mission from headquarters. Snipers are assigned missions in the enemy rear area along major supply routes and near support sites.

**STANDARD:** Infiltrated enemy area of operations and set up a well concealed location. Vehicle drivers or personnel on foot were engaged with short bursts of semiautomatic fire. Selected targets were killed or wounded. Prevented position from being discovered and evacuated the area without being detected. Results of the operation were reported to OPFOR headquarters.

**ELEMENTS: ANAL & CTRL ELEM HQ** 

SVC SPT PLT HQ CE/IEW MAINT PLT HQ

**COMPANY** 

**COMPANY HEADQUARTERS** 

COMMAND SECTION

TASK: React to Smoke Operations (03-3-C209.34-0001)

(<u>FM 3-50</u>) (FM 3-50-1)

**ITERATION:** 1 2 3 4 5 M (Circle)

COMMANDER/LEADER ASSESSMENT: T P U (Circle)

**CONDITIONS:** The threat impedes direct platoon observation by using smoke as an obscuring measure, or the platoon needs to conceal its activities from threat observation. Some iterations of this task should be performed in MOPP4.

**TASK STANDARDS:** The platoon exploited the threat smoke or employed organic smoke to conceal its own activities and continued the mission. The time required to prepare is increased when conducting this task in mission oriented protective posture-4(MOPP-4).

TASK STEPS AND PERFORMANCE MEASURES	GO	NO-GO
Do not allow smoke to impede performance of mission.     a. Perform mission in the presence of smoke.     b. Use threat smoke to conceal own activities.     c. Move to alternate positions to reduce the effects of the threat's use of smoke.     d. Consider using counter-smoke to conceal own activities.		
<ul> <li>2. Employ organic smoke grenade launchers, smoke pots, and smoke hand grenades. <ul> <li>a. Coordinate smoke operations with unit commander or supported unit.</li> <li>b. Determine wind direction and speed.</li> <li>c. Determine where to release smoke and where it will travel.</li> <li>d. Determine duration of smoke operations.</li> <li>e. Determine the effects of weather conditions of their smoke plan.</li> <li>f. Ensure smoke covers a larger area than the unit position.</li> <li>g. Request smoke support from other units (if organic systems will not accomplish the task).</li> </ul> </li> </ul>		
<ul> <li>3. Use target acquisition and guidance systems.</li> <li>a. Determine what available target and acquisition systems are effective in smoke and use them.</li> <li>b. Request target acquisition and guidance systems that are effective in smoke.</li> </ul>		
<ul> <li>* 4. Request resupply of smoke munitions when required.</li> <li>a. Request smoke grenades and smoke pots.</li> <li>b. Distribute smoke grenades and smoke pots.</li> </ul>		

TASK PERFORMANCE / EVALUATION SUMMARY BLOCK							
ITERATION 1 2 3 4 5 M TOTAL							TOTAL
TOTAL TASK STEPS EVALUATED							
TOTAL TASK STEPS "GO"							
TRAINING STATUS "GO"/"NO-GO"							

<sup>&</sup>quot;\*" indicates a leader task step.

Task Number	Task Title	References
071-326-0503(SL1)	Move Over, Through, or Around Obstacles	STP 21-1-SMCT
	(Except Minefields)	
071-326-0510(SL1)	React to Indirect Fire While Dismounted	STP 21-1-SMCT
071-326-3002(SL1)	React to Indirect Fire While Mounted	STP 21-1-SMCT
850-001-2000(SL2)	Employ Accident Prevention Measures and	STP 21-24-SMCT
	Risk Mgt Process	
850-001-3001(SL3)	Control Mission Safety Hazard	STP 21-24-SMCT
850-001-4001(SL4)	Integrate Risk Mgt Into Platoon	STP 21-24-SMCT

#### SUPPORTING COLLECTIVE TASKS: NONE

### **OPFOR TASKS AND STANDARDS**

TASK: Conduct Aerial Reconnaissance (34-OPFOR-1007)

**CONDITION:** OPFOR HQ requires intelligence on the location and identification of enemy elements. Aircraft is dispatched to take photographs and conduct a visual inspection of enemy area.

**STANDARD:** Located and photographed enemy positions in assigned sectors, to include: support and storage bases and command and control facilities. Visual checks were conducted when possible. The enemy was not engaged. Priority Intelligence Requests and other Information Requirements were reported to OPFOR HQ.

**TASK:** Disrupt Enemy Movement and Operations Using Persistent and Non-Persistent Chemical Weapons (34-OPFOR-1001)

**CONDITION:** Conventional artillery weapons or aircraft are available to deliver chemical weapons. Routes and key bases in the rear area have been selected.

**STANDARD:** Chemical agents were delivered into targeted areas. The movement of enemy supplies and equipment to forward areas was delayed by disrupting command and control systems. Enemy movement was successfully channeled into predesignated ambush areas. Enemy supplies and equipment were contaminated. A high rate of casualties were inflicted on enemy forces.

TASK: Conduct Hasty Ambush (34-OPFOR-1003)

**CONDITION:** OPFOR element is moving in a concealed area when an enemy element is reported moving along an adjacent route.

**STANDARD:** The ambush site was prepared before the arrival of enemy element. The enemy force was surprised and casualties were inflicted within the designated kill zone. Delayed enemy march element from reaching its specified destination. Withdrew, on order, within two minutes of ambush initiation. Reported results of mission to headquarters.

TASK: Conduct Deliberate Ambush (34-OPFOR-1004)

**CONDITION:** OPFOR element is operating along an enemy major supply route. Intelligence has reported an enemy convoy approaching the element. Headquarters has ordered complete destruction of the march element. The march element is approximately fifteen minutes from the ambush point. OPFOR element possesses automatic weapons, anti-armor weapons, and command detonated mines.

**STANDARD:** Prepared ambush site before arrival of enemy convoy. Surprised enemy forces. Forced enemy march element to halt in kill zone. Killed, wounded, or captured enemy personnel and destroyed all vehicles and equipment. Consolidated and withdrew from the area on order. Results of the mission were reported to headquarters.

TASK: Conduct Air Attacks (34-OPFOR-1006)

**CONDITION:** OPFOR elements in the rear area have forwarded the coordinates of enemy facilities/elements. OPFOR aircraft have been dispatched to attack enemy installations or convoys.

**STANDARD:** Support sites, command and control facilities, and/or convoys were located. Attack runs on designated targets were conducted. Enemy equipment, supplies, and vehicles were destroyed and enemy personnel were killed.

**TASK:** Maintain Contact (34-OPFOR-1011)

**CONDITION:** OPFOR element is tactically engaged with enemy base defense forces. Enemy forces are withdrawing under pressure.

**STANDARD:** The enemy forces were engaged decisively. As the enemy withdrew, the unit or force advanced maintaining contact.

TASK: Conduct Sniper Operations (34-OPFOR-1005)

**CONDITION:** OPFOR element has received a sniper mission from headquarters. Snipers are assigned missions in the enemy rear area along major supply routes and near support sites.

**STANDARD:** Infiltrated enemy area of operations and set up a well concealed location. Vehicle drivers or personnel on foot were engaged with short bursts of semiautomatic fire. Selected targets were killed or wounded. Prevented position from being discovered and evacuated the area without being detected. Results of the operation were reported to OPFOR headquarters.

TASK: Attack (34-OPFOR-1010)

**CONDITION:** Enemy rear area support base has been located. PIR's and other intelligence requirements have been obtained by OPFOR patrols. Element has automatic and anti-armor weapons, and light mortars. Element is approximately the size of two platoons.

**STANDARD:** An attack plan was developed. An attack was initiated using a scheme of maneuver that exploited enemy flanks, gaps, and weaknesses. Covered and concealed routes were used to approach enemy areas. Employed indirect fire to support attack. Penetrated enemy defenses. Destroyed equipment and supplies, inflicted casualties, isolated the support base, and blocked reinforcements. The enemy unit was forced to displace.

TASK: Conduct Raid (34-OPFOR-1009)

**CONDITION:** OPFOR element has occupied an objective rally point and has orders to conduct a raid on a rear area base.

**STANDARD:** Enemy forces were surprised. Assaulted enemy support base and accomplished assigned tasks. Specified equipment and supplies were destroyed. Decisive engagement was avoided. All personnel were withdrawn from the area within the prescribed time. The collected intelligence data satisfied the Priority Intelligence Requirements.

**ELEMENTS: ANAL & CTRL ELEM HQ** 

SVC SPT PLT HQ CE/IEW MAINT PLT HQ

**COMPANY** 

**COMMAND SECTION** 

**COMPANY HEADQUARTERS** 

TASK: Respond to the Residual Effects of a Nuclear Attack (03-3-C222.34-0001)

(<u>FM 3-4</u>) (FM 3-100) (FM 3-3)

ITERATION: 1M 2M 3M 4M 5M (Circle)

COMMANDER/LEADER ASSESSMENT: T P U (Circle)

**CONDITIONS:** The platoon is located within a predicted fallout area. The mission does not allow for movement from the fallout area. This task is always performed in MOPP4.

**TASK STANDARDS:** The platoon took actions to minimize exposure to residual radiation.

TASK STEPS AND PERFORMANCE MEASURES	GO	NO-GO
<ul> <li>* 1. Prepare unit for fallout.</li> <li>a. Ensure individuals cover their noses and mouths with handkerchiefs or clean rags, roll sleeves down, and wear gloves.</li> <li>b. Cover equipment, munitions, petroleum, oil, lubricants, food, and water containers or place them inside shelters or vehicles.</li> <li>c. Use shelters, closed vehicles, or available shielding to protect personnel from fallout.</li> <li>d. Ensure continuous monitoring is maintained using available nuclear, biological, and chemical detection and identification equipment.</li> </ul>		
<ul> <li>2. Monitor fallout.</li> <li>a. Maintain total dose information, using available total dose instruments.</li> <li>b. Ensure exposure is minimized while commander determines if relocation to a clean area is necessary or possible.</li> <li>c. Calculate optimum time of exit.</li> <li>d. Send NBC-4 reports to higher headquarters as required, using secure means when possible.</li> </ul>		
<ul> <li>* 3. Develop a contingency plan.</li> <li>a. Use guidance from higher headquarters based on the mission and previous radiation exposure.</li> <li>b. Ensure entry/exit procedures are followed to minimize vehicle contamination.</li> <li>b. Plan for rotation of individuals to minimize exposure.</li> </ul>		

TASK PERFORMANCE / EVALUATION SUMMARY BLOCK							
ITERATION 1M 2M 3M 4M 5M TOTA							TOTAL
TOTAL TASK STEPS EVALUATED							
TOTAL TASK STEPS "GO"							
TRAINING STATUS "GO"/"NO-GO"							

<sup>&</sup>quot;\*" indicates a leader task step.

Task Number	Task Title	References
031-503-1015(SL1)	PROTECT YOURSELF FROM NBC INJURY/CONTAMINATION WITH THE	STP 21-1-SMCT
	APPROPRIATE MISSION-ORIENTED	
	PROTECTIVE POSTURE (MOPP) GEAR	
031-503-1018(SL1)	REACT TO NUCLEAR HAZARD OR ATTACK	STP 21-1-SMCT
031-503-2023(SL2)	MEASURE RADIATION DOSE RATE AND TOTAL DOSE	STP 21-24-SMCT
031-503-3006	SUPERVISE RADIATION MONITORING	STP 21-24-SMCT
031-503-4002(SL2)	SUPERVISE UNIT PREPARATION FOR NBC ATTACK	STP 21-24-SMCT
031-503-4003	CONTROL UNIT RADIATION EXPOSURE	STP 21-24-SMCT
031-506-1053(SL2)	REPORT NBC INFORMATION USING NBC 4 REPORT	STP 21-24-SMCT
081-831-1005(SL1)	PERFORM FIRST AID TO PREVENT OR CONTROL SHOCK	STP 21-1-SMCT
081-831-1007(SL1)	PERFORM FIRST AID FOR BURNS	STP 21-1-SMCT
805C-PAD-2060(SL2	Report Casualties	STP 21-24-SMCT
805C-PAD-2461(SL2	Maintain Accountability of Personnel (Status Report)	STP 21-24-SMCT
850-001-2000(SL2)	Employ Accident Prevention Measures and Risk Mgt Process	STP 21-24-SMCT
850-001-3001(SL3)	Control Mission Safety Hazard	STP 21-24-SMCT
850-001-4001(SL4)	Integrate Risk Mgt Into Platoon	STP 21-24-SMCT

## SUPPORTING COLLECTIVE TASKS: NONE

### **OPFOR TASKS AND STANDARDS**

**TASK:** Disrupt Enemy Movement and Operations Using Tactical Nuclear Weapons (34-OPFOR-1002)

**CONDITION:** Orders have been received to use tactical nuclear weapons in the enemy's rear. Key locations have been identified.

**STANDARD:** Tactical nuclear missiles were delivered on target. Movement of equipment and supplies was disrupted or delayed to forward areas. Enemy equipment and supplies were destroyed. A high rate of nuclear casualties was inflicted among enemy troops.

TASK: Conduct Air Attacks (34-OPFOR-1006)

**CONDITION:** OPFOR elements in the rear area have forwarded the coordinates of enemy facilities/elements. OPFOR aircraft have been dispatched to attack enemy installations or convoys.

**STANDARD:** Support sites, command and control facilities, and/or convoys were located. Attack runs on designated targets were conducted. Enemy equipment, supplies, and vehicles were destroyed and enemy personnel were killed.

TASK: Conduct Sniper Operations (34-OPFOR-1005)

**CONDITION:** OPFOR element has received a sniper mission from headquarters. Snipers are assigned missions in the enemy rear area along major supply routes and near support sites.

**STANDARD:** Infiltrated enemy area of operations and set up a well concealed location. Vehicle drivers or personnel on foot were engaged with short bursts of semiautomatic fire. Selected targets were killed or wounded. Prevented position from being discovered and evacuated the area without being detected. Results of the operation were reported to OPFOR headquarters.

**ELEMENTS: ANAL & CTRL ELEM HQ** 

SVC SPT PLT HQ CE/IEW MAINT PLT HQ

**COMPANY** 

**COMPANY HEADQUARTERS** 

COMMAND SECTION

**TASK:** Respond to the Initial Effects of a Nuclear Attack (03-3-C223.34-0001)

(<u>FM 3-4</u>) (FM 3-100) (FM 3-3)

ITERATION: 1M 2M 3M 4M 5M (Circle)

COMMANDER/LEADER ASSESSMENT: T P U (Circle)

**CONDITIONS:** Platoon members observe a brilliant flash of light and/or a mushroom shaped cloud. This task is always performed in MOPP4.

**TASK STANDARDS:** The platoon took actions to minimize exposure to the initial effects of a nuclear detonation in its area and continued its mission.

TASK STEPS AND PERFORMANCE MEASURES	GO	NO-GO
<ol> <li>Take immediate protective actions to a nuclear attack without warning.</li> <li>a. Close eyes and drop to the ground in a prone position, with head toward blast if possible (if in the hatch of an armored vehicle, immediately drop down inside the vehicle).</li> <li>b. Keep head down and helmet on.</li> <li>c. Remain down until all debris stops falling.</li> <li>d. Identify the best shelter and move to it (if possible).</li> </ol>		
<ol> <li>Take protective measures from the blast and radiation.</li> <li>a. Assume MOPP-4 immediately while under shelter.</li> <li>b. Keep clothing loosely fitted while keeping headgear on at all times.</li> <li>c. Protect eyes and minimize exposed skin areas.</li> </ol>		
* 3. Reorganize the platoon.  a. Reestablish chain of command. b. Reestablish communications. c. Send NBC-1 (Nuclear) report. d. Treat casualties. e. Evacuate casualties. f. Report casualties. g. Evaluate facilities for protection. h. Implement continuous monitoring. i. Submit damage assessment to higher headquarters. j. Initiate area damage control plan as required. k. Extinguish all fires before they spread out of control.		
<ul> <li>* 4. Ensure weapon systems are operational.</li> <li>a. Field-strip.</li> <li>b. Clean.</li> <li>c. Inspect for serviceability.</li> </ul>		
<ol> <li>Right overturned vehicles.</li> <li>Check loss of coolant, fuel, and battery fluids.</li> </ol>		

TASK STEPS AND PERFORMANCE MEASURES	GO	NO-GO
<ul> <li>Perform operator maintenance to restore moderately damaged vehicles to combat use.</li> </ul>		
6. Improve cover (if applicable).		
Choose dense covering material.		
b. Cover in depth.		
c. Provide strong support.		
d. Cover as much of unneeded openings as practical.		

TASK PERFORMANCE / EVALUATION SUMMARY BLOCK							
ITERATION	1M	2M	3M	4M	5M		TOTAL
TOTAL TASK STEPS EVALUATED							
TOTAL TASK STEPS "GO"							
TRAINING STATUS "GO"/"NO-GO"							

<sup>&</sup>quot;\*" indicates a leader task step.

Task Number	Task Title	References
031-503-1013(SL1)	DECONTAMINATE YOURSELF AND INDIVIDUAL EQUIPMENT USING	STP 21-1-SMCT
031-503-1015(SL1)	CHEMICAL DECONTAMINATING KITS PROTECT YOURSELF FROM NBC INJURY/CONTAMINATION WITH THE APPROPRIATE MISSION-ORIENTED	STP 21-1-SMCT
031-503-1018(SL1) 031-503-1023(SL2)	PROTECTIVE POSTURE (MOPP) GEAR REACT TO NUCLEAR HAZARD OR ATTACK PROTECT YOURSELF FROM NBC INJURY/CONTAMINATION WHEN CHANGING MISSION-ORIENTED PROTECTIVE POSTURE (MOPP) GEAR	STP 21-1-SMCT STP 21-24-SMCT
031-503-2023(SL2)	MEASURE RADIATION DOSE RATE AND TOTAL DOSE	STP 21-24-SMCT
031-503-3005(SL2)	SUBMIT NBC 1 REPORT	STP 21-24-SMCT
031-503-3006	SUPERVISE RADIATION MONITORING	STP 21-24-SMCT
031-503-3008(SL2)	IMPLEMENT MISSION-ORIENTED PROTECTIVE POSTURE	STP 21-24-SMCT
031-503-3010(SL2)	SUPERVISE EMPLOYMENT OF NUCLEAR, BIOLOGICAL, OR CHEMICAL MARKERS	STP 21-24-SMCT
031-503-4002(SL2)	SUPERVISE UNIT PREPARATION FOR NBC ATTACK	STP 21-24-SMCT
031-503-4003	CONTROL UNIT RADIATION EXPOSURE	STP 21-24-SMCT
081-831-0101(SL2)	REQUEST MEDICAL EVACUATION	STP 21-24-SMCT
081-831-1000(SL1)	EVALUATE A CASUALTY	STP 21-1-SMCT
081-831-1005(SL1)	PERFORM FIRST AID TO PREVENT OR CONTROL SHOCK	STP 21-1-SMCT
081-831-1007(SL1)	PERFORM FIRST AID FOR BURNS	STP 21-1-SMCT
081-831-1016` ´	PUT ON A FIELD OR PRESSURE DRESSING	STP 21-1-SMCT
081-831-1017	PUT ON A TOURNIQUET	STP 21-1-SMCT

Task Number	Task Title	References
081-831-1025(SL1)	PERFORM FIRST AID FOR AN OPEN ABDOMINAL WOUND	STP 21-1-SMCT
081-831-1033(SL1)	PERFORM FIRST AID FOR AN OPEN HEAD WOUND	STP 21-1-SMCT
081-831-1034(SL1)	PERFORM FIRST AID FOR A SUSPECTED FRACTURE	STP 21-1-SMCT
081-831-1042(SL1)	PERFORM MOUTH-TO-MOUTH RESUSCITATION	STP 21-1-SMCT
081-831-1046(SL1)	TRANSPORT A CASUALTY	STP 21-1-SMCT
081-831-1054(SL2)	EVACUATE CASUALTIES	STP 21-24-SMCT
091-CLT-3009(SL4)	Supervise Maintenance Operations	STP 21-24-SMCT
091-CLT-4029(SL2)	Supervise Preventive Maintenance Checks and Services (PMCS)	STP 21-24-SMCT
101-92Y-0006(SL2)	Inspect equipment for accountability, cleanliness, and serviceability	STP 21-24-SMCT
805C-PAD-2060(SL2	Report Casualties	STP 21-24-SMCT
805C-PAD-2461(SL2	Maintain Accountability of Personnel (Status Report)	STP 21-24-SMCT
850-001-2000(SL2)	Employ Accident Prevention Measures and Risk Mgt Process	STP 21-24-SMCT
850-001-3001(SL3)	Control Mission Safety Hazard	STP 21-24-SMCT
850-001-4001(SL4)	Integrate Risk Mgt Into Platoon	STP 21-24-SMCT

### SUPPORTING COLLECTIVE TASKS: NONE

### **OPFOR TASKS AND STANDARDS**

TASK: Disrupt Enemy Movement and Operations Using Tactical Nuclear Weapons (34-OPFOR-1002)

**CONDITION:** Orders have been received to use tactical nuclear weapons in the enemy's rear. Key locations have been identified.

**STANDARD:** Tactical nuclear missiles were delivered on target. Movement of equipment and supplies was disrupted or delayed to forward areas. Enemy equipment and supplies were destroyed. A high rate of nuclear casualties was inflicted among enemy troops.

TASK: Conduct Air Attacks (34-OPFOR-1006)

**CONDITION:** OPFOR elements in the rear area have forwarded the coordinates of enemy facilities/elements. OPFOR aircraft have been dispatched to attack enemy installations or convoys.

**STANDARD:** Support sites, command and control facilities, and/or convoys were located. Attack runs on designated targets were conducted. Enemy equipment, supplies, and vehicles were destroyed and enemy personnel were killed.

**TASK:** Conduct Sniper Operations (34-OPFOR-1005)

**CONDITION:** OPFOR element has received a sniper mission from headquarters. Snipers are assigned missions in the enemy rear area along major supply routes and near support sites.

**STANDARD:** Infiltrated enemy area of operations and set up a well concealed location. Vehicle drivers or personnel on foot were engaged with short bursts of semiautomatic fire. Selected targets were killed or wounded. Prevented position from being discovered and evacuated the area without being detected. Results of the operation were reported to OPFOR headquarters.

**ELEMENTS: SVC SPT PLT HQ** 

CE/IEW MAINT PLT HQ ANAL & CTRL ELEM HQ

**COMPANY** 

**COMPANY HEADQUARTERS** 

**COMMAND SECTION** 

TASK: Conduct Operational Decontamination (03-3-C224.34-0001)

(FM 3-100) (STP 21-1-SMCT)

(STP 3-54B2-4-SM-TG-PROP) (STP 3-54B2-SM)

ITERATION: 1M 2M 3M 4M 5M (Circle)

COMMANDER/LEADER ASSESSMENT: T P U (Circle)

**CONDITIONS:** The platoon is conducting combat operations within a chemically contaminated area. Time and the tactical situation will permit the unit to conduct MOPP gear exchange. The supply sergeant has delivered replacement overgarments and decontaminates within the vicinity of the platoon's location. Site security has been established. This task is always performed in MOPP4.

**TASK STANDARDS:** All personnel decontaminated their individual gear, conducted the MOPP gear exchange (using the buddy system) without sustaining additional casualties from nuclear, biological, and chemical (NBC) contamination, and continued the mission.

TASK STEPS AND PERFORMANCE MEASURES	GO	NO-GO
<ul> <li>* 1. Move unit to clear area (rendezvous point) selected by higher headquarters.</li> <li>a. Select site for MOPP gear exchange.</li> <li>b. Select site large enough to accommodate elements involved in the MOPP gear exchange (one to three meter spacing is sufficient for each buddy team).</li> <li>c. Select site with overhead concealment.</li> </ul>		
<ul> <li>2. Decontaminate individual fighting gear.</li> <li>a. Prepare equipment decontaminant with a mixture of two parts sub tropical bleach and three parts earth (for dry mix).</li> <li>b. Place decontaminated individual fighting equipment on an uncontaminated surface (plastics, poncho, or other similar material).</li> </ul>		
* 3. Prepare to implement MOPP gear exchange.		
<ul> <li>* 4. Implement the procedures for MOPP gear exchange.</li> <li>a. Direct soldiers to pick up new MOPP gear.</li> <li>b. Direct soldiers to pair up as buddy teams (buddy #1 and buddy #2) in a circle.</li> <li>c. Direct MOPP gear exchange from the center of the circle.</li> </ul>		
<ul> <li>* 5. Direct procedures for hood removal.</li> <li>a. Direct buddy #1 to prepare/undo #2 hoods for decontamination and hood roll.</li> <li>b. Direct buddy #1 to decontaminate the hood and exposed parts of buddy #2 mask including canister and hose on M24/25 series, using decon wipe two first, decon wipe one last.</li> <li>c. Direct buddy #1 to start with buddy #2 mask eyeless outserts, using decon wipe two first. Then start at the top of the hood and work toward bottom of the hood repeating the same procedure with decon wipe one.</li> </ul>		

TASK STEPS AND PERFORMANCE MEASURES	GO	NO-GO
d. Direct buddy #1 to roll buddy #2 hood.		
<ul> <li>* 6. Direct procedures for overgarment removal.</li> <li>a. Direct buddy #1 to unbutton the snaps on the back and front of buddy #2's jacket to include the cord and zipper.</li> <li>b. Direct buddy #1 to pull buddy #2's jacket off one arm at a time, turning the jacket inside out. Have buddy #2 to make a fist as each sleeve is removed to prevent the gloves from coming off.</li> <li>c. Direct buddy #1 to place buddy #2's jacket on the ground nearby with the black side (uncontaminated side) up. Buddy #2 will use it to stand on later while redressing.</li> <li>d. Direct buddy #1 to remove buddy #2's trousers by opening the trouser cuffs, the waist snap, zipper, and if necessary, the waist tabs of buddy #2's trousers.</li> <li>e. Direct buddy #1 to grab buddy #2's trousers by the cuff while buddy #2 removes one leg at a time from the trousers.</li> <li>f. Direct buddy #1 to discard buddy #2's trousers.</li> <li>NOTE: Do Not reverse roles at this time.</li> </ul>		
<ul> <li>* 7. Direct procedures for removal of the over boots and gloves.</li> <li>a. Direct buddy #2 to stand next to his jacket.</li> <li>b. Direct buddy #1 to untie or cut the strings of buddy #2's over boots.</li> <li>c. Direct buddy #1 to remove the over boots from buddy #2's feet one at a time. As buddy #1 removes a boot, have buddy #2 step onto his own jacket.</li> <li>d. Direct buddy #2 to remove his gloves. [Buddy #1 will assist buddy #2, if necessary to prevent buddy #2 from touching the outside of the gloves].</li> <li>NOTE: Do not reverse roles at this time.</li> </ul>		
<ul> <li>* 8. Direct procedures for new overgarment replacement.</li> <li>a. Direct buddy #1 to open new package of overgarment without touching the inside of package or the new overgarment.</li> <li>b. Direct buddy #1 to hold the new package of overgarment firmly while buddy #2 removes the new overgarment from the package without touching the outside of the package.</li> <li>c. Direct buddy #2 to put on his trousers and jacket and fastens the overgarment, leaving the trouser legs open.</li> </ul>		
<ul> <li>* 9. Direct procedures for new over boot and glove replacements.</li> <li>a. Direct buddy #1 to open a new package of over boots without touching the inside of the package or the new over boots.</li> <li>b. Direct buddy #1 to hold the new package of over boots firmly while buddy #2 removes the new over boots from the package without touching the inside of the package.</li> <li>c. Direct buddy #2 to put on his over boots and fastens the trouser leg.</li> <li>d. Direct buddy #1 to open a new package of gloves without touching the inside of the package or the new gloves.</li> <li>e. Direct Buddy #1 to hold the new package of gloves firmly while buddy #2 removes a new pair of gloves from the package without touching the outside of the package.</li> <li>f. Direct buddy #2 to put on his new gloves.</li> <li>NOTE: Do not reverse roles at this time. Buddy #1 decontaminates his own rubber gloves with an M258A1 skin decon kit. Buddy #1 completes this step before securing buddy #2's hood.</li> <li>*10. Direct procedures for new hood replacement.</li> </ul>		

TASK STEPS AND PERFORMANCE MEASURES	GO	NO-GO
<ul> <li>a. Direct buddy #1 to secure buddy #2's hood by unrolling the hood and attaching the straps and tightening the neck cord.</li> <li>b. Direct buddy #1 to check buddy #2's hood and overgarment to ensure all zippers, ties, and snaps are closed.</li> <li>NOTE: At this point, buddy #1 and buddy #2 will reverse roles and repeat steps five through ten.</li> </ul>		
<ul><li>11. Clear the decontamination site.</li><li>a. Clean up site.</li><li>b. Mark the site.</li></ul>		
<ul> <li>12. Report to higher headquarters.</li> <li>a. Request permission to perform unmasking procedures if, through testing, no hazard is detected.</li> <li>b. Secure individual equipment.</li> <li>c. Determine the adequacy of decontamination and adjusts MOPP level as required (after obtaining approval from higher headquarters).</li> <li>d. Report completion of MOPP gear exchange to higher headquarters.</li> <li>e. Move to an assembly area.</li> </ul>		
13. Continue the mission.		

TASK PERFORMANCE / EVALUATION SUMMARY BLOCK							
ITERATION 1M 2M 3M 4M 5M TOTAL					TOTAL		
TOTAL TASK STEPS EVALUATED							
TOTAL TASK STEPS "GO"							
TRAINING STATUS "GO"/"NO-GO"							

<sup>&</sup>quot;\*" indicates a leader task step.

Task Number	Task Title	References
031-503-1013(SL1)	DECONTAMINATE YOURSELF AND	STP 21-1-SMCT
	INDIVIDUAL EQUIPMENT USING	
	CHEMICAL DECONTAMINATING KITS	
031-503-1015(SL1)	PROTECT YOURSELF FROM NBC	STP 21-1-SMCT
	INJURY/CONTAMINATION WITH THE	
	APPROPRIATE MISSION-ORIENTED	
	PROTECTIVE POSTURE (MOPP) GEAR	
031-503-1023(SL2)	PROTECT YOURSELF FROM NBC	STP 21-24-SMCT
	INJURY/CONTAMINATION WHEN	
	CHANGING MISSION-ORIENTED	
	PROTECTIVE POSTURE (MOPP) GEAR	
031-503-1024	REPLACE CANISTER ON YOUR M40-	STP 21-1-SMCT
	SERIES PROTECTIVE MASK	
031-503-1034	DECONTAMINATE YOUR INDIVIDUAL	STP 21-1-SMCT
	EQUIPMENT USING THE M295 INDIVIDUAL	
	EQUIPMENT DECONTAMINATION KIT	
	(IEDK)	
	(IEDK)	

<b>Task Number</b> 031-503-1035(SL1)	Task Title PROTECT YOURSELF FROM CHEMICAL/BIOLOGICAL CONTAMINATION	References STP 21-1-SMCT
031-503-1036(SL1)	USING YOUR ASSIGNED PROTECTIVE MASK MAINTAIN YOUR ASSIGNED PROTECTIVE	STP 21-1-SMCT
,	MASK	
031-503-1037(SL1)	DETECT CHEMICAL AGENTS USING M8 OR M9 DETECTOR PAPER	STP 21-1-SMCT
031-503-2001(SL2)	IDENTIFY CHEMICAL AGENTS USING M256-SERIES CHEMICAL AGENT DETECTOR KIT	STP 21-24-SMCT
031-503-3002(SL2)	CONDUCT UNMASKING PROCEDURES	STP 21-24-SMCT
031-503-3006	SUPERVISE RADIATION MONITORING	STP 21-24-SMCT
031-503-3008(SL2)	IMPLEMENT MISSION-ORIENTED PROTECTIVE POSTURE	STP 21-24-SMCT
031-503-3010(SL2)	SUPERVISE EMPLOYMENT OF NUCLEAR, BIOLOGICAL, OR CHEMICAL MARKERS	STP 21-24-SMCT
031-506-1053(SL2)	REPORT NBC INFORMATION USING NBC 4 REPORT	STP 21-24-SMCT
031-507-3003	SUPERVISE HASTY DECONTAMINATION	STP 21-24-SMCT
071-329-1000	IDENTIFY TOPOGRAPHIC SYMBOLS ON A MILITARY MAP	STP 21-1-SMCT
071-329-1001	IDENTIFY TERRAIN FEATURES ON A MAP	STP 21-1-SMCT
071-329-1004	DETERMINE THE ELEVATION OF A POINT ON THE GROUND USING A MAP	STP 21-24-SMCT
071-329-1008	MEASURE DISTANCE ON A MAP	STP 21-1-SMCT
081-831-1044(SL1)	PERFORM FIRST AID FOR NERVE AGENT INJURY	STP 21-1-SMCT
091-CLT-3009(SL4)	Supervise Maintenance Operations	STP 21-24-SMCT
091-CLT-4029(SL2)	Supervise Preventive Maintenance Checks and Services (PMCS)	STP 21-24-SMCT
101-92Y-0006(SL2)	Inspect equipment for accountability, cleanliness, and serviceability	STP 21-24-SMCT
113-571-1022	PERFORM VOICE COMMUNICATIONS	STP 21-1-SMCT
113-573-8006	USE AN AUTOMATED SIGNAL OPERATION INSTRUCTION (SOI)	STP 21-24-SMCT
113-600-2001(SL1)	Communicate Via a Tactical Telephone	STP 21-1-SMCT
113-637-2001(SL1)	Communicate via a Tactical Radio	STP 21-1-SMCT
850-001-2000(SL2)	Employ Accident Prevention Measures and Risk Mgt Process	STP 21-24-SMCT
850-001-3001(SL3)	Control Mission Safety Hazard	STP 21-24-SMCT
850-001-4001(SL4)	Integrate Risk Mgt Into Platoon	STP 21-24-SMCT

# SUPPORTING COLLECTIVE TASKS: NONE

## **OPFOR TASKS AND STANDARDS**

**TASK:** Disrupt Enemy Movement and Operations Using Tactical Nuclear Weapons (34-OPFOR-1002)

**CONDITION:** Orders have been received to use tactical nuclear weapons in the enemy's rear. Key locations have been identified.

**STANDARD:** Tactical nuclear missiles were delivered on target. Movement of equipment and supplies was disrupted or delayed to forward areas. Enemy equipment and supplies were destroyed. A high rate of nuclear casualties was inflicted among enemy troops.

**TASK:** Counter Passage of Lines (34-OPFOR-1016)

**CONDITION:** Friendly units are in defense positions but are expected to attempt a passage of lines. Friendly forces have close air support and NBC capabilities. The OPFOR element receives orders to disrupt the friendly passage of lines.

**STANDARD:** The friendly force passage of lines was delayed by the OPFOR element for a minimum of two hours.

TASK: Conduct Hasty Ambush (34-OPFOR-1003)

**CONDITION:** OPFOR element is moving in a concealed area when an enemy element is reported moving along an adjacent route.

**STANDARD:** The ambush site was prepared before the arrival of enemy element. The enemy force was surprised and casualties were inflicted within the designated kill zone. Delayed enemy march element from reaching its specified destination. Withdrew, on order, within two minutes of ambush initiation. Reported results of mission to headquarters.

**TASK:** Conduct Air Attacks (34-OPFOR-1006)

**CONDITION:** OPFOR elements in the rear area have forwarded the coordinates of enemy facilities/elements. OPFOR aircraft have been dispatched to attack enemy installations or convoys.

**STANDARD:** Support sites, command and control facilities, and/or convoys were located. Attack runs on designated targets were conducted. Enemy equipment, supplies, and vehicles were destroyed and enemy personnel were killed.

**TASK:** Maintain Contact (34-OPFOR-1011)

**CONDITION:** OPFOR element is tactically engaged with enemy base defense forces. Enemy forces are withdrawing under pressure.

**STANDARD:** The enemy forces were engaged decisively. As the enemy withdrew, the unit or force advanced maintaining contact.

**TASK:** Conduct Sniper Operations (34-OPFOR-1005)

**CONDITION:** OPFOR element has received a sniper mission from headquarters. Snipers are assigned missions in the enemy rear area along major supply routes and near support sites.

**STANDARD:** Infiltrated enemy area of operations and set up a well concealed location. Vehicle drivers or personnel on foot were engaged with short bursts of semiautomatic fire. Selected targets were killed or wounded. Prevented position from being discovered and evacuated the area without being detected. Results of the operation were reported to OPFOR headquarters.

TASK: Attack (34-OPFOR-1010)

**CONDITION:** Enemy rear area support base has been located. PIR's and other intelligence requirements have been obtained by OPFOR patrols. Element has automatic and anti-armor weapons, and light mortars. Element is approximately the size of two platoons.

**STANDARD:** An attack plan was developed. An attack was initiated using a scheme of maneuver that exploited enemy flanks, gaps, and weaknesses. Covered and concealed routes were used to approach enemy areas. Employed indirect fire to support attack. Penetrated enemy defenses. Destroyed equipment and supplies, inflicted casualties, isolated the support base, and blocked reinforcements. The enemy unit was forced to displace.

**ELEMENTS: ANAL & CTRL ELEM HQ** 

CE/IEW MAINT PLT HQ SVC SPT PLT HQ COMPANY

COMPANY HEADQUARTERS

**TASK:** Conduct Chemical Reconnaissance (03-3-C225.34-0001)

(<u>FM 3-19</u>) (ARM PH-32) (FM 3-100)

(FM 3-3) (FM 3-5)

ITERATION: 1M 2M 3M 4M 5M (Circle)

COMMANDER/LEADER ASSESSMENT: T P U (Circle)

**CONDITIONS:** The platoon is conducting operations in an area where chemical warfare has been initiated and needs to determine the presence of chemical hazards in the area of operational concern. The commander receives a mission that identifies priority areas. This task is always performed in MOPP4.

**TASK STANDARDS:** The platoon identified, marked, and ensured the battalion command post knew the location of all chemical agents in the assigned reconnaissance area. The location of contamination was marked and recorded within 100 meters accuracy of actual location.

TASK STEPS AND PERFORMANCE MEASURES	GO	NO-GO
* 1. Issue guidance to subordinate leaders.		
<ul> <li>* 2. Begin preparations for the chemical reconnaissance. <ul> <li>a. Perform map reconnaissance of the route and specific area for reconnaissance.</li> <li>b. Determine reconnaissance technique to use.</li> <li>c. Plan for decontamination following the reconnaissance operation (if decontamination is necessary).</li> </ul> </li> <li>* NOTE: Ensure decontaminants and additional MOPP gear are available for decontamination following the reconnaissance operation. <ul> <li>d. Coordinate for fire support (indirect or attack helicopter if available).</li> <li>e. Brief personnel on proper reporting and recording procedures.</li> <li>f. Issue operations order or fragmentary order to subordinate leaders.</li> </ul> </li> </ul>		
<ol> <li>3. Prepare for chemical reconnaissance mission.         <ul> <li>a. Prepare vehicle and equipment for chemical reconnaissance.</li> <li>b. Perform precombat checks on vehicles and equipment.</li> <li>c. Load chemical agent detection equipment.</li> </ul> </li> <li>NOTE: Chemical detection equipment should include: M8A1 automatic chemical agent alarm; M256A1 detector kit; M8 and M9 detector paper; M272 water test kit.                        d. Remove all external gear and equipment not needed or required for the mission.                              e. Attach M9 paper to troops and vehicles.                               f. Cover exposed equipment with plastic or canvas.</li></ol>		

TASK STEPS AND PERFORMANCE MEASURES	GO	NO-GO
a. Use proper movement techniques in accordance with mission, equipment,		
terrain, troops-time and civilian considerations.		
b. Use chemical agent detection equipment and paper to locate contamination		
around and within the designated area.		
c. Maintain 25 to 100 meter intervals spread across the axis of advance,		
depending on terrain.		
d. Stop vehicles at selected intervals or in areas with visual indications of a		
chemical attack to check for contamination.		
e. Check the area for the following visual indications of chemical contamination:		
(1) Dead/discolored vegetation		
(2) Discolored soil		
(3) Unusual liquid droplets		
(4) Oily film on water		
(5) Craters caused by bursting munitions		
(6) Absence of insect life		
(7) Dead animals/birds		
f. Submit NBC-4 chemical report of findings to higher headquarters.		
g. Mark contaminated area in accordance with OPORD or standing operating		
procedures instructions.		
* 5. Coordinate the reconnaissance recovery operations.		
a. Check personnel and vehicles for contamination.		
b. Segregate contaminated personnel and equipment.		
c. Move to preselected decontamination site if necessary.		
d. Coordinate for hasty decontamination if necessary.		
e. Coordinate for deliberate decontamination to include reconstitution if		
applicable.		
6. Conducts reconnaissance recovery operations.		
e. Conduct operational decontamination (if necessary).		
7. Move to a designated location or return to higher headquarters for debriefing.		

TASK PERFORMANCE / EVALUATION SUMMARY BLOCK							
ITERATION 1M 2M 3M 4M 5M TOTA					TOTAL		
TOTAL TASK STEPS EVALUATED							
TOTAL TASK STEPS "GO"							
TRAINING STATUS "GO"/"NO-GO"							

<sup>&</sup>quot;\*" indicates a leader task step.

Task Number	Task Title	References
031-503-1013(SL1)	DECONTAMINATE YOURSELF AND	STP 21-1-SMCT
	INDIVIDUAL EQUIPMENT USING	
	CHEMICAL DECONTAMINATING KITS	
031-503-1015(SL1)	PROTECT YOURSELF FROM NBC	STP 21-1-SMCT
,	INJURY/CONTAMINATION WITH THE	
	APPROPRIATE MISSION-ORIENTED	
	PROTECTIVE POSTURE (MOPP) GEAR	

Task Number	Task Title	References
031-503-1019(SL1)	REACT TO CHEMICAL OR BIOLOGICAL HAZARD OR ATTACK	STP 21-1-SMCT
031-503-1023(SL2)	PROTECT YOURSELF FROM NBC INJURY/CONTAMINATION WHEN CHANGING MISSION-ORIENTED PROTECTIVE POSTURE (MOPP) GEAR	STP 21-24-SMCT
031-503-1035(SL1)	PROTECT YOURSELF FROM CHEMICAL/BIOLOGICAL CONTAMINATION USING YOUR ASSIGNED PROTECTIVE MASK	STP 21-1-SMCT
031-503-1036(SL1)	MAINTAIN YOUR ASSIGNED PROTECTIVE MASK	STP 21-1-SMCT
031-503-1037(SL1)	DETECT CHEMICAL AGENTS USING M8 OR M9 DETECTOR PAPER	STP 21-1-SMCT
031-503-2001(SL2)	IDENTIFY CHEMICAL AGENTS USING M256-SERIES CHEMICAL AGENT DETECTOR KIT	STP 21-24-SMCT
031-503-3002(SL2)	CONDUCT UNMASKING PROCEDURES	STP 21-24-SMCT
031-503-3004(SL2)	SUPERVISE THE CROSSING OF A CONTAMINATED AREA	STP 21-24-SMCT
031-503-3008(SL2)	IMPLEMENT MISSION-ORIENTED PROTECTIVE POSTURE	STP 21-24-SMCT
031-503-3010(SL2)	SUPERVISE EMPLOYMENT OF NUCLEAR, BIOLOGICAL, OR CHEMICAL MARKERS	STP 21-24-SMCT
031-506-1053(SL2)	REPORT NBC INFORMATION USING NBC 4 REPORT	STP 21-24-SMCT
071-326-0503(SL1)	Move Over, Through, or Around Obstacles (Except Minefields)	STP 21-1-SMCT
850-001-2000(SL2)	Employ Accident Prevention Measures and Risk Mgt Process	STP 21-24-SMCT
850-001-3001(SL3)	Control Mission Safety Hazard	STP 21-24-SMCT
850-001-4001(SL4)	Integrate Risk Mgt Into Platoon	STP 21-24-SMCT

## SUPPORTING COLLECTIVE TASKS: NONE

### **OPFOR TASKS AND STANDARDS**

**TASK:** Conduct Electronic Warfare (34-OPFOR-1012)

**CONDITION:** OPFOR employs collection and direction finding assets (ground and air), to monitor and locate enemy forces.

**STANDARD:** The positions of enemy command, intelligence, and logistics units were located. The locations of the positions were forwarded to OPFOR headquarters. Jamming signals were used against enemy radio receivers. Enemy radio nets were monitored and all information of intelligence value was reported to OPFOR HQ.

**TASK:** Conduct Aerial Reconnaissance (34-OPFOR-1007)

**CONDITION:** OPFOR HQ requires intelligence on the location and identification of enemy elements. Aircraft is dispatched to take photographs and conduct a visual inspection of enemy area.

**STANDARD:** Located and photographed enemy positions in assigned sectors, to include: support and storage bases and command and control facilities. Visual checks were conducted when possible. The enemy was not engaged. Priority Intelligence Requests and other Information Requirements were reported to OPFOR HQ.

TASK: Conduct Hasty Ambush (34-OPFOR-1003)

**CONDITION:** OPFOR element is moving in a concealed area when an enemy element is reported moving along an adjacent route.

**STANDARD:** The ambush site was prepared before the arrival of enemy element. The enemy force was surprised and casualties were inflicted within the designated kill zone. Delayed enemy march element from reaching its specified destination. Withdrew, on order, within two minutes of ambush initiation. Reported results of mission to headquarters.

TASK: Conduct Deliberate Ambush (34-OPFOR-1004)

**CONDITION:** OPFOR element is operating along an enemy major supply route. Intelligence has reported an enemy convoy approaching the element. Headquarters has ordered complete destruction of the march element. The march element is approximately fifteen minutes from the ambush point. OPFOR element possesses automatic weapons, anti-armor weapons, and command detonated mines.

**STANDARD:** Prepared ambush site before arrival of enemy convoy. Surprised enemy forces. Forced enemy march element to halt in kill zone. Killed, wounded, or captured enemy personnel and destroyed all vehicles and equipment. Consolidated and withdrew from the area on order. Results of the mission were reported to headquarters.

TASK: Conduct Air Attacks (34-OPFOR-1006)

**CONDITION:** OPFOR elements in the rear area have forwarded the coordinates of enemy facilities/elements. OPFOR aircraft have been dispatched to attack enemy installations or convoys.

**STANDARD:** Support sites, command and control facilities, and/or convoys were located. Attack runs on designated targets were conducted. Enemy equipment, supplies, and vehicles were destroyed and enemy personnel were killed.

**TASK:** Conduct Sniper Operations (34-OPFOR-1005)

**CONDITION:** OPFOR element has received a sniper mission from headquarters. Snipers are assigned missions in the enemy rear area along major supply routes and near support sites.

**STANDARD:** Infiltrated enemy area of operations and set up a well concealed location. Vehicle drivers or personnel on foot were engaged with short bursts of semiautomatic fire. Selected targets were killed or wounded. Prevented position from being discovered and evacuated the area without being detected. Results of the operation were reported to OPFOR headquarters.

TASK: Conduct Raid (34-OPFOR-1009)

**CONDITION:** OPFOR element has occupied an objective rally point and has orders to conduct a raid on a rear area base.

**STANDARD:** Enemy forces were surprised. Assaulted enemy support base and accomplished assigned tasks. Specified equipment and supplies were destroyed. Decisive engagement was avoided. All personnel were withdrawn from the area within the prescribed time. The collected intelligence data satisfied the Priority Intelligence Requirements.

**ELEMENTS: SVC SPT PLT HQ** 

CE/IEW MAINT PLT HQ ANAL & CTRL ELEM HQ

**COMPANY** 

**COMPANY HEADQUARTERS** 

TASK: Cross a Chemically Contaminated Area (03-3-C226.34-0001)

(FM 3-3)

ITERATION: 1M 2M 3M 4M 5M (Circle)

COMMANDER/LEADER ASSESSMENT: T P U (Circle)

**CONDITIONS:** Time and mission dictate a contaminated area cannot be bypassed without unacceptable delay. The platoon has sufficient time to cross and decontaminate itself. Approximate boundary of the contaminated area is known or marked. This task is always performed in MOPP4.

**TASK STANDARDS:** The platoon crossed a contaminated area without sustaining casualties from a chemical agent.

TASK STEPS AND PERFORMANCE MEASURES	GO	NO-GO
<ul> <li>* 1. Select a route.</li> <li>a. Use NBC-5 (Chemical) report and/or recon reports to select a route.</li> <li>b. Select route that minimizes exposure consistent with the mission.</li> <li>c. Obtain route clearance and approval.</li> </ul>		
<ul> <li>2. Prepare for crossing the area.</li> <li>a. Assume MOPP-4 for crossing the area.</li> <li>b. Ensure all drivers, vehicle commanders, and leaders know route of march and/or have strip maps.</li> <li>c. Button up vehicles (mounted movement).</li> <li>d. Place externally stored equipment inside or cover with available material.</li> <li>e. Attach M9 detector paper to personnel and vehicles to provide warning of contamination.</li> </ul>		
<ul> <li>3. Cross the area.</li> <li>a. Avoid low ground, overhanging branches, and brush to the extent allowed by the tactical situation.</li> <li>b. Conduct dismounted movement, if necessary, as rapidly as possible.</li> <li>c. Cross area as quickly and carefully as possible.</li> </ul>		
4. Exit the contaminated area. a. Check for casualties. b. Report casualties (if applicable). c. Conduct necessary decontamination. d. Continue the mission.		

TASK PERFORMANCE / EVALUATION SUMMARY BLOCK							
ITERATION 1M 2M 3M 4M 5M TOTAL							TOTAL
TOTAL TASK STEPS EVALUATED							
TOTAL TASK STEPS "GO"							
TRAINING STATUS "GO"/"NO-GO"							

<sup>&</sup>quot;\*" indicates a leader task step.

Task Number	Task Title	References
031-503-1013(SL1)	DECONTAMINATE YOURSELF AND INDIVIDUAL EQUIPMENT USING	STP 21-1-SMCT
	CHEMICAL DECONTAMINATING KITS	
031-503-1015(SL1)	PROTECT YOURSELF FROM NBC	STP 21-1-SMCT
	INJURY/CONTAMINATION WITH THE	
	APPROPRIATE MISSION-ORIENTED	
031-503-1019(SL1)	PROTECTIVE POSTURE (MOPP) GEAR REACT TO CHEMICAL OR BIOLOGICAL	STP 21-1-SMCT
031-303-1019(311)	HAZARD OR ATTACK	31F 21-1-3WG1
031-503-1023(SL2)	PROTECT YOURSELF FROM NBC	STP 21-24-SMCT
00:000:000(0==)	INJURY/CONTAMINATION WHEN	
	CHANGING MISSION-ORIENTED	
	PROTECTIVE POSTURE (MOPP) GEAR	
031-503-1035(SL1)	PROTECT YOURSELF FROM	STP 21-1-SMCT
	CHEMICAL/BIOLOGICAL CONTAMINATION	
	USING YOUR ASSIGNED PROTECTIVE	
031-503-1036(SL1)	MASK MAINTAIN YOUR ASSIGNED PROTECTIVE	STP 21-1-SMCT
031-303-1030(SE1)	MASK	31F 21-1-3WG1
031-503-1037(SL1)	DETECT CHEMICAL AGENTS USING M8	STP 21-1-SMCT
	OR M9 DETECTOR PAPER	
031-503-2001(SL2)	IDENTIFY CHEMICAL AGENTS USING	STP 21-24-SMCT
	M256-SERIES CHEMICAL AGENT	
224 - 222 2222(21.2)	DETECTOR KIT	0.77
031-503-3002(SL2)	CONDUCT UNMASKING PROCEDURES	STP 21-24-SMCT
031-503-3004	SUPERVISE THE CROSSING OF A CONTAMINATED AREA	STP 21-24-SMCT
031-503-3004(SL2)	SUPERVISE THE CROSSING OF A	STP 21-24-SMCT
001 000 000+(OLZ)	CONTAMINATED AREA	011 21 24 OMO1
031-503-3008(SL2)	IMPLEMENT MISSION-ORIENTED	STP 21-24-SMCT
,	PROTECTIVE POSTURE	
031-503-3010(SL2)	SUPERVISE EMPLOYMENT OF NUCLEAR,	STP 21-24-SMCT
	BIOLOGICAL, OR CHEMICAL MARKERS	
031-506-1053(SL2)	REPORT NBC INFORMATION USING NBC 4	STP 21-24-SMCT
04 2202 04 0024	REPORT	CTD 04 II MOC
04-3303.01-0034	Navigate Using a Map and Compass	STP 21-II-MQS STP 21-I-MQS
071-326-0503(SL1)	Move Over, Through, or Around Obstacles	STP 21-1-MQS
07 1 020 0000(OL1)	(Except Minefields)	OTT ZT TOMOT
071-329-1006(SL1)	Navigate from One Point on the Ground to	STP 21-1-SMCT
, ,	Another Point While Dismounted	
071-329-1030(SL1)	Navigate from One Point on the Ground to	STP 21-1-SMCT
	Another Point While Mounted	

Task Number	Task Title	References
081-831-1000(SL1)	EVALUATE A CASUALTY	STP 21-1-SMCT
081-831-1044(SL1)	PERFORM FIRST AID FOR NERVE AGENT INJURY	STP 21-1-SMCT
081-831-1054(SL2)	EVACUATE CASUALTIES	STP 21-24-SMCT
805C-PAD-2060(SL2	Report Casualties	STP 21-24-SMCT
850-001-2000(SL2)	Employ Accident Prevention Measures and Risk Mgt Process	STP 21-24-SMCT
850-001-3001(SL3)	Control Mission Safety Hazard	STP 21-24-SMCT
850-001-4001(SL4)	Integrate Risk Mgt Into Platoon	STP 21-24-SMCT

#### SUPPORTING COLLECTIVE TASKS: NONE

#### **OPFOR TASKS AND STANDARDS**

**TASK:** Disrupt Enemy Movement and Operations Using Persistent and Non-Persistent Chemical Weapons (34-OPFOR-1001)

**CONDITION:** Conventional artillery weapons or aircraft are available to deliver chemical weapons. Routes and key bases in the rear area have been selected.

**STANDARD:** Chemical agents were delivered into targeted areas. The movement of enemy supplies and equipment to forward areas was delayed by disrupting command and control systems. Enemy movement was successfully channeled into predesignated ambush areas. Enemy supplies and equipment were contaminated. A high rate of casualties were inflicted on enemy forces.

TASK: Conduct Aerial Reconnaissance (34-OPFOR-1007)

**CONDITION:** OPFOR HQ requires intelligence on the location and identification of enemy elements. Aircraft is dispatched to take photographs and conduct a visual inspection of enemy area.

**STANDARD:** Located and photographed enemy positions in assigned sectors, to include: support and storage bases and command and control facilities. Visual checks were conducted when possible. The enemy was not engaged. Priority Intelligence Requests and other Information Requirements were reported to OPFOR HQ.

**TASK:** Conduct Hasty Ambush (34-OPFOR-1003)

**CONDITION:** OPFOR element is moving in a concealed area when an enemy element is reported moving along an adjacent route.

**STANDARD:** The ambush site was prepared before the arrival of enemy element. The enemy force was surprised and casualties were inflicted within the designated kill zone. Delayed enemy march element from reaching its specified destination. Withdrew, on order, within two minutes of ambush initiation. Reported results of mission to headquarters.

TASK: Conduct Deliberate Ambush (34-OPFOR-1004)

**CONDITION:** OPFOR element is operating along an enemy major supply route. Intelligence has reported an enemy convoy approaching the element. Headquarters has ordered complete destruction of the march element. The march element is approximately fifteen minutes from the ambush point. OPFOR element possesses automatic weapons, anti-armor weapons, and command detonated mines.

**STANDARD:** Prepared ambush site before arrival of enemy convoy. Surprised enemy forces. Forced enemy march element to halt in kill zone. Killed, wounded, or captured enemy personnel and destroyed all vehicles and equipment. Consolidated and withdrew from the area on order. Results of the mission were reported to headquarters.

TASK: Conduct Air Attacks (34-OPFOR-1006)

**CONDITION:** OPFOR elements in the rear area have forwarded the coordinates of enemy facilities/elements. OPFOR aircraft have been dispatched to attack enemy installations or convoys.

**STANDARD:** Support sites, command and control facilities, and/or convoys were located. Attack runs on designated targets were conducted. Enemy equipment, supplies, and vehicles were destroyed and enemy personnel were killed.

TASK: Conduct Sniper Operations (34-OPFOR-1005)

**CONDITION:** OPFOR element has received a sniper mission from headquarters. Snipers are assigned missions in the enemy rear area along major supply routes and near support sites.

**STANDARD:** Infiltrated enemy area of operations and set up a well concealed location. Vehicle drivers or personnel on foot were engaged with short bursts of semiautomatic fire. Selected targets were killed or wounded. Prevented position from being discovered and evacuated the area without being detected. Results of the operation were reported to OPFOR headquarters.

**ELEMENTS: COMPANY** 

ANAL & CTRL ELEM HQ SVC SPT PLT HQ CE/IEW MAINT PLT HQ COMPANY HEADQUARTERS

**TASK:** Camouflage Vehicles and Equipment (05-2-C301.34-0001)

(FM 20-3)

ITERATION: 1 2 3 4 5 M (Circle)

COMMANDER/LEADER ASSESSMENT: T P U (Circle)

**CONDITIONS:** The enemy has air and ground surveillance capability, to include infrared sensors. Camouflage resources are available. Some iterations of this task should be performed in MOPP4.

**TASK STANDARDS:** Vehicles, equipment, and individual fighting positions were camouflaged so they could not be detected. The element's location or identity could not be determined through aerial photographs or ground surveillance radar.

TASK STEPS AND PERFORMANCE MEASURES	GO	NO-GO
<ul> <li>* 1. Select concealed vehicle positions and traffic routes.</li> <li>a. Ensure vehicle operators: use concealed routes whenever possible; follow and parallel hedges, woods, fences, cultivated fields, and other natural terrain features.</li> <li>b. Ensure vehicle's track signature continues past the park location to another logical spot.</li> </ul>		
<ul> <li>2. Maneuver vehicles along concealed routes.</li> <li>a. Use existing tracks.</li> <li>b. Avoid movement near terrain features (such as hilltops and road intersections) that may be used as reference point by enemy ground and aerial fires.</li> <li>c. Obliterate vehicle tracks where they turn to conceal vehicle positions.</li> </ul>		
<ul> <li>3. Conceal vehicles and equipment.</li> <li>a. Position vehicles under natural cover or in shadows.</li> <li>b. Position vehicles so the shape blends with surroundings.</li> <li>c. Use natural materials to break up and combine with a shape or shadow.</li> <li>d. Blend natural materials with the surrounding area.</li> <li>e. Replace cut vegetation when it withers or changes color.</li> <li>f. Use nets to create shadows.</li> <li>g. Use camouflage screening systems to enhance natural materials.</li> <li>h. Keep heat source (generators, engines, and mess area) under screening systems, even when using natural concealment.</li> <li>i. Cover shiny object such as windshields, headlights, cab windows, and wet vehicle bodies.</li> <li>j. Dig in (if in desert or open terrain) when the situation permits.</li> <li>k. Conceal vehicle track signatures in snow covered terrain.</li> <li>l. Disguise vehicle track equipment to change appearance or to resemble something of lesser or greater threat to the enemy.</li> </ul>		
<ul> <li>4. Enforce camouflage discipline.</li> <li>a. Ensure the unit's activities do not change the area's appearance or reveals the presence of military equipment.</li> </ul>		

TASK STEPS AND PERFORMANCE MEASURES	GO	NO-GO
<ul> <li>b. Enforce measures to maintain blackout conditions at night.</li> <li>c. Ensure measures are taken to eliminate/reduce noise by muffling or masking with terrain, defilading positions, or shields.</li> </ul>		
<ul> <li>d. Ensure the prompt and complete police of debris or spoil from the area.</li> <li>* 5. Know when opposing force surveillance is overhead.</li> </ul>		
<ul><li>a. Receive information from higher headquarters.</li><li>b. Disseminate information to subordinates.</li><li>c. Incorporate information into the tactical plan.</li></ul>		

TASK PERFORMANCE / EVALUATION SUMMARY BLOCK							
ITERATION 1 2 3 4 5 M TOTAL						TOTAL	
TOTAL TASK STEPS EVALUATED							
TOTAL TASK STEPS "GO"							
TRAINING STATUS "GO"/"NO-GO"							

<sup>&</sup>quot;\*" indicates a leader task step.

Task Number	Task Title	References
052-191-1361(SL1)	CAMOUFLAGE YOURSELF AND YOUR	STP 21-1-SMCT
	INDIVIDUAL EQUIPMENT	
052-191-1362(SL1)	CAMOUFLAGE EQUIPMENT	STP 21-1-SMCT
071-331-0815(SL1)	Practice Noise, Light, and Litter Discipline	STP 21-1-SMCT
301-371-1050(SL1)	IMPLEMENT OPERATIONS SECURITY	STP 21-1-SMCT
	(OPSEC) MEASURES	
850-001-2000(SL2)	Employ Accident Prevention Measures and	STP 21-24-SMCT
	Risk Mgt Process	
850-001-3001(SL3)	Control Mission Safety Hazard	STP 21-24-SMCT
850-001-4001(SL4)	Integrate Risk Mgt Into Platoon	STP 21-24-SMCT

### SUPPORTING COLLECTIVE TASKS: NONE

#### **OPFOR TASKS AND STANDARDS**

TASK: Conduct Aerial Reconnaissance (34-OPFOR-1007)

**CONDITION:** OPFOR HQ requires intelligence on the location and identification of enemy elements. Aircraft is dispatched to take photographs and conduct a visual inspection of enemy area.

**STANDARD:** Located and photographed enemy positions in assigned sectors, to include: support and storage bases and command and control facilities. Visual checks were conducted when possible. The enemy was not engaged. Priority Intelligence Requests and other Information Requirements were reported to OPFOR HQ.

TASK: Gather Intelligence (34-OPFOR-1008)

**CONDITION:** OPFOR elements, operating in the rear area, are planning attacks on enemy bases. Information is needed before plans are finalized.

**STANDARD:** All Priority Intelligence Requests and other intelligence requirements were identified. Passed through any outpost, defensive wire, or warning device undetected. Moved to an observation point that offered cover and concealment and was close enough to gather required information. Gathered data which answered intelligence requirements. Withdrew from area undetected. All information of value was reported to OPFOR headquarters.

**TASK:** Conduct Electronic Warfare (34-OPFOR-1012)

**CONDITION:** OPFOR employs collection and direction finding assets (ground and air), to monitor and locate enemy forces.

**STANDARD:** The positions of enemy command, intelligence, and logistics units were located. The locations of the positions were forwarded to OPFOR headquarters. Jamming signals were used against enemy radio receivers. Enemy radio nets were monitored and all information of intelligence value was reported to OPFOR HQ.

TASK: Disrupt Enemy Movement and Operations Using Tactical Nuclear Weapons (34-OPFOR-1002)

**CONDITION:** Orders have been received to use tactical nuclear weapons in the enemy's rear. Key locations have been identified.

**STANDARD:** Tactical nuclear missiles were delivered on target. Movement of equipment and supplies was disrupted or delayed to forward areas. Enemy equipment and supplies were destroyed. A high rate of nuclear casualties was inflicted among enemy troops.

**TASK:** Counter Passage of Lines (34-OPFOR-1016)

**CONDITION:** Friendly units are in defense positions but are expected to attempt a passage of lines. Friendly forces have close air support and NBC capabilities. The OPFOR element receives orders to disrupt the friendly passage of lines.

**STANDARD:** The friendly force passage of lines was delayed by the OPFOR element for a minimum of two hours.

**TASK:** Conduct Hasty Ambush (34-OPFOR-1003)

**CONDITION:** OPFOR element is moving in a concealed area when an enemy element is reported moving along an adjacent route.

**STANDARD:** The ambush site was prepared before the arrival of enemy element. The enemy force was surprised and casualties were inflicted within the designated kill zone. Delayed enemy march element from reaching its specified destination. Withdrew, on order, within two minutes of ambush initiation. Reported results of mission to headquarters.

**TASK:** Disrupt Enemy Movement and Operations Using Persistent and Non-Persistent Chemical Weapons (34-OPFOR-1001)

**CONDITION:** Conventional artillery weapons or aircraft are available to deliver chemical weapons. Routes and key bases in the rear area have been selected.

**STANDARD:** Chemical agents were delivered into targeted areas. The movement of enemy supplies and equipment to forward areas was delayed by disrupting command and control systems. Enemy movement was successfully channeled into predesignated ambush areas. Enemy supplies and equipment were contaminated. A high rate of casualties were inflicted on enemy forces.

**TASK:** Maintain Contact (34-OPFOR-1011)

**CONDITION:** OPFOR element is tactically engaged with enemy base defense forces. Enemy forces are withdrawing under pressure.

**STANDARD:** The enemy forces were engaged decisively. As the enemy withdrew, the unit or force advanced maintaining contact.

**TASK:** Conduct Air Attacks (34-OPFOR-1006)

**CONDITION:** OPFOR elements in the rear area have forwarded the coordinates of enemy facilities/elements. OPFOR aircraft have been dispatched to attack enemy installations or convoys.

**STANDARD:** Support sites, command and control facilities, and/or convoys were located. Attack runs on designated targets were conducted. Enemy equipment, supplies, and vehicles were destroyed and enemy personnel were killed.

TASK: Conduct Sniper Operations (34-OPFOR-1005)

**CONDITION:** OPFOR element has received a sniper mission from headquarters. Snipers are assigned missions in the enemy rear area along major supply routes and near support sites.

**STANDARD:** Infiltrated enemy area of operations and set up a well concealed location. Vehicle drivers or personnel on foot were engaged with short bursts of semiautomatic fire. Selected targets were killed or wounded. Prevented position from being discovered and evacuated the area without being detected. Results of the operation were reported to OPFOR headquarters.

TASK: Attack (34-OPFOR-1010)

**CONDITION:** Enemy rear area support base has been located. PIR's and other intelligence requirements have been obtained by OPFOR patrols. Element has automatic and anti-armor weapons, and light mortars. Element is approximately the size of two platoons.

**STANDARD:** An attack plan was developed. An attack was initiated using a scheme of maneuver that exploited enemy flanks, gaps, and weaknesses. Covered and concealed routes were used to approach enemy areas. Employed indirect fire to support attack. Penetrated enemy defenses. Destroyed equipment and supplies, inflicted casualties, isolated the support base, and blocked reinforcements. The enemy unit was forced to displace.

TASK: Conduct Raid (34-OPFOR-1009)

**CONDITION:** OPFOR element has occupied an objective rally point and has orders to conduct a raid on a rear area base.

**STANDARD:** Enemy forces were surprised. Assaulted enemy support base and accomplished assigned tasks. Specified equipment and supplies were destroyed. Decisive engagement was avoided. All personnel were withdrawn from the area within the prescribed time. The collected intelligence data satisfied the Priority Intelligence Requirements.

**ELEMENTS: SVC SPT PLT HQ** 

CE/IEW MAINT PLT HQ ANAL & CTRL ELEM HQ

**COMPANY** 

**COMPANY HEADQUARTERS** 

TASK: Disable Critical Equipment/Material (05-3-0210.34-0001)

(GTA 5-2-XX-10)

ITERATION: 1 2 3 4 5 M (Circle)

COMMANDER/LEADER ASSESSMENT: T P U (Circle)

**CONDITIONS:** An enemy assault threatens the platoon position. The platoon leader is ordered to evacuate the position and disable those items the platoon cannot haul or move. Some iterations of this task should be performed in MOPP4.

**TASK STANDARDS:** The platoon disabled all critical items that could not be hauled or moved and evacuated the position.

TASK STEPS AND PERFORMANCE MEASURES	GO	NO-GO
<ul> <li>* 1. Prioritize equipment to disable.</li> <li>a. Use information in the unit standing operating procedures for guidance on disabling equipment.</li> <li>b. Identify critical equipment as communication (radios and keying material), transportation assets (tracked/wheeled vehicles) and intelligence and electronic warfare equipment.</li> <li>c. Prioritize disabling of the equipment based on its value to the enemy.</li> </ul>		
<ul> <li>* 2. Determine the best method for disabling tracked and wheeled vehicles and direct unit members to: <ul> <li>a. Smash vital elements, such as the gearbox, starter battery, engine block, transmission, instrument panel, and any communications equipment.</li> <li>b. Drain the hydraulic system and cut hoses.</li> <li>c. Use a bayonet or other cutting tool to slash all tires.</li> <li>d. Drain the oil, and run the engine until it seizes.</li> <li>e. Use explosives to disable transportation assets (such as tracked/wheeled vehicles and trailers).</li> </ul> </li> </ul>		
3. Determine the best available method for disabling communication and intelligence and electronic warfare equipment.		
<ul> <li>4. Disable critical equipment during the evacuation IAW the platoon leader's plan.</li> <li>a. Smash vital elements using an ax, pick, sledgehammer, or any heavy implement. Smash all dials, knobs, and gauges, and demolish all antennas.</li> <li>b. Use explosives (if available) to disable communication equipment.</li> </ul>		
<ul> <li>* 5. Submit status reports to the company IAW the unit standing operating procedures.</li> </ul>		

TASK PERFORMANCE / EVALUATION SUMMARY BLOCK							
ITERATION 1 2 3 4 5 M TOTAL						TOTAL	
TOTAL TASK STEPS EVALUATED							
TOTAL TASK STEPS "GO"							
TRAINING STATUS "GO"/"NO-GO"							

<sup>&</sup>quot;\*" indicates a leader task step.

Task Number	Task Title	References
301-371-1050(SL1)	IMPLEMENT OPERATIONS SECURITY	STP 21-1-SMCT
	(OPSEC) MEASURES	
301-371-1052(SL1)	PROTECT CLASSIFIED INFORMATION	STP 21-1-SMCT
	AND MATERIAL	
805C-PAD-3591(SL3	Protect Classified Information and Materials	STP 21-24-SMCT
850-001-2000(SL2)	Employ Accident Prevention Measures and	STP 21-24-SMCT
	Risk Mgt Process	
850-001-3001(SL3)	Control Mission Safety Hazard	STP 21-24-SMCT
850-001-4001(SL4)	Integrate Risk Mgt Into Platoon	STP 21-24-SMCT

#### SUPPORTING COLLECTIVE TASKS: NONE

## **OPFOR TASKS AND STANDARDS**

**TASK:** Maintain Contact (34-OPFOR-1011)

**CONDITION:** OPFOR element is tactically engaged with enemy base defense forces. Enemy forces are withdrawing under pressure.

**STANDARD:** The enemy forces were engaged decisively. As the enemy withdrew, the unit or force advanced maintaining contact.

**TASK:** Disrupt Enemy Movement and Operations Using Persistent and Non-Persistent Chemical Weapons (34-OPFOR-1001)

**CONDITION:** Conventional artillery weapons or aircraft are available to deliver chemical weapons. Routes and key bases in the rear area have been selected.

**STANDARD:** Chemical agents were delivered into targeted areas. The movement of enemy supplies and equipment to forward areas was delayed by disrupting command and control systems. Enemy movement was successfully channeled into predesignated ambush areas. Enemy supplies and equipment were contaminated. A high rate of casualties were inflicted on enemy forces.

TASK: Conduct Raid (34-OPFOR-1009)

**CONDITION:** OPFOR element has occupied an objective rally point and has orders to conduct a raid on a rear area base.

**STANDARD:** Enemy forces were surprised. Assaulted enemy support base and accomplished assigned tasks. Specified equipment and supplies were destroyed. Decisive engagement was avoided. All personnel were withdrawn from the area within the prescribed time. The collected intelligence data satisfied the Priority Intelligence Requirements.

**ELEMENTS: ANAL & CTRL ELEM HQ** 

SVC SPT PLT HQ CE/IEW MAINT PLT HQ

**COMPANY** 

**COMPANY HEADQUARTERS** 

**TASK:** Construct Wire Entanglements (05-3-0301.34-0001)

(<u>5660-00-921-5561</u>) (FM 5-100) (FM 5-102)

(FM 5-34)

ITERATION: 1 2 3 4 5 M (Circle)

COMMANDER/LEADER ASSESSMENT: T P U (Circle)

**CONDITIONS:** The commander orders the construction of wire entanglements to enhance the terrain in support of the defensive scheme. The squad has wire obstacle materials available. Some iterations of

this task should be performed in MOPP4.

**TASK STANDARDS:** The obstacles blocked, channelized, or delayed the enemy and forced it to change its scheme of maneuver, In Accordance With (IAW) the maneuver commander's intent. The time required to perform this task is increased when conducting it in mission oriented protective posture-4 (MOPP-4).

TASK STEPS AND PERFORMANCE MEASURES	GO	NO-GO
<ul> <li>* 1. Prepare to construct a wire entanglement. Reconnoiter the site to consider needed security, potential action on contact, and the accessibility of materials. Organize the work party.</li> </ul>		
* 2. Site the obstacle between existing or reinforcing obstacles to prevent bypass. The obstacle is covered by direct or indirect fire, out of grenade range (40 to 100 meters) from friendly positions, irregular in shape, and denies cover to breaching enemy forces.		
<ul> <li>3. Construct triple standard concertina. <ul> <li>a. Work from the enemy to friendly side.</li> <li>b. Space pickets at 3.8 meter (five pace) intervals (stagger rear row).</li> </ul> </li> <li>NOTE: one meter = 1.3 paces. <ul> <li>c. Secure the bottom concertina rolls with horizontal wire.</li> <li>d. Anchor the end pickets 1.5 meters (two paces) from end.</li> <li>e. Secure the top concertina roll with wire at 3.8 meter (five pace) intervals.</li> <li>f. Complete within the time standard of: one squad-hour per 100 meters in daylight; two squad-hours per 100 meters during darkness.</li> </ul> </li> </ul>		
<ul> <li>4. Construct a knife rest.</li> <li>a. Prepare a knife rest three to five meters in length.</li> <li>b. Secure the knife rest to the ground (three to five meters between cross members, a minimum of one meter in height, and tightly lashed together).</li> <li>c. Complete within the time standard of: one squad-hour per knife rest for daytime; two squad-hours per knife rest during darkness.</li> </ul>		
<ul> <li>5. Construct a double-apron.</li> <li>a. Lay the fence center line.</li> <li>b. Space long pickets at 3.0 meter (four pace) intervals.</li> <li>c. Space anchor pickets at 1.5 meters (two paces) each way from the center line and midway between long pickets.</li> </ul>		

TASK STEPS AND PERFORMANCE MEASURES	GO	NO-GO
<ul> <li>d. Install all wires (12) working from the enemy side to friendly side.</li> <li>e. Tie wire (as a minimum at the beginning and end of each roll).</li> <li>f. Complete within the time standard of: three squad hours per 100 meters for daytime; 4.5 squad hours per 100 meters during darkness.</li> </ul>		
<ul> <li>6. Construct a concertina roadblock.</li> <li>a. Space pickets at 3.8 meter (five pace) intervals.</li> <li>b. Place concertina wire on pickets.</li> <li>c. Anchor horizontal wires to anchor stakes 1.5 meters (two paces) from each end of the concertina wire.</li> <li>d. Ensure the obstacle is no less than 10 meters deep.</li> <li>e. Complete within the time standard of: for every entanglement 15 meters wide and 10 meters deep, allow one squad-hour during daytime and two squad-hours during darkness.</li> </ul>		
* 7. Submit intermediate status and completion reports to higher headquarters.		

TASK PERFORMANCE / EVALUATION SUMMARY BLOCK							
ITERATION 1 2 3 4 5 M TOTAL							TOTAL
TOTAL TASK STEPS EVALUATED							
TOTAL TASK STEPS "GO"							
TRAINING STATUS "GO"/"NO-GO"							

<sup>&</sup>quot;\*" indicates a leader task step.

Task Number	Task Title	References
01-1940.00-1001	Supervise Construction of Obstacles	STP 21-II-MQS
		STP 21-I-MQS
052-195-3066(SL3)	DIRECT CONSTRUCTION OF	STP 21-24-SMCT
	NONEXPLOSIVE OBSTACLES	
159-200-2020(SL4)	Integrate threat capabilities into mission	STP 21-24-SMCT
	planning.	
850-001-2000(SL2)	Employ Accident Prevention Measures and	STP 21-24-SMCT
	Risk Mgt Process	
850-001-3001(SL3)	Control Mission Safety Hazard	STP 21-24-SMCT
850-001-4001(SL4)	Integrate Risk Mgt Into Platoon	STP 21-24-SMCT

# SUPPORTING COLLECTIVE TASKS: NONE

### **OPFOR TASKS AND STANDARDS**

TASK: Gather Intelligence (34-OPFOR-1008)

**CONDITION:** OPFOR elements, operating in the rear area, are planning attacks on enemy bases. Information is needed before plans are finalized.

**STANDARD:** All Priority Intelligence Requests and other intelligence requirements were identified. Passed through any outpost, defensive wire, or warning device undetected. Moved to an observation point that offered cover and concealment and was close enough to gather required information. Gathered data which answered intelligence requirements. Withdrew from area undetected. All information of value was reported to OPFOR headquarters.

TASK: Disrupt Enemy Movement and Operations Using Tactical Nuclear Weapons (34-OPFOR-1002)

**CONDITION:** Orders have been received to use tactical nuclear weapons in the enemy's rear. Key locations have been identified.

**STANDARD:** Tactical nuclear missiles were delivered on target. Movement of equipment and supplies was disrupted or delayed to forward areas. Enemy equipment and supplies were destroyed. A high rate of nuclear casualties was inflicted among enemy troops.

TASK: Conduct Aerial Reconnaissance (34-OPFOR-1007)

**CONDITION:** OPFOR HQ requires intelligence on the location and identification of enemy elements. Aircraft is dispatched to take photographs and conduct a visual inspection of enemy area.

**STANDARD:** Located and photographed enemy positions in assigned sectors, to include: support and storage bases and command and control facilities. Visual checks were conducted when possible. The enemy was not engaged. Priority Intelligence Requests and other Information Requirements were reported to OPFOR HQ.

TASK: Conduct Hasty Ambush (34-OPFOR-1003)

**CONDITION:** OPFOR element is moving in a concealed area when an enemy element is reported moving along an adjacent route.

**STANDARD:** The ambush site was prepared before the arrival of enemy element. The enemy force was surprised and casualties were inflicted within the designated kill zone. Delayed enemy march element from reaching its specified destination. Withdrew, on order, within two minutes of ambush initiation. Reported results of mission to headquarters.

**TASK:** Breach an Obstacle (34-OPFOR-1015)

**CONDITION:** OPFOR lead element encounters an obstacle blocking its avenue of approach as it advances toward friendly forces.

**STANDARD:** OPFOR lead element breached the obstacle before the OPFOR main body reached the site.

**TASK:** Disrupt Enemy Movement and Operations Using Persistent and Non-Persistent Chemical Weapons (34-OPFOR-1001)

**CONDITION:** Conventional artillery weapons or aircraft are available to deliver chemical weapons. Routes and key bases in the rear area have been selected.

**STANDARD:** Chemical agents were delivered into targeted areas. The movement of enemy supplies and equipment to forward areas was delayed by disrupting command and control systems. Enemy movement was successfully channeled into predesignated ambush areas. Enemy supplies and equipment were contaminated. A high rate of casualties were inflicted on enemy forces.

TASK: Conduct Air Attacks (34-OPFOR-1006)

**CONDITION:** OPFOR elements in the rear area have forwarded the coordinates of enemy facilities/elements. OPFOR aircraft have been dispatched to attack enemy installations or convoys.

**STANDARD:** Support sites, command and control facilities, and/or convoys were located. Attack runs on designated targets were conducted. Enemy equipment, supplies, and vehicles were destroyed and enemy personnel were killed.

TASK: Conduct Sniper Operations (34-OPFOR-1005)

**CONDITION:** OPFOR element has received a sniper mission from headquarters. Snipers are assigned missions in the enemy rear area along major supply routes and near support sites.

**STANDARD:** Infiltrated enemy area of operations and set up a well concealed location. Vehicle drivers or personnel on foot were engaged with short bursts of semiautomatic fire. Selected targets were killed or wounded. Prevented position from being discovered and evacuated the area without being detected. Results of the operation were reported to OPFOR headquarters.

TASK: Conduct Raid (34-OPFOR-1009)

**CONDITION:** OPFOR element has occupied an objective rally point and has orders to conduct a raid on a rear area base.

**STANDARD:** Enemy forces were surprised. Assaulted enemy support base and accomplished assigned tasks. Specified equipment and supplies were destroyed. Decisive engagement was avoided. All personnel were withdrawn from the area within the prescribed time. The collected intelligence data satisfied the Priority Intelligence Requirements.

**ELEMENTS: ANAL & CTRL ELEM HQ** 

SVC SPT PLT HQ CE/IEW MAINT PLT HQ

**COMPANY** 

**COMPANY HEADQUARTERS** 

**TASK:** Construct a Protective Obstacle (05-3-C230.34-0001)

(<u>FM 5-102</u>) (FM 17-15) (FM 5-100)

(FM 5-34)

**ITERATION:** 1 2 3 4 5 M (Circle)

COMMANDER/LEADER ASSESSMENT: T P U (Circle)

**CONDITIONS:** The platoon is conducting defensive or assembly area operations in a tactical environment and is stationary. There is a need to construct a protective obstacle across or along a probable threat avenue of approach. The company commander has authorized the construction of the obstacle. Sufficient time, manpower, and materials are available. Threat contact is not expected until after the "Defend No Later Than" time specified in the operations order or operations plan. Some iterations of this task should be performed in MOPP4.

**TASK STANDARDS:** The obstacle delayed, stopped, or channeled the enemy advance on the chosen avenue of approach. The time required to prepare is increased when conducting this task in mission oriented protective posture-4 (MOPP-4).

TASK STEPS AND PERFORMANCE MEASURES	GO	NO-GO
<ul> <li>* 1. Determine the location for the proposed obstacle.</li> <li>a. Conduct a reconnaissance to determine the most effective location for the obstacle.</li> <li>b. Base the decision on setting the obstacle on likely threat avenues of approach.</li> <li>c. Ensure the proposed location can be continuously overwatched by elements of the platoon.</li> <li>d. Ensure the proposed obstacle site ties into existing obstacles.</li> <li>e. Identify the type of obstacle to accomplish the commander's intent from the categories of: demolition, constructed, land mines, contamination, or expedient.</li> </ul>		
<ul> <li>* 2. Coordinate construction of the obstacle.</li> <li>a. Ensure obstacle complements other defensive measures.</li> <li>b. Ensure obstacle will not hamper the platoon's or company's scheme of maneuver.</li> <li>c. Report initiation of obstacle construction.</li> <li>d. Report completion of the obstacle.</li> </ul>		
3. Emplace the obstacle.  a. Emplace the obstacle to the specifications and location directed by the platoon leader.  b. Continue work until the obstacle achieves the desired intent against the type of threat expected along the avenue.		
<ul> <li>4. Continuously overwatch the obstacle.</li> <li>a. Detect and deny OPFOR attempts to recon the obstacle.</li> <li>b. Detect OPFOR attempts to breach the obstacle.</li> <li>c. Deny OPFOR breach of obstacle by the use of effective fire.</li> </ul>		

TASK PERFORMANCE / EVALUATION SUMMARY BLOCK							
ITERATION 1 2 3 4 5 M TOTAL							TOTAL
TOTAL TASK STEPS EVALUATED							
TOTAL TASK STEPS "GO"							
TRAINING STATUS "GO"/"NO-GO"							

<sup>&</sup>quot;\*" indicates a leader task step.

Task Number	Task Title	References
01-1940.00-1001	Supervise Construction of Obstacles	STP 21-II-MQS
		STP 21-I-MQS
052-195-3066(SL3)	DIRECT CONSTRUCTION OF	STP 21-24-SMCT
074 000 0007(014)	NONEXPLOSIVE OBSTACLES	077 04 4 01407
071-008-0007(SL1)	Engage Targets with an M16A1 or M16A2 Rifle Using an AN/PAS-13 Series Thermal Sight	STP 21-1-SMCT
071-010-0006(SL1)	Engage Targets with an M249 Machine Gun	STP 21-1-SMCT
071-315-2308(SL1)	Engage Targets with an M16A1 or M16A2 Rifle Using a Night Vision Sight AN/PVS-4	STP 21-1-SMCT
071-325-4425(SL1)	Employ an M18A1 Claymore Mine	STP 21-1-SMCT
071-326-5703(SL1)	Construct Individual Fighting Positions	STP 21-1-SMCT
071-326-5704(SL2)	Supervise Construction of a Fighting Position	STP 21-24-SMCT
071-326-5705(SL2)	Establish an Observation Post	STP 21-24-SMCT
071-331-0804(SL1)	Perform Surveillance Without the Aid of	STP 21-1-SMCT
,	Electronic Devices	
071-331-0852	CLEAR A FIELD OF FIRE	STP 21-1-SMCT
071-410-0019(SL3)	Control Organic Fires	STP 21-24-SMCT
071-430-0002(SL2)	Conduct a Defense by a Squad	STP 21-24-SMCT
071-430-0006(SL4)	Conduct a Defense by a Platoon	STP 21-24-SMCT
071-710-0006(SL1)	Plan Use of Night Vision Devices	STP 21-1-SMCT
159-200-2020(SL4)	Integrate threat capabilities into mission planning.	STP 21-24-SMCT
850-001-2000(SL2)	Employ Accident Prevention Measures and Risk Mgt Process	STP 21-24-SMCT
850-001-3001(SL3)	Control Mission Safety Hazard	STP 21-24-SMCT
850-001-4001(SL4)	Integrate Risk Mgt Into Platoon	STP 21-24-SMCT
` /	5	

## SUPPORTING COLLECTIVE TASKS: NONE

## **OPFOR TASKS AND STANDARDS**

TASK: Gather Intelligence (34-OPFOR-1008)

**CONDITION:** OPFOR elements, operating in the rear area, are planning attacks on enemy bases. Information is needed before plans are finalized.

**STANDARD:** All Priority Intelligence Requests and other intelligence requirements were identified. Passed through any outpost, defensive wire, or warning device undetected. Moved to an observation point that offered cover and concealment and was close enough to gather required information. Gathered data which answered intelligence requirements. Withdrew from area undetected. All information of value was reported to OPFOR headquarters.

TASK: Disrupt Enemy Movement and Operations Using Tactical Nuclear Weapons (34-OPFOR-1002)

**CONDITION:** Orders have been received to use tactical nuclear weapons in the enemy's rear. Key locations have been identified.

**STANDARD:** Tactical nuclear missiles were delivered on target. Movement of equipment and supplies was disrupted or delayed to forward areas. Enemy equipment and supplies were destroyed. A high rate of nuclear casualties was inflicted among enemy troops.

TASK: Conduct Aerial Reconnaissance (34-OPFOR-1007)

**CONDITION:** OPFOR HQ requires intelligence on the location and identification of enemy elements. Aircraft is dispatched to take photographs and conduct a visual inspection of enemy area.

**STANDARD:** Located and photographed enemy positions in assigned sectors, to include: support and storage bases and command and control facilities. Visual checks were conducted when possible. The enemy was not engaged. Priority Intelligence Requests and other Information Requirements were reported to OPFOR HQ.

**TASK:** Conduct Hasty Ambush (34-OPFOR-1003)

**CONDITION:** OPFOR element is moving in a concealed area when an enemy element is reported moving along an adjacent route.

**STANDARD:** The ambush site was prepared before the arrival of enemy element. The enemy force was surprised and casualties were inflicted within the designated kill zone. Delayed enemy march element from reaching its specified destination. Withdrew, on order, within two minutes of ambush initiation. Reported results of mission to headquarters.

**TASK:** Breach an Obstacle (34-OPFOR-1015)

**CONDITION:** OPFOR lead element encounters an obstacle blocking its avenue of approach as it advances toward friendly forces.

**STANDARD:** OPFOR lead element breached the obstacle before the OPFOR main body reached the site.

**TASK:** Disrupt Enemy Movement and Operations Using Persistent and Non-Persistent Chemical Weapons (34-OPFOR-1001)

**CONDITION:** Conventional artillery weapons or aircraft are available to deliver chemical weapons. Routes and key bases in the rear area have been selected.

**STANDARD:** Chemical agents were delivered into targeted areas. The movement of enemy supplies and equipment to forward areas was delayed by disrupting command and control systems. Enemy movement was successfully channeled into predesignated ambush areas. Enemy supplies and equipment were contaminated. A high rate of casualties were inflicted on enemy forces.

TASK: Conduct Sniper Operations (34-OPFOR-1005)

**CONDITION:** OPFOR element has received a sniper mission from headquarters. Snipers are assigned missions in the enemy rear area along major supply routes and near support sites.

**STANDARD:** Infiltrated enemy area of operations and set up a well concealed location. Vehicle drivers or personnel on foot were engaged with short bursts of semiautomatic fire. Selected targets were killed or wounded. Prevented position from being discovered and evacuated the area without being detected. Results of the operation were reported to OPFOR headquarters.

TASK: Conduct Air Attacks (34-OPFOR-1006)

**CONDITION:** OPFOR elements in the rear area have forwarded the coordinates of enemy facilities/elements. OPFOR aircraft have been dispatched to attack enemy installations or convoys.

**STANDARD:** Support sites, command and control facilities, and/or convoys were located. Attack runs on designated targets were conducted. Enemy equipment, supplies, and vehicles were destroyed and enemy personnel were killed.

TASK: Conduct Raid (34-OPFOR-1009)

**CONDITION:** OPFOR element has occupied an objective rally point and has orders to conduct a raid on a rear area base.

**STANDARD:** Enemy forces were surprised. Assaulted enemy support base and accomplished assigned tasks. Specified equipment and supplies were destroyed. Decisive engagement was avoided. All personnel were withdrawn from the area within the prescribed time. The collected intelligence data satisfied the Priority Intelligence Requirements.

**ELEMENTS: SVC SPT PLT HQ** 

CE/IEW MAINT PLT HQ

**COMPANY** 

ANAL & CTRL ELEM HQ COMPANY HEADQUARTERS

**TASK:** Prepare Crew Served Weapons Fighting Positions (05-5-0302.34-0001)

(<u>FM 7-7</u>) (<u>FM 23-67</u>) (<u>FM 7-20</u>)

**ITERATION:** 1 2 3 4 5 M (Circle)

COMMANDER/LEADER ASSESSMENT: T P U (Circle)

**CONDITIONS:** The crew must construct a crew-served fighting position using organic equipment. The location of the fighting position is selected. Some iterations of this task should be performed in MOPP4.

**TASK STANDARDS:** The crew constructed a crew-served weapon fighting position which provided coverage of the sector of fire and the final protective fire line. It provided protection from direct and indirect fire. The position did not restrict the operational capability of the weapon system. The time required to perform this task is increased when conducting it in mission oriented protective posture-4 (MOPP-4).

TASK STEPS AND PERFORMANCE MEASURES	GO	NO-GO
<ol> <li>Construct a machine gun position having a primary and secondary sector of fire. Report intermediate status and completion to the squad leader.         <ul> <li>Construct the position so the gun fires to the front or oblique (firing across the unit's front) with the oblique being the primary sector of fire.</li> <li>Dig the position in an inverted "T" shape with a firing platform in each corner.</li> <li>Use the tripod on the side with primary sector of fire and the bipod legs with the secondary sector of fire</li> <li>Use earth removed during construction of the position to provide frontal and flank protection if it does not interfere with sectors of fire. It should be high enough to cover both soldiers when operating the weapon.</li> <li>Shape the hole so both the gunner and assistant gunner can get to the weapon.</li> <li>Reduce the weapon's height by digging the tripod platform down as much as possible yet keep the weapon traversable across the entire sector of fire.</li> <li>When there is a three soldier crew for a machine gun, the ammunition bearer digs a one soldier fighting position to the flank. Connect this position to the gun position by a crawl trench.</li> <li>Dig the hole to armpit depth and slope the floor outward toward each end of the hole.</li> <li>Dig grenade sumps approximately the width and depth of one entrenching tool at both ends of the hole.</li> <li>Build an overhead cover over the middle of the position 18 inches thick when possible.</li> </ul> </li> </ol>	GO	NO-GO
<ul> <li>k. If time permits, improve the position by adding cover, digging trenches to adjacent positions, and maintaining camouflage.</li> <li>l. Complete the position in seven man-hours without overhead cover, or 12 man-hours with overhead cover.</li> </ul>		
<ol><li>Construct a machine gun position without a secondary sector of fire. Report intermediate status and completion to the squad leader.</li></ol>		

TASK STEPS AND PERFORMANCE MEASURES	GO	NO-GO
<ul> <li>a. Dig the position in a "V" shape with the firing position in the apex of the "V".</li> <li>b. Construct the position following procedures in subtasks 1.d to 1.k.</li> <li>Complete it in six man-hours without overhead cover, or 11 man-hours with overhead cover.</li> </ul>		

TASK PERFORMANCE / EVALUATION SUMMARY BLOCK							
ITERATION 1 2 3 4 5 M TOTAL							TOTAL
TOTAL TASK STEPS EVALUATED							
TOTAL TASK STEPS "GO"							
TRAINING STATUS "GO"/"NO-GO"							

<sup>&</sup>quot;\*" indicates a leader task step.

Task Number	Task Title	References
052-191-1361(SL1)	CAMOUFLAGE YOURSELF AND YOUR INDIVIDUAL EQUIPMENT	STP 21-1-SMCT
071-022-0015(SL1)	Prepare a Range Card for a Caliber .50 M2 Machine Gun	STP 21-1-SMCT
071-312-3007(SL1)	Prepare a Range Card for an M60 Machine Gun	STP 21-1-SMCT
071-312-4032(SL1)	Prepare a Range Card for an M249 Machine Gun	STP 21-1-SMCT
071-326-5704(SL2)	Supervise Construction of a Fighting Position	STP 21-24-SMCT
071-331-0852	CLEAR A FIELD OF FIRE	STP 21-1-SMCT
071-430-0002(SL2)	Conduct a Defense by a Squad	STP 21-24-SMCT
071-430-0006(SL4)	Conduct a Defense by a Platoon	STP 21-24-SMCT
159-200-2020(SL4)	Integrate threat capabilities into mission planning.	STP 21-24-SMCT
850-001-2000(SL2)	Employ Accident Prevention Measures and Risk Mgt Process	STP 21-24-SMCT
850-001-3001(SL3)	Control Mission Safety Hazard	STP 21-24-SMCT
850-001-4001(SL4)	Integrate Risk Mgt Into Platoon	STP 21-24-SMCT

### SUPPORTING COLLECTIVE TASKS: NONE

#### **OPFOR TASKS AND STANDARDS**

TASK: Conduct Raid (34-OPFOR-1009)

**CONDITION:** OPFOR element has occupied an objective rally point and has orders to conduct a raid on a rear area base.

**STANDARD:** Enemy forces were surprised. Assaulted enemy support base and accomplished assigned tasks. Specified equipment and supplies were destroyed. Decisive engagement was avoided. All personnel were withdrawn from the area within the prescribed time. The collected intelligence data satisfied the Priority Intelligence Requirements.

TASK: Disrupt Friendly Defensive Operations (34-OPFOR-1014)

**CONDITION:** Friendly forces are establishing local defensive positions and obstacles. OPFOR element receives orders to harass and disrupt these efforts. OPFOR has offensive air support and NBC weapons available.

**STANDARD:** OPFOR element located and penetrated friendly positions and caused a halt or disruption in work being completed on defenses.

TASK: Disrupt Enemy Movement and Operations Using Tactical Nuclear Weapons (34-OPFOR-1002)

**CONDITION:** Orders have been received to use tactical nuclear weapons in the enemy's rear. Key locations have been identified.

**STANDARD:** Tactical nuclear missiles were delivered on target. Movement of equipment and supplies was disrupted or delayed to forward areas. Enemy equipment and supplies were destroyed. A high rate of nuclear casualties was inflicted among enemy troops.

**TASK:** Conduct Aerial Reconnaissance (34-OPFOR-1007)

**CONDITION:** OPFOR HQ requires intelligence on the location and identification of enemy elements. Aircraft is dispatched to take photographs and conduct a visual inspection of enemy area.

**STANDARD:** Located and photographed enemy positions in assigned sectors, to include: support and storage bases and command and control facilities. Visual checks were conducted when possible. The enemy was not engaged. Priority Intelligence Requests and other Information Requirements were reported to OPFOR HQ.

**TASK:** Conduct Hasty Ambush (34-OPFOR-1003)

**CONDITION:** OPFOR element is moving in a concealed area when an enemy element is reported moving along an adjacent route.

**STANDARD:** The ambush site was prepared before the arrival of enemy element. The enemy force was surprised and casualties were inflicted within the designated kill zone. Delayed enemy march element from reaching its specified destination. Withdrew, on order, within two minutes of ambush initiation. Reported results of mission to headquarters.

**TASK:** Disrupt Enemy Movement and Operations Using Persistent and Non-Persistent Chemical Weapons (34-OPFOR-1001)

**CONDITION:** Conventional artillery weapons or aircraft are available to deliver chemical weapons. Routes and key bases in the rear area have been selected.

**STANDARD:** Chemical agents were delivered into targeted areas. The movement of enemy supplies and equipment to forward areas was delayed by disrupting command and control systems. Enemy movement was successfully channeled into predesignated ambush areas. Enemy supplies and equipment were contaminated. A high rate of casualties were inflicted on enemy forces.

**TASK:** Conduct Sniper Operations (34-OPFOR-1005)

**CONDITION:** OPFOR element has received a sniper mission from headquarters. Snipers are assigned missions in the enemy rear area along major supply routes and near support sites.

**STANDARD:** Infiltrated enemy area of operations and set up a well concealed location. Vehicle drivers or personnel on foot were engaged with short bursts of semiautomatic fire. Selected targets were killed or wounded. Prevented position from being discovered and evacuated the area without being detected. Results of the operation were reported to OPFOR headquarters.

TASK: Attack (34-OPFOR-1010)

**CONDITION:** Enemy rear area support base has been located. PIR's and other intelligence requirements have been obtained by OPFOR patrols. Element has automatic and anti-armor weapons, and light mortars. Element is approximately the size of two platoons.

**STANDARD:** An attack plan was developed. An attack was initiated using a scheme of maneuver that exploited enemy flanks, gaps, and weaknesses. Covered and concealed routes were used to approach enemy areas. Employed indirect fire to support attack. Penetrated enemy defenses. Destroyed equipment and supplies, inflicted casualties, isolated the support base, and blocked reinforcements. The enemy unit was forced to displace.

**TASK:** Conduct Air Attacks (34-OPFOR-1006)

**CONDITION:** OPFOR elements in the rear area have forwarded the coordinates of enemy facilities/elements. OPFOR aircraft have been dispatched to attack enemy installations or convoys.

**STANDARD:** Support sites, command and control facilities, and/or convoys were located. Attack runs on designated targets were conducted. Enemy equipment, supplies, and vehicles were destroyed and enemy personnel were killed.

**ELEMENTS: COLL & MSN MGT TEAM** 

TGT NOMIN TEAM DISSEM TEAM

**ELINT/IMAGERY ANAL TM** 

MITT TEAM SIGINT TEAM HUMINT/CI TEAM IMINT TEAM

INTEL PROCESSING TEAM ALL SOURCE PROD TEAM

**COMPANY** 

ALL-SOURCE PROD TEAM
3 INTEL PROCESSING TEAMS
INTEL PROCESSING TEAMS
ANAL & CTRL ELEM HQ
COMMAND SECTION

S2 SECTION

**COMPANY HEADQUARTERS** 

SVC SPT PLT HQ CE/IEW MAINT PLT HQ

S3 SECTION S4 SECTION CE OPS SECTION

**TASK:** Operate/Maintain/Troubleshoot Platform with Applique, Precision Lightweight GPS Receiver (PLGR) and SINCGARS System Improvement Program (SIP) (11-5-0201.34-0001)

(<u>FM 24-19</u>) (FM 11-50) (FM 20-3) (FM 25-100)

(FM 3-4) (FM 3-5)

**ITERATION:** 1 2 3 4 5 M (Circle)

COMMANDER/LEADER ASSESSMENT: T P U (Circle)

**CONDITIONS:** The unit has been deployed. The platform/communication team has been directed to support the maneuver command post with communications. Team has all required hardware and software plus ancillary equipment needed to provide support. Signal operating instructions/signal supplemental instructions and communications security materials are on hand and current. Some iterations of this task should be performed in MOPP4.

**TASK STANDARDS:** Crew/operator successfully initialized and was operating the radios and platform components in a planned network within 30 minutes. Crew/operator demonstrated knowledge of currently accepted troubleshooting procedures. Applique and radio set problems were located and minor repairs were completed within five minutes. For problems that were outside the capability of the crew/operator, crew/operator called unit maintenance within eight to 10 minutes of problem/fault discovery. Performance in mission oriented protective posture-4 increases the time required to complete the task.

TASK STEPS AND PERFORMANCE MEASURES	GO	NO-GO
SAFETY: Follow all appropriate safety guidelines and regulations.  NOTE: Sequence of start-up procedures may vary, depending on platform configuration and software being used.		
initialize the Applique.     a. Perform visual inspection.		

TASK STEPS AND PERFORMANCE MEASURES	GO	NO-GO
<ol> <li>(1) Check for loose hardware, dents, cracks, and scratches on computer and keyboard.</li> <li>(2) Check for cracks and scratches on monitor glass.</li> <li>(3) Check for broken or missing keys on keyboard.</li> <li>(4) Check cables for frayed or broken wires.</li> <li>(5) Check connectors for cracked shells, missing parts, and corrosion.</li> <li>b. Perform mechanical inspection.</li> <li>(1) Press keys to ensure they can be depressed and don't stick.</li> <li>(2) Manipulate track ball to ensure it is operable.</li> <li>(3) Make sure air vents are not blocked.</li> <li>c. Turn power switch to ON.</li> <li>d. Perform enhanced position location and reporting system start-up procedures in accordance with user's guide for software version being employed.</li> <li>e. Check communication status in accordance with user's guide and software version being used.</li> </ol>		
<ol> <li>Install the precision lightweight global positioning system receiver.         <ul> <li>Inventory and inspect components.</li> <li>Perform preventive maintenance checks and services on precision lightweight global positioning system receiver.</li> <li>Install memory battery (if not already installed), then install primary batteries.</li> <li>Connect EXT antenna cable to precision lightweight global positioning system receiver antenna connector.</li> <li>Connect precision lightweight global positioning system receiver/Applique interface cable to precision lightweight global positioning system receiver interface port connector.</li> <li>Connect EXT PWR cable to precision lightweight global positioning system receiver power connector.</li> <li>Ensure all connectors are properly connected and cables are routed to prevent damage.</li> <li>Power up vehicle.</li> <li>Turn precision lightweight global positioning system receiver on.</li> <li>Observe precision lightweight global positioning system receiver self-test and comply with user guide for software version being employed.</li> <li>Set up precision lightweight global positioning system receiver, if required.</li> <li>Enter current position, if required.</li> <li>Load communications security variables, if required.</li> </ul> </li> </ol>		
<ul><li>3. Use the ANCD to load communications security variables into the precision lightweight global positioning system receiver.</li><li>4. Use the ANCD to load communications security variables into the single channel</li></ul>		
ground and airborne radio system SIP.  5. Implement Applique troubleshooting procedures in accordance with user's guide for software version being used.		
Implement troubleshooting procedures for single channel ground and airborne radio system SIP (w/INC) in accordance with operator's guide for the radio.		

TASK PERFORMANCE / EVALUATION SUMMARY BLOCK							
ITERATION 1 2 3 4 5 M TOTAL							TOTAL
TOTAL TASK STEPS EVALUATED							
TOTAL TASK STEPS "GO"							
TRAINING STATUS "GO"/"NO-GO"							

<sup>&</sup>quot;\*" indicates a leader task step.

Task Number	Task Title	References
071-329-1006(SL1)	Navigate from One Point on the Ground to Another Point While Dismounted	STP 21-1-SMCT
071-329-1030(SL1)	Navigate from One Point on the Ground to Another Point While Mounted	STP 21-1-SMCT
091-CLT-4029(SL2)	Supervise Preventive Maintenance Checks and Services (PMCS)	STP 21-24-SMCT
850-001-2000(SL2)	Employ Accident Prevention Measures and Risk Mgt Process	STP 21-24-SMCT
850-001-3001(SL3) 850-001-4001(SL4)	Control Mission Safety Hazard Integrate Risk Mgt Into Platoon	STP 21-24-SMCT STP 21-24-SMCT

#### SUPPORTING COLLECTIVE TASKS: NONE

### **OPFOR TASKS AND STANDARDS**

**TASK:** Conduct Electronic Warfare (34-OPFOR-1012)

**CONDITION:** OPFOR employs collection and direction finding assets (ground and air), to monitor and locate enemy forces.

**STANDARD:** The positions of enemy command, intelligence, and logistics units were located. The locations of the positions were forwarded to OPFOR headquarters. Jamming signals were used against enemy radio receivers. Enemy radio nets were monitored and all information of intelligence value was reported to OPFOR HQ.

TASK: Disrupt Enemy Movement and Operations Using Tactical Nuclear Weapons (34-OPFOR-1002)

**CONDITION:** Orders have been received to use tactical nuclear weapons in the enemy's rear. Key locations have been identified.

**STANDARD:** Tactical nuclear missiles were delivered on target. Movement of equipment and supplies was disrupted or delayed to forward areas. Enemy equipment and supplies were destroyed. A high rate of nuclear casualties was inflicted among enemy troops.

**TASK:** Disrupt Enemy Movement and Operations Using Persistent and Non-Persistent Chemical Weapons (34-OPFOR-1001)

**CONDITION:** Conventional artillery weapons or aircraft are available to deliver chemical weapons. Routes and key bases in the rear area have been selected.

**STANDARD:** Chemical agents were delivered into targeted areas. The movement of enemy supplies and equipment to forward areas was delayed by disrupting command and control systems. Enemy movement was successfully channeled into predesignated ambush areas. Enemy supplies and equipment were contaminated. A high rate of casualties were inflicted on enemy forces.

**TASK:** Conduct Hasty Ambush (34-OPFOR-1003)

**CONDITION:** OPFOR element is moving in a concealed area when an enemy element is reported moving along an adjacent route.

**STANDARD:** The ambush site was prepared before the arrival of enemy element. The enemy force was surprised and casualties were inflicted within the designated kill zone. Delayed enemy march element from reaching its specified destination. Withdrew, on order, within two minutes of ambush initiation. Reported results of mission to headquarters.

**TASK:** Conduct Air Attacks (34-OPFOR-1006)

**CONDITION:** OPFOR elements in the rear area have forwarded the coordinates of enemy facilities/elements. OPFOR aircraft have been dispatched to attack enemy installations or convoys.

**STANDARD:** Support sites, command and control facilities, and/or convoys were located. Attack runs on designated targets were conducted. Enemy equipment, supplies, and vehicles were destroyed and enemy personnel were killed.

**ELEMENTS: COMPANY** 

HUMINT/CI TEAM IMINT TEAM

ALL-SOURCE PROD TEAM COLL & MSN MGT TEAM TGT NOMIN TEAM

ELINT/IMAGERY ANAL TM 3 SATCOMM TEAMS 2 COMMS CONTROL TMS

SIGINT TEAM

**COMPANY HEADQUARTERS** 

SVC SPT PLT HQ CE/IEW MAINT PLT HQ

**TASK:** Operate/Maintain/Troubleshoot Platform with Applique, EPLRS, Precision Lightweight (GPS) Receiver (PLGR, and SINCGARS System Improvement Program (SIP) (11-5-0202.34-0001)

(<u>FM 24-19</u>) (FM 11-50) (FM 20-3) (FM 24-35) (FM 24-35-1) (FM 25-100)

(FM 3-4) (FM 3-5)

ITERATION: 1 2 3 4 5 M (Circle)

COMMANDER/LEADER ASSESSMENT: T P U (Circle)

**CONDITIONS:** Unit has been deployed. Platform/communication team has been directed to support the maneuver command post with communications. Team has all required hardware and software plus ancillary equipment needed to provide support. Signal operating instructions/signal supplemental instructions and communications security materials are on hand and current. Some iterations of this task should be performed in MOPP4.

**TASK STANDARDS:** Crew/operator successfully initialized and was operating the radios and platform components in a planned network within 30 minutes. Crew/operator demonstrated knowledge of currently accepted troubleshooting procedures. Applique and radio set problems were located and minor repairs were completed within five minutes. For problems outside the capability of the crew/operator, crew/operator called unit maintenance within eight to 10 minutes of problem/fault discovery. Performance in mission oriented protective posture-4 increases the time required to complete the task.

TASK STEPS AND PERFORMANCE MEASURES	GO	NO-GO
SAFETY NOTE: Follow all appropriate safety guidelines and regulations.		
<ol> <li>Initialize the enhanced position location and reporting system VHSIC in accordance with user's guide.</li> </ol>		
<ol><li>Initialize the single channel ground and airborne radio system (SINCGARS) SIP radio in accordance with the user's guide/technical manual.</li></ol>		
<ol><li>Lead variables in SINCGARS SIP by accomplishing the following steps according to the technical manual.</li></ol>		
4. Enter assigned FM radio net.		
<ol><li>Initialize the SINCGARS SIP for single channel operations in accordance with the technical manual.</li></ol>		
<ol> <li>Use the ANCD to load communications security variables into the enhanced position location and reporting system VHSIC in accordance with the user's guide/technical manual.</li> </ol>		

TASK STEPS AND PERFORMANCE MEASURES	GO	NO-GO
<ol> <li>Initialize the Applique in accordance with the user's guide for the software version being employed.         <ul> <li>a. Perform visual inspection.</li> <li>(1) Check for loose hardware, dents, cracks, and scratches on computer and keyboard.</li> <li>(2) Check for broken or missing keys on keyboard.</li> <li>(3) Check cables for frayed or broken wires.</li> <li>(4) Check connectors for cracked shells, missing parts, and corrosion.</li> <li>b. Perform mechanical inspection.</li> <li>(1) Press keys to ensure they can be depressed and don't stick.</li> <li>(2) Manipulate track ball to ensure it is operable</li> <li>(3) Make sure air vents are not blocked.</li> <li>c. Turn power switch to ON.</li> <li>d. Perform user LOGON procedures in accordance with the user's guide.</li> <li>e. Check communication status of other elements.</li> </ul> </li> </ol>		
<ul> <li>8. Install the precision lightweight global positioning system receiver.</li> <li>a. Inventory and inspect components.</li> <li>b. Perform preventive maintenance checks and services on precision lightweight global positioning system receiver.</li> <li>c. Install memory battery (if not already installed), then install primary batteries.</li> <li>d. Connect EXT antenna cable to precision lightweight global positioning system receiver antenna connector.</li> <li>e. Connect precision lightweight global positioning system receiver/Applique interface cable to precision lightweight global positioning system receiver interface port connector.</li> <li>f. Connect EXT PWR cable to precision lightweight global positioning system receiver power connector.</li> <li>g. Ensure all connectors are properly connected and cables are routed to prevent damage.</li> <li>h. Power up vehicle.</li> <li>i. Turn precision lightweight global positioning system receiver ON.</li> <li>j. Conduct precision lightweight global positioning system receiver self-test in accordance with the user's guide/technical manual.</li> <li>k. Wait for precision lightweight global positioning system receiver to acquire satellites in accordance with the user's guide/technical manual.</li> <li>l. Set up precision lightweight global positioning system receiver, if required.</li> <li>m. Enter current position, if required.</li> <li>n. Load communications security variable, if required.</li> </ul>		
<ol> <li>Use the ANCD to load communications security variables into the precision lightweight global positioning system receiver in accordance with the user's guide/technical manual.</li> </ol>		
<ol> <li>Use the ANCD to load communications security variables into the SINCGARS SIP in accordance with the user's guide.</li> </ol>		
If the system fails to operate, implement Applique troubleshooting procedures in accordance with the user's guide.		
<ol> <li>Implement enhanced position location and reporting system VHSIC troubleshooting procedures in accordance with the user's guide/technical manual, as required.</li> </ol>		

TASK STEPS AND PERFORMANCE MEASURES	GO	NO-GO
13. Implement troubleshooting procedures for SINCGARS SIP (w/INC) in accordance with the user's guide/technical manual.		
<ul> <li>14. Implement SINCGARS SIP troubleshooting procedures, as required.</li> <li>a. Attempt to enter assigned frequency modulated net. If unable to make voice contact during send/receive voice radio check, decide next logical step is to verify precision lightweight global positioning system receiver time and SINCGARS SIP times are identical.</li> <li>b. If it is determined the times do not match, enter precision lightweight global positioning system receiver time and initialize SINCGARS SIP.</li> <li>c. Attempt to conduct send/receive voice radio check in the assigned frequency modulated net. If unable to make voice contact, initiate late net entry procedures using the SINCGARS SIP radio.</li> <li>d. Attempt to conduct send/receive voice radio check in the assigned frequency modulated net. If unable to make voice contact, enter time from a known good SINCGARS SIP operating in the same frequency modulated net instead of entering precision lightweight global positioning system receiver time.</li> <li>e. Attempt to conduct send/receive voice radio check in the assigned</li> </ul>		
frequency modulated net. If unable to make voice contact, notify unit maintenance personnel.		

TASK PERFORMANCE / EVALUATION SUMMARY BLOCK							
ITERATION 1 2 3 4 5 M TOTAL						TOTAL	
TOTAL TASK STEPS EVALUATED							
TOTAL TASK STEPS "GO"							
TRAINING STATUS "GO"/"NO-GO"							

<sup>&</sup>quot;\*" indicates a leader task step.

Task Number	Task Title	References
071-329-1006(SL1)	Navigate from One Point on the Ground to Another Point While Dismounted	STP 21-1-SMCT
071-329-1030(SL1)	Navigate from One Point on the Ground to Another Point While Mounted	STP 21-1-SMCT
091-CLT-4029(SL2)	Supervise Preventive Maintenance Checks and Services (PMCS)	STP 21-24-SMCT
850-001-2000(SL2)	Employ Accident Prevention Measures and Risk Mgt Process	STP 21-24-SMCT
850-001-3001(SL3)	Control Mission Safety Hazard	STP 21-24-SMCT
850-001-4001(SL4)	Integrate Risk Mgt Into Platoon	STP 21-24-SMCT

# SUPPORTING COLLECTIVE TASKS: NONE

## **OPFOR TASKS AND STANDARDS**

TASK: Conduct Electronic Warfare (34-OPFOR-1012)

**CONDITION:** OPFOR employs collection and direction finding assets (ground and air), to monitor and locate enemy forces.

**STANDARD:** The positions of enemy command, intelligence, and logistics units were located. The locations of the positions were forwarded to OPFOR headquarters. Jamming signals were used against enemy radio receivers. Enemy radio nets were monitored and all information of intelligence value was reported to OPFOR HQ.

**TASK:** Disrupt Enemy Movement and Operations Using Tactical Nuclear Weapons (34-OPFOR-1002)

**CONDITION:** Orders have been received to use tactical nuclear weapons in the enemy's rear. Key locations have been identified.

**STANDARD:** Tactical nuclear missiles were delivered on target. Movement of equipment and supplies was disrupted or delayed to forward areas. Enemy equipment and supplies were destroyed. A high rate of nuclear casualties was inflicted among enemy troops.

**TASK:** Disrupt Enemy Movement and Operations Using Persistent and Non-Persistent Chemical Weapons (34-OPFOR-1001)

**CONDITION:** Conventional artillery weapons or aircraft are available to deliver chemical weapons. Routes and key bases in the rear area have been selected.

**STANDARD:** Chemical agents were delivered into targeted areas. The movement of enemy supplies and equipment to forward areas was delayed by disrupting command and control systems. Enemy movement was successfully channeled into predesignated ambush areas. Enemy supplies and equipment were contaminated. A high rate of casualties were inflicted on enemy forces.

**TASK:** Conduct Hasty Ambush (34-OPFOR-1003)

**CONDITION:** OPFOR element is moving in a concealed area when an enemy element is reported moving along an adjacent route.

**STANDARD:** The ambush site was prepared before the arrival of enemy element. The enemy force was surprised and casualties were inflicted within the designated kill zone. Delayed enemy march element from reaching its specified destination. Withdrew, on order, within two minutes of ambush initiation. Reported results of mission to headquarters.

**ELEMENTS: COMPANY** 

S2 SECTION

**COMPANY HEADQUARTERS** 

**TASK:** Process Captured Documents and Equipment (19-3-3105.34-0001)

(STANAG 2084) (AR 380-20) (STP 34-97B14-SM-TG)

**ITERATION:** 1 2 3 4 5 M (Circle)

COMMANDER/LEADER ASSESSMENT: T P U (Circle)

**CONDITIONS:** Enemy equipment and documents have been captured. Some iterations of this task should be performed in MOPP4.

**TASK STANDARDS:** The element processed all captured documents and equipment based on disposition instructions within the time standards established by higher headquarters.

TASK STEPS AND PERFORMANCE MEASURES	GO	NO-GO
Tag all captured documents and equipment.		
a. Annotate type of document or equipment (for example, maps, photos, rifles,		
or radios).		
b. Annotate date and time of capture.		
c. Annotate place of capture (grid coordinates).		
d. Annotate capturing unit.		
e. Annotate circumstances of capture.		
f. Annotate prisoner's name (if taken from enemy prisoners of war).		
* 2. Report capture of documents or equipment to higher headquarters.		
a. Report type of document or equipment.		
b. Report date and time of capture.		
c. Report capturing unit.		
d. Report place of capture (grid coordinates).		
Dispose of documents and equipment according to guidance from higher		
headquarters.		
a. Destroy, secure, evacuate, or abandon the equipment.		
<ul> <li>Evacuate documents through the chain of command to intelligence</li> </ul>		
personnel.		

TASK PERFORMANCE / EVALUATION SUMMARY BLOCK							
ITERATION 1 2 3 4 5 M TOTA						TOTAL	
TOTAL TASK STEPS EVALUATED							
TOTAL TASK STEPS "GO"							
TRAINING STATUS "GO"/"NO-GO"							

<sup>&</sup>quot;\*" indicates a leader task step.

### SUPPORTING INDIVIDUAL TASKS

Task Number	Task Title	References
301-371-1000(SL1)	REPORT INTELLIGENCE INFORMATION	STP 21-1-SMCT
301-371-1200(SL2)	PROCESS CAPTURED MATERIEL	STP 21-24-SMCT

Task Number	Task Title	References
850-001-2000(SL2)	Employ Accident Prevention Measures and	STP 21-24-SMCT
	Risk Mgt Process	
850-001-3001(SL3)	Control Mission Safety Hazard	STP 21-24-SMCT
850-001-4001(SL4)	Integrate Risk Mgt Into Platoon	STP 21-24-SMCT

#### SUPPORTING COLLECTIVE TASKS: NONE

#### **OPFOR TASKS AND STANDARDS**

TASK: Disrupt Enemy Movement and Operations Using Tactical Nuclear Weapons (34-OPFOR-1002)

**CONDITION:** Orders have been received to use tactical nuclear weapons in the enemy's rear. Key locations have been identified.

**STANDARD:** Tactical nuclear missiles were delivered on target. Movement of equipment and supplies was disrupted or delayed to forward areas. Enemy equipment and supplies were destroyed. A high rate of nuclear casualties was inflicted among enemy troops.

**TASK:** Surrender to Capturing Unit on the Battlefield (34-OPFOR-1017)

**CONDITION:** Friendly forces capture OPFOR element in whole or in part during operations. OPFOR soldiers have documents/equipment of tactical value with them when captured.

**STANDARD:** OPFOR soldiers prevented capture of documents/equipment and consistently hindered efforts of friendly forces to search, segregate, and secure them.

**ELEMENTS: SVC SPT PLT HQ** 

CE/IEW MAINT PLT HQ

**COMPANY** 

**COMPANY HEADQUARTERS** 

**TASK:** Handle Enemy Prisoners of War (19-3-3106.34-0001)

(<u>STP 34-97E24-SM-TG</u>) (AR 380-20) (AR 381-20)

(STP 34-97B14-SM-TG) (STP 34-97E1-SM)

**ITERATION:** 1 2 3 4 5 M (Circle)

COMMANDER/LEADER ASSESSMENT: T P U (Circle)

**CONDITIONS:** Enemy soldiers surrendered or were captured. Some iterations of this task should be performed in MOPP4.

**TASK STANDARDS:** Took charge of and evaluated enemy prisoners of war in accordance with unit standing operating procedures and the five S's and T (search, silence, segregate, speed, safeguard, and tag).

TASK STEPS AND PERFORMANCE MEASURES	GO	NO-GO
<ol> <li>Search enemy prisoners of war.         <ul> <li>a. Remove all weapons and documents with intelligence value.</li> <li>b. Return personal items of no military intelligence value such as protective clothing and equipment.</li> <li>c. Give prisoners receipts for personal property taken.</li> </ul> </li> </ol>		
<ul> <li>2. Segregate enemy prisoners of war.</li> <li>a. Segregate enemy prisoners of war by rank, sex, deserters, civilians, nationality, and ideology when possible.</li> <li>b. Turn wounded enemy prisoners of war over to medical personnel for evacuation through medical channels.</li> </ul>		
<ul> <li>3. Silence enemy prisoners of war.</li> <li>a. Prevent enemy prisoners of war leaders from giving orders.</li> <li>b. Prevent enemy prisoners of war from planning escape.</li> <li>c. Do not talk in front of enemy prisoners of war except to issue orders and maintain discipline.</li> </ul>		
<ul> <li>4. Safeguard enemy prisoners of war.</li> <li>a. Remove enemy prisoners of war from dangers of the battlefield.</li> <li>b. Do not allow anyone to abuse enemy prisoners of war.</li> <li>c. Treat enemy prisoners of war humanely.</li> </ul>		
<ul> <li>5. Tag the enemy prisoners of war with DA Form 5976 (Enemy Prisoner of War Capture Tag).</li> <li>a. Annotate the following information: (1) Date and time of capture. (2) Capturing unit. (3) Grid coordinates of capture. (4) Circumstance of capture.</li> <li>b. Attach Part A to enemy prisoners of war.</li> <li>c. Retain Part B for unit records.</li> <li>d. Attach Part C to property.</li> </ul>		
<ol><li>Speed enemy prisoners of war to the rear.</li><li>a. Notify higher headquarters the company has an enemy prisoners of war.</li></ol>		

TASK STEPS AND PERFORMANCE MEASURES	GO	NO-GO
<ul><li>b. Remove enemy prisoners of war rearward to the nearest military police collection point.</li><li>c. Exploit intelligence information.</li></ul>		

TASK PERFORMANCE / EVALUATION SUMMARY BLOCK							
ITERATION	1	2	3	4	5	М	TOTAL
TOTAL TASK STEPS EVALUATED							
TOTAL TASK STEPS "GO"							
TRAINING STATUS "GO"/"NO-GO"							

<sup>&</sup>quot;\*" indicates a leader task step.

Task Number	Task Title	References
181-105-1001(SL1)	Comply with the Law of War and the Geneva and Hague Conventions	STP 21-1-SMCT
181-105-2001(SL2)	Enforce the Law of War and the Geneva and Hague Conventions	STP 21-24-SMCT
181-105-2002(SL2)	Conduct Combat Operations According to the Law of War	STP 21-24-SMCT
191-376-4102(SL2)	Escort EPW/CI to Rear Areas	STP 21-24-SMCT
191-378-6079(SL3)	SUPERVISE THE ESCORT OF EPWCI TO COLLECTING POINT/HOLDING AREA ENCLOSURE	STP 21-24-SMCT
191-379-4405(SL2)	PLAN MOVEMENT OF EPW/CI	STP 21-24-SMCT
850-001-2000(SL2)	Employ Accident Prevention Measures and Risk Mgt Process	STP 21-24-SMCT
850-001-3001(SL3)	Control Mission Safety Hazard	STP 21-24-SMCT
850-001-4001(SL4)	Integrate Risk Mgt Into Platoon	STP 21-24-SMCT
S1-9060.00-3000 ´	Conduct Company and Battalion Operations According to the Laws of War	STP 21-II-MQS
		STP 21-I-MQS
S3-9060.00-1000	Conduct Small Unit Combat Operations According to the Law of War	STP 21-II-MQS
	-	STP 21-I-MQS

### SUPPORTING COLLECTIVE TASKS: NONE

### **OPFOR TASKS AND STANDARDS**

TASK: Disrupt Enemy Movement and Operations Using Tactical Nuclear Weapons (34-OPFOR-1002)

**CONDITION:** Orders have been received to use tactical nuclear weapons in the enemy's rear. Key locations have been identified.

**STANDARD:** Tactical nuclear missiles were delivered on target. Movement of equipment and supplies was disrupted or delayed to forward areas. Enemy equipment and supplies were destroyed. A high rate of nuclear casualties was inflicted among enemy troops.

TASK: Conduct Air Attacks (34-OPFOR-1006)

**CONDITION:** OPFOR elements in the rear area have forwarded the coordinates of enemy facilities/elements. OPFOR aircraft have been dispatched to attack enemy installations or convoys.

**STANDARD:** Support sites, command and control facilities, and/or convoys were located. Attack runs on designated targets were conducted. Enemy equipment, supplies, and vehicles were destroyed and enemy personnel were killed.

TASK: Surrender to Capturing Unit on the Battlefield (34-OPFOR-1017)

**CONDITION:** Friendly forces capture OPFOR element in whole or in part during operations. OPFOR soldiers have documents/equipment of tactical value with them when captured.

**STANDARD:** OPFOR soldiers prevented capture of documents/equipment and consistently hindered efforts of friendly forces to search, segregate, and secure them.

TASK: Attack (34-OPFOR-1010)

**CONDITION:** Enemy rear area support base has been located. PIR's and other intelligence requirements have been obtained by OPFOR patrols. Element has automatic and anti-armor weapons, and light mortars. Element is approximately the size of two platoons.

**STANDARD:** An attack plan was developed. An attack was initiated using a scheme of maneuver that exploited enemy flanks, gaps, and weaknesses. Covered and concealed routes were used to approach enemy areas. Employed indirect fire to support attack. Penetrated enemy defenses. Destroyed equipment and supplies, inflicted casualties, isolated the support base, and blocked reinforcements. The enemy unit was forced to displace.

TASK: Conduct Hasty Ambush (34-OPFOR-1003)

**CONDITION:** OPFOR element is moving in a concealed area when an enemy element is reported moving along an adjacent route.

**STANDARD:** The ambush site was prepared before the arrival of enemy element. The enemy force was surprised and casualties were inflicted within the designated kill zone. Delayed enemy march element from reaching its specified destination. Withdrew, on order, within two minutes of ambush initiation. Reported results of mission to headquarters.

**TASK:** Maintain Contact (34-OPFOR-1011)

**CONDITION:** OPFOR element is tactically engaged with enemy base defense forces. Enemy forces are withdrawing under pressure.

**STANDARD:** The enemy forces were engaged decisively. As the enemy withdrew, the unit or force advanced maintaining contact.

**ELEMENTS: ANAL & CTRL ELEM HQ** 

SVC SPT PLT HQ CE/IEW MAINT PLT HQ

**COMPANY** 

**COMPANY HEADQUARTERS** 

TASK: Use Passive Air Defense Measures (44-3-C220.34-0001)

(<u>FM 44-8</u>) (FM 101-5-1) (FM 20-3)

(FM 44-30) (FM 55-30)

**ITERATION:** 1 2 3 4 5 M (Circle)

COMMANDER/LEADER ASSESSMENT: T P U (Circle)

**CONDITIONS:** The platoon is in a tactical situation. Hostile aerial platforms (rotary-wing, fixed-wing, unmanned aerial vehicles) have been operating in the general area. Platoon weapons control status is "WEAPONS HOLD". Some iterations of this task should be performed in MOPP4.

**TASK STANDARDS:** Opposing force aerial platforms (rotary-wing, fixed-wing, unmanned aerial vehicles) did not detect the unit. The time required to perform this task in MOPP-4 and or blackout conditions is increased.

TASK STEPS AND PERFORMANCE MEASURES	GO	NO-GO
<ul> <li>* 1. Use passive air defense measures in a tactical situation.</li> <li>a. Use all available resources (camouflage, cover, concealment, dispersion, etc.) to hide personnel and equipment to limit vulnerability. Air situational awareness is achieved by unit monitoring.</li> <li>b. Cover or shade reflective items, particularly windshields and optics.</li> <li>c. Establish and rehearse air attack alarms.</li> <li>d. Disperse vehicles, tents, and supplies to reduce vulnerability to air attack.</li> <li>e. Construct field fortifications with organic equipment as necessary to protect personnel and vulnerable mission-essential equipment.</li> <li>f. Man observation posts (daytime or nighttime) to provide warning of approaching aerial platforms (rotary-wing, fixed-wing, unmanned aerial vehicles).</li> </ul>		
g. Establish a listening watch on the air defense early warning net, if equipment is available and operational.		
<ul> <li>* 2. Use passive air defense measures in a convoy. <ul> <li>a. Convoy commander briefs all unit personnel.</li> <li>b. Camouflage vehicles and equipment before moving out.</li> <li>c. Select column interval based on instructions, mission, and terrain.</li> <li>d. Place crew-served weapons throughout the convoy to cover front, rear, and flanks (avenues of approach).</li> <li>e. Assign soldiers to air guard duties with specific search sectors covering 360 degrees.</li> <li>f. Visually identify threat aerial platforms (rotary-wing, fixed-wing, unmanned aerial vehicles).</li> <li>g. Report all aircraft actions to higher headquarters</li> <li>h. Establish and rehearse air attack alarms.</li> </ul> </li></ul>		
<ol> <li>Use passive air defense measures when occupying or displacing.</li> <li>Maintain vehicle interval specified in the movement order.</li> <li>Stagger vehicles to avoid linear patterns.</li> </ol>		

TASK STEPS AND PERFORMANCE MEASURES	GO	NO-GO
<ul> <li>c. Assign air guards to sectors of search that cover 360 degrees and maintain coverage until convoy completes the movement.</li> <li>d. Visually identify threat aerial platforms (rotary-wing, fixed-wing, unmanned aerial vehicles).</li> <li>e. Report all aircraft actions to higher headquarters.</li> <li>f. Establish vehicle order of precedence.</li> </ul>		

TASK PERFORMANCE / EVALUATION SUMMARY BLOCK							
ITERATION	1	2	3	4	5	M	TOTAL
TOTAL TASK STEPS EVALUATED							
TOTAL TASK STEPS "GO"							
TRAINING STATUS "GO"/"NO-GO"							

<sup>&</sup>quot;\*" indicates a leader task step.

Task Number	Task Title	References
01-9001.19-0001	Take Charge of a Platoon or Equivalent Organization	STP 21-II-MQS
	•	STP 21-I-MQS
03-9003.02-0001	Manage Accident Risk in Unit Operations	STP 21-II-MQS
		STP 21-I-MQS
03-9003.03-0001	Supervise the Management of Accident Risk in Unit Operations	STP 21-II-MQS
	·	STP 21-I-MQS
04-3303.02-0014	Prepare Platoon or Company Combat Orders	STP 21-II-MQS
		STP 21-I-MQS
052-191-1361(SL1)	CAMOUFLAGE YOURSELF AND YOUR	STP 21-1-SMCT
	INDIVIDUAL EQUIPMENT	
052-191-1362(SL1)	CAMOUFLAGE EQUIPMENT	STP 21-1-SMCT
071-326-3013(SL3)	CONDUCT A TACTICAL ROAD MARCH	STP 21-24-SMCT
071-326-5703(SL1)	Construct Individual Fighting Positions	STP 21-1-SMCT
071-326-5704(SL2)	Supervise Construction of a Fighting Position	STP 21-24-SMCT
071-326-5705(SL2)	Establish an Observation Post	STP 21-24-SMCT
071-331-0804(SL1)	Perform Surveillance Without the Aid of Electronic Devices	STP 21-1-SMCT
071-331-0815(SL1)	Practice Noise, Light, and Litter Discipline	STP 21-1-SMCT
113-637-2001(SL1)	Communicate via a Tactical Radio	STP 21-1-SMCT
850-001-2000(SL2)	Employ Accident Prevention Measures and Risk Mgt Process	STP 21-24-SMCT
850-001-3001(SL3)	Control Mission Safety Hazard	STP 21-24-SMCT
850-001-4001(SL4)	Integrate Risk Mgt Into Platoon	STP 21-24-SMCT

# SUPPORTING COLLECTIVE TASKS: NONE

# **OPFOR TASKS AND STANDARDS**

TASK: Conduct Air Attacks (34-OPFOR-1006)

**CONDITION:** OPFOR elements in the rear area have forwarded the coordinates of enemy facilities/elements. OPFOR aircraft have been dispatched to attack enemy installations or convoys.

**STANDARD:** Support sites, command and control facilities, and/or convoys were located. Attack runs on designated targets were conducted. Enemy equipment, supplies, and vehicles were destroyed and enemy personnel were killed.

TASK: Conduct Aerial Reconnaissance (34-OPFOR-1007)

**CONDITION:** OPFOR HQ requires intelligence on the location and identification of enemy elements. Aircraft is dispatched to take photographs and conduct a visual inspection of enemy area.

**STANDARD:** Located and photographed enemy positions in assigned sectors, to include: support and storage bases and command and control facilities. Visual checks were conducted when possible. The enemy was not engaged. Priority Intelligence Requests and other Information Requirements were reported to OPFOR HQ.

TASK: Disrupt Enemy Movement and Operations Using Tactical Nuclear Weapons (34-OPFOR-1002)

**CONDITION:** Orders have been received to use tactical nuclear weapons in the enemy's rear. Key locations have been identified.

**STANDARD:** Tactical nuclear missiles were delivered on target. Movement of equipment and supplies was disrupted or delayed to forward areas. Enemy equipment and supplies were destroyed. A high rate of nuclear casualties was inflicted among enemy troops.

TASK: Attack (34-OPFOR-1010)

**CONDITION:** Enemy rear area support base has been located. PIR's and other intelligence requirements have been obtained by OPFOR patrols. Element has automatic and anti-armor weapons, and light mortars. Element is approximately the size of two platoons.

**STANDARD:** An attack plan was developed. An attack was initiated using a scheme of maneuver that exploited enemy flanks, gaps, and weaknesses. Covered and concealed routes were used to approach enemy areas. Employed indirect fire to support attack. Penetrated enemy defenses. Destroyed equipment and supplies, inflicted casualties, isolated the support base, and blocked reinforcements. The enemy unit was forced to displace.

TASK: Conduct Hasty Ambush (34-OPFOR-1003)

**CONDITION:** OPFOR element is moving in a concealed area when an enemy element is reported moving along an adjacent route.

**STANDARD:** The ambush site was prepared before the arrival of enemy element. The enemy force was surprised and casualties were inflicted within the designated kill zone. Delayed enemy march element from reaching its specified destination. Withdrew, on order, within two minutes of ambush initiation. Reported results of mission to headquarters.

**TASK:** Maintain Contact (34-OPFOR-1011)

**CONDITION:** OPFOR element is tactically engaged with enemy base defense forces. Enemy forces are withdrawing under pressure.

**STANDARD:** The enemy forces were engaged decisively. As the enemy withdrew, the unit or force advanced maintaining contact.

**TASK:** Disrupt Enemy Movement and Operations Using Persistent and Non-Persistent Chemical Weapons (34-OPFOR-1001)

**CONDITION:** Conventional artillery weapons or aircraft are available to deliver chemical weapons. Routes and key bases in the rear area have been selected.

**STANDARD:** Chemical agents were delivered into targeted areas. The movement of enemy supplies and equipment to forward areas was delayed by disrupting command and control systems. Enemy movement was successfully channeled into predesignated ambush areas. Enemy supplies and equipment were contaminated. A high rate of casualties were inflicted on enemy forces.

**ELEMENTS: SVC SPT PLT HQ** 

CE/IEW MAINT PLT HQ

**COMPANY** 

ANAL & CTRL ELEM HQ COMPANY HEADQUARTERS

TASK: Take Active Combined Arms Air Defense Measures Against Hostile Aerial Platforms (44-3-

C221.34-0001)

(FM 44-8) (FM 44-30)

ITERATION: 1 2 3 4 5 M (Circle)

COMMANDER/LEADER ASSESSMENT: T P U (Circle)

**CONDITIONS:** Unit receives early warning of aerial platforms (rotary-wing, fixed-wing, unmanned aerial vehicles) in the area. Unit personnel detect unknown or hostile aerial platforms (rotary-wing, fixed-wing, unmanned aerial vehicles). Unit is in a tactical environment at weapons control status of "Weapons Tight." Some iterations of this task should be performed in MOPP4.

**TASK STANDARDS:** Unit destroyed or forced the attacking aerial platforms (rotary-wing, fixed-wing, unmanned aerial vehicles) away from friendly positions.

TASK STEPS AND PERFORMANCE MEASURES	GO	NO-GO
<ul> <li>* 1. Direct combined arms air defense measures against hostile aerial platforms not attacking a stationary unit.</li> <li>a. Give air attack alarm.</li> <li>b. Occupy defensive positions.</li> <li>c. Search assigned sectors for aerial platforms.</li> <li>d. Identify and report presence of aerial platforms in the area and send report to higher headquarters (follow-up).</li> <li>NOTE: When making the decision of whether or not to fire at non-attacking hostile aerial platforms with small arms, take into consideration the assigned mission and tactical situation. Unit must positively, visually identify aerial platforms prior to engaging with small arms unless the aircraft is committing a hostile act.</li> </ul>		
DANGER: Munitions cannot distinguish between friend and foe. Review all airspace control measures. You must perform all precautionary measures to ensure the munitions you fire do not cause injury or death to friendly forces or damage to allied equipment. Even computerized systems require close observation.  e. Leader makes engagement decision.  f. Unit engages the aerial platforms with all available small arms (rifles and machine guns).  NOTE: Expect the firing signature from small arms to disclose unit position.  g. Engagement causes no fratricide.  h. Reload weapons following engagement.		

TASK STEPS	S AND PERFORMAN	CE MEASURES	GO	NO-GO
NOTES: (1) Aim points for propeller-driven aircraft are the same as for helicopters. (2) Select aim points in football field lengths: one football field equals approximately 91 meters. (3) Once the lead distance is estimated, the riflemen and machine gunners aim and fire their weapons at the aim point until the aircraft has flown past that point. Maintain the aim point, not the lead distance. The weapon should not move once the firing cycle starts. (4) Establish preselected aim points when the unit is in a static position. (5) Accuracy in relation to target hits is not necessary. Accuracy in relation to the aim point is necessary. Volume fire, a coordinated high-volume of fire the aircraft has to fly through, will achieve the desired results.				
TYPE AERIAL PLATFORMS	COURSE	AIM POINT		
Jet/Cruise Missile	Crossing	Two football fields in front of		
aerial platforms nose Jet/Cruise Missile	Overhead	Two football fields in front of		
aerial platforms nose Jet/Cruise Missile	Directly at you	Slightly above aerial platforms		
nose Helicopter/UAV	Crossing	One-half football field in front		
of nose Helicopter/UAV	Directly at you	Slightly above helicopter/UAV		
body Helicopter/UAV	Hovering	Slightly above helicopter/UAV		
i. Evaluate situation and move unit position as directed by the unit commander.				
* 2. Direct small arms air defen attacking a moving target. a. Give air attack alarm. b. Disperse vehicles late move the unit. c. Move vehicles to cove crew-served weapons increase dispersion. d. Engage non-attacking e. Visually identify threat f. Report all aerial plate g. Senior leader orders the Engage the aerial plate i. Reload weapons folloog.				
<ul> <li>i. Reload weapons following engagement of aircraft.</li> <li>* 3. Direct combined arms air defense measures against aerial platforms attacking stationary unit. <ul> <li>a. Give air attack alarm.</li> <li>b. All available personnel immediately engage attacking aerial platforms per tactical standing operating procedures.</li> <li>c. Reload weapons following the engagement.</li> <li>d. Personnel assigned observation posts continue to scan their assigned sectors.</li> <li>e. Report any aircraft action to higher headquarters.</li> <li>f. Report casualties to higher headquarters.</li> </ul> </li> </ul>				

TASK STEPS AND PERFORMANCE MEASURES	GO	NO-GO
g. Evaluate situation and move unit position as directed by the tactical situation or tactical standing operating procedures.		
<ul> <li>* 4. Direct small unit air defense measures during convoy movement.</li> <li>a. Alert vehicle commanders of impending attack.</li> <li>b. Disperse vehicles, alternately, to shoulders on the road (off road, if possible). Turn to covered, concealed position if terrain permits.</li> <li>c. Maintain vehicle intervals or increase interval or dispersion. Use evasive driving techniques.</li> <li>d. Dismount and take up firing positions.</li> </ul>		
<ul> <li>e. Prepare personnel to fire on orders of the senior individual present or automatically return fire (per engagement procedures) if an aircraft is attacking.</li> </ul>		
<ul> <li>f. Identify the aerial platforms.</li> <li>g. Engage the aerial platforms with all available small arms (rifles and machine guns).</li> <li>h. Reload weapons following the attack.</li> </ul>		
Report attack to higher headquarters.     Report casualties to higher headquarters.		

TASK PERFORMANCE / EVALUATION SUMMARY BLOCK							
ITERATION	1	2	3	4	5	M	TOTAL
TOTAL TASK STEPS EVALUATED							
TOTAL TASK STEPS "GO"							
TRAINING STATUS "GO"/"NO-GO"							

<sup>&</sup>quot;\*" indicates a leader task step.

Task Number	Task Title	References
01-9001.19-0001	Take Charge of a Platoon or Equivalent Organization	STP 21-II-MQS
	· ·	STP 21-I-MQS
03-9003.02-0001	Manage Accident Risk in Unit Operations	STP 21-II-MQS
		STP 21-I-MQS
03-9003.03-0001	Supervise the Management of Accident Risk in Unit Operations	STP 21-II-MQS
	·	STP 21-I-MQS
04-3303.02-0014	Prepare Platoon or Company Combat Orders	STP 21-II-MQS
		STP 21-I-MQS
071-008-0007(SL1)	Engage Targets with an M16A1 or M16A2 Rifle Using an AN/PAS-13 Series Thermal Sight	STP 21-1-SMCT
071-010-0006(SL1)	Engage Targets with an M249 Machine Gun	STP 21-1-SMCT
071-022-0003(SL1)	Load a Caliber .50 M2 Machine Gun	STP 21-1-SMCT
071-100-0003(SL1)	Engage Targets with an M4 or M4A1 Carbine	STP 21-1-SMCT
071-100-0006(SL1)	Load an M4 or M4A1 Carbine	STP 21-1-SMCT
071-312-4027(SL1)	Load an M249 Machine Gun	STP 21-1-SMCT
071-313-3454(SL1)	Engage Targets with a Caliber .50 M2 Machine Gun	STP 21-1-SMCT

Task Number	Task Title	References
071-315-2308(SL1)	Engage Targets with an M16A1 or M16A2 Rifle Using a Night Vision Sight AN/PVS-4	STP 21-1-SMCT
071-326-0513(SL1)	Select Temporary Fighting Positions	STP 21-1-SMCT
071-326-3013(SL3)	CONDUCT A TACTICAL ROAD MARCH	STP 21-24-SMCT
071-331-0804(SL1)	Perform Surveillance Without the Aid of Electronic Devices	STP 21-1-SMCT
071-410-0019(SL3)	Control Organic Fires	STP 21-24-SMCT
113-637-2001(SL1)	Communicate via a Tactical Radio	STP 21-1-SMCT
441-091-2000(SL2)	Defend Against Air Attack (Active)	STP 21-24-SMCT
805C-PAD-2060(SL2	Report Casualties	STP 21-24-SMCT
850-001-2000(SL2)	Employ Accident Prevention Measures and Risk Mgt Process	STP 21-24-SMCT
850-001-3001(SL3)	Control Mission Safety Hazard	STP 21-24-SMCT
850-001-4001(SL4)	Integrate Risk Mgt Into Platoon	STP 21-24-SMCT

#### SUPPORTING COLLECTIVE TASKS: NONE

#### **OPFOR TASKS AND STANDARDS**

TASK: Conduct Air Attacks (34-OPFOR-1006)

**CONDITION:** OPFOR elements in the rear area have forwarded the coordinates of enemy facilities/elements. OPFOR aircraft have been dispatched to attack enemy installations or convoys.

**STANDARD:** Support sites, command and control facilities, and/or convoys were located. Attack runs on designated targets were conducted. Enemy equipment, supplies, and vehicles were destroyed and enemy personnel were killed.

TASK: Conduct Aerial Reconnaissance (34-OPFOR-1007)

**CONDITION:** OPFOR HQ requires intelligence on the location and identification of enemy elements. Aircraft is dispatched to take photographs and conduct a visual inspection of enemy area.

**STANDARD:** Located and photographed enemy positions in assigned sectors, to include: support and storage bases and command and control facilities. Visual checks were conducted when possible. The enemy was not engaged. Priority Intelligence Requests and other Information Requirements were reported to OPFOR HQ.

TASK: Conduct Electronic Warfare (34-OPFOR-1012)

**CONDITION:** OPFOR employs collection and direction finding assets (ground and air), to monitor and locate enemy forces.

**STANDARD:** The positions of enemy command, intelligence, and logistics units were located. The locations of the positions were forwarded to OPFOR headquarters. Jamming signals were used against enemy radio receivers. Enemy radio nets were monitored and all information of intelligence value was reported to OPFOR HQ.

**TASK:** Disrupt Enemy Movement and Operations Using Tactical Nuclear Weapons (34-OPFOR-1002)

**CONDITION:** Orders have been received to use tactical nuclear weapons in the enemy's rear. Key locations have been identified.

**STANDARD:** Tactical nuclear missiles were delivered on target. Movement of equipment and supplies was disrupted or delayed to forward areas. Enemy equipment and supplies were destroyed. A high rate of nuclear casualties was inflicted among enemy troops.

TASK: Attack (34-OPFOR-1010)

**CONDITION:** Enemy rear area support base has been located. PIR's and other intelligence requirements have been obtained by OPFOR patrols. Element has automatic and anti-armor weapons, and light mortars. Element is approximately the size of two platoons.

**STANDARD:** An attack plan was developed. An attack was initiated using a scheme of maneuver that exploited enemy flanks, gaps, and weaknesses. Covered and concealed routes were used to approach enemy areas. Employed indirect fire to support attack. Penetrated enemy defenses. Destroyed equipment and supplies, inflicted casualties, isolated the support base, and blocked reinforcements. The enemy unit was forced to displace.

TASK: Maintain Contact (34-OPFOR-1011)

**CONDITION:** OPFOR element is tactically engaged with enemy base defense forces. Enemy forces are withdrawing under pressure.

**STANDARD:** The enemy forces were engaged decisively. As the enemy withdrew, the unit or force advanced maintaining contact.

**TASK:** Disrupt Enemy Movement and Operations Using Persistent and Non-Persistent Chemical Weapons (34-OPFOR-1001)

**CONDITION:** Conventional artillery weapons or aircraft are available to deliver chemical weapons. Routes and key bases in the rear area have been selected.

**STANDARD:** Chemical agents were delivered into targeted areas. The movement of enemy supplies and equipment to forward areas was delayed by disrupting command and control systems. Enemy movement was successfully channeled into predesignated ambush areas. Enemy supplies and equipment were contaminated. A high rate of casualties were inflicted on enemy forces.

**ELEMENTS: COMPANY** 

ANAL & CTRL ELEM HQ COMPANY HEADQUARTERS

SVC SPT PLT HQ CE/IEW MAINT PLT HQ

**TASK:** Establish Company Defensive Position (07-2-C314.34-0001)

(FM 7-10) (FM 7-8)

TERATION: 1 2 3 4 5 M (Circle)

COMMANDER/LEADER ASSESSMENT: T P U (Circle)

**CONDITIONS:** The company has received an OPORD/FRAGO (Operations Order/Fragmentary Order) mission requiring the unit to provide its own security and defense. Opposing force elements consisting of a motorized rifle company or airborne equivalent have been active in friendly rear areas. Some iterations of this task should be performed in MOPP4.

**TASK STANDARDS:** The company completed all preparations for the defense within the time specified by the OPORD. The company was not surprised by the OPFOR, suffered no casualties from friendly fire, and repelled OPFOR attacks. The time required to prepare is increased when conducting this task in MOPP 4.

TASK STEPS AND PERFORMANCE MEASURES	GO	NO-GO
<ul> <li>* 1. Develop a defensive plan in accordance with the OPORD/FRAGO.</li> <li>a. Establish sectors or boundaries for subordinate elements.</li> <li>b. Assign battle positions for company elements.</li> <li>c. Designate primary, alternate, and supplementary positions.</li> <li>d. Designate engagement areas.</li> <li>e. Develop fire support plan including target reference points forward, within, and to the rear of the defensive position.</li> </ul>		
<ul> <li>* 2. Conduct reconnaissance with key company leaders.</li> <li>a. Establish local security.</li> <li>b. Confirm or modify reconnaissance plan.</li> </ul>		
<ul> <li>* 3. Survey terrain to finalize defensive plans.</li> <li>a. Identify covered and concealed routes to and between all positions.</li> <li>b. Identify all avenues of approach.</li> <li>c. Identify dead space.</li> <li>d. Request indirect fire support to cover dead space and likely avenues of approach.</li> <li>e. Identify locations for company command post, observation posts (OPs), supply points, and casualty collection point.</li> <li>f. Identify potential landing zones the enemy may use for air assault.</li> </ul>		
<ul> <li>* 4. Designate unit positions or sectors.</li> <li>a. Concentrate fire on the most dangerous and likely avenues of approach.</li> <li>b. Select positions with good fields of fire and observation of enemy ground and air forces.</li> <li>c. Provide cover and concealment.</li> <li>d. Permit adequate dispersion laterally and in depth.</li> </ul>		
Establishes unit security.     a. Establish OPs and air guards.		

TASK STEPS AND PERFORMANCE MEASURES	GO	NO-GO
<ul><li>b. Conduct patrols in areas that cannot be observed.</li><li>c. Emplace early warning devices.</li><li>d. Conduct stand-to in accordance with SOP or operations order.</li></ul>		
<ul> <li>* 6. Position key weapons and establish fields of fire.</li> <li>a. Orient to provide all-around security.</li> <li>b. Ensure weapons cover most dangerous avenues of approach, engagement areas, or selected kill zones based on defensive technique.</li> <li>c. Effect mutual support between elements.</li> <li>d. Ensure anti-armor weapons cover likely armor avenues of approach.</li> <li>e. Register indirect fire and final protective fires on the most dangerous dismounted avenue of approach (where possible).</li> </ul>		
<ul> <li>* 7. Check positions for potential problems.</li> <li>a. Walk positions and adjust for fields of fire.</li> <li>b. Walk the terrain in front of positions to determine if personnel accomplished their assigned tasks.</li> </ul>		
<ul> <li>* 8. Coordinate with flank elements.</li> <li>a. Establish responsibility for overlapping enemy avenues of approach.</li> <li>b. Exchange information on OP locations, patrols, unit signals, and passage points.</li> <li>c. Coordinates withdrawal plan.</li> </ul>		
<ul> <li>9. Establishes communications if available.</li> <li>a. Use wire as primary communications if possible.</li> <li>b. Ensure platoon/company command post has communication with OPs, higher and subordinate leaders, adjacent units, and fire support.</li> <li>c. Conduct periodic communications checks to ensure all communications equipment is operational.</li> <li>d. Plan and provide alternate means of communications.</li> </ul>		
<ul> <li>10. Emplace minefields and obstacles.</li> <li>a. Request and receive clearance to lay protective minefields.</li> <li>b. Emplace mines/obstacles IAW company obstacle plan, and record minefield on standard minefield form.</li> <li>c. Cover mines/obstacles by observation, direct, and indirect fires.</li> <li>d. Report location of mines/obstacles to all elements, and forward standard minefield record to next higher command as soon as possible.</li> </ul>		
<ul> <li>11. Defend against an enemy assault (enemy contact).</li> <li>a. Detect and report enemy contact.</li> <li>b. Withdraw OPs on order or IAW the company SOP.</li> <li>c. Increase the intensity of defensive fires as the enemy elements close within range of each individual or weapons system.</li> </ul>		
*12. Defend against an enemy assault (indirect fire).  a. Call for and engage the attacking force with indirect fire IAW company SOP.  b. Request FPFs from supporting indirect fire units as the enemy nears the final protective lines.		
*13. Defend against an enemy assault (obstacle).  a. Execute the obstacle plan IAW the battalion OPORD or FRAGO.  b. Increase the intensity of defensive fires as the enemy elements close within range of additional weapons.		
14. Consolidate and reorganize during lulls in the fighting.		

TASK STEPS AND PERFORMANCE MEASURES	GO	NO-GO
a. Execute platoon consolidation and reorganization.		
b. Treat and evacuate casualties.		
c. Transmit status report and request replacement personnel.		
d. Request resupply.		
e. Replace damaged barrier and obstacles.		
f. Restore communication.		
g. Post OPs that were withdrawn during the engagement.		
h. Resume security and patrolling activities.		
15. Continue to defend.		
a. Force the enemy to withdraw.		
b. Disengage by order of higher headquarters.		
<ul> <li>c. Order the reposition of platoons to alternate or supplementary positions as needed.</li> </ul>		

TASK PERFORMANCE / EVALUATION SUMMARY BLOCK						
ITERATION 1 2 3 4 5 M TOTA					TOTAL	
TOTAL TASK STEPS EVALUATED						
TOTAL TASK STEPS "GO"						
TRAINING STATUS "GO"/"NO-GO"						

<sup>&</sup>quot;\*" indicates a leader task step.

Task Number	Task Title	References
01-3301.02-0011	Defend a Company Position	STP 21-II-MQS
		STP 21-I-MQS
04-3302.01-0003	Conduct a Reconnaissance	STP 21-II-MQS
		STP 21-I-MQS
04-3306.01-0008	Analyze Terrain	STP 21-II-MQS
		STP 21-I-MQS
052-195-3066(SL3)	DIRECT CONSTRUCTION OF	STP 21-24-SMCT
	NONEXPLOSIVE OBSTACLES	
061-283-6003(SL2)	ADJUST INDIRECT FIRE	STP 21-24-SMCT
071-008-0007(SL1)	Engage Targets with an M16A1 or M16A2	STP 21-1-SMCT
	Rifle Using an AN/PAS-13 Series Thermal Sight	
071-010-0006(SL1)	Engage Targets with an M249 Machine Gun	STP 21-1-SMCT
071-010-0000(SE1)	Prepare a Range Card for a Caliber .50 M2	STP 21-1-SMCT
071 022 0010(021)	Machine Gun	OTT ZT TOMOT
071-100-0003(SL1)	Engage Targets with an M4 or M4A1 Carbine	STP 21-1-SMCT
071-311-2130(SL1)	Engage Targets with an M203 Grenade	STP 21-1-SMCT
, ,	Launcher	
071-312-3007(SL1)	Prepare a Range Card for an M60 Machine	STP 21-1-SMCT
074 242 2024(CL4)	Gun	CTD 24 4 CMCT
071-312-3031(SL1)	Engage Targets with an M60 Machine Gun	STP 21-1-SMCT
071-312-4032(SL1)	Prepare a Range Card for an M249 Machine Gun	STP 21-1-SMCT
071-315-2308(SL1)	Engage Targets with an M16A1 or M16A2	STP 21-1-SMCT
	Rifle Using a Night Vision Sight AN/PVS-4	
071-325-4407(SL1)	Employ Hand Grenades	STP 21-1-SMCT

Task Number	Took Title	Deferences
	Task Title	References
071-325-4425(SL1)	Employ an M18A1 Claymore Mine	STP 21-1-SMCT
071-326-0510(SL1)	React to Indirect Fire While Dismounted	STP 21-1-SMCT
071-326-3002(SL1)	React to Indirect Fire While Mounted	STP 21-1-SMCT
071-326-5703(SL1)	Construct Individual Fighting Positions	STP 21-1-SMCT
071-326-5704(SL2)	Supervise Construction of a Fighting Position	STP 21-24-SMCT
071-326-5705(SL2)	Establish an Observation Post	STP 21-24-SMCT
071-326-5775(SL4)	Coordinate with an Adjacent Platoon	STP 21-24-SMCT
071-331-0804(SL1)	Perform Surveillance Without the Aid of	STP 21-1-SMCT
,	Electronic Devices	
071-331-0815(SL1)	Practice Noise, Light, and Litter Discipline	STP 21-1-SMCT
071-410-0019(SL3)	Control Organic Fires	STP 21-24-SMCT
071-430-0002(SL2)	Conduct a Defense by a Squad	STP 21-24-SMCT
071-430-0003(SL3)	Consolidate a Squad Following Enemy	STP 21-24-SMCT
071 400 0000(020)	Contact While in the Defense	011 21 24 OMO1
071-430-0004(SL3)	Reorganize a Squad Following Enemy	STP 21-24-SMCT
07 1-430-0004(SL3)	Contact While in the Defense	31F 21-24-3WC1
071 430 0006(\$1.4)		STD 24 24 SMCT
071-430-0006(SL4)	Conduct a Defense by a Platoon	STP 21-24-SMCT
071-430-0007(SL4)	Consolidate a Platoon Following Enemy	STP 21-24-SMCT
	Contact While in the Defense	
071-430-0008(SL4)	Reorganize a Platoon Following Enemy	STP 21-24-SMCT
	Contact While in the Defense	
071-710-0006(SL1)	Plan Use of Night Vision Devices	STP 21-1-SMCT
081-831-0101(SL2)	REQUEST MEDICAL EVACUATION	STP 21-24-SMCT
081-831-1000(SL1)	EVALUATE A CASUALTY	STP 21-1-SMCT
081-831-1005(SL1)	PERFORM FIRST AID TO PREVENT OR	STP 21-1-SMCT
	CONTROL SHOCK	
081-831-1025(SL1)	PERFORM FIRST AID FOR AN OPEN	STP 21-1-SMCT
` ,	ABDOMINAL WOUND	
081-831-1026(SL1)	PERFORM FIRST AID FOR AN OPEN	STP 21-1-SMCT
,	CHEST WOUND	
081-831-1032(SL1)	PERFORM FIRST AID FOR BLEEDING OF	STP 21-1-SMCT
00.00.1002(02.)	AN EXTREMITY	011 21 1 0m01
081-831-1033(SL1)	PERFORM FIRST AID FOR AN OPEN HEAD	STP 21-1-SMCT
001 001 1000(021)	WOUND	011 21 1 0M01
081-831-1034(SL1)	PERFORM FIRST AID FOR A SUSPECTED	STP 21-1-SMCT
001-031-1034(SE1)	FRACTURE	31F 21-1-3MC1
091 931 1043/51 1)	PERFORM MOUTH-TO-MOUTH	STP 21-1-SMCT
081-831-1042(SL1)		31F 21-1-3MC1
004 024 4046(\$1.4)	RESUSCITATION	CTD 04 4 CMCT
081-831-1046(SL1)	TRANSPORT A CASUALTY	STP 21-1-SMCT
081-831-1054(SL2)	EVACUATE CASUALTIES	STP 21-24-SMCT
101-92Y-0002(SL3)	Plan Tactical Re-Supply Operations	STP 21-24-SMCT
159-200-2020(SL4)	Integrate threat capabilities into mission	STP 21-24-SMCT
	planning.	
191-379-5402(SL4)	PREPARE A PATROL DISTRIBUTION PLAN	STP 21-24-SMCT
191-380-0109(SL4)	PLAN PATROL ACTIVITIES	STP 21-24-SMCT
441-091-2000(SL2)	Defend Against Air Attack (Active)	STP 21-24-SMCT
441-091-3000(SL3)	Supervise the Implementation of Air Defense	STP 21-24-SMCT
	Measures	
805C-PAD-2060(SL2	Report Casualties	STP 21-24-SMCT
805C-PAD-2461(SL2	Maintain Accountability of Personnel (Status	STP 21-24-SMCT
- (- —	Report)	
850-001-2000(SL2)	Employ Accident Prevention Measures and	STP 21-24-SMCT
	Risk Mgt Process	- · - · - · · · · · · ·
	9	

Task Number	Task Title	References
850-001-3001(SL3)	Control Mission Safety Hazard	STP 21-24-SMCT
850-001-4001(SL4)	Integrate Risk Mgt Into Platoon	STP 21-24-SMCT

SUPPORTING COLLECTIVE TASKS: NONE

#### **OPFOR TASKS AND STANDARDS**

TASK: Conduct Raid (34-OPFOR-1009)

**CONDITION:** OPFOR element has occupied an objective rally point and has orders to conduct a raid on a rear area base.

**STANDARD:** Enemy forces were surprised. Assaulted enemy support base and accomplished assigned tasks. Specified equipment and supplies were destroyed. Decisive engagement was avoided. All personnel were withdrawn from the area within the prescribed time. The collected intelligence data satisfied the Priority Intelligence Requirements.

TASK: Conduct Electronic Warfare (34-OPFOR-1012)

**CONDITION:** OPFOR employs collection and direction finding assets (ground and air), to monitor and locate enemy forces.

**STANDARD:** The positions of enemy command, intelligence, and logistics units were located. The locations of the positions were forwarded to OPFOR headquarters. Jamming signals were used against enemy radio receivers. Enemy radio nets were monitored and all information of intelligence value was reported to OPFOR HQ.

TASK: Disrupt Enemy Movement and Operations Using Tactical Nuclear Weapons (34-OPFOR-1002)

**CONDITION:** Orders have been received to use tactical nuclear weapons in the enemy's rear. Key locations have been identified.

**STANDARD:** Tactical nuclear missiles were delivered on target. Movement of equipment and supplies was disrupted or delayed to forward areas. Enemy equipment and supplies were destroyed. A high rate of nuclear casualties was inflicted among enemy troops.

TASK: Conduct Hasty Ambush (34-OPFOR-1003)

**CONDITION:** OPFOR element is moving in a concealed area when an enemy element is reported moving along an adjacent route.

**STANDARD:** The ambush site was prepared before the arrival of enemy element. The enemy force was surprised and casualties were inflicted within the designated kill zone. Delayed enemy march element from reaching its specified destination. Withdrew, on order, within two minutes of ambush initiation. Reported results of mission to headquarters.

**TASK:** Disrupt Friendly Defensive Operations (34-OPFOR-1014)

**CONDITION:** Friendly forces are establishing local defensive positions and obstacles. OPFOR element receives orders to harass and disrupt these efforts. OPFOR has offensive air support and NBC weapons available.

**STANDARD:** OPFOR element located and penetrated friendly positions and caused a halt or disruption in work being completed on defenses.

**TASK:** Disrupt Enemy Movement and Operations Using Persistent and Non-Persistent Chemical Weapons (34-OPFOR-1001)

**CONDITION:** Conventional artillery weapons or aircraft are available to deliver chemical weapons. Routes and key bases in the rear area have been selected.

**STANDARD:** Chemical agents were delivered into targeted areas. The movement of enemy supplies and equipment to forward areas was delayed by disrupting command and control systems. Enemy movement was successfully channeled into predesignated ambush areas. Enemy supplies and equipment were contaminated. A high rate of casualties were inflicted on enemy forces.

**TASK:** Maintain Contact (34-OPFOR-1011)

**CONDITION:** OPFOR element is tactically engaged with enemy base defense forces. Enemy forces are withdrawing under pressure.

**STANDARD:** The enemy forces were engaged decisively. As the enemy withdrew, the unit or force advanced maintaining contact.

**TASK:** Conduct Sniper Operations (34-OPFOR-1005)

**CONDITION:** OPFOR element has received a sniper mission from headquarters. Snipers are assigned missions in the enemy rear area along major supply routes and near support sites.

**STANDARD:** Infiltrated enemy area of operations and set up a well concealed location. Vehicle drivers or personnel on foot were engaged with short bursts of semiautomatic fire. Selected targets were killed or wounded. Prevented position from being discovered and evacuated the area without being detected. Results of the operation were reported to OPFOR headquarters.

TASK: Attack (34-OPFOR-1010)

**CONDITION:** Enemy rear area support base has been located. PIR's and other intelligence requirements have been obtained by OPFOR patrols. Element has automatic and anti-armor weapons, and light mortars. Element is approximately the size of two platoons.

**STANDARD:** An attack plan was developed. An attack was initiated using a scheme of maneuver that exploited enemy flanks, gaps, and weaknesses. Covered and concealed routes were used to approach enemy areas. Employed indirect fire to support attack. Penetrated enemy defenses. Destroyed equipment and supplies, inflicted casualties, isolated the support base, and blocked reinforcements. The enemy unit was forced to displace.

TASK: Conduct Air Attacks (34-OPFOR-1006)

**CONDITION:** OPFOR elements in the rear area have forwarded the coordinates of enemy facilities/elements. OPFOR aircraft have been dispatched to attack enemy installations or convoys.

**STANDARD:** Support sites, command and control facilities, and/or convoys were located. Attack runs on designated targets were conducted. Enemy equipment, supplies, and vehicles were destroyed and enemy personnel were killed.

**ELEMENTS: COMPANY HEADQUARTERS** 

COMPANY SVC SPT PLT HQ CE/IEW MAINT PLT HQ ANAL & CTRL ELEM HQ

TASK: Defend Unit Position (07-3-C212.34-0001)

(FM 7-8) (FM 7-7) (FM 7-70)

ITERATION: 1 2 3 4 5 M (Circle)

COMMANDER/LEADER ASSESSMENT: T P U (Circle)

CONDITIONS: The platoon occupies prepared defensive positions. Intelligence reports indicate small

opposing force elements have been sighted in the operational area and patrols have increased in sector. Opposing force attacks the platoon. Some iterations of this task should be performed in MOPP4.

**TASK STANDARDS:** Main defensive positions are not over ran by opposing force. The platoon denied enemy penetration of the defensive positions and engaged attacking units forcing enemy withdrawal.

TASK STEPS AND PERFORMANCE MEASURES	GO	NO-GO
Observation post (OP) personnel detect and correctly identify enemy.     a. Report enemy activity before main body is engaged.     b. Report using "size, activity, location, unit, time, and equipment" format.		
<ul> <li>2. Alert unit personnel and occupy fighting positions.</li> <li>a. Actuate alert plan in accordance with unit tactical standing operating procedures.</li> <li>b. Occupy fighting positions within one minute of initial warning.</li> </ul>		
* 3. Report enemy contact.  a. Report enemy contact using "size, activity, location, unit, time, and equipment" format to company headquarters within one minute of contact.  b. Render additional situation reports as situation changes.		
<ul><li>4. OP personnel return to unit's position.</li><li>a. Use covered and concealed routes back to defensive position.</li><li>b. Do not become decisively engaged.</li></ul>		
<ul> <li>* 5. Request indirect fire and/or close air support if available and applicable.</li> <li>a. Initiate call for fire procedure within one minute of target acquisition.</li> <li>b. Adjust fire within 30 seconds of round impact.</li> </ul>		
<ul> <li>6. React to enemy.</li> <li>a. Execute obstacle plan in accordance with the OPORD/FRAGO (for example: detonate demolitions, detonate claymore mines on order, or trigger line).</li> <li>b. Fire organic weapons as enemy comes into range or as ordered.</li> <li>c. Control distribution and rate of fire to ensure a continuous volume of effective fire is placed on the enemy.</li> <li>d. Reposition vehicles, squads, and individuals to alternate and supplementary positions using covered and concealed routes, as needed.</li> <li>e. Initiate final protective fires, if required.</li> <li>f. Direct counterattacks of reserves to eject enemy penetrations, if required.</li> <li>g. Defend position until enemy is repelled or receives orders from higher headquarters to disengage .</li> </ul>		

TASK STEPS AND PERFORMANCE MEASURES	GO	NO-GO
h. Sustain no friendly casualties due to friendly fire.		
7. React to indirect fire.		
a. Initiate alert by any member yelling, "Incoming." Also alert subordinate		
elements by other communications means available.		
b. Seek protection under the overhead cover of fighting positions. If in open,		
personnel move to fighting position or out of area. c. Move vehicles out of impact area to alternate positions if applicable.		
c. Nove vehicles out of impact area to alternate positions if applicable.		
* 8. Reorganize the platoon.		
a. Reestablish unit chain of command.		
b. Submit situation report to company commander.		
<ul><li>c. Cross levels unit to fill critical positions caused by casualties.</li><li>d. Redistribute ammunition.</li></ul>		
e. Reoccupy OPs, key weapons, and positions immediately.		
f. Treat and evacuate casualties as necessary.		
g. Submit casualty reports.		
h. Update personnel roster.		
i. Process Enemy Prisoners of War/captured materials.		
* 9. Consolidate platoon.		
a. Reposition OPs.		
b. Reestablish communication with elements.		
c. Reposition personnel.		
d. Reassign sectors of fire to cover all gaps.		
e. Implement sleep/alert plan.		
10. Continue mission.		
a. Continue as soon as tactical situation permits.		
b. Continue on orders from company commander.		Ì

TASK PERFORMANCE / EVALUATION SUMMARY BLOCK							
						TOTAL	
TOTAL TASK STEPS EVALUATED							
TOTAL TASK STEPS "GO"							
TRAINING STATUS "GO"/"NO-GO"							

<sup>&</sup>quot;\*" indicates a leader task step.

Task Number	Task Title	References
061-283-6003(SL2)	ADJUST INDIRECT FIRE	STP 21-24-SMCT
071-008-0007(SL1)	Engage Targets with an M16A1 or M16A2 Rifle Using an AN/PAS-13 Series Thermal Sight	STP 21-1-SMCT
071-010-0006(SL1)	Engage Targets with an M249 Machine Gun	STP 21-1-SMCT
071-022-0015(SL1)	Prepare a Range Card for a Caliber .50 M2 Machine Gun	STP 21-1-SMCT
071-100-0003(SL1)	Engage Targets with an M4 or M4A1 Carbine	STP 21-1-SMCT
071-311-2130(SL1)	Engage Targets with an M203 Grenade Launcher	STP 21-1-SMCT

Task Number	Task Title	References
071-312-4032(SL1)	Prepare a Range Card for an M249 Machine Gun	STP 21-1-SMCT
071-313-3454(SL1)	Engage Targets with a Caliber .50 M2 Machine Gun	STP 21-1-SMCT
071-315-2308(SL1)	Engage Targets with an M16A1 or M16A2 Rifle Using a Night Vision Sight AN/PVS-4	STP 21-1-SMCT
071-325-4407(SL1)	Employ Hand Grenades	STP 21-1-SMCT
071-325-4425(SL1)	Employ an M18A1 Claymore Mine	STP 21-1-SMCT
071-326-0510(SL1)	React to Indirect Fire While Dismounted	STP 21-1-SMCT
071-326-0511(SL1)	React to Flares	STP 21-1-SMCT
071-326-3002(SL1)	React to Indirect Fire While Mounted	STP 21-1-SMCT
071-326-5502(SL2)	Issue a Fragmentary Order	STP 21-24-SMCT
071-326-5505(SL2)	Issue an Oral Operation Order	STP 21-24-SMCT
071-326-5703(SL1)	Construct Individual Fighting Positions	STP 21-1-SMCT
071-326-5704(SL2)	Supervise Construction of a Fighting Position	STP 21-24-SMCT
071-326-5705(SL2)	Establish an Observation Post	STP 21-24-SMCT
071-326-5775(SL4)	Coordinate with an Adjacent Platoon	STP 21-24-SMCT
071-410-0002(SL1)	React to Direct Fire While Mounted	STP 21-1-SMCT
071-430-0002(SL2)	Conduct a Defense by a Squad	STP 21-24-SMCT
071-430-0003(SL3)	Consolidate a Squad Following Enemy Contact While in the Defense	STP 21-24-SMCT
071-430-0004(SL3)	Reorganize a Squad Following Enemy Contact While in the Defense	STP 21-24-SMCT
071-430-0006(SL4)	Conduct a Defense by a Platoon	STP 21-24-SMCT
071-430-0007(SL4)	Consolidate a Platoon Following Enemy Contact While in the Defense	STP 21-24-SMCT
071-430-0008(SL4)	Reorganize a Platoon Following Enemy Contact While in the Defense	STP 21-24-SMCT
805C-PAD-2060(SL2	Report Casualties	STP 21-24-SMCT
850-001-2000(SL2)	Employ Accident Prevention Measures and Risk Mgt Process	STP 21-24-SMCT
850-001-3001(SL3)	Control Mission Safety Hazard	STP 21-24-SMCT
850-001-4001(SL4)	Integrate Risk Mgt Into Platoon	STP 21-24-SMCT

### SUPPORTING COLLECTIVE TASKS: NONE

## **OPFOR TASKS AND STANDARDS**

TASK: Conduct Raid (34-OPFOR-1009)

**CONDITION:** OPFOR element has occupied an objective rally point and has orders to conduct a raid on a rear area base.

**STANDARD:** Enemy forces were surprised. Assaulted enemy support base and accomplished assigned tasks. Specified equipment and supplies were destroyed. Decisive engagement was avoided. All personnel were withdrawn from the area within the prescribed time. The collected intelligence data satisfied the Priority Intelligence Requirements.

TASK: Attack (34-OPFOR-1010)

**CONDITION:** Enemy rear area support base has been located. PIR's and other intelligence requirements have been obtained by OPFOR patrols. Element has automatic and anti-armor weapons, and light mortars. Element is approximately the size of two platoons.

**STANDARD:** An attack plan was developed. An attack was initiated using a scheme of maneuver that exploited enemy flanks, gaps, and weaknesses. Covered and concealed routes were used to approach enemy areas. Employed indirect fire to support attack. Penetrated enemy defenses. Destroyed equipment and supplies, inflicted casualties, isolated the support base, and blocked reinforcements. The enemy unit was forced to displace.

TASK: Conduct Air Attacks (34-OPFOR-1006)

**CONDITION:** OPFOR elements in the rear area have forwarded the coordinates of enemy facilities/elements. OPFOR aircraft have been dispatched to attack enemy installations or convoys.

**STANDARD:** Support sites, command and control facilities, and/or convoys were located. Attack runs on designated targets were conducted. Enemy equipment, supplies, and vehicles were destroyed and enemy personnel were killed.

TASK: Gather Intelligence (34-OPFOR-1008)

**CONDITION:** OPFOR elements, operating in the rear area, are planning attacks on enemy bases. Information is needed before plans are finalized.

**STANDARD:** All Priority Intelligence Requests and other intelligence requirements were identified. Passed through any outpost, defensive wire, or warning device undetected. Moved to an observation point that offered cover and concealment and was close enough to gather required information. Gathered data which answered intelligence requirements. Withdrew from area undetected. All information of value was reported to OPFOR headquarters.

TASK: Disrupt Enemy Movement and Operations Using Tactical Nuclear Weapons (34-OPFOR-1002)

**CONDITION:** Orders have been received to use tactical nuclear weapons in the enemy's rear. Key locations have been identified.

**STANDARD:** Tactical nuclear missiles were delivered on target. Movement of equipment and supplies was disrupted or delayed to forward areas. Enemy equipment and supplies were destroyed. A high rate of nuclear casualties was inflicted among enemy troops.

TASK: Conduct Aerial Reconnaissance (34-OPFOR-1007)

**CONDITION:** OPFOR HQ requires intelligence on the location and identification of enemy elements. Aircraft is dispatched to take photographs and conduct a visual inspection of enemy area.

**STANDARD:** Located and photographed enemy positions in assigned sectors, to include: support and storage bases and command and control facilities. Visual checks were conducted when possible. The enemy was not engaged. Priority Intelligence Requests and other Information Requirements were reported to OPFOR HQ.

**TASK:** Disrupt Enemy Movement and Operations Using Persistent and Non-Persistent Chemical Weapons (34-OPFOR-1001)

**CONDITION:** Conventional artillery weapons or aircraft are available to deliver chemical weapons. Routes and key bases in the rear area have been selected.

**STANDARD:** Chemical agents were delivered into targeted areas. The movement of enemy supplies and equipment to forward areas was delayed by disrupting command and control systems. Enemy movement was successfully channeled into predesignated ambush areas. Enemy supplies and equipment were contaminated. A high rate of casualties were inflicted on enemy forces.

**TASK:** Disrupt Friendly Defensive Operations (34-OPFOR-1014)

**CONDITION:** Friendly forces are establishing local defensive positions and obstacles. OPFOR element receives orders to harass and disrupt these efforts. OPFOR has offensive air support and NBC weapons available.

**STANDARD:** OPFOR element located and penetrated friendly positions and caused a halt or disruption in work being completed on defenses.

TASK: Maintain Contact (34-OPFOR-1011)

**CONDITION:** OPFOR element is tactically engaged with enemy base defense forces. Enemy forces are withdrawing under pressure.

**STANDARD:** The enemy forces were engaged decisively. As the enemy withdrew, the unit or force advanced maintaining contact.

TASK: Conduct Sniper Operations (34-OPFOR-1005)

**CONDITION:** OPFOR element has received a sniper mission from headquarters. Snipers are assigned missions in the enemy rear area along major supply routes and near support sites.

**STANDARD:** Infiltrated enemy area of operations and set up a well concealed location. Vehicle drivers or personnel on foot were engaged with short bursts of semiautomatic fire. Selected targets were killed or wounded. Prevented position from being discovered and evacuated the area without being detected. Results of the operation were reported to OPFOR headquarters.

TASK: Conduct Electronic Warfare (34-OPFOR-1012)

**CONDITION:** OPFOR employs collection and direction finding assets (ground and air), to monitor and locate enemy forces.

**STANDARD:** The positions of enemy command, intelligence, and logistics units were located. The locations of the positions were forwarded to OPFOR headquarters. Jamming signals were used against enemy radio receivers. Enemy radio nets were monitored and all information of intelligence value was reported to OPFOR HQ.

**ELEMENTS: SVC SPT PLT HQ** 

CE/IEW MAINT PLT HQ

**COMPANY** 

COMPANY HEADQUARTERS ANAL & CTRL ELEM HQ

**TASK:** Establish Unit Defense (07-3-C219.34-0001)

(FM 7-8) (FM 7-7) (FM 7-70)

ITERATION: 1 2 3 4 5 M (Circle)

COMMANDER/LEADER ASSESSMENT: T P U (Circle)

**CONDITIONS:** The platoon has received an operations order/fragmentary order with a mission to occupy part of a larger unit's defensive sector or is isolated and must provide its own security/defense. The platoon may be opposed by as much as a motorized rifle company. Some iterations of this task are performed in mission oriented protective posture-4 (MOPP-4). Some iterations of this task should be performed in MOPP4.

**TASK STANDARDS:** The platoon completed all preparations for the defense not later than the time specified in the order and was not surprised by the enemy. The time required to prepare is increased when conducting this task in mission oriented protective posture-4.

TASK STEPS AND PERFORMANCE MEASURES	GO	NO-GO
<ul> <li>* 1. Perform a reconnaissance of the tentative defensive position.</li> <li>a. Search area to ensure it is free of enemy, mines, and booby traps.</li> <li>b. Establish local security.</li> <li>c. Survey area for nuclear, biological, and chemical contamination.</li> <li>d. Designate sectors and general locations for operations, vehicles, automatic weapons, and antiarmor weapons based on mission, equipment, terrain, troops-time and civilian considerations.</li> </ul>		
<ul> <li>2. Designated security or Observation Post (OP) team[s] move to assigned position[s].</li> <li>* NOTE: At night, the designation of positions must be more exact than during daylight. Leaders may reconnoiter the area first, position the OPs, and then have the guides bring other members into position. <ul> <li>a. Emplace the chemical alarm system within five minutes of occupying the observation post.</li> <li>b. Position the OP within range of supporting small-arms fire.</li> <li>c. Provide cover and concealment for OP personnel.</li> <li>d. Designate covered and concealed routes to and from OP(s).</li> <li>e. Establish communications from the OP to unit command post (primary means should be wire; supplemented by messenger and radio).</li> <li>f. Disseminate locations of all friendly personnel in sector.</li> </ul> </li> </ul>		
<ul> <li>* 3. Designate targets to support OP(s). <ul> <li>a. Identify Target Reference Points.</li> <li>b. Include OP targets within fire plan.</li> </ul> </li> <li>4. OP team(s) provides early warning. <ul> <li>a. Provide continuous early warning out to a range that warns of enemy observation, direct fire, or assault on the main body.</li> <li>b. Detect all enemy activity within the vicinity of the unit position.</li> <li>c. Adjust illumination or high explosive rounds on enemy targets.</li> </ul> </li> </ul>		

TASK STEPS AND PERFORMANCE MEASURES	GO	NO-GO
<ul> <li>d. Emplace expedient early warning devices before dark, if possible.</li> <li>e. Demonstrate correct use of current challenge and password.</li> <li>f. Select alternate OP sites when required due to changing visibility or enemy activity.</li> </ul>		
<ul> <li>* 5. Designates primary, alternate, and supplementary fighting positions for key weapons/vehicles, while emplacing the rest of the platoon.</li> <li>a. Position machine guns to obtain grazing fire along the most likely dismounted avenue of approach.</li> <li>b. Position antiarmor weapons to cover likely armor avenues of approach or assigned engagement area.</li> <li>c. Ensure positions are mutually supporting along armor and dismounted infantry avenues of approach.</li> <li>d. Position M203 grenade launchers to cover dead space in terrain outside hand-grenade range.</li> </ul>		
<ul> <li>* 6. Place fighting positions to engage targets in designated sectors of fire covering the most dangerous avenues of approach first.</li> <li>a. Determine sector of fire based on the type and range of the weapon.</li> <li>b. Assign all personnel to a fighting position.</li> </ul>		
<ul> <li>* 7. Coordinate/contact adjacent units.</li> <li>a. Establish boundary responsibilities.</li> <li>b. Discover and eliminate any gaps in defensive sector.</li> <li>c. Ensure observation and fires overlap.</li> </ul>		
8. Occupy defensive position.  * NOTE: Establish task priorities. Normally these are in the unit standing operating procedures, but can be modified as needed (based on mission, equipment, terrain, troops-time and civilian considerations) by the platoon leader or the company commander.  a. Physically occupy assigned positions.  b. Physically reconnoiter in front of each position to become familiar with the terrain, locate dead space, and to view the terrain from the enemy perspective.		
<ul> <li>c. Prepare and forward crew-served weapons range cards to the squad leader within 15 minutes of positioning.</li> <li>d. Install aiming stakes.</li> <li>e. Clear fields of fire.</li> <li>f. Emplace obstacles in accordance with company obstacle plan.</li> <li>g. Dig fighting positions to armpit depth with 18 inches of parapet.</li> </ul>		
<ul> <li>h. Construct overhead cover for fighting position.</li> <li>i. Camouflage positions/vehicles from aerial and ground observation. Ensure fighting positions cannot be detected from a distance of more than 35 meters from the front of the position.</li> <li>j. Stockpile ammunition, food, and water.</li> <li>k. Construct alternate and supplementary positions.</li> <li>l. Ensure all platoon members know the platoon command post location.</li> </ul>		
<ul> <li>* 9. The fire support team or forward observer plans for the employment of indirect fires.</li> <li>a. Plan fires along enemy avenues of approach.</li> <li>b. Plan fires at known or likely enemy positions.</li> <li>c. Plan final protective fires.</li> <li>d. Register and adjust target reference points (if available and the situation permits).</li> </ul>		

TASK STEPS AND PERFORMANCE MEASURES	GO	NO-GO
<ul> <li>10. The radio telephone operator establishes communications.</li> <li>a. Use wire as primary communications if available.</li> <li>b. Ensure platoon/company command post has communications with operations, higher and subordinate leaders, adjacent units, and fire support.</li> <li>c. Conduct periodic communications checks to ensure all communications are operational.</li> <li>d. Plan and provide alternate means of communications.</li> </ul>		
*11. Prepare sector sketch.  a. Identify the main terrain features and the range to them.  b. Identify location of squad fighting positions.  c. Indicate primary and secondary sectors of fire for each position.  d. Identify the weapon type and the fire control measures for each position (final protective fire, principal direction of fire, final protective line).  e. Identify location of OPs and squad leader's position.  f. Mark dead space on sketch.  g. Identify location of obstacles.  h. Indicate direction of north.  i. Forward a copy of the sector sketch to the platoon leader within 30 minutes of being assigned a sector.		
<ul> <li>*12. Prepare a platoon sector sketch.</li> <li>a. Indicate the platoon sector or engagement area.</li> <li>b. Denote squad positions (primary, alternate, and supplementary) and sectors of fire.</li> <li>c. Indicate locations of vehicles, antiarmor, and automatic weapons positions with the primary sectors of fire, final protective line, or principal direction of fire for primary vehicle weapons system, automatic weapons, and target reference points.</li> <li>d. Identify location of OPs and patrol routes [if any have been planned].</li> <li>e. Indicate maximum engagement lines for primary weapon systems.</li> <li>f. Identify location of indirect fire targets and final protective fires (if any have been allocated).</li> <li>g. Indicate direction of north.</li> <li>h. Place unit identification up to company level.</li> <li>i. Indicate date-time group.</li> <li>j. Identify position of the platoon command post.</li> <li>k. Forward a copy of the platoon sketch to the company commander within one hour of assigning squad leaders sectors.</li> </ul>		
<ul><li>13. Continue to improve defensive positions.</li><li>a. Improve in accordance with standing operating procedures work priorities.</li><li>b. Improve as directed by higher headquarters.</li></ul>		

TASK PERFORMANCE / EVALUATION SUMMARY BLOCK							
ITERATION	1	2	3	4	5	M	TOTAL
TOTAL TASK STEPS EVALUATED							
TOTAL TASK STEPS "GO"							
TRAINING STATUS "GO"/"NO-GO"							

<sup>&</sup>quot;\*" indicates a leader task step.

Task Number	Task Title	References
052-191-1361(SL1)	CAMOUFLAGE YOURSELF AND YOUR INDIVIDUAL EQUIPMENT	STP 21-1-SMCT
052-191-1362(SL1)	CAMOUFLAGE EQUIPMENT	STP 21-1-SMCT
052-195-3066(SL3)	DIRECT CONSTRUCTION OF NONEXPLOSIVE OBSTACLES	STP 21-24-SMCT
061-283-6003(SL2)	ADJUST INDIRECT FIRE	STP 21-24-SMCT
071-022-0015(SL1)	Prepare a Range Card for a Caliber .50 M2 Machine Gun	STP 21-1-SMCT
071-030-0002(SL1)	Prepare a Range Card for an MK19 Machine Gun	STP 21-1-SMCT
071-312-4032(SL1)	Prepare a Range Card for an M249 Machine Gun	STP 21-1-SMCT
071-325-4407(SL1)	Employ Hand Grenades	STP 21-1-SMCT
071-325-4425(SL1)	Employ an M18A1 Claymore Mine	STP 21-1-SMCT
071-326-0513(SL1)	Select Temporary Fighting Positions	STP 21-1-SMCT
071-326-5703(SL1)	Construct Individual Fighting Positions	STP 21-1-SMCT
071-326-5704(SL2)	Supervise Construction of a Fighting Position	STP 21-24-SMCT
071-326-5705(SL2)	Establish an Observation Post	STP 21-24-SMCT
071-326-5775(SL4)	Coordinate with an Adjacent Platoon	STP 21-24-SMCT
071-331-0804(SL1)	Perform Surveillance Without the Aid of Electronic Devices	STP 21-1-SMCT
071-430-0002(SL2)	Conduct a Defense by a Squad	STP 21-24-SMCT
071-430-0006(SL4)	Conduct a Defense by a Platoon	STP 21-24-SMCT
071-710-0006(SL1)	Plan Use of Night Vision Devices	STP 21-1-SMCT
071-720-0015(SL3)	Conduct an Area Reconnaissance by a Platoon	STP 21-24-SMCT
113-600-2001(SL1)	Communicate Via a Tactical Telephone	STP 21-1-SMCT
159-200-2020(SL4)	Integrate threat capabilities into mission planning.	STP 21-24-SMCT
191-380-0109(SL4)	PLAN PATROL ACTIVITIES	STP 21-24-SMCT
850-001-2000(SL2)	Employ Accident Prevention Measures and Risk Mgt Process	STP 21-24-SMCT
850-001-3001(SL3)	Control Mission Safety Hazard	STP 21-24-SMCT
850-001-4001 (SL4)	Integrate Risk Mgt Into Platoon	STP 21-24-SMCT

## SUPPORTING COLLECTIVE TASKS: NONE

### **OPFOR TASKS AND STANDARDS**

TASK: Conduct Raid (34-OPFOR-1009)

**CONDITION:** OPFOR element has occupied an objective rally point and has orders to conduct a raid on a rear area base.

**STANDARD:** Enemy forces were surprised. Assaulted enemy support base and accomplished assigned tasks. Specified equipment and supplies were destroyed. Decisive engagement was avoided. All personnel were withdrawn from the area within the prescribed time. The collected intelligence data satisfied the Priority Intelligence Requirements.

TASK: Gather Intelligence (34-OPFOR-1008)

**CONDITION:** OPFOR elements, operating in the rear area, are planning attacks on enemy bases. Information is needed before plans are finalized.

**STANDARD:** All Priority Intelligence Requests and other intelligence requirements were identified. Passed through any outpost, defensive wire, or warning device undetected. Moved to an observation point that offered cover and concealment and was close enough to gather required information. Gathered data which answered intelligence requirements. Withdrew from area undetected. All information of value was reported to OPFOR headquarters.

TASK: Disrupt Enemy Movement and Operations Using Tactical Nuclear Weapons (34-OPFOR-1002)

**CONDITION:** Orders have been received to use tactical nuclear weapons in the enemy's rear. Key locations have been identified.

**STANDARD:** Tactical nuclear missiles were delivered on target. Movement of equipment and supplies was disrupted or delayed to forward areas. Enemy equipment and supplies were destroyed. A high rate of nuclear casualties was inflicted among enemy troops.

TASK: Conduct Aerial Reconnaissance (34-OPFOR-1007)

**CONDITION:** OPFOR HQ requires intelligence on the location and identification of enemy elements. Aircraft is dispatched to take photographs and conduct a visual inspection of enemy area.

**STANDARD:** Located and photographed enemy positions in assigned sectors, to include: support and storage bases and command and control facilities. Visual checks were conducted when possible. The enemy was not engaged. Priority Intelligence Requests and other Information Requirements were reported to OPFOR HQ.

**TASK:** Disrupt Enemy Movement and Operations Using Persistent and Non-Persistent Chemical Weapons (34-OPFOR-1001)

**CONDITION:** Conventional artillery weapons or aircraft are available to deliver chemical weapons. Routes and key bases in the rear area have been selected.

**STANDARD:** Chemical agents were delivered into targeted areas. The movement of enemy supplies and equipment to forward areas was delayed by disrupting command and control systems. Enemy movement was successfully channeled into predesignated ambush areas. Enemy supplies and equipment were contaminated. A high rate of casualties were inflicted on enemy forces.

**TASK:** Maintain Contact (34-OPFOR-1011)

**CONDITION:** OPFOR element is tactically engaged with enemy base defense forces. Enemy forces are withdrawing under pressure.

**STANDARD:** The enemy forces were engaged decisively. As the enemy withdrew, the unit or force advanced maintaining contact.

TASK: Attack (34-OPFOR-1010)

**CONDITION:** Enemy rear area support base has been located. PIR's and other intelligence requirements have been obtained by OPFOR patrols. Element has automatic and anti-armor weapons, and light mortars. Element is approximately the size of two platoons.

**STANDARD:** An attack plan was developed. An attack was initiated using a scheme of maneuver that exploited enemy flanks, gaps, and weaknesses. Covered and concealed routes were used to approach enemy areas. Employed indirect fire to support attack. Penetrated enemy defenses. Destroyed equipment and supplies, inflicted casualties, isolated the support base, and blocked reinforcements. The enemy unit was forced to displace.

**ELEMENTS: COMPANY HEADQUARTERS** 

COMPANY SVC SPT PLT HQ CE/IEW MAINT PLT HQ ANAL & CTRL ELEM HQ

**TASK:** Conduct Assembly Area Activities (17-2-2000.34-0001)

ITERATION: 1 2 3 4 5 M (Circle)

COMMANDER/LEADER ASSESSMENT: T P U (Circle)

**CONDITIONS:** The company/troop receives an OPORD/FRAGO directing it to occupy an assembly area, either independently or as part of a larger unit, in preparation for follow-on missions. The order and/or unit standing operating procedures specify required assembly area activities, readiness condition levels, and priorities of work. Contact is not expected. Some iterations of this task should be performed in MOPP4.

**TASK STANDARDS:** The company/troop entered the assembly area without stopping or blocking the route of march, established local security, and maintained appropriate readiness condition levels. The unit performed all specified assembly area procedures and executed priorities of work as specified in the OPORD/FRAGO/SOP or by the commander. If available, the troop uses digital equipment to accomplish the mission. No friendly unit suffered casualties or equipment damage as a result of fratricide.

TASK STEPS AND PERFORMANCE MEASURES	GO	NO-GO
* 1. Commander designates and briefs quartering party personnel.  a. Assigns quartering party personnel in accordance with higher commander's guidance, SOP, and/or tactical requirements.  NOTE: The quartering party leader is usually the troop 1SG, a platoon sergeant, or the senior platoon leader.  b. Briefs quartering party leader on the following:  (1) Location, boundaries, and orientation of assembly area; (2) Designated platoon areas; (3) Designated tactical command post and support element areas (4) Designated entrances/exits of assembly area; (5) Route the main body will take to assembly area; (6) Tentative arrival time of unit at release point; (7) Order of march the unit will be in when it reaches release point (if moving as part of larger element); (8) Additional equipment/personnel needed to conduct quartering party activities in accordance with OPORD/mission, enemy, terrain, troops, time available, and civilian considerations (METT-TC)/higher commander's guidance, if necessary; (9) Coordination requirements with higher unit's quartering party leader (if conducting quartering party activities as part of a higher unit quartering party); (10) Time and composition of last known enemy activity along route or in tentative assembly area; (11) Known friendly activity along route or in tentative assembly area.		
<ul> <li>* 2. Quartering party leader assembles, briefs, and inspects quartering party personnel.</li> <li>a. Assembles required personnel in accordance with OPORD, METT-TC, or commander's guidance.</li> </ul>		

TASK STEPS AND PERFORMANCE MEASURES	GO	NO-GO
<ul><li>b. Briefs quartering party personnel on mission.</li><li>c. Inspects quartering party personnel and equipment.</li></ul>		
* 3. Quartering party leader coordinates with higher unit quartering party leader, as necessary.		
NOTE: Quartering party should include nuclear, biological, and chemical reconnaissance assets/equipment to conduct assessment of proposed assembly area.		
Quartering party moves to assembly area site.		
* 5. Quartering party leader reports arrival at assembly area (FM voice/digital).		
<ul> <li>6. Quartering party conducts quartering party activities.</li> <li>a. Reconnoiters area for suitability in accordance with commander's guidance or METT-TC, ensuring, ideally, the site provides: <ol> <li>(1) Concealment from air and ground observation;</li> <li>(2) Cover from direct fire;</li> <li>(3) Space for dispersion of vehicles, personnel, and equipment;</li> <li>(4) Entrances, exits, and an internal roadway that provides two way vehicle movement, a firm road surface, and good drainage.</li> <li>b. Organizes and improves area in accordance with commander's guidance and METT-TC.</li> <li>(1) Selects and marks vehicle positions.</li> <li>(2) Improves and marks entrances and exits, as necessary.</li> </ol> </li></ul>		
<ul> <li>(3) Reduces and/or marks obstacles within capabilities.</li> <li>c. Emplaces manned observation posts, electronic surveillance equipment, and nuclear, biological, and chemical detection equipment, as necessary.</li> <li>d. Makes initial contact with local residents, as necessary.</li> <li>e. Posts guides at release point or entrance to assembly area.</li> </ul>		
<ul> <li>7. Unit arrives at and conducts initial occupation of assembly area.</li> <li>a. Clears release point without stopping.</li> <li>b. Follows directions from guides and moves into designated vehicle positions.</li> <li>c. Orients weapons systems to cover tentative sectors of responsibility.</li> <li>d. Reports initial occupation to higher headquarters (FM voice/digital).</li> </ul>		
* 8. Commander initiates assembly area activities.  a. Reviews organization and suitability of assembly area with quartering party leader.		
<ul> <li>b. Checks suitability of command post location.</li> <li>c. Ensures overlapping observation and direct fire coverage.</li> <li>NOTE: 360-degree observation and direct fire weapons coverage is mandatory if the unit is occupying the assembly area by itself.</li> <li>d. Directs platoon leaders to prepare platoon fire plans.</li> <li>e. Coordinates indirect fire support.</li> </ul>		
f. Determines and implements priorities of work. g. Reconnoiters routes of withdrawal. h. Directs platoon leaders to compile and submit platoon situation reports. i. Coordinates with adjacent units (if any) to ensure there is overlapping observation and direct fire weapons coverage of area. j. Establishes mounted and dismounted observation posts, as necessary. k. Establishes security at entrances and exits to assembly area, as necessary. l. Establishes dismounted patrols, as necessary. m. Directs emplacement of hasty obstacles and sensors to reduce dead space, as necessary.		

TASK STEPS AND PERFORMANCE MEASURES	GO	NO-GO
n. Directs emplacement of biological and chemical alarms and platoon early warning systems.  o. Directs camouflaging of vehicles and equipment. p. Establishes communications security in accordance with OPORD/SOP/higher commander's guidance.  NOTE: This may include employment of digital systems, wire communications, or use of low power on SINCGARS radios. q. Establishes noise, light, and litter discipline. r. Establishes readiness condition (REDCON) level in accordance with OPORD/METT-TC/higher commander's guidance. (1) RECON-1 (full alert).  NOTE: A period of maximum preparedness, REDCON-1 ensures all crewmen are alert and prepared for action immediately. Vehicles are loaded and secured, and weapons are manned. Digital link up, if applicable, is complete. Vehicles are ready to move immediately, with engines running and observation posts pulled in.		
OR (2) REDCON-2 (full alert).  NOTE: Equipment is stowed. Digital link up, if applicable, is complete. Platoon vehicles and weapons are manned. Observation posts and chemical alarms are pulled in. Engines are off. All vehicles are ready to move within 15 minutes of notification.		
OR  (3) REDCON-3 (reduced alert).  NOTE: Fifty percent of each crew stands down for feeding, rest, maintenance, or troop leading procedures. Remaining personnel man vehicles, weapons, and observation posts; monitor radios; and continue with assembly area procedures. Digital link within unit is maintained. Vehicles are ready to move within 30 minutes of notification.		
OR  (4) REDCON-4 (minimum alert).  NOTE: One man per vehicle monitors radios/phones; remainder of each crew stands down for feeding, rest, maintenance, or troop leading procedures. One vehicle per platoon has crew served weapons manned. Digital link is maintained with platoon leaders/platoon sergeants, as applicable. Observation posts are manned. Vehicles are ready to move within 1 hour of notification.		
* 9. Commander reports establishment of assembly area to higher headquarters and submits consolidated situation report (FM voice or digital).		
<ul> <li>*10. Commander prepares troop fire plan.</li> <li>a. Develops troop fire plan using platoon fire plans and information from higher headquarters and adjacent units.</li> <li>b. Ensures fire plan affords overlapping sectors of observation and fire (including supporting fires) within the unit and with adjacent units.</li> <li>c. Sends copy of fire plan to the higher headquarters commander (messenger/digital).</li> </ul>		
<ul> <li>11. Unit conducts priorities of work.</li> <li>a. Establishes and maintains security in accordance with commander's guidance, OPORD/FRAGO, and/or unit SOP.</li> <li>b. Performs necessary vehicle and equipment maintenance procedures including the following:</li> </ul>		

TASK STEPS AND PERFORMANCE MEASURES	GO	NO-GO
<ol> <li>(1) Reports equipment deficiencies through the platoon sergeant to the 1SG/supply sergeant, organizational maintenance personnel, and/or higher echelon maintenance personnel;</li> <li>(2) Within capabilities, recovers or evacuates damaged vehicles and equipment;</li> <li>(3) Performs emergency repairs and operator maintenance, as necessary;</li> <li>(4) Performs and/or assists with scheduled maintenance.</li> <li>c. Coordinates and conducts resupply, including refueling and rearmament.</li> <li>d. Develops and implements sleep plan.</li> </ol>		
<ul> <li>12. Unit performs field sanitation operations, as required.</li> <li>a. Maintains adequate supply of potable water.</li> <li>b. Establishes latrines and hand washing facilities.</li> <li>c. Performs personal hygiene activities.</li> <li>d. If a dining facility section is present, establishes mess facilities and ensures safe food preparation, storage, and disposal.</li> </ul>		
<ul> <li>13. Unit continues to improve the assembly area, as necessary.</li> <li>a. Improves camouflage.</li> <li>b. Improves positions for survivability.</li> <li>c. Clears fields of fire.</li> <li>d. Emplaces obstacles and barriers.</li> <li>e. Continues liaison with locals, as necessary.</li> </ul>		
<ul> <li>14. Unit prepares to depart the assembly area.</li> <li>a. Conducts police call to ensure no equipment, supplies, or other items of tactical or intelligence value are left behind.</li> <li>b. Troop commander progressively increases readiness levels, as required, based on higher commander's guidance or SOP.</li> </ul>		

TASK PERFORMANCE / EVALUATION SUMMARY BLOCK							
ITERATION 1 2 3 4 5 M TOTAL						TOTAL	
TOTAL TASK STEPS EVALUATED							
TOTAL TASK STEPS "GO"							
TRAINING STATUS "GO"/"NO-GO"							

<sup>&</sup>quot;\*" indicates a leader task step.

Task Number	Task Title	References
031-503-1037(SL1)	DETECT CHEMICAL AGENTS USING M8	STP 21-1-SMCT
	OR M9 DETECTOR PAPER	
052-191-1361(SL1)	CAMOUFLAGE YOURSELF AND YOUR	STP 21-1-SMCT
	INDIVIDUAL EQUIPMENT	
052-191-1362(SL1)	CAMOUFLAGE EQUIPMENT	STP 21-1-SMCT
052-195-3066(SL3)	DIRECT CONSTRUCTION OF	STP 21-24-SMCT
	NONEXPLOSIVE OBSTACLES	
071-022-0015(SL1)	Prepare a Range Card for a Caliber .50 M2	STP 21-1-SMCT
	Machine Gun	
071-312-4032(SL1)	Prepare a Range Card for an M249 Machine	STP 21-1-SMCT
	Gun	
071-325-4425(SL1)	Employ an M18A1 Claymore Mine	STP 21-1-SMCT
	· · · · · · · · · · · · · · · · · · ·	

Task Number	Task Title	References
071-326-0513(SL1)	Select Temporary Fighting Positions	STP 21-1-SMCT
071-326-5703(SL1)	Construct Individual Fighting Positions	STP 21-1-SMCT
071-326-5704(SL2)	Supervise Construction of a Fighting Position	STP 21-24-SMCT
071-326-5705(SL2)	Establish an Observation Post	STP 21-24-SMCT
071-326-5775(SL4)	Coordinate with an Adjacent Platoon	STP 21-24-SMCT
071-326-5805(SL3)	Conduct a Route Reconnaissance Mission	STP 21-24-SMCT
071-329-1006(SL1)	Navigate from One Point on the Ground to Another Point While Dismounted	STP 21-1-SMCT
071-329-1019(SL2)	Use a Map Overlay	STP 21-24-SMCT
071-329-1030(SL1)	Navigate from One Point on the Ground to Another Point While Mounted	STP 21-1-SMCT
071-331-0815(SL1)	Practice Noise, Light, and Litter Discipline	STP 21-1-SMCT
071-410-0012(SL3)	Conduct Occupation of an Assembly Area	STP 21-24-SMCT
071-710-0006(SL1)	Plan Use of Night Vision Devices	STP 21-1-SMCT
081-831-1047(SL4)	SUPERVISE THE IMPLEMENTATION OF PREVENTIVE MEDICINE POLICIES	STP 21-24-SMCT
081-831-1053(SL1)	PRACTICE INDIVIDUAL PREVENTIVE MEDICINE COUNTERMEASURES	STP 21-1-SMCT
081-831-9000(SL2)	IMPLEMENT PREVENTIVE MEDICINE MEASURES (PMM)	STP 21-24-SMCT
091-CLT-4029(SL2)	Supervise Preventive Maintenance Checks and Services (PMCS)	STP 21-24-SMCT
101-92Y-0001(SL4)	Supervise Supply Activities	STP 21-24-SMCT
101-92Y-0002(SL3)	Plan Tactical Re-Supply Operations	STP 21-24-SMCT
101-CLT-0198(SL4)	Supervise Tactical Feeding Operation	STP 21-24-SMCT
113-600-2001(SL1)	Communicate Via a Tactical Telephone	STP 21-1-SMCT
113-637-2001(SL1)	Communicate via a Tactical Radio	STP 21-1-SMCT
151-357-0001(SL4)	Supervise CSS Functions During Platoon Operations	STP 21-24-SMCT
441-091-3000(SL3)	Supervise the Implementation of Air Defense Measures	STP 21-24-SMCT
805C-PAD-4595(SL4	Supervise Cross-leveling of Personnel	STP 21-24-SMCT
850-001-2000(SL2)	Employ Accident Prevention Measures and Risk Mgt Process	STP 21-24-SMCT
850-001-3001(SL3)	Control Mission Safety Hazard	STP 21-24-SMCT
850-001-4001(SL4)	Integrate Risk Mgt Into Platoon	STP 21-24-SMCT

## SUPPORTING COLLECTIVE TASKS

Task Number	Task Title	References
17-3-2000.17-RSTP	Conduct Assembly Area Activities	

### **OPFOR TASKS AND STANDARDS**

**TASK:** Disrupt Enemy Movement and Operations Using Persistent and Non-Persistent Chemical Weapons (34-OPFOR-1001)

**CONDITION:** Conventional artillery weapons or aircraft are available to deliver chemical weapons. Routes and key bases in the rear area have been selected.

**STANDARD:** Chemical agents were delivered into targeted areas. The movement of enemy supplies and equipment to forward areas was delayed by disrupting command and control systems. Enemy movement was successfully channeled into predesignated ambush areas. Enemy supplies and equipment were contaminated. A high rate of casualties were inflicted on enemy forces.

**TASK:** Conduct Sniper Operations (34-OPFOR-1005)

**CONDITION:** OPFOR element has received a sniper mission from headquarters. Snipers are assigned missions in the enemy rear area along major supply routes and near support sites.

**STANDARD:** Infiltrated enemy area of operations and set up a well concealed location. Vehicle drivers or personnel on foot were engaged with short bursts of semiautomatic fire. Selected targets were killed or wounded. Prevented position from being discovered and evacuated the area without being detected. Results of the operation were reported to OPFOR headquarters.

TASK: Conduct Air Attacks (34-OPFOR-1006)

**CONDITION:** OPFOR elements in the rear area have forwarded the coordinates of enemy facilities/elements. OPFOR aircraft have been dispatched to attack enemy installations or convoys.

**STANDARD:** Support sites, command and control facilities, and/or convoys were located. Attack runs on designated targets were conducted. Enemy equipment, supplies, and vehicles were destroyed and enemy personnel were killed.

TASK: Conduct Aerial Reconnaissance (34-OPFOR-1007)

**CONDITION:** OPFOR HQ requires intelligence on the location and identification of enemy elements. Aircraft is dispatched to take photographs and conduct a visual inspection of enemy area.

**STANDARD:** Located and photographed enemy positions in assigned sectors, to include: support and storage bases and command and control facilities. Visual checks were conducted when possible. The enemy was not engaged. Priority Intelligence Requests and other Information Requirements were reported to OPFOR HQ.

TASK: Conduct Raid (34-OPFOR-1009)

**CONDITION:** OPFOR element has occupied an objective rally point and has orders to conduct a raid on a rear area base.

**STANDARD:** Enemy forces were surprised. Assaulted enemy support base and accomplished assigned tasks. Specified equipment and supplies were destroyed. Decisive engagement was avoided. All personnel were withdrawn from the area within the prescribed time. The collected intelligence data satisfied the Priority Intelligence Requirements.

TASK: Attack (34-OPFOR-1010)

**CONDITION:** Enemy rear area support base has been located. PIR's and other intelligence requirements have been obtained by OPFOR patrols. Element has automatic and anti-armor weapons, and light mortars. Element is approximately the size of two platoons.

**STANDARD:** An attack plan was developed. An attack was initiated using a scheme of maneuver that exploited enemy flanks, gaps, and weaknesses. Covered and concealed routes were used to approach enemy areas. Employed indirect fire to support attack. Penetrated enemy defenses. Destroyed equipment and supplies, inflicted casualties, isolated the support base, and blocked reinforcements. The enemy unit was forced to displace.

TASK: Conduct Electronic Warfare (34-OPFOR-1012)

**CONDITION:** OPFOR employs collection and direction finding assets (ground and air), to monitor and locate enemy forces.

**STANDARD:** The positions of enemy command, intelligence, and logistics units were located. The locations of the positions were forwarded to OPFOR headquarters. Jamming signals were used against enemy radio receivers. Enemy radio nets were monitored and all information of intelligence value was reported to OPFOR HQ.

**TASK:** Engage with Indirect Fires (34-OPFOR-1033)

**CONDITION:** OPFOR unit or observation post is deployed observing a likely avenue of approach. Threat forces are conducting tactical movement along the avenue of approach. OPFOR has communications with supporting indirect fire assets.

**STANDARD:** Threat forces are detected without giving away OPFOR locations. Detected threat forces are engaged with indirect fires resulting in threat losses, suppression, or neutralization.

**ELEMENTS: COMPANY** 

ANAL & CTRL ELEM HQ COMPANY HEADQUARTERS

SVC SPT PLT HQ CE/IEW MAINT PLT HQ

**TASK:** Treat Casualties (08-2-0003.34-0001)

 (FM 21-11)
 (AR 350-41)
 (AR 600-8-1)

 (FM 3-4)
 (FM 3-5)
 (STP 21-1-SMCT)

(STP 21-24-SMCT)

ITERATION: 1 2 3 4 5 M (Circle)

COMMANDER/LEADER ASSESSMENT: T P U (Circle)

CONDITIONS: The unit has sustained casualties and has no organic medical treatment personnel. Threat force contact has been broken. Soldiers are wounded and may have chemical contamination or non-battle injuries. Some unit members are assigned the additional duty of combat lifesavers. Unit personnel are performing first aid (self-aid/buddy aid) treatment and combat lifesavers are providing enhanced first aid treatment until medical treatment personnel arrive. This task is performed simultaneously with other reorganization tasks. Higher headquarters tactical standing operating procedures and operations order are available. Simplified collective-protective equipment is on hand and/or field expedient and natural shelters are available. NOTE: This task should not be trained in MOPP-4 except when treating nuclear, biological, and chemical casualties. Some iterations of this task should be performed in MOPP4.

**TASK STANDARDS:** Unit personnel provided first aid treatment for casualties in accordance with FM 21-11 and combat lifesaver certification standards. In mission oriented protective posture-4, performance degradation factors increase the time required to provide treatment and limits the type of treatment provided.

TASK STEPS AND PERFORMANCE MEASURES	GO	NO-GO
* 1. Supervise first aid treatment of casualties.		
a. Develop treatment plan.		
b. Monitor treatment and ensure all casualties are treated.		
c. Direct employment of combat lifesavers to treat casualties.		
d. Report casualties.		
e. Coordinate replenishment of class VIII supplies with higher headquarters logistics element.		
f. Direct distribution of class VIII supplies and equipment.		
g. Enforce quality control procedures for class VIII items issued to unit		
elements.		
2. Survey casualties.		
a. Check for responsiveness.		
b. Check for breathing.		
c. Check for bleeding.		
d. Check for head injury.		
e. Check for shock.		
f. Check for fractures, to include cervical spine and back fractures.		
g. Check for burns.		
Administer life-saving first aid treatment		
a. Clear all objects from throat of casualty.		
b. Use jaw thrust method to open airway if cervical spine injury is suspected.		

TASK STEPS AND PERFORMANCE MEASURES	GO	NO-GO
c. Perform mouth-to-mouth resuscitation to restore casualty's breathing.  4. Control hemorrhage.		
<ul> <li>a. Apply dressing and bandages.</li> <li>b. Apply manual direct pressure to wound.</li> <li>c. Elevate extremities.</li> <li>d. Apply pressure dressing to wound. Apply tourniquet as last resort.</li> </ul>		
<ul> <li>5. Dress wounds.</li> <li>a. Apply occlusive dressing to an open chest wound, if possible.</li> <li>b. Apply dressing to an open abdominal wound.</li> <li>c. Apply dressing to an open head wound.</li> </ul>		
6. Splint suspected fractures.  a. Employ available materials to splint injury.  b. Splint fracture in position found.  c. Restrict movement of extremities.  d. Check circulation for impairment.		
<ul> <li>7. Provide first aid treatment to casualties with burns.</li> <li>a. Extinguish thermal burn agent(s).</li> <li>b. Remove chemical burn agent(s).</li> <li>c. Eliminate electrical burn source.</li> <li>d. Uncover burn unless stuck to clothing or a chemical environment exists.</li> <li>e. Apply field dressing, if appropriate.</li> </ul>		
<ol> <li>Provide first aid treatment for environmental injuries.</li> <li>Administer treatment for heat injuries.</li> <li>Administer first aid for frostbite.</li> </ol>		
<ul> <li>9. Provide first aid treatment for chemical casualties.</li> <li>a. Take immediate protective steps to protect self and warn others.</li> <li>b. Protect casualty from further contamination.</li> <li>c. Administer nerve agent antidote.</li> <li>d. Administer convulsent antidote for nerve agent, if required.</li> <li>e. Decontaminate casualty, if necessary.</li> </ul>		
Prevent shock.     a. Position casualty in the correct anti-shock position.     b. Loosen clothing and equipment.     c. Prevent casualty from chilling or overheating.     d. Calm casualty by reassurance.		
<ul> <li>11. Unit combat lifesavers perform enhanced first aid treatment.</li> <li>a. Evaluate casualty for condition and type treatment needed.</li> <li>b. Measure casualty's vital signs.</li> <li>c. Insert oropharyngeal airway in an unconscious casualty.</li> <li>d. Apply a splint to a fractured limb.</li> <li>e. Administer first aid to chemical agent casualties.</li> <li>f. Initiate an intravenous infusion for hypovolemic shock.</li> <li>g. Identify environmental injuries.</li> <li>h. Treat environmental injuries.</li> <li>i. Manage battle fatigue casualties.</li> </ul>		

TASK PERFORMANCE / EVALUATION SUMMARY BLOCK							
ITERATION	1	2	3	4	5	M	TOTAL
TOTAL TASK STEPS EVALUATED							
TOTAL TASK STEPS "GO"							
TRAINING STATUS "GO"/"NO-GO"							

<sup>&</sup>quot;\*" indicates a leader task step.

Task Number	Task Title	References
081-831-0101(SL2)	REQUEST MEDICAL EVACUATION	STP 21-24-SMCT
081-831-1000(SL1)	EVALUATE A CASUALTY	STP 21-1-SMCT
081-831-1003(SL1)	PERFORM FIRST AID TO CLEAR AN	STP 21-1-SMCT
	OBJECT STUCK IN THE THROAT OF A	
	CONSCIOUS CASUALTY	
081-831-1005(SL1)	PERFORM FIRST AID TO PREVENT OR	STP 21-1-SMCT
	CONTROL SHOCK	
081-831-1007(SL1)	PERFORM FIRST AID FOR BURNS	STP 21-1-SMCT
081-831-1008(SL1)	PERFORM FIRST AID FOR HEAT INJURIES	STP 21-1-SMCT
081-831-1025(SL1)	PERFORM FIRST AID FOR AN OPEN	STP 21-1-SMCT
224 224 4222(21.4)	ABDOMINAL WOUND	075 04 4 04407
081-831-1026(SL1)	PERFORM FIRST AID FOR AN OPEN	STP 21-1-SMCT
004 004 4000(014)	CHEST WOUND	CTD 04 4 CMCT
081-831-1032(SL1)	PERFORM FIRST AID FOR BLEEDING OF	STP 21-1-SMCT
004 024 4022/014)	AN EXTREMITY PERFORM FIRST AID FOR AN OPEN HEAD	STP 21-1-SMCT
081-831-1033(SL1)	WOUND	31P 21-1-3NIC1
081-831-1034(SL1)	PERFORM FIRST AID FOR A SUSPECTED	STP 21-1-SMCT
001 031 1034(021)	FRACTURE	OTT ZT TOMOT
081-831-1042(SL1)	PERFORM MOUTH-TO-MOUTH	STP 21-1-SMCT
001 001 1012(021)	RESUSCITATION	011 <u>21 1 01110 1</u>
081-831-1044(SL1)	PERFORM FIRST AID FOR NERVE AGENT	STP 21-1-SMCT
,	INJURY	
081-831-1045(SL1)	PERFORM FIRST AID FOR COLD INJURIES	STP 21-1-SMCT
081-831-1046(SL1)	TRANSPORT A CASUALTY	STP 21-1-SMCT
081-831-1054(SL2)	EVACUATE CASUALTIES	STP 21-24-SMCT
805C-PAD-2060(SL2	Report Casualties	STP 21-24-SMCT
850-001-2000(SL2)	Employ Accident Prevention Measures and	STP 21-24-SMCT
	Risk Mgt Process	
850-001-3001(SL3)	Control Mission Safety Hazard	STP 21-24-SMCT
850-001-4001(SL4)	Integrate Risk Mgt Into Platoon	STP 21-24-SMCT

## SUPPORTING COLLECTIVE TASKS: NONE

## **OPFOR TASKS AND STANDARDS**

**TASK:** Disrupt Enemy Movement and Operations Using Persistent and Non-Persistent Chemical Weapons (34-OPFOR-1001)

**CONDITION:** Conventional artillery weapons or aircraft are available to deliver chemical weapons. Routes and key bases in the rear area have been selected.

**STANDARD:** Chemical agents were delivered into targeted areas. The movement of enemy supplies and equipment to forward areas was delayed by disrupting command and control systems. Enemy movement was successfully channeled into predesignated ambush areas. Enemy supplies and equipment were contaminated. A high rate of casualties were inflicted on enemy forces.

TASK: Disrupt Enemy Movement and Operations Using Tactical Nuclear Weapons (34-OPFOR-1002)

**CONDITION:** Orders have been received to use tactical nuclear weapons in the enemy's rear. Key locations have been identified.

**STANDARD:** Tactical nuclear missiles were delivered on target. Movement of equipment and supplies was disrupted or delayed to forward areas. Enemy equipment and supplies were destroyed. A high rate of nuclear casualties was inflicted among enemy troops.

**TASK:** Disrupt Friendly Defensive Operations (34-OPFOR-1014)

**CONDITION:** Friendly forces are establishing local defensive positions and obstacles. OPFOR element receives orders to harass and disrupt these efforts. OPFOR has offensive air support and NBC weapons available.

**STANDARD:** OPFOR element located and penetrated friendly positions and caused a halt or disruption in work being completed on defenses.

TASK: Breach an Obstacle (34-OPFOR-1015)

**CONDITION:** OPFOR lead element encounters an obstacle blocking its avenue of approach as it advances toward friendly forces.

**STANDARD:** OPFOR lead element breached the obstacle before the OPFOR main body reached the site.

TASK: Counter Passage of Lines (34-OPFOR-1016)

**CONDITION:** Friendly units are in defense positions but are expected to attempt a passage of lines. Friendly forces have close air support and NBC capabilities. The OPFOR element receives orders to disrupt the friendly passage of lines.

**STANDARD:** The friendly force passage of lines was delayed by the OPFOR element for a minimum of two hours.

TASK: Conduct Terrorist and Saboteur Attacks (34-OPFOR-1013)

**CONDITION:** OPFOR dispatches small team(s) into enemy rear area to disrupt support operations.

**STANDARD:** Rear support bases and command and control facilities were located. Rear area support operations were delayed and disrupted. Rear area bases were infiltrated to conduct sabotage and terrorist activities. Supplies and equipment were destroyed and casualties were inflicted.

TASK: Conduct Raid (34-OPFOR-1009)

**CONDITION:** OPFOR element has occupied an objective rally point and has orders to conduct a raid on a rear area base.

**STANDARD:** Enemy forces were surprised. Assaulted enemy support base and accomplished assigned tasks. Specified equipment and supplies were destroyed. Decisive engagement was avoided. All personnel were withdrawn from the area within the prescribed time. The collected intelligence data satisfied the Priority Intelligence Requirements.

**ELEMENTS: COMPANY** 

ANAL & CTRL ELEM HQ COMPANY HEADQUARTERS

SVC SPT PLT HQ CE/IEW MAINT PLT HQ

**TASK:** Transport Casualties (08-2-C316.34-0001)

 (FM 8-10)
 (051-E-0006)
 (AR 385-10)

 (AR 600-8-1)
 (FM 100-5)
 (FM 12-6)

 (FM 20-400)
 (FM 21-11)
 (FM 3-4)

(FM 3-5) (FM 57-38)

ITERATION: 1 2 3 4 5 M (Circle)

COMMANDER/LEADER ASSESSMENT: T P U (Circle)

**CONDITIONS:** Unit personnel are wounded and some may be chemically contaminated. Threat force contact has been broken. Unit defenses have been reorganized. Casualties are transported from defensive positions to designated casualty collection points. All methods of transport are employed. Some wounded enemy prisoners of war casualties may require transport. This task is performed simultaneously with other reorganization tasks. The tactical standing operating procedures (SOP) and higher headquarters OPORD are available. Simplified collective-protective equipment is on hand and/or field expedient and natural shelters are available. Some iterations of this task should be performed in MOPP4.

**TASK STANDARDS:** Casualties were transported as soon as the tactical situation permitted in accordance with the tactical standing operating procedures, OPORD, the provisions of the Geneva Conventions, and FM 8-10-16. At

MOPP-4, performance degradation factors increase the time required to transport casualties.

TASK STEPS AND PERFORMANCE MEASURES	GO	NO-GO
<ul> <li>* 1. Supervise transport of casualties.</li> <li>a. Monitor casualty transport operations for compliance with FM 8-10 and tactical standing operating procedures.</li> <li>b. Identify casualty collection points.</li> <li>c. Identify transport requirements.</li> <li>d. Supervise preparation of casualties for transport.</li> <li>e. Coordinate transport of casualties from unit area with higher headquarters personnel element in accordance with FM 8-10 and tactical standing operating procedures.</li> <li>f. Coordinate security requirements for the pickup site with sub elements and higher headquarters operations element.</li> <li>g. Disseminate transport information to unit personnel.</li> <li>h. Forward casualty feeder report and witness statements to higher headquarters personnel element in accordance with FM 12-6 and tactical standing operating procedures.</li> </ul>		
<ol> <li>Prepare casualties for transport.         <ul> <li>a. Provide first aide treatment to casualties.</li> <li>b. Report casualties, as required.</li> <li>c. Collect classified documents such as signal operating instructions/signal supplemental instructions, maps, overlays, and key lists.</li> <li>d. Secure custody of organizational equipment in accordance with tactical standing operating procedures.</li> </ul> </li> </ol>		

TASK STEPS AND PERFORMANCE MEASURES	GO	NO-GO
Forward casualty feeder reports to unit headquarters in accordance with tactical standing operating procedures.		
<ol> <li>Transport casualties to casualty collection points using manual carries.</li> <li>a. Select type of manual carry appropriate to situation and injury.</li> <li>b. Transport casualty without causing further injury in accordance with FM 8-10.</li> </ol>		
<ul> <li>4. Transport casualties to casualty collection points using litter carries.</li> <li>a. Identify litter team(s).</li> <li>b. Construct improvised litter from available material, as required.</li> <li>c. Secure casualty on litter.</li> <li>d. Transport casualty without causing further injury in accordance with FM 8-10.</li> </ul>		
<ul> <li>5. Transport casualties to a medical treatment facility using available vehicles.</li> <li>a. Load maximum number of casualties in accordance with FM 8-10.</li> <li>b. Secure casualties in vehicle.</li> <li>c. Transport casualties without causing further injury in accordance with FM 8-10.</li> </ul>		
<ul> <li>* 6. Request aero-medical evacuation.</li> <li>a. Transmit request in accordance with FM 8-10, OPORD, and tactical standing operating procedures.</li> <li>b. Select landing site, which provides sufficient space for helicopter hover, landing, and takeoff in accordance with FM 8-10 and FM 57-38.</li> <li>c. Supervise removal of all dangerous objects likely to be blown about prior to aircraft arrival.</li> <li>d. Supervise security of landing site in accordance with the tactical standing operating procedures.</li> </ul>		
<ul> <li>7. Assist in loading ambulance.</li> <li>a. Employ proper carrying and loading techniques in accordance with FM 8-10.</li> <li>b. Load casualties in the sequence directed by crew.</li> <li>c. Load casualties without causing unnecessary discomfort.</li> <li>d. Employ safety procedures in accordance with AR 385-10, FM 8-10, and tactical standing operating procedures.</li> <li>e. Employ environmental protection procedures in accordance with AR 200-1 and tactical standing operating procedures.</li> </ul>		
<ul> <li>8. Transport chemically contaminated casualties.</li> <li>a. Assume MOPP-4.</li> <li>b. Mark contaminated casualties in accordance with the tactical standing operating procedures.</li> <li>c. Notify supporting MTF that contaminated casualties are en route to their location.</li> <li>d. Transport casualties directly to a designated decontamination and treatment station.</li> <li>e. Protect casualties from further contamination during transport.</li> </ul>		
<ul> <li>9. Transport enemy prisoner of war casualties.</li> <li>a. Maintain security of enemy prisoner of war casualties in accordance with tactical standing operating procedures.</li> <li>b. Search enemy prisoner of war casualties for weapons and ordinance prior to evacuation.</li> </ul>		

TASK STEPS AND PERFORMANCE MEASURES	GO	NO-GO
<ul> <li>c. Transport enemy prisoners of war casualties in accordance with the provisions of the Geneva Conventions and the tactical standing operating procedures.</li> </ul>		

TASK PERFORMANCE / EVALUATION SUMMARY BLOCK							
ITERATION 1 2 3 4 5 M TOTAL					TOTAL		
TOTAL TASK STEPS EVALUATED							
TOTAL TASK STEPS "GO"							
TRAINING STATUS "GO"/"NO-GO"							

<sup>&</sup>quot;\*" indicates a leader task step.

Task Number	Task Title	References
031-503-1015(SL1)	PROTECT YOURSELF FROM NBC	STP 21-1-SMCT
	INJURY/CONTAMINATION WITH THE	
	APPROPRIATE MISSION-ORIENTED	
024 502 4022(\$1.2)	PROTECTIVE POSTURE (MOPP) GEAR PROTECT YOURSELF FROM NBC	STP 21-24-SMCT
031-503-1023(SL2)	INJURY/CONTAMINATION WHEN	317 21-24-31/101
	CHANGING MISSION-ORIENTED	
	PROTECTIVE POSTURE (MOPP) GEAR	
031-503-1035(SL1)	PROTECT YOURSELF FROM	STP 21-1-SMCT
,	CHEMICAL/BIOLOGICAL CONTAMINATION	
	USING YOUR ASSIGNED PROTECTIVE	
	MASK	
031-503-3008(SL2)	IMPLEMENT MISSION-ORIENTED	STP 21-24-SMCT
	PROTECTIVE POSTURE	
081-831-0101(SL2)	REQUEST MEDICAL EVACUATION	STP 21-24-SMCT
081-831-1000(SL1)	EVALUATE A CASUALTY	STP 21-1-SMCT
081-831-1046(SL1)	TRANSPORT A CASUALTY	STP 21-1-SMCT
081-831-1054(SL2)	EVACUATE CASUALTIES	STP 21-24-SMCT
191-376-4102(SL2)	Escort EPW/CI to Rear Areas	STP 21-24-SMCT
441-091-2000(SL2)	Defend Against Air Attack (Active)	STP 21-24-SMCT STP 21-24-SMCT
441-091-3000(SL3)	Supervise the Implementation of Air Defense Measures	31P 21-24-3NIC1
805C-PAD-2060(SL2	Report Casualties	STP 21-24-SMCT
850-001-2000(SL2)	Employ Accident Prevention Measures and	STP 21-24-SMCT
, ,	Risk Mgt Process	
850-001-3001(SL3)	Control Mission Safety Hazard	STP 21-24-SMCT
850-001-4001(SL4)	Integrate Risk Mgt Into Platoon	STP 21-24-SMCT

## SUPPORTING COLLECTIVE TASKS: NONE

## **OPFOR TASKS AND STANDARDS**

TASK: Conduct Hasty Ambush (34-OPFOR-1003)

**CONDITION:** OPFOR element is moving in a concealed area when an enemy element is reported moving along an adjacent route.

**STANDARD:** The ambush site was prepared before the arrival of enemy element. The enemy force was surprised and casualties were inflicted within the designated kill zone. Delayed enemy march element from reaching its specified destination. Withdrew, on order, within two minutes of ambush initiation. Reported results of mission to headquarters.

TASK: Disrupt Enemy Movement and Operations Using Tactical Nuclear Weapons (34-OPFOR-1002)

**CONDITION:** Orders have been received to use tactical nuclear weapons in the enemy's rear. Key locations have been identified.

**STANDARD:** Tactical nuclear missiles were delivered on target. Movement of equipment and supplies was disrupted or delayed to forward areas. Enemy equipment and supplies were destroyed. A high rate of nuclear casualties was inflicted among enemy troops.

TASK: Conduct Terrorist and Saboteur Attacks (34-OPFOR-1013)

**CONDITION:** OPFOR dispatches small team(s) into enemy rear area to disrupt support operations.

**STANDARD:** Rear support bases and command and control facilities were located. Rear area support operations were delayed and disrupted. Rear area bases were infiltrated to conduct sabotage and terrorist activities. Supplies and equipment were destroyed and casualties were inflicted.

TASK: Disrupt Friendly Defensive Operations (34-OPFOR-1014)

**CONDITION:** Friendly forces are establishing local defensive positions and obstacles. OPFOR element receives orders to harass and disrupt these efforts. OPFOR has offensive air support and NBC weapons available.

**STANDARD:** OPFOR element located and penetrated friendly positions and caused a halt or disruption in work being completed on defenses.

TASK: Breach an Obstacle (34-OPFOR-1015)

**CONDITION:** OPFOR lead element encounters an obstacle blocking its avenue of approach as it advances toward friendly forces.

**STANDARD:** OPFOR lead element breached the obstacle before the OPFOR main body reached the site.

**TASK:** Disrupt Enemy Movement and Operations Using Persistent and Non-Persistent Chemical Weapons (34-OPFOR-1001)

**CONDITION:** Conventional artillery weapons or aircraft are available to deliver chemical weapons. Routes and key bases in the rear area have been selected.

**STANDARD:** Chemical agents were delivered into targeted areas. The movement of enemy supplies and equipment to forward areas was delayed by disrupting command and control systems. Enemy movement was successfully channeled into predesignated ambush areas. Enemy supplies and equipment were contaminated. A high rate of casualties were inflicted on enemy forces.

TASK: Conduct Deliberate Ambush (34-OPFOR-1004)

**CONDITION:** OPFOR element is operating along an enemy major supply route. Intelligence has reported an enemy convoy approaching the element. Headquarters has ordered complete destruction of the march element. The march element is approximately fifteen minutes from the ambush point. OPFOR element possesses automatic weapons, anti-armor weapons, and command detonated mines.

**STANDARD:** Prepared ambush site before arrival of enemy convoy. Surprised enemy forces. Forced enemy march element to halt in kill zone. Killed, wounded, or captured enemy personnel and destroyed all vehicles and equipment. Consolidated and withdrew from the area on order. Results of the mission were reported to headquarters.

**ELEMENTS: ANAL & CTRL ELEM HQ** 

**COMPANY** 

COMPANY HEADQUARTERS CE/IEW MAINT PLT HQ SVC SPT PLT HQ

TASK: Conduct Battlefield Stress Reduction and Prevention Procedures (08-2-R303.34-0001)

(<u>FM 22-51</u>) (<u>158-M-1385</u>) (<u>DA PAM 600-63-10</u>)

(FM 26-2) (FM 3-4) (FM 3-5)

**ITERATION:** 1 2 3 4 5 M (Circle)

COMMANDER/LEADER ASSESSMENT: T P U (Circle)

**CONDITIONS:** Combat health support operations have commenced. Unit personnel are deployed in support of higher headquarters operations. The unit's sleep plan and SOP to manage battle fatigue have been developed. Personnel have been cross-trained on critical tasks. Operations are continuous over a prolonged period of time causing stressful situations for personnel. The commander has directed that battlefield stress management procedures be implemented. Simplified collective-protective equipment is on hand and/or field expedient and natural shelters are available. NOTE: Due to the technical knowledge and skills required to perform some military occupational specialty specific tasks, caution must be exercised when cross training personnel. For instance, nonmedical personnel cannot be cross trained to perform military occupational specialty specific medical tasks. Some iterations of this task should be performed in MOPP4.

**TASK STANDARDS:** Unit applied techniques to counter battlefield stress. At MOPP-4, performance degradation factors increase the need for stress prevention implementation.

TASK STEPS AND PERFORMANCE MEASURES	GO	NO-GO
<ul> <li>* 1. Perform stress prevention leader actions.</li> <li>a. Issue warning orders, OPORDs, and FRAGOs to the lowest possible level.</li> <li>b. Provide soldiers an accurate assessment of the friendly and enemy situation.</li> <li>c. Brief leader's intention to all unit personnel.</li> <li>d. Speak positively concerning the unit's missions, purpose, and abilities.</li> <li>e. Encourage a positive attitude throughout the unit.</li> <li>f. Institute an information dissemination plan designed to quell and prevent rumors.</li> <li>g. Inform personnel of availability of religious support.</li> </ul>		
<ul> <li>* 2. Implement sleep plan.</li> <li>a. Provide a safe and secure area away from vehicles and other high noise activities.</li> <li>b. Adjust the sleep plan as dictated by tactical situation.</li> <li>c. Enforce the sleep plan in accordance with the tactical standing operating procedures.</li> </ul>		
<ul> <li>* 3. Implement task rotation or restructuring procedures.</li> <li>a. Alternate cross trained unit personnel on critical tasks, as required.</li> <li>b. Rotate unit personnel between demanding and nondemanding tasks.</li> <li>c. Assign two soldiers to function independently on tasks requiring a high degree of accuracy.</li> <li>d. Adjust task rotation policies and procedures to the tactical situation.</li> </ul>		
* 4. Implement stress coping and management techniques.		

TASK STEPS AND PERFORMANCE MEASURES	GO	NO-GO
a. Integrate new members into the unit immediately.		
<ul> <li>b. Assist soldiers in resolving home front problems.</li> </ul>		
c. Implement a buddy system to observe signs of stress or battle fatigue		
among soldiers and leaders.		
<ul> <li>d. Provide instruction on relaxation techniques to all personnel prior to deployment.</li> </ul>		
e. Conduct after action debriefings.		
<ul> <li>f. Schedule a critical event debriefing after any especially traumatic event in accordance with FM 22-51.</li> </ul>		
g. Conduct unit award, decoration, recognition, and memorial ceremonies.		
* 5. Implement stress control techniques.		
<ul> <li>a. Implement a plan to deal with mild, seriously stressed, or battle fatigue cases.</li> </ul>		
<ul> <li>Assign soldiers showing signs of severe stress or battle fatigue to simple tasks.</li> </ul>		
c. Direct personnel to be supportive of stressed or battle fatigue soldiers.		
<ul> <li>d. Refer soldiers showing signs of serious stress or battle fatigue to supporting medical treatment facility for evaluation.</li> </ul>		
e. Reintegrate "return-to-duty" soldiers into their specific element.		
6. Employ stress prevention measures.		
a. Maintain a positive attitude concerning the unit's mission, purpose, and		
abilities.		
b. Comply with commander's sleep plan.		
c. Identify other soldiers with signs of stress or battle fatigue.		
d. Provide immediate buddy aid support.		
<ul> <li>Report signs of stress or battle fatigue in other soldiers to immediate supervisor.</li> </ul>		
f. Accept new unit members immediately.		
g. Practice relaxation techniques at appropriate times and places.		
h. Participate in buddy systems and after action debriefings.		

TASK PERFORMANCE / EVALUATION SUMMARY BLOCK							
ITERATION	ITERATION 1 2 3 4 5 M TOTAL						TOTAL
TOTAL TASK STEPS EVALUATED							
TOTAL TASK STEPS "GO"							
TRAINING STATUS "GO"/"NO-GO"							

<sup>&</sup>quot;\*" indicates a leader task step.

Task Number	Task Title	References
071-326-5502(SL2)	Issue a Fragmentary Order	STP 21-24-SMCT
071-326-5503(SL2)	Issue a Warning Order	STP 21-24-SMCT
071-326-5505(SL2)	Issue an Oral Operation Order	STP 21-24-SMCT
805C-PAD-4595(SL4	Supervise Cross-leveling of Personnel	STP 21-24-SMCT
850-001-2000(SL2)	Employ Accident Prevention Measures and	STP 21-24-SMCT
	Risk Mgt Process	
850-001-3001(SL3)	Control Mission Safety Hazard	STP 21-24-SMCT
850-001-4001(SL4)	Integrate Risk Mgt Into Platoon	STP 21-24-SMCT
S3-9001.18-0001	Manage Organizational Stress	STP 21-II-MQS

Task NumberTask TitleReferencesS3-9001.18-0002Minimize Combat StressSTP 21-I-MQSSTP 21-II-MQSSTP 21-I-MQS

SUPPORTING COLLECTIVE TASKS: NONE

#### **OPFOR TASKS AND STANDARDS**

**TASK:** Disrupt Enemy Movement and Operations Using Persistent and Non-Persistent Chemical Weapons (34-OPFOR-1001)

**CONDITION:** Conventional artillery weapons or aircraft are available to deliver chemical weapons. Routes and key bases in the rear area have been selected.

**STANDARD:** Chemical agents were delivered into targeted areas. The movement of enemy supplies and equipment to forward areas was delayed by disrupting command and control systems. Enemy movement was successfully channeled into predesignated ambush areas. Enemy supplies and equipment were contaminated. A high rate of casualties were inflicted on enemy forces.

TASK: Conduct Air Attacks (34-OPFOR-1006)

**CONDITION:** OPFOR elements in the rear area have forwarded the coordinates of enemy facilities/elements. OPFOR aircraft have been dispatched to attack enemy installations or convoys.

**STANDARD:** Support sites, command and control facilities, and/or convoys were located. Attack runs on designated targets were conducted. Enemy equipment, supplies, and vehicles were destroyed and enemy personnel were killed.

**ELEMENTS: COMPANY** 

**COMPANY HEADQUARTERS** 

SVC SPT PLT HQ CE/IEW MAINT PLT HQ ANAL & CTRL ELEM HQ

**TASK:** Perform Field Sanitation Functions (08-2-R315.34-0001)

(FM 21-10) (AR 385-10) (AR 40-5) (FM 21-10-1) (FM 3-4) (FM 3-5)

TERATION: 1 2 3 4 5 M (Circle)

COMMANDER/LEADER ASSESSMENT: T P U (Circle)

**CONDITIONS:** Health hazards exist that require field sanitation measures. The unit is in the field without permanent sanitation or water facilities. The commander has selected and trained the unit field sanitation team. The combat health support plan, tactical standing operating procedures, and higher headquarters OPORD are available. All required sanitation equipment is available. Field sanitation measures are continuous and are performed simultaneously with other operational tasks. Simplified collective-protective equipment is on hand and/or field expedient and natural shelters are available. Some iterations of this task should be performed in MOPP4.

**TASK STANDARDS:** Field sanitation measures were accomplished in accordance with the tactical standing operating procedures, OPORD, and FM 21-10. Field sanitation team performed field sanitation measures in accordance with the tactical standing operating procedures, FM 21-10, and commander's guidance. At MOPP-4, only minimum essential sanitation activities are performed.

TASK STEPS AND PERFORMANCE MEASURES	GO	NO-GO
* 1. Commander directs field sanitation measures.		
<ul> <li>a. Direct field sanitation activities to counter the medical threat.</li> </ul>		
<ul> <li>b. Monitor field sanitation activities for compliance with FM 21-10 and tactical standing operating procedures.</li> </ul>		
c. Enforce individual field sanitation measures.		
d. Request assistance from the supporting preventive medicine element for sanitation problems that are beyond the expertise of the unit's field sanitation team in accordance with tactical standing operating procedures and OPORD.		
e. Correct field sanitation deficiencies.		
f. Report field sanitation deficiencies which cannot be corrected by unit personnel to the field sanitation team.		
<ul> <li>g. Enforce safety procedures in accordance with AR 385-10 and tactical standing operating procedures.</li> </ul>		
<ul> <li>h. Enforce environmental protection procedures in accordance with AR 200-1 and tactical standing operating procedures</li> </ul>		
Field sanitation team supervises unit field sanitation measures.		
<ul> <li>a. Maintain field sanitation basic load in accordance with AR 40-5 and FM 21- 10-1.</li> </ul>		
<ul> <li>Supervise distribution of field sanitation basic load items in accordance with AR 40-5 and FM 21-10-1.</li> </ul>		
<ul> <li>c. Test unit water supply for required chlorine residual level in accordance with FM 21-10-1 and tactical standing operating procedures.</li> </ul>		
<ul> <li>d. Inspect water containers and trailers in accordance with FM 21-10-1 and tactical standing operating procedures.</li> </ul>		

TASK STEPS AND PERFORMANCE MEASURES	GO	NO-GO
e. Monitor personnel to ensure use of personal protective measures against		
arthropods (skin, clothing, and bed net repellent) and rodents in accordance		
with applicable directives and commander's guidance.		
f. Conduct rodents surveys, as required.		
<ul> <li>g. Monitor personnel for employment of correct hygiene measures.</li> </ul>		
h. Monitor waste facilities and procedures for compliance with AR 40-5, FM		
21-10-1, and tactical standing operating procedures as required.		
<ul> <li>i. Inspect latrines and urinals in accordance with FM 21-10-1 and tactical</li> </ul>		
standing operating procedures.		
j. Inspect liquid and solid waste disposal facilities to ensure compliance with		
AR 40-5, FM 21-10-1, and tactical standing operating procedures.		
k. Inspect hand washing devices in accordance with FM 21-10-1 and tactical		
standing operating procedures.		
I. Inspect transport, storage, preparation, and service of food for compliance		
with FM 21-10-1 and tactical standing operating procedures.		
<ul> <li>m. Provide advice, recommendations, and training requirements to the commander.</li> </ul>		
n. Enforce safety procedures in accordance with AR 385-10 and tactical		
standing operating procedures.		
o. Enforce environmental protection procedures in accordance with AR 200-1		
and tactical standing operating procedures.		
3. Employ field sanitation measures.		
a. Maintain prescribed load of water purification materials in accordance with		
AR 40-5, FM 21-10, and tactical standing operating procedures.		
b. Prepare non potable water for personal use in accordance with FM 21-10		
and tactical standing operating procedures.		
c. Consume only water designated as potable.		
d. Maintain latrines and hand washing facilities in accordance with FM 21-10		
and tactical standing operating procedures.		
e. Employ preventive measures against cold and heat injuries.		
f. Employ personal hygiene measures.		
g. Employ preventive measures against arthropod and rodent infestation, to		
include using skin, clothing, and bed net repellent.		
<ul> <li>Report field sanitation deficiencies to the field sanitation team.</li> </ul>		
<ul> <li>i. Employ safety procedures in accordance with AR 385-10 and tactical</li> </ul>		
standing operating procedures.		
j. Employ environmental protection procedures in accordance with AR 200-1		
and tactical standing operating procedures.		

TASK PERFORMANCE / EVALUATION SUMMARY BLOCK							
ITERATION	1	2	3	4	5	M	TOTAL
TOTAL TASK STEPS EVALUATED							
TOTAL TASK STEPS "GO"							
TRAINING STATUS "GO"/"NO-GO"							

<sup>&</sup>quot;\*" indicates a leader task step.

Task NumberTask TitleReferences03-8310.00-3021Protect Yourself Against Biting InsectsSTP 21-II-MQS

Task Number	Task Title	References
		STP 21-I-MQS
03-8310.00-3022	Protect Yourself Against Diarrhea and Dysentery	STP 21-II-MQS
		STP 21-I-MQS
03-8310.00-3023	Practice Personal Hygiene to Maintain Fitness	STP 21-II-MQS
		STP 21-I-MQS
04-3304.01-0002	Conduct Inspection	STP 21-II-MQS
		STP 21-I-MQS
04-8310.00-3017	Protect Yourself Against Cold	STP 21-II-MQS
		STP 21-I-MQS
04-8310.00-3018	Give First Aid for Frostbite	STP 21-II-MQS
		STP 21-I-MQS
04-8310.00-3019	Protect Yourself Against Heat	STP 21-II-MQS
		STP 21-I-MQS
04-8310.00-3020	Give First Aid for Heat Injuries	STP 21-II-MQS
		STP 21-I-MQS
081-831-0102	SUPERVISE UNIT PREVENTIVE MEDICINE	STP 21-24-SMCT
	AND FIELD SANITATION PROCEDURES	
081-831-1008(SL1)	PERFORM FIRST AID FOR HEAT INJURIES	STP 21-1-SMCT
081-831-1045(SL1)	PERFORM FIRST AID FOR COLD INJURIES	STP 21-1-SMCT
081-831-1047(SL4)	SUPERVISE THE IMPLEMENTATION OF	STP 21-24-SMCT
	PREVENTIVE MEDICINE POLICIES	
081-831-1053(SL1)	PRACTICE INDIVIDUAL PREVENTIVE	STP 21-1-SMCT
, ,	MEDICINE COUNTERMEASURES	
081-831-1055(SL4)	ENSURE UNIT COMBAT LIFESAVER	STP 21-24-SMCT
,	REQUIREMENTS ARE MET	
081-831-9000(SL2)	IMPLEMENT PREVENTIVE MEDICINE	STP 21-24-SMCT
,	MEASURES (PMM)	
850-001-2000(SL2)	Employ Accident Prevention Measures and	STP 21-24-SMCT
,	Risk Mgt Process	
850-001-3001(SL3)	Control Mission Safety Hazard	STP 21-24-SMCT
850-001-4001(SL4)	Integrate Risk Mgt Into Platoon	STP 21-24-SMCT
		· - · · · ·

## SUPPORTING COLLECTIVE TASKS: NONE

### **OPFOR TASKS AND STANDARDS**

**TASK:** Disrupt Enemy Movement and Operations Using Tactical Nuclear Weapons (34-OPFOR-1002)

**CONDITION:** Orders have been received to use tactical nuclear weapons in the enemy's rear. Key locations have been identified.

**STANDARD:** Tactical nuclear missiles were delivered on target. Movement of equipment and supplies was disrupted or delayed to forward areas. Enemy equipment and supplies were destroyed. A high rate of nuclear casualties was inflicted among enemy troops.

**TASK:** Disrupt Enemy Movement and Operations Using Persistent and Non-Persistent Chemical Weapons (34-OPFOR-1001)

**CONDITION:** Conventional artillery weapons or aircraft are available to deliver chemical weapons. Routes and key bases in the rear area have been selected.

**STANDARD:** Chemical agents were delivered into targeted areas. The movement of enemy supplies and equipment to forward areas was delayed by disrupting command and control systems. Enemy movement was successfully channeled into predesignated ambush areas. Enemy supplies and equipment were contaminated. A high rate of casualties were inflicted on enemy forces.

TASK: Conduct Hasty Ambush (34-OPFOR-1003)

**CONDITION:** OPFOR element is moving in a concealed area when an enemy element is reported moving along an adjacent route.

**STANDARD:** The ambush site was prepared before the arrival of enemy element. The enemy force was surprised and casualties were inflicted within the designated kill zone. Delayed enemy march element from reaching its specified destination. Withdrew, on order, within two minutes of ambush initiation. Reported results of mission to headquarters.

**TASK:** Conduct Air Attacks (34-OPFOR-1006)

**CONDITION:** OPFOR elements in the rear area have forwarded the coordinates of enemy facilities/elements. OPFOR aircraft have been dispatched to attack enemy installations or convoys.

**STANDARD:** Support sites, command and control facilities, and/or convoys were located. Attack runs on designated targets were conducted. Enemy equipment, supplies, and vehicles were destroyed and enemy personnel were killed.

**TASK:** Conduct Raid (34-OPFOR-1009)

**CONDITION:** OPFOR element has occupied an objective rally point and has orders to conduct a raid on a rear area base.

**STANDARD:** Enemy forces were surprised. Assaulted enemy support base and accomplished assigned tasks. Specified equipment and supplies were destroyed. Decisive engagement was avoided. All personnel were withdrawn from the area within the prescribed time. The collected intelligence data satisfied the Priority Intelligence Requirements.

**ELEMENTS:** FOOD SERVICE SECTION

**COMPANY HEADQUARTERS** 

SVC SPT PLT HQ

**TASK:** Provide Food Service Support (10-2-C317.34-0001)

(FM 10-23-1)

**ITERATION:** 1 2 3 4 5 M (Circle)

COMMANDER/LEADER ASSESSMENT: T P U (Circle)

**CONDITIONS:** Elements are requesting hot rations. Field kitchen area is set up and rations and water are picked up. Additional rations are requested. Unit strength reports are available. Food and water may be transported to satellite areas. Disposal facilities have been prepared. Nuclear, biological, and chemical attacks and threat force intrusions can occur during field kitchen operations. Some iterations of this task should be performed in MOPP4.

**TASK STANDARDS:** Provided food service support in accordance with commander's guidance.

TASK STEPS AND PERFORMANCE MEASURES	GO	NO-GO
* 1. Food service sergeant plans food service support.  a. Verifies strengths of all supported units.  b. Requests required amount of subsistence.  c. Prepares personnel work schedules.  d. Assigns duties to all food service personnel.  e. Prepares production schedule, as required.  f. Coordinates distribution of food to remote areas with supported units.  g. Develops nuclear, biological, and chemical decontamination procedures for equipment, supplies, and personnel.  h. Coordinates food service personnel defensive duties with company command post.		
i. Requests kitchen mess attendants support from supported units.		
<ul> <li>* 2. Food service sergeant supervises field kitchen operations.</li> <li>a. Establishes operational hours as prescribed by the field feeding plan and commander's guidance.</li> <li>b. Assigns work schedules consistent with personnel availability and meal schedules.</li> </ul>		
<ul> <li>Monitors equipment operations, maintenance, and safety for compliance with appropriate technical manuals and tactical standing operating procedures.</li> </ul>		
<ul> <li>d. Coordinates additional supply requests with company supply facility.</li> <li>e. Forwards food service personnel and equipment status reports to company command post.</li> </ul>		
<ul> <li>f. Performs periodic inspections of personnel and equipment for proper operations and personal hygiene.</li> </ul>		
g. Monitors employment of preventive measures for compliance with field sanitation policies and procedures in the tactical standing operating procedures.		
<ul> <li>h. Supervises decontamination of contaminated equipment, supplies, and personnel.</li> <li>i. Check operations to ensure safety measures are employed.</li> </ul>		
Food service personnel pick up and store subsistence items.     a. Inspect vehicle for cleanliness.		

TASK STEPS AND PERFORMANCE MEASURES	GO	NO-GO
<ul> <li>b. Inspect subsistence items for condition and quantity.</li> <li>c. Prepare shortages, overages, and unsatisfactory subsistence listings.</li> <li>d. Sign required documentation.</li> <li>e. Transport subsistence items from Class I point to unit field location.</li> <li>f. Store subsistence items in accordance with security and sanitation measures and appropriate directives.</li> <li>g. Wash packaged or canned food after nuclear, biological, and chemical attack.</li> </ul>		
<ul> <li>4. Food service personnel prepare meals. <ul> <li>a. Inspect field kitchen equipment using appropriate technical manuals for proper operations.</li> <li>b. Employ personal hygiene measures.</li> <li>c. Perform preliminary food preparation procedures.</li> <li>d. Prepare menu items according to production schedule, when applicable.</li> <li>e. Prepare food for transport.</li> <li>f. Employ safety and sanitation measures.</li> <li>g. Check insulated food containers and beverage dispensers to ensure they are preheated/prechilled.</li> <li>h. Check insulated food containers and beverage dispensers to ensure the food is properly packed for remote feeding.</li> <li>i. Check that all items to support remote feeding are assembled and packed.</li> </ul> </li> </ul>		
<ul> <li>5. Food service personnel issue Class I to company representative (1SG/supply sergeant) in maneuver battalions.</li> <li>a. Verify headcount with 1SG/supply sergeant.</li> <li>b. Issue prepared food in insulated food containers.</li> <li>c. Issue beverages in beverage dispensers.</li> <li>d. Issue sanitized serving utensils, plates, cups, flatware, and condiments to support the meal.</li> </ul>		
<ul> <li>6. Food service personnel/unit personnel (depending on the method of feeding) serve meals.</li> <li>a. Employ personal hygiene measures.</li> <li>b. Set up serving line as dictated by the tactical situation.</li> <li>c. Inspect mess kits (if used) to ensure they are sanitized prior to serving.</li> <li>d. Employ portion control.</li> <li>e. Maintain food at proper temperature.</li> <li>f. Replenish food items.</li> <li>g. Open no more T-Ration pans than required during serving.</li> <li>h. Destroy opened food after nuclear, biological, and chemical attack.</li> <li>i. Employ safety measures.</li> </ul>		
<ul> <li>7. Food Service Personnel maintain equipment.</li> <li>a. Perform before, during, and after operations preventive maintenance checks and services on assigned equipment.</li> <li>b. Maintain temperatures of wash and rinse water on wash line.</li> <li>c. Clean cooking equipment.</li> <li>d. Sanitize cooking equipment.</li> <li>e. Allow clean equipment to air dry before storing.</li> </ul>		
8. Food Service Personnel perform waste disposal. a. Initiate effective trash management procedures. b. Perform liquid waste disposal. c. Perform solid waste disposal. d. Clean and sanitize vehicle thoroughly with prescribed cleaning agents.		

TASK PERFORMANCE / EVALUATION SUMMARY BLOCK							
ITERATION	1	2	3	4	5	М	TOTAL
TOTAL TASK STEPS EVALUATED							
TOTAL TASK STEPS "GO"							
TRAINING STATUS "GO"/"NO-GO"							

<sup>&</sup>quot;\*" indicates a leader task step.

Task Number	Task Title	References
031-503-1013(SL1)	DECONTAMINATE YOURSELF AND INDIVIDUAL EQUIPMENT USING CHEMICAL DECONTAMINATING KITS	STP 21-1-SMCT
03-8310.00-3022	Protect Yourself Against Diarrhea and Dysentery	STP 21-II-MQS
		STP 21-I-MQS
081-831-1047(SL4)	SUPERVISE THE IMPLEMENTATION OF PREVENTIVE MEDICINE POLICIES	STP 21-24-SMCT
081-831-1053(SL1)	PRACTICE INDIVIDUAL PREVENTIVE MEDICINE COUNTERMEASURES	STP 21-1-SMCT
081-831-9000(SL2)	IMPLEMENT PREVENTIVE MEDICINE MEASURES (PMM)	STP 21-24-SMCT
091-CLT-4029(SL2)	Supervise Preventive Maintenance Checks and Services (PMCS)	STP 21-24-SMCT
101-92Y-0001(SL4)	Supervise Supply Activities	STP 21-24-SMCT
101-92Y-0002(SL3)	Plan Tactical Re-Supply Operations	STP 21-24-SMCT
101-92Y-0003(SL2)	Enforce Compliance with Supply Discipline Procedures	STP 21-24-SMCT
101-92Y-0006(SL2)	Inspect equipment for accountability, cleanliness, and serviceability	STP 21-24-SMCT
101-CLT-0198(SL4)	Supervise Tactical Feeding Operation	STP 21-24-SMCT
850-001-2000(SL2)	Employ Accident Prevention Measures and Risk Mgt Process	STP 21-24-SMCT
850-001-3001(SL3)	Control Mission Safety Hazard	STP 21-24-SMCT
850-001-4001(SL4)	Integrate Risk Mgt Into Platoon	STP 21-24-SMCT
S3-5101.00-0269	The US Army Supply System	STP 21-II-MQS
	,,	STP 21-I-MQS

## SUPPORTING COLLECTIVE TASKS: NONE

## **OPFOR TASKS AND STANDARDS**

**TASK:** Disrupt Enemy Movement and Operations Using Tactical Nuclear Weapons (34-OPFOR-1002)

**CONDITION:** Orders have been received to use tactical nuclear weapons in the enemy's rear. Key locations have been identified.

**STANDARD:** Tactical nuclear missiles were delivered on target. Movement of equipment and supplies was disrupted or delayed to forward areas. Enemy equipment and supplies were destroyed. A high rate of nuclear casualties was inflicted among enemy troops.

**TASK:** Disrupt Enemy Movement and Operations Using Persistent and Non-Persistent Chemical Weapons (34-OPFOR-1001)

**CONDITION:** Conventional artillery weapons or aircraft are available to deliver chemical weapons. Routes and key bases in the rear area have been selected.

**STANDARD:** Chemical agents were delivered into targeted areas. The movement of enemy supplies and equipment to forward areas was delayed by disrupting command and control systems. Enemy movement was successfully channeled into predesignated ambush areas. Enemy supplies and equipment were contaminated. A high rate of casualties were inflicted on enemy forces.

**TASK:** Conduct Hasty Ambush (34-OPFOR-1003)

**CONDITION:** OPFOR element is moving in a concealed area when an enemy element is reported moving along an adjacent route.

**STANDARD:** The ambush site was prepared before the arrival of enemy element. The enemy force was surprised and casualties were inflicted within the designated kill zone. Delayed enemy march element from reaching its specified destination. Withdrew, on order, within two minutes of ambush initiation. Reported results of mission to headquarters.

**ELEMENTS: COMPANY HEADQUARTERS** 

SVC SPT PLT HQ CE/IEW MAINT PLT HQ

TASK: Perform Unit Graves Registration (GRREG) Operations (10-2-C318.34-0001)

(FM 10-63-1) (FM 10-63) (FM 3-4)

(FM 3-5)

ITERATION: 1 2 3 4 5 M (Circle)

COMMANDER/LEADER ASSESSMENT: T P U (Circle)

**CONDITIONS:** The company has sustained fatalities. The tactical situation permits graves registration operations to be performed. Some remains may be contaminated. Tactical standing operating procedures is available. There are no graves registration personnel available. The task is performed by non-mortuary affairs personnel. The theater commander has authorized emergency burials. Note: At MOPP-4 only those tasks deemed mission essential by the commander are performed. Some iterations of this task should be performed in MOPP4.

**TASK STANDARDS:** Company either recovered the killed in action and evacuated them to a designated mortuary affairs collection point or performed an emergency burial. Personal possessions were not lost. Locations of emergency graves were recorded and reported to higher headquarters.

TASK STEPS AND PERFORMANCE MEASURES	GO	NO-GO
<ul> <li>* 1. Company commander designates a search and recovery team.</li> <li>a. Selects search and recovery team leaders.</li> <li>b. Issues guidance.</li> </ul>		
<ul> <li>* 2. Team leader prepares for the search.</li> <li>a. Performs a map or aerial reconnaissance of the search area.</li> <li>b. Identifies additional support requirements.</li> <li>c. Requests additional support requirements from higher headquarters.</li> <li>d. Identifies search pattern to be used.</li> <li>e. Coordinates nuclear, biological, and chemical and explosive ordinance disposal assistance with higher headquarters.</li> <li>f. Coordinates security of area with higher headquarters.</li> </ul>		
<ul> <li>* 3. Team leader supervises the search, recovery, and evacuation operations.</li> <li>a. Briefs search and recovery team(s) on operational procedures.</li> <li>b. Issues personal effects bags, human remains pouches (if available), and nuclear, biological, and chemical agent tags.</li> <li>c. Assigns area of search.</li> <li>d. Monitors search and recovery team(s) operations for compliance with tactical standing operating procedures and commander's guidance.</li> <li>e. Coordinates evacuation operations with higher headquarters.</li> <li>f. Forwards situation report in accordance with tactical standing operating procedures to higher headquarters.</li> </ul>		
<ul> <li>4. Conduct the search.</li> <li>a. Check immediate area for mines or booby traps.</li> <li>b. Search assigned areas for remains and personal effects.</li> <li>c. Mark terrain locations of remains with pegs.</li> <li>d. Collect all disassociated personal effects.</li> <li>e. Record the eight digit grid coordinate of the recovery site.</li> </ul>		

TASK STEPS AND PERFORMANCE MEASURES	GO	NO-GO
<ul> <li>5. Recover remains.</li> <li>a. Establish tentative identification.</li> <li>b. Attach nuclear, biological, and chemical tag or tag marked with a large "C" to contaminated or contagious remains.</li> <li>c. Attach personal effects to remains.</li> <li>d. Shroud remains with available materials.</li> <li>e. Prepare a recovery site sketch of the site.</li> <li>f. Prepare a map overlay of the recovery site.</li> </ul>		
<ul> <li>6. Evacuate remains.</li> <li>a. Verify personal effects are attached to remains.</li> <li>b. Load remains in ground transportation feet first, in aircraft head first.</li> <li>c. Transport remains in a covered vehicle or aircraft to a designated mortuary affairs collection point.</li> </ul>		
<ul> <li>* 7. Team leader supervises emergency burials.</li> <li>a. Identifies specific burial site.</li> <li>b. Supervises marking of grave site.</li> <li>c. Supervises the burying of all recovered remains and their personal effects.</li> </ul>		
<ul> <li>8. Perform emergency burials.</li> <li>a. Prepare the grave site.</li> <li>b. Place remains in the grave.</li> <li>c. Mark all grave sites.</li> <li>d. Bury U.S., Allied, and enemy forces remains and personal effects in separate grave site(s).</li> </ul>		

TASK PERFORMANCE / EVALUATION SUMMARY BLOCK							
ITERATION	1	2	3	4	5	M	TOTAL
TOTAL TASK STEPS EVALUATED							
TOTAL TASK STEPS "GO"							
TRAINING STATUS "GO"/"NO-GO"							

<sup>&</sup>quot;\*" indicates a leader task step.

Task Number	Task Title	References
071-329-1006(SL1)	Navigate from One Point on the Ground to Another Point While Dismounted	STP 21-1-SMCT
071-329-1019(SL2)	Use a Map Overlay	STP 21-24-SMCT
071-329-1030(SL1)	Navigate from One Point on the Ground to Another Point While Mounted	STP 21-1-SMCT
091-CLT-4029(SL2)	Supervise Preventive Maintenance Checks and Services (PMCS)	STP 21-24-SMCT
101-515-1997(SL1)	Inter Isolated Remains (after receiving authorization)	STP 21-1-SMCT
101-515-1998(SL1)	Evacuate Isolated Remains	STP 21-1-SMCT
101-515-1999(SL1)	Recover Isolated Remains	STP 21-1-SMCT
850-001-2000(SL2)	Employ Accident Prevention Measures and Risk Mgt Process	STP 21-24-SMCT
850-001-3001(SL3)	Control Mission Safety Hazard	STP 21-24-SMCT

Task NumberTask TitleReferences850-001-4001(SL4)Integrate Risk Mgt Into PlatoonSTP 21-24-SMCT

### SUPPORTING COLLECTIVE TASKS: NONE

#### **OPFOR TASKS AND STANDARDS**

TASK: Disrupt Enemy Movement and Operations Using Tactical Nuclear Weapons (34-OPFOR-1002)

**CONDITION:** Orders have been received to use tactical nuclear weapons in the enemy's rear. Key locations have been identified.

**STANDARD:** Tactical nuclear missiles were delivered on target. Movement of equipment and supplies was disrupted or delayed to forward areas. Enemy equipment and supplies were destroyed. A high rate of nuclear casualties was inflicted among enemy troops.

**TASK:** Disrupt Enemy Movement and Operations Using Persistent and Non-Persistent Chemical Weapons (34-OPFOR-1001)

**CONDITION:** Conventional artillery weapons or aircraft are available to deliver chemical weapons. Routes and key bases in the rear area have been selected.

**STANDARD:** Chemical agents were delivered into targeted areas. The movement of enemy supplies and equipment to forward areas was delayed by disrupting command and control systems. Enemy movement was successfully channeled into predesignated ambush areas. Enemy supplies and equipment were contaminated. A high rate of casualties were inflicted on enemy forces.

**ELEMENTS: COMPANY HEADQUARTERS** 

SVC SPT PLT HQ

**TASK:** Receive Airdrop Resupply (10-2-C319.34-0001)

(<u>FM 10-500-7</u>) (FM 100-27) (FM 10-27)

(FM 10-500-1)

**ITERATION:** 1 2 3 4 5 M (Circle)

COMMANDER/LEADER ASSESSMENT: T P U (Circle)

**CONDITIONS:** Since normal supply support transportation is unavailable, supplies and equipment are requested by airdrop. NOTE: Airdrop of supplies and equipment may be preplanned or immediate. Some iterations of this task should be performed in MOPP4.

**TASK STANDARDS:** Supplies, equipment, and rigging gear were derigged and recovered. The time to recover and derig is increased when in MOPP-4.

TASK STEPS AND PERFORMANCE MEASURES	GO	NO-GO
<ol> <li>Request supplies and equipment by airdrop.         <ul> <li>a. Identify supplies and equipment needed.</li> <li>b. Identify drop zone.</li> <li>c. State date and time of airdrop request.</li> <li>d. Forward request for pre planned or immediate airdrop to S4 section.</li> </ul> </li> </ol>		
<ul> <li>* 2. Company commander develops airdrop supply and equipment receipt plan.</li> <li>a. Designates a recovery officer and safety officer.</li> <li>b. Verifies delivery time and location with S4 section.</li> <li>c. Coordinates survey of drop zone or area of operations with either pathfinders, combat control team, or drop zone survey team through S2/S3 section.</li> <li>d. Prepares recovery and alternate plans.</li> <li>e. Identifies the number of people, equipment, and vehicles required for the recovery of supplies and equipment.</li> <li>f. Coordinates transportation and materials handling equipment support with the S4 section.</li> <li>g. Briefs personnel on the tactical situation, recovery plan, and alternative plans.</li> </ul>		
<ul> <li>3. Receive supplies and equipment.</li> <li>a. Secure drop zone or area of operations.</li> <li>b. Derig supplies and equipment.</li> <li>c. Record shortage.</li> <li>d. Identify damaged items.</li> <li>e. Evacuate supplies and equipment.</li> <li>f. Retrieve airdrop rigging equipment.</li> <li>g. Bury or destroy airdrop rigging equipment that cannot be removed.</li> <li>h. Inspect the drop zone to make certain no serviceable airdrop equipment is left behind.</li> <li>i. Forward airdrop equipment to nearest collection point or other location as directed by the S4 section.</li> <li>j. Forward situation report to S2/S3 and S4 sections.</li> </ul>		

TASK PERFORMANCE / EVALUATION SUMMARY BLOCK							
ITERATION	1	2	3	4	5	M	TOTAL
TOTAL TASK STEPS EVALUATED							
TOTAL TASK STEPS "GO"							
TRAINING STATUS "GO"/"NO-GO"							

<sup>&</sup>quot;\*" indicates a leader task step.

Task Number	Task Title	References
101-92Y-0001(SL4)	Supervise Supply Activities	STP 21-24-SMCT
101-92Y-0002(SL3)	Plan Tactical Re-Supply Operations	STP 21-24-SMCT
113-637-2001(SL1)	Communicate via a Tactical Radio	STP 21-1-SMCT
151-357-0001(SL4)	Supervise CSS Functions During Platoon Operations	STP 21-24-SMCT
850-001-2000(SL2)	Employ Accident Prevention Measures and Risk Mgt Process	STP 21-24-SMCT
850-001-3001(SL3)	Control Mission Safety Hazard	STP 21-24-SMCT
850-001-4001(SL4)	Integrate Risk Mgt Into Platoon	STP 21-24-SMCT

### SUPPORTING COLLECTIVE TASKS: NONE

## **OPFOR TASKS AND STANDARDS**

**TASK:** Conduct Electronic Warfare (34-OPFOR-1012)

**CONDITION:** OPFOR employs collection and direction finding assets (ground and air), to monitor and locate enemy forces.

**STANDARD:** The positions of enemy command, intelligence, and logistics units were located. The locations of the positions were forwarded to OPFOR headquarters. Jamming signals were used against enemy radio receivers. Enemy radio nets were monitored and all information of intelligence value was reported to OPFOR HQ.

TASK: Disrupt Enemy Movement and Operations Using Tactical Nuclear Weapons (34-OPFOR-1002)

**CONDITION:** Orders have been received to use tactical nuclear weapons in the enemy's rear. Key locations have been identified.

**STANDARD:** Tactical nuclear missiles were delivered on target. Movement of equipment and supplies was disrupted or delayed to forward areas. Enemy equipment and supplies were destroyed. A high rate of nuclear casualties was inflicted among enemy troops.

**TASK:** Disrupt Enemy Movement and Operations Using Persistent and Non-Persistent Chemical Weapons (34-OPFOR-1001)

**CONDITION:** Conventional artillery weapons or aircraft are available to deliver chemical weapons. Routes and key bases in the rear area have been selected.

**STANDARD:** Chemical agents were delivered into targeted areas. The movement of enemy supplies and equipment to forward areas was delayed by disrupting command and control systems. Enemy movement was successfully channeled into predesignated ambush areas. Enemy supplies and equipment were contaminated. A high rate of casualties were inflicted on enemy forces.

**TASK:** Conduct Aerial Reconnaissance (34-OPFOR-1007)

**CONDITION:** OPFOR HQ requires intelligence on the location and identification of enemy elements. Aircraft is dispatched to take photographs and conduct a visual inspection of enemy area.

**STANDARD:** Located and photographed enemy positions in assigned sectors, to include: support and storage bases and command and control facilities. Visual checks were conducted when possible. The enemy was not engaged. Priority Intelligence Requests and other Information Requirements were reported to OPFOR HQ.

**TASK:** Conduct Hasty Ambush (34-OPFOR-1003)

**CONDITION:** OPFOR element is moving in a concealed area when an enemy element is reported moving along an adjacent route.

**STANDARD:** The ambush site was prepared before the arrival of enemy element. The enemy force was surprised and casualties were inflicted within the designated kill zone. Delayed enemy march element from reaching its specified destination. Withdrew, on order, within two minutes of ambush initiation. Reported results of mission to headquarters.

**TASK:** Maintain Contact (34-OPFOR-1011)

**CONDITION:** OPFOR element is tactically engaged with enemy base defense forces. Enemy forces are withdrawing under pressure.

**STANDARD:** The enemy forces were engaged decisively. As the enemy withdrew, the unit or force advanced maintaining contact.

**TASK:** Conduct Sniper Operations (34-OPFOR-1005)

**CONDITION:** OPFOR element has received a sniper mission from headquarters. Snipers are assigned missions in the enemy rear area along major supply routes and near support sites.

**STANDARD:** Infiltrated enemy area of operations and set up a well concealed location. Vehicle drivers or personnel on foot were engaged with short bursts of semiautomatic fire. Selected targets were killed or wounded. Prevented position from being discovered and evacuated the area without being detected. Results of the operation were reported to OPFOR headquarters.

TASK: Attack (34-OPFOR-1010)

**CONDITION:** Enemy rear area support base has been located. PIR's and other intelligence requirements have been obtained by OPFOR patrols. Element has automatic and anti-armor weapons, and light mortars. Element is approximately the size of two platoons.

**STANDARD:** An attack plan was developed. An attack was initiated using a scheme of maneuver that exploited enemy flanks, gaps, and weaknesses. Covered and concealed routes were used to approach enemy areas. Employed indirect fire to support attack. Penetrated enemy defenses. Destroyed equipment and supplies, inflicted casualties, isolated the support base, and blocked reinforcements. The enemy unit was forced to displace.

TASK: Conduct Air Attacks (34-OPFOR-1006)

**CONDITION:** OPFOR elements in the rear area have forwarded the coordinates of enemy facilities/elements. OPFOR aircraft have been dispatched to attack enemy installations or convoys.

**STANDARD:** Support sites, command and control facilities, and/or convoys were located. Attack runs on designated targets were conducted. Enemy equipment, supplies, and vehicles were destroyed and enemy personnel were killed.

**ELEMENTS: COMPANY HEADQUARTERS** 

SVC SPT PLT HQ CE/IEW MAINT PLT HQ

**TASK:** Provide Company Supply Support (10-2-C320.34-0001)

(<u>DA PAM 710-2-1</u>) (AR 710-2) (FM 3-4)

(FM 34-35) (FM 3-5)

ITERATION: 1 2 3 4 5 M (Circle)

COMMANDER/LEADER ASSESSMENT: T P U (Circle)

**CONDITIONS:** Company headquarters is receiving requests for supplies from subordinate elements. Equipment and supplies are arriving through supply channels, but additional supplies may be required. Extra small arms and ammunition are stored in the supply area. The unit tactical SOP and battalion OPORD are available. The supply area has been established and supply support is a continuous task performed simultaneously with other support and operational tasks. Some iterations of this task should be performed in MOPP4.

**TASK STANDARDS:** Equipment and supplies were distributed without interfering with mission requirements as established by the tactical SOP and OPORD. At MOPP-4, unit supply support was reduced to minimum essential actions.

TASK STEPS AND PERFORMANCE MEASURES	GO	NO-GO
<ul> <li>* 1. Company commander directs unit supply operations.</li> <li>a. Inspects supply records and status to ensure compliance with supply regulations, directives, and tactical standing operating procedures.</li> <li>b. Directs inventory of supplies and equipment to calculate assets on hand.</li> <li>c. Inspects unit equipment, weapons, and ammunition storage areas for compliance with supply regulations, directives, and tactical standing operating procedures.</li> <li>d. Directs issue of supplies and equipment in accordance with battalion's guidance and tactical standing operating procedures or both sustainment controls.</li> </ul>		
<ul> <li>* 2. Supply sergeant supervises unit supply.</li> <li>a. Inspects supply status to determine total assets.</li> <li>b. Conducts inventory to calculate assets on hand.</li> <li>c. Develops supply storage plans.</li> <li>d. Monitors supply transactions to ensure compliance with established supply procedures.</li> <li>e. Supervises control of weapons and ammunition.</li> <li>f. Prepares input to the material condition status reports.</li> </ul>		
<ul> <li>3. Request additional supplies.</li> <li>a. Coordinate requirements with elements.</li> <li>b. Calculate resupply requirements.</li> <li>c. Record requests on appropriate document register.</li> <li>d. Forward resupply requests to S4 Section.</li> </ul>		
<ul> <li>4. Receive supplies.</li> <li>a. Inspect incoming supplies for quantity and condition.</li> <li>b. Record receipt on appropriate document register.</li> <li>c. Store supplies in accordance with storage plans.</li> <li>d. Notify requesting element of availability of supplies for issue.</li> </ul>		

TASK STEPS AND PERFORMANCE MEASURES	GO	NO-GO
<ul> <li>5. Issue supplies.</li> <li>a. Process supply requests in accordance with appropriate regulations, directives, and tactical standing operating procedures.</li> <li>b. Prepare transaction documents in accordance with appropriate regulations, directives, and tactical standing operating procedures.</li> <li>c. Issue supplies as prescribed by commander's guidance.</li> <li>d. Maintain prescribed copies of transactions in accordance with appropriate regulations and directives.</li> </ul>		
<ul> <li>6. Maintain small arms and ammunition.</li> <li>a. Control stored weapons and ammunition in accordance with appropriate regulations and command policies.</li> <li>b. Request ammunition resupply from S4 Section.</li> <li>c. Perform unit level maintenance on small arms.</li> <li>d. Forward weapons beyond organizational repair capabilities to support maintenance element.</li> </ul>		

TASK PERFORMANCE / EVALUATION SUMMARY BLOCK							
ITERATION	1	2	3	4	5	M	TOTAL
TOTAL TASK STEPS EVALUATED							
TOTAL TASK STEPS "GO"							
TRAINING STATUS "GO"/"NO-GO"							

<sup>&</sup>quot;\*" indicates a leader task step.

Task Number	Task Title	References
03-5101.00-0281	Direct the Preparation and Maintenance of Unit Supply Records	STP 21-II-MQS
		STP 21-I-MQS
03-5101.00-0282	Direct the Storage of Unit Supplies, Weapons, Equipment, and Ammunition	STP 21-II-MQS
		STP 21-I-MQS
03-5101.00-0284	Inspect Unit Supply Records	STP 21-II-MQS
		STP 21-I-MQS
101-92Y-0001(SL4)	Supervise Supply Activities	STP 21-24-SMCT
101-92Y-0002(SL3)	Plan Tactical Re-Supply Operations	STP 21-24-SMCT
101-92Y-0003(SL2)	Enforce Compliance with Supply Discipline Procedures	STP 21-24-SMCT
101-92Y-0004(SL2)	Enforce Property Accountability Policies	STP 21-24-SMCT
101-92Y-0005(SL2)	Enforce Compliance with Property Accountability Policies	STP 21-24-SMCT
151-357-0001(SL4)	Supervise CSS Functions During Platoon Operations	STP 21-24-SMCT
850-001-2000(SL2)	Employ Accident Prevention Measures and Risk Mgt Process	STP 21-24-SMCT
850-001-3001(SL3)	Control Mission Safety Hazard	STP 21-24-SMCT
850-001-4001(SL4)	Integrate Risk Mgt Into Platoon	STP 21-24-SMCT
S3-5101.00-0225	Discuss Command Supply Discipline Program	STP 21-II-MQS
		STP 21-I-MQS
S3-5101.00-0269	The US Army Supply System	STP 21-II-MQS

Task Number Task Title References
STP 21-I-MQS

SUPPORTING COLLECTIVE TASKS: NONE

#### **OPFOR TASKS AND STANDARDS**

TASK: Disrupt Enemy Movement and Operations Using Tactical Nuclear Weapons (34-OPFOR-1002)

**CONDITION:** Orders have been received to use tactical nuclear weapons in the enemy's rear. Key locations have been identified.

**STANDARD:** Tactical nuclear missiles were delivered on target. Movement of equipment and supplies was disrupted or delayed to forward areas. Enemy equipment and supplies were destroyed. A high rate of nuclear casualties was inflicted among enemy troops.

**TASK:** Disrupt Enemy Movement and Operations Using Persistent and Non-Persistent Chemical Weapons (34-OPFOR-1001)

**CONDITION:** Conventional artillery weapons or aircraft are available to deliver chemical weapons. Routes and key bases in the rear area have been selected.

**STANDARD:** Chemical agents were delivered into targeted areas. The movement of enemy supplies and equipment to forward areas was delayed by disrupting command and control systems. Enemy movement was successfully channeled into predesignated ambush areas. Enemy supplies and equipment were contaminated. A high rate of casualties were inflicted on enemy forces.

TASK: Conduct Hasty Ambush (34-OPFOR-1003)

**CONDITION:** OPFOR element is moving in a concealed area when an enemy element is reported moving along an adjacent route.

**STANDARD:** The ambush site was prepared before the arrival of enemy element. The enemy force was surprised and casualties were inflicted within the designated kill zone. Delayed enemy march element from reaching its specified destination. Withdrew, on order, within two minutes of ambush initiation. Reported results of mission to headquarters.

**ELEMENTS: COMMAND SECTION** 

S1 SECTION S2 SECTION S3 SECTION S4 SECTION C-E OPS SECTION CE OPS SECTION

TASK: Prevent Battlefield Stress (12-1-C401.34-0001)

(FM 26-2) (FM 22-9)

ITERATION: 1 2 3 4 5 M (Circle)

COMMANDER/LEADER ASSESSMENT: T P U (Circle)

**CONDITIONS:** The battalion has performed its combat mission on a continuous or near continuous basis over a prolonged period. The battalion commander directs that battlefield stress procedures be implemented. Some iterations of this task should be performed in MOPP4.

**TASK STANDARDS:** Cross-training, task rotation, stress management, sleep discipline, and soldier information were implemented in a manner which increased soldier combat capability.

TASK STEPS AND PERFORMANCE MEASURES	GO	NO-GO
<ol> <li>Command group and staff ensure soldiers are informed.         <ul> <li>Issue warning orders, OPORDs, and FRAGOs to the lowest possible level.</li> <li>Ensure soldiers have an accurate assessment of the friendly and enemy situations.</li> <li>Inform the soldiers of leader intentions.</li> <li>Speak positively concerning the unit's mission, purpose, and abilities.</li> <li>Maintain a positive attitude throughout the unit.</li> </ul> </li> </ol>		
<ul> <li>2. Command group and staff implement unit sleep plan.</li> <li>a. Provide safe and secure areas away from vehicles and other activities for sleep.</li> <li>b. Provide an opportunity for the maximum number of soldiers to sleep or rest, where possible.</li> <li>c. Specify and provide time for leaders to sleep or rest.</li> <li>d. Adjust sleep plan to the tactical situation.</li> </ul>		
<ul><li>3. Command group implements task rotation and restructuring procedures.</li><li>a. Directs cross-training on critical tasks.</li><li>b. Plans rotation of soldiers between demanding and nondemanding tasks.</li></ul>		
<ul> <li>4. Command group and staff implement stress management techniques.</li> <li>a. Ensure units implement a "buddy system" to observe signs of stress or battle fatigue among soldiers and leaders.</li> <li>b. Direct relaxation techniques for soldiers before deployment.</li> <li>c. Orient newly arrived soldiers and facilitate their acceptance into the unit.</li> <li>d. Reintegrate and accept returned-to-duty, stressed, or battle fatigued soldiers into the unit.</li> </ul>		
<ul><li>5. Command group and staff implement treatment techniques.</li><li>a. Develop a plan to deal with mild, seriously stressed, or battle fatigue cases.</li><li>b. Assign soldiers who show signs of stress or battle fatigue to simple tasks.</li></ul>		

TASK STEPS AND PERFORMANCE MEASURES	GO	NO-GO
<ul> <li>c. Ensure leaders are supportive of soldiers suffering from stress or battle fatigue.</li> <li>d. Move stressed or battle fatigued soldiers who show no signs of improvement to unit trains or medical facilities.</li> <li>e. Refer soldiers who have serious signs of stress or battle fatigue for medical evaluation.</li> </ul>		

TASK PERFORMANCE / EVALUATION SUMMARY BLOCK							
ITERATION	1	2	3	4	5	М	TOTAL
TOTAL TASK STEPS EVALUATED							
TOTAL TASK STEPS "GO"							
TRAINING STATUS "GO"/"NO-GO"							

<sup>&</sup>quot;\*" indicates a leader task step.

Task Number	Task Title	References
01-9001.17-0003	Build a Cohesive Unit or Organization	STP 21-II-MQS
		STP 21-I-MQS
03-9001.10-0004	Apply the Ethical Decision-Making Process as a Commander or Staff Officer	STP 21-II-MQS
		STP 21-I-MQS
03-9001.11-0002	Establish a Positive Command Climate	STP 21-II-MQS
		STP 21-I-MQS
03-9001.12-0002	Communicate Effectively	STP 21-II-MQS
		STP 21-I-MQS
03-9001.12-0003	Communicate Effectively as a Commander or Staff Officer	STP 21-II-MQS
		STP 21-I-MQS
03-9001.13-0001	Solve Problems Using the Military Problem Solving Process	STP 21-II-MQS
	3	STP 21-I-MQS
03-9001.14-0002	Motivate Subordinates to Accomplish Unit Missions	STP 21-II-MQS
		STP 21-I-MQS
03-9003.02-0001	Manage Accident Risk in Unit Operations	STP 21-II-MQS
		STP 21-I-MQS
03-9003.03-0001	Supervise the Management of Accident Risk in Unit Operations	STP 21-II-MQS
	·	STP 21-I-MQS
071-326-5502(SL2)	Issue a Fragmentary Order	STP 21-24-SMCT
071-326-5503(SL2)	Issue a Warning Order	STP 21-24-SMCT
071-326-5505(SL2)	Issue an Oral Operation Order	STP 21-24-SMCT
071-430-0003(SL3)	Consolidate a Squad Following Enemy Contact While in the Defense	STP 21-24-SMCT
071-430-0004(SL3)	Reorganize a Squad Following Enemy Contact While in the Defense	STP 21-24-SMCT
071-430-0007(SL4)	Consolidate a Platoon Following Enemy Contact While in the Defense	STP 21-24-SMCT
071-430-0008(SL4)	Reorganize a Platoon Following Enemy Contact While in the Defense	STP 21-24-SMCT

Task Number	Task Title	References
805C-0EO-1391(SL1	Comply with the Army's Equal Opportunity and Sexual Harassment Policies	STP 21-1-SMCT
805C-0EO-2503(SL2	Enforce Compliance with the Army's Equal Opportunity and Sexual Harassment Policies	STP 21-24-SMCT
805C-0EO-3238(SL3	Enforce the Equal Opportunity Program	STP 21-24-SMCT
805C-PAD-2402(SL2	Provide Input on Personnel Actions Affecting Subordinates	STP 21-24-SMCT
805C-PAD-4595(SL4	Supervise Cross-leveling of Personnel	STP 21-24-SMCT
850-001-2000(SL2)	Employ Accident Prevention Measures and Risk Mgt Process	STP 21-24-SMCT
850-001-3001(SL3)	Control Mission Safety Hazard	STP 21-24-SMCT
850-001-4001(SL4)	Integrate Risk Mgt Into Platoon	STP 21-24-SMCT
S3-9001.18-0001	Manage Organizational Stress	STP 21-II-MQS
		STP 21-I-MQS
S3-9001.18-0002	Minimize Combat Stress	STP 21-II-MQS STP 21-I-MQS

SUPPORTING COLLECTIVE TASKS: NONE

## **OPFOR TASKS AND STANDARDS**

TASK: Conduct Air Attacks (34-OPFOR-1006)

**CONDITION:** OPFOR elements in the rear area have forwarded the coordinates of enemy facilities/elements. OPFOR aircraft have been dispatched to attack enemy installations or convoys.

**STANDARD:** Support sites, command and control facilities, and/or convoys were located. Attack runs on designated targets were conducted. Enemy equipment, supplies, and vehicles were destroyed and enemy personnel were killed.

**ELEMENTS: S1 SECTION** 

**COMMAND SECTION** 

**TASK:** Provide Morale, Welfare, and Recreation (MWR) Support (12-1-C402.34-0001)

(<u>FM 21-20</u>) (FM 100-5) (TC 12-17)

**ITERATION:** 1 2 3 4 5 M (Circle)

**COMMANDER/LEADER ASSESSMENT:** T P U (Circle)

**CONDITIONS:** Morale, welfare, and recreation assets are available to battalion and subordinate units requesting support. Some iterations of this task should be performed in MOPP4.

**TASK STANDARDS:** All available morale support resources were used to enhance and sustain soldier morale within the battalion.

TASK STEPS AND PERFORMANCE MEASURES	GO	NO-GO
<ul> <li>* 1. The S1 establishes the morale, welfare, and recreation program.</li> <li>a. Surveys subordinate units to determine morale, welfare, and recreation requirements.</li> <li>b. Surveys supporting units to determine morale, welfare, and recreation capabilities and resources allocated to the battalion.</li> <li>c. Reviews unit activities and recommends to the battalion commander a priority for morale, welfare, and recreation support.</li> <li>d. Publishes the battalion morale, welfare, and recreation letter of instruction.</li> <li>e. Allocates and deliver morale, welfare, and recreation support in accordance with the commander's priority.</li> <li>f. Monitors the unit awards program.</li> </ul>		
<ul> <li>2. The battalion mail clerk picks up battalion mail from the direct support postal unit and delivers it to the appropriate units. <ul> <li>a. Provides postal service.</li> <li>b. Collects undeliverable and outgoing mail from mail orderlies and annotates undeliverable mail.</li> <li>c. Safeguards and deliver outgoing and undeliverable mail to the supporting postal unit.</li> <li>d. Delivers accountable mail to addressees.</li> </ul> </li> </ul>		
<ul> <li>3. The S1 section coordinates external morale, welfare, and recreation support.</li> <li>a. Obtains and distributes newspapers, books, magazines, and other publications.</li> <li>b. Provides personal sundry items (class VI).</li> <li>c. Coordinates musical support.</li> <li>d. Schedules post exchange support.</li> <li>e. Schedules motion pictures and other entertainment.</li> <li>f. Coordinates rest and relaxation support.</li> </ul>		

TASK PERFORMANCE / EVALUATION SUMMARY BLOCK							
ITERATION	1	2	3	4	5	М	TOTAL
TOTAL TASK STEPS EVALUATED							
TOTAL TASK STEPS "GO"							
TRAINING STATUS "GO"/"NO-GO"							

<sup>&</sup>quot;\*" indicates a leader task step.

Task Number	Task Title	References
805C-PAD-1245(SL4	Support Unit And Family Readiness Through The Army Family Team Building (AFTB) Program	STP 21-24-SMCT
805C-PAD-2044(SL2	Recommend Individual for Award and/or Decoration	STP 21-24-SMCT
850-001-2000(SL2)	Employ Accident Prevention Measures and Risk Mgt Process	STP 21-24-SMCT
850-001-3001(SL3) 850-001-4001(SL4)	Control Mission Safety Hazard Integrate Risk Mgt Into Platoon	STP 21-24-SMCT STP 21-24-SMCT

### SUPPORTING COLLECTIVE TASKS: NONE

## **OPFOR TASKS AND STANDARDS**

TASK: Conduct Aerial Reconnaissance (34-OPFOR-1007)

**CONDITION:** OPFOR HQ requires intelligence on the location and identification of enemy elements. Aircraft is dispatched to take photographs and conduct a visual inspection of enemy area.

**STANDARD:** Located and photographed enemy positions in assigned sectors, to include: support and storage bases and command and control facilities. Visual checks were conducted when possible. The enemy was not engaged. Priority Intelligence Requests and other Information Requirements were reported to OPFOR HQ.

TASK: Conduct Sniper Operations (34-OPFOR-1005)

**CONDITION:** OPFOR element has received a sniper mission from headquarters. Snipers are assigned missions in the enemy rear area along major supply routes and near support sites.

**STANDARD:** Infiltrated enemy area of operations and set up a well concealed location. Vehicle drivers or personnel on foot were engaged with short bursts of semiautomatic fire. Selected targets were killed or wounded. Prevented position from being discovered and evacuated the area without being detected. Results of the operation were reported to OPFOR headquarters.

TASK: Conduct Air Attacks (34-OPFOR-1006)

**CONDITION:** OPFOR elements in the rear area have forwarded the coordinates of enemy facilities/elements. OPFOR aircraft have been dispatched to attack enemy installations or convoys.

**STANDARD:** Support sites, command and control facilities, and/or convoys were located. Attack runs on designated targets were conducted. Enemy equipment, supplies, and vehicles were destroyed and enemy personnel were killed.

**ELEMENTS: S1 SECTION** 

**COMMAND SECTION** 

**TASK:** Report Casualties (12-1-C403.34-0001) (FM 12-6) (AR 600-8-1)

**ITERATION:** 1 2 3 4 5 M (Circle)

**COMMANDER/LEADER ASSESSMENT:** T P U (Circle)

**CONDITIONS:** Soldiers have been either wounded, killed, captured, or are missing. Casualty reports are arriving from supported units. Some iterations of this task should be performed in MOPP4.

**TASK STANDARDS:** Casualty reports were completed and provided to the supporting personnel service company within 24 hours.

TASK STEPS AND PERFORMANCE MEASURES	GO	NO-GO
The personnel administration center clerk collects casualty information.     a. Logs casualty information on DA Form 1594 (Daily Staff Journal or Duty Officer's Log).     b. Completes missing information and verifies data.		
<ol> <li>The personnel administration center processes casualty data.         <ul> <li>a. Posts unit casualty log and assigns control numbers.</li> <li>b. Conducts a cross check with other reports to ensure the accuracy of casualty reports.</li> <li>c. Consolidates casualty reports.</li> <li>d. Posts unit battle rosters.</li> <li>e. Prepares transmittal letters.</li> <li>f. Prepares letters of condolence and sympathy.</li> </ul> </li> </ol>		
<ul> <li>* 3. The personnel services noncommissioned officer forwards DA Form 1156 (Casualty Feeder Report) to higher headquarters.</li> <li>a. Reviews for accuracy and completeness DA Form 1156 for killed or wounded soldiers whose bodies are under United States control and DA Form 1155 for captured or missing soldiers (for bodies not under US control).</li> <li>b. Verifies casualty feeder reports and witnesses statements with other casualty documents.</li> <li>c. Forwards casualty feeder reports and witnesses statements to the servicing personnel service company.</li> </ul>		
<ul> <li>* 4. The battalion S1 disseminates casualty information.</li> <li>a. Provides data to battalion command group and staff.</li> <li>b. Coordinates religious rites with chaplain.</li> </ul>		

TASK PERFORMANCE / EVALUATION SUMMARY BLOCK							
ITERATION	1	2	3	4	5	M	TOTAL
TOTAL TASK STEPS EVALUATED							
TOTAL TASK STEPS "GO"							
TRAINING STATUS "GO"/"NO-GO"							

<sup>&</sup>quot;\*" indicates a leader task step.

Task Number	Task Title	References
805C-PAD-2060(SL2	Report Casualties	STP 21-24-SMCT
805C-PAD-2461(SL2	Maintain Accountability of Personnel (Status	STP 21-24-SMCT
	Report)	
850-001-2000(SL2)	Employ Accident Prevention Measures and	STP 21-24-SMCT
	Risk Mgt Process	
850-001-3001(SL3)	Control Mission Safety Hazard	STP 21-24-SMCT

### SUPPORTING COLLECTIVE TASKS: NONE

#### **OPFOR TASKS AND STANDARDS**

TASK: Conduct Terrorist and Saboteur Attacks (34-OPFOR-1013)

**CONDITION:** OPFOR dispatches small team(s) into enemy rear area to disrupt support operations.

**STANDARD:** Rear support bases and command and control facilities were located. Rear area support operations were delayed and disrupted. Rear area bases were infiltrated to conduct sabotage and terrorist activities. Supplies and equipment were destroyed and casualties were inflicted.

TASK: Disrupt Friendly Defensive Operations (34-OPFOR-1014)

**CONDITION:** Friendly forces are establishing local defensive positions and obstacles. OPFOR element receives orders to harass and disrupt these efforts. OPFOR has offensive air support and NBC weapons available.

**STANDARD:** OPFOR element located and penetrated friendly positions and caused a halt or disruption in work being completed on defenses.

**TASK:** Breach an Obstacle (34-OPFOR-1015)

**CONDITION:** OPFOR lead element encounters an obstacle blocking its avenue of approach as it advances toward friendly forces.

**STANDARD:** OPFOR lead element breached the obstacle before the OPFOR main body reached the site.

**TASK:** Disrupt Enemy Movement and Operations Using Persistent and Non-Persistent Chemical Weapons (34-OPFOR-1001)

**CONDITION:** Conventional artillery weapons or aircraft are available to deliver chemical weapons. Routes and key bases in the rear area have been selected.

**STANDARD:** Chemical agents were delivered into targeted areas. The movement of enemy supplies and equipment to forward areas was delayed by disrupting command and control systems. Enemy movement was successfully channeled into predesignated ambush areas. Enemy supplies and equipment were contaminated. A high rate of casualties were inflicted on enemy forces.

**TASK:** Conduct Electronic Warfare (34-OPFOR-1012)

**CONDITION:** OPFOR employs collection and direction finding assets (ground and air), to monitor and locate enemy forces.

**STANDARD:** The positions of enemy command, intelligence, and logistics units were located. The locations of the positions were forwarded to OPFOR headquarters. Jamming signals were used against enemy radio receivers. Enemy radio nets were monitored and all information of intelligence value was reported to OPFOR HQ.

**ELEMENTS: COMMAND SECTION** 

S1 SECTION

**TASK:** Perform Strength Accounting (12-1-C404.34-0001)

(<u>FM 12-6</u>) (DA PAM 600-8-1) (TC 12-16)

**ITERATION:** 1 2 3 4 5 M (Circle)

COMMANDER/LEADER ASSESSMENT: T P U (Circle)

**CONDITIONS:** Personnel losses and gains have occurred. The daily personnel status report is required. Some iterations of this task should be performed in MOPP4.

**TASK STANDARDS:** The battalion strength data for supported units as recorded on the personnel status report was within plus or minus five percent of the actual strength of companies present for duty.

TASK STEPS AND PERFORMANCE MEASURES	GO	NO-GO
<ol> <li>The personnel administration center collects strength information.         <ul> <li>a. Logs incoming situation reports and messages from subordinate units.</li> <li>b. Spot checks strength reports for missing information.</li> <li>c. Collects other personnel strength information from the tactical operations center and battalion aid station.</li> </ul> </li> </ol>		
<ul> <li>2. The personnel administration center prepares the strength reports.</li> <li>a. Consolidates unit's input.</li> <li>b. Cross checks data with battle roster.</li> <li>c. Prepares the battalion's personnel daily summary portion of personnel status report.</li> <li>d. Completes the personnel requirements report portion of personnel status report.</li> </ul>		
<ul> <li>* 3. The personnel service noncommissioned officer reviews the personnel status report.</li> <li>a. Validates requirements by cross checking against previous reports.</li> <li>b. Advises the S1 on critical personnel shortages.</li> </ul>		
<ul> <li>* 4. The personnel administration center supervisor forwards strength information.</li> <li>a. Provides report to the supporting personnel service company.</li> <li>b. Provides personnel status report to the brigade S1.</li> <li>c. Provides data to parent personnel administration center of cross attached units.</li> </ul>		
<ul> <li>* 5. The S1 disseminates strength information.</li> <li>a. Briefs the command group and staff daily.</li> <li>b. Supports the staff decision making, planning, and estimate process with personnel strength information.</li> </ul>		

TASK PERFORMANCE / EVALUATION SUMMARY BLOCK							
ITERATION	1	2	3	4	5	M	TOTAL
TOTAL TASK STEPS EVALUATED							
TOTAL TASK STEPS "GO"							
TRAINING STATUS "GO"/"NO-GO"							

<sup>&</sup>quot;\*" indicates a leader task step.

Task Number	Task Title	References
805C-PAD-2402(SL2	Provide Input on Personnel Actions Affecting Subordinates	STP 21-24-SMCT
805C-PAD-2461(SL2	Maintain Accountability of Personnel (Status Report)	STP 21-24-SMCT
850-001-2000(SL2)	Employ Accident Prevention Measures and Risk Mgt Process	STP 21-24-SMCT
850-001-3001(SL3) 850-001-4001(SL4)	Control Mission Safety Hazard Integrate Risk Mgt Into Platoon	STP 21-24-SMCT STP 21-24-SMCT
000-001-4001(3L4)	integrate Nisk wigt into Platoon	317 21-24-311101

### SUPPORTING COLLECTIVE TASKS: NONE

## **OPFOR TASKS AND STANDARDS**

TASK: Conduct Electronic Warfare (34-OPFOR-1012)

**CONDITION:** OPFOR employs collection and direction finding assets (ground and air), to monitor and locate enemy forces.

**STANDARD:** The positions of enemy command, intelligence, and logistics units were located. The locations of the positions were forwarded to OPFOR headquarters. Jamming signals were used against enemy radio receivers. Enemy radio nets were monitored and all information of intelligence value was reported to OPFOR HQ.

**ELEMENTS: S1 SECTION** 

**COMMAND SECTION** 

TASK: Process Replacements (12-1-C405.34-0001)

(FM 12-6) (TC 12-16)

**ITERATION:** 1 2 3 4 5 M (Circle)

COMMANDER/LEADER ASSESSMENT: T P U (Circle)

**CONDITIONS:** Replacements arrive in the battalion area. Some iterations of this task should be performed in MOPP4.

**TASK STANDARDS:** Replacements were processed and transported to their units within four hours of their arrival.

TASK STEPS AND PERFORMANCE MEASURES	GO	NO-GO
<ol> <li>The personnel administration center conducts administrative processing.         <ul> <li>Welcomes soldiers and provides an overview of the tactical situation.</li> <li>Obtains and reviews a copy of individual orders.</li> <li>Assigns soldiers to units.</li> <li>Signs soldiers in on DA Forms 647 (Personnel Register) or 647-1 (Personnel Register).</li> <li>Collects medical and dental records, turns them in to the battalion aid station.</li> <li>Adds names to battle roster.</li> <li>Prepares standard installation of division personnel system input.</li> <li>Completes DA Form 3955 (Change of Address and Directory Card) with the soldier's full name, SSN, grade, organization, and mailing address.</li> </ul> </li> </ol>		
<ul> <li>* 2. The S1 or personnel administration center supervisor processes soldiers into the command.</li> <li>a. Briefs soldiers on the unit's mission and the tactical situation.</li> <li>b. Coordinates mess and medical support.</li> <li>c. Inspects soldiers for combat critical clothing shortages and coordinates issue of equipment.</li> <li>d. Schedules transportation to subordinate units.</li> </ul>		

TASK PERFORMANCE / EVALUATION SUMMARY BLOCK							
ITERATION	1	2	3	4	5	M	TOTAL
TOTAL TASK STEPS EVALUATED							
TOTAL TASK STEPS "GO"							
TRAINING STATUS "GO"/"NO-GO"							

<sup>&</sup>quot;\*" indicates a leader task step.

## SUPPORTING INDIVIDUAL TASKS

Task NumberTask TitleReferences805C-PAD-2461(SL2Maintain Accountability of Personnel (Status Report)STP 21-24-SMCT

Task Number	Task Title	References
850-001-2000(SL2)	Employ Accident Prevention Measures and	STP 21-24-SMCT
	Risk Mgt Process	
850-001-3001(SL3)	Control Mission Safety Hazard	STP 21-24-SMCT
850-001-4001(SL4)	Integrate Risk Mgt Into Platoon	STP 21-24-SMCT

### SUPPORTING COLLECTIVE TASKS: NONE

## **OPFOR TASKS AND STANDARDS**

TASK: Conduct Raid (34-OPFOR-1009)

**CONDITION:** OPFOR element has occupied an objective rally point and has orders to conduct a raid on a rear area base.

**STANDARD:** Enemy forces were surprised. Assaulted enemy support base and accomplished assigned tasks. Specified equipment and supplies were destroyed. Decisive engagement was avoided. All personnel were withdrawn from the area within the prescribed time. The collected intelligence data satisfied the Priority Intelligence Requirements.

**ELEMENTS: S1 SECTION** 

COMMAND SECTION

**TASK:** Perform Administrative Functions (12-1-C406.34-0001)

(<u>DA PAM 600-8</u>) (AR 25-400-2) (AR 27-10)

(FM 12-6) (TC 12-16)

**ITERATION:** 1 2 3 4 5 M (Circle)

COMMANDER/LEADER ASSESSMENT: T P U (Circle)

**CONDITIONS:** The battalion is performing its combat mission. Requests for personnel actions are being received. Distribution, Uniform Code of Military Justice actions, and hometown news releases are being received. Some iterations of this task should be performed in MOPP4.

**TASK STANDARDS:** Personnel actions were processed within 12 hours for emergency leaves, 24 hours for direct appointments, and 72 hours for other priority actions.

TASK STEPS AND PERFORMANCE MEASURES	GO	NO-GO
<ol> <li>The personnel administration center collects requests from supported companies and higher headquarters.         <ul> <li>Logs receipt of all actions.</li> <li>Verifies and cross check actions to ensure validity of requirements.</li> <li>Corrects erroneous and incomplete data.</li> </ul> </li> </ol>		
<ol> <li>The personnel administration center processes information.         <ul> <li>Consolidates and set priorities for all personnel actions.</li> <li>Prepares the following appropriate personnel forms: DA Forms 31 (Request Authority for Leave); 67-8 (US Army Officer Evaluation Report); 638 (Recommendation for Award); 1341 (Jumps-Army Allotment Authorization); 2142 (Pay Inquiry); 2446 (Request for Orders); 2627 (Record of Proceedings Under Article 15, UCMJ); 4187 (Personnel Action); and DD Form 2266 (Information for Hometown News Release).</li> <li>Reviews actions for accuracy and completeness.</li> <li>Corrects erroneous and incomplete data.</li> <li>Advises and assists soldiers.</li> </ul> </li> </ol>		
<ul> <li>* 3. S1 or personnel administration center supervisor processes actions.</li> <li>a. Performs technical and administrative reviews.</li> <li>b. Corrects minor errors.</li> <li>c. Approves or recommends approval.</li> <li>d. Dispatches action to higher headquarters for further action.</li> </ul>		
<ul> <li>* 4. S1 or personnel administration center supervisor disseminates information.</li> <li>a. Briefs commander on the status of all personnel actions.</li> <li>b. Informs subordinate companies and soldiers on the status of personnel action.</li> </ul>		
<ul> <li>5. The personnel administration center manages the Awards Program.</li> <li>a. Solicits recommendations for awards.</li> <li>b. Collects and reviews recommendations for awards.</li> <li>c. Initiates procedures for an award.</li> <li>d. Processes DA Form 638.</li> <li>e. Reviews and authenticates DA Form 638.</li> </ul>		

TASK STEPS AND PERFORMANCE MEASURES	GO	NO-GO
f. Establishes a suspense and forwards a copy of DA Form 638 to approving authority.		
<ul> <li>g. Presents awards to service members with appropriate ceremony, when situation permits.</li> </ul>		
<ul> <li>h. Processes DA Form 31 and annotates DA Form 4179-R (Leave Control Log) IAW AR 630-5.</li> </ul>		
<ul><li>i. Reviews SIDPERS transactions for accuracy and completeness.</li><li>j. Prepares SIDPERS input.</li></ul>		
k. Returns SIDPERS transactions requiring signatures.		
<ul> <li>I. Forwards changes on unit transmittal letter.</li> <li>m. Notifies service member when a SIDPERS transaction is either approved or</li> </ul>		
disapproved.		
<ul><li>n. Request evaluation reports from the personnel service company.</li><li>o. Receives evaluation reports from the personnel service company.</li></ul>		
p. Establishes internal suspense for the evaluation report.		
q. Forwards evaluation work sheets to appropriate subordinate units.		
r. Reviews returned evaluation reports for completeness and accuracy.		
s. Prepares evaluation reports to be forwarded to higher headquarters.		
<ul> <li>t. Returns completed evaluation reports for required signatures.</li> <li>u. Checks returned evaluation reports to ensure signatures and dates are</li> </ul>		
correct.		
v. Forwards completed evaluation report to the personnel service company.		
<ul> <li>w. Sets suspense date to ensure the soldier receives a copy of the processed evaluation report.</li> </ul>		
6. The personnel administration center provides administrative support.		
<ul> <li>a. Maintains suspense control.</li> <li>b. Types all standing operating procedures and correspondence for the battalion commander, XO, and the units. This includes memorandums, letters, endorsements, comments, and accident reports and forms.</li> </ul>		
<ul><li>c. Operates and maintains reproduction equipment.</li><li>d. Picks up distribution from higher headquarters.</li></ul>		
e. Sorts distribution and secures, as appropriate.		
f. Delivers distribution.		
<ul> <li>g. Collects, sorts, and distributes distribution from staff sections, subordinates and attached units.</li> </ul>		
h. Maintains required blank forms and publications.		
<ul> <li>7. The personnel administration center processes promotion recommendations.</li> <li>a. Verifies service member's time-in-grade requirements.</li> <li>b. Verifies service member's time-in-service requirements.</li> </ul>		
c. Forwards list of names of eligible soldiers to subordinate units.		
d. Maintains required modern army record keeping system files.		
e. Forwards promotion recommendation for individuals beyond commander's		
authority to appropriate promotion authority.		
<ul> <li>f. Prepares and forwards DA Form 2446 for a promotion.</li> <li>g. Verifies proper distribution of promotion orders (individual, personnel, and finance).</li> </ul>		
The personnel administration center processes nonjudicial punishment documents.		
a. Initiates DA Form 268.		
<ul><li>b. Drafts a summary of the violation.</li><li>c. Assembles investigation reports and witness statements.</li></ul>		

TASK STEPS AND PERFORMANCE MEASURES	GO	NO-GO
<ul> <li>d. Forwards the nonjudicial punishment packet to commanders as the tactical situation permits.</li> </ul>		
e. Prepares formal Article 15 document and returns it to commander for action.		
f. Reviews nonjudicial punishment to determine if it is within the limits of Article 15 of the Uniform Code of Military Justice.		
<ul> <li>g. Completes the commander's action and returns it to commander for signature.</li> </ul>		
h. Forwards completed document to appropriate agencies. i. Finalizes DA Form 268.		
j. Processes nonjudicial punishment appeals.		
<ul> <li>k. Forwards appealed Article 15 packet (with Staff Judge Advocate advice) to the appellate authority for action.</li> </ul>		
9. The personnel administration center section provides financial assistance.		
a. Processes pay documents such as DA Forms 2142 (Pay Inquiry), 1341		
(JUMPS-Army Allotment Authorization), 3685 (JUMPS-Army Pay		
Elections), and DD Form 1172 (Application for Uniformed Services Identification Card DEERS Enrollment).		
b. Distributes leave and earnings statement.		

TASK PERFORMANCE / EVALUATION SUMMARY BLOCK							
ITERATION	1	2	3	4	5	M	TOTAL
TOTAL TASK STEPS EVALUATED							
TOTAL TASK STEPS "GO"							
TRAINING STATUS "GO"/"NO-GO"							

<sup>&</sup>quot;\*" indicates a leader task step.

Task Number	Task Title	References
181-101-2023(SL2)	Enforce the Uniform Code of Military Justice (UCMJ)	STP 21-24-SMCT
805C-PAD-1001(SL4	Prepare a Standing Operating Procedure (SOP)	STP 21-24-SMCT
805C-PAD-1245(SL4	Support Unit And Family Readiness Through The Army Family Team Building (AFTB) Program	STP 21-24-SMCT
805C-PAD-2044(SL2	Recommend Individual for Award and/or Decoration	STP 21-24-SMCT
805C-PAD-2402(SL2	Provide Input on Personnel Actions Affecting Subordinates	STP 21-24-SMCT
805C-PAD-2461(SL2	Maintain Accountability of Personnel (Status Report)	STP 21-24-SMCT
805C-PAD-4357(SL4	Manage Subordinate Soldier's Deployment Requirements	STP 21-24-SMCT
850-001-2000(SL2)	Employ Accident Prevention Measures and Risk Mgt Process	STP 21-24-SMCT
850-001-3001(SL3)	Control Mission Safety Hazard	STP 21-24-SMCT
850-001-4001(SL4)	Integrate Risk Mgt Into Platoon	STP 21-24-SMCT

# SUPPORTING COLLECTIVE TASKS: NONE

#### **OPFOR TASKS AND STANDARDS**

**TASK:** Disrupt Enemy Movement and Operations Using Persistent and Non-Persistent Chemical Weapons (34-OPFOR-1001)

**CONDITION:** Conventional artillery weapons or aircraft are available to deliver chemical weapons. Routes and key bases in the rear area have been selected.

**STANDARD:** Chemical agents were delivered into targeted areas. The movement of enemy supplies and equipment to forward areas was delayed by disrupting command and control systems. Enemy movement was successfully channeled into predesignated ambush areas. Enemy supplies and equipment were contaminated. A high rate of casualties were inflicted on enemy forces.

TASK: Conduct Raid (34-OPFOR-1009)

**CONDITION:** OPFOR element has occupied an objective rally point and has orders to conduct a raid on a rear area base.

**STANDARD:** Enemy forces were surprised. Assaulted enemy support base and accomplished assigned tasks. Specified equipment and supplies were destroyed. Decisive engagement was avoided. All personnel were withdrawn from the area within the prescribed time. The collected intelligence data satisfied the Priority Intelligence Requirements.

**ELEMENTS: S1 SECTION** 

**COMMAND SECTION** 

**TASK:** Prepare Personnel for Deployment (12-1-C409.34-0001)

(TC 12-16) (AR 220-10) (AR 600-38)

(AR 600-8-14)

**ITERATION:** 1 2 3 4 5 M (Circle)

COMMANDER/LEADER ASSESSMENT: T P U (Circle)

**CONDITIONS:** The battalion is tasked to deploy to a theater of operations. The battalion S1 is assigned the responsibility of processing personnel for overseas movement. Some iterations of this task should be performed in MOPP4.

**TASK STANDARDS:** Battalion soldiers were administratively prepared for deployment within the time frame specified in the OPORD and letter of instruction.

TASK STEPS AND PERFORMANCE MEASURES	GO	NO-GO
<ol> <li>Plan the preparation for overseas movement processing.         <ul> <li>a. Review battalion preparation for overseas movement processing plan and standing operating procedures.</li> <li>b. Coordinate plan with supporting and supported units.</li> <li>c. Establish processing requirements.</li> <li>d. Develop support requirements.</li> <li>e. Prepare and publish letter of instruction.</li> <li>f. Brief the command group.</li> </ul> </li> </ol>		
<ul> <li>2. Organize soldier processing.</li> <li>a. Establish preparation for overseas movement processing site.</li> <li>b. Schedule units.</li> <li>c. Coordinate preparation for overseas movement processing support.</li> <li>d. Support and supervise subordinate unit processing.</li> <li>e. Prepare status reports.</li> </ul>		
Conduct the preparation for overseas movement processing.     a. Ensure personnel administration center personnel understand their duties and responsibilities.     b. Ensure unit records and rosters are updated.		
<ul> <li>4. Assist dependent processing.</li> <li>a. Review dependent care plans, wills, powers of attorney, records of emergency data, and group life insurance elections.</li> <li>b. Establish briefing site and schedules.</li> <li>c. Support and monitor dependent briefings.</li> </ul>		

TASK PERFORMANCE / EVALUATION SUMMARY BLOCK							
ITERATION	1	2	3	4	5	М	TOTAL
TOTAL TASK STEPS EVALUATED							
TOTAL TASK STEPS "GO"							
TRAINING STATUS "GO"/"NO-GO"							

<sup>&</sup>quot;\*" indicates a leader task step.

Task Number	Task Title	References
805C-PAD-1245(SL4	Support Unit And Family Readiness Through The Army Family Team Building (AFTB) Program	STP 21-24-SMCT
805C-PAD-4357(SL4	Manage Subordinate Soldier's Deployment Requirements	STP 21-24-SMCT
850-001-2000(SL2)	Employ Accident Prevention Measures and Risk Mgt Process	STP 21-24-SMCT
850-001-3001(SL3) 850-001-4001(SL4)	Control Mission Safety Hazard Integrate Risk Mgt Into Platoon	STP 21-24-SMCT STP 21-24-SMCT

SUPPORTING COLLECTIVE TASKS: NONE

**OPFOR TASKS AND STANDARDS: NONE** 

**ELEMENT: COMPANY HEADQUARTERS** 

**TASK:** Maintain Company Strength (12-2-C321.34-0001)

(<u>FM 12-15</u>) (FM 101-5) (FM 12-6)

(TC 12-16)

**ITERATION:** 1 2 3 4 5 M (Circle)

COMMANDER/LEADER ASSESSMENT: T P U (Circle)

**CONDITIONS:** Company has resumed combat operations. Casualties have occurred and replacements are arriving. During operations, the unit may encounter separate or multiple air, Level I threat, nuclear, biological, and chemical, and terrorist attacks. Casualty processing and replacement actions continue during lulls in combat operations. Task may occur in a field or military operations in urban terrain environment. Tactical SOP is available. Some iterations of this task should be performed in MOPP4.

**TASK STANDARDS:** All personnel reports, which account for company personnel, were submitted daily or as required. New personnel were absorbed into combat critical positions. The time required to prepare increases when conducting this task in MOPP-4.

TASK STEPS AND PERFORMANCE MEASURES	GO	NO-GO
<ol> <li>Collect strength information from subordinate sections.</li> <li>a. Log situation report and other personnel information.</li> <li>b. Verify strength data.</li> <li>c. Correct erroneous and incomplete data.</li> </ol>		
<ul> <li>2. Process information.</li> <li>a. Consolidate subordinate element personnel information.</li> <li>b. Determine critical shortages and cross leveling requirements.</li> <li>c. Update the battle roster.</li> <li>d. Prepare hasty strength reports.</li> </ul>		
<ul> <li>3. Process replacements.</li> <li>a. Brief replacements on mission, tactical situation, company policies and procedures, specific duties, and site/company orientation.</li> <li>b. Add soldiers names to battle roster.</li> <li>c. Inspect critical clothing and equipment for shortages.</li> <li>d. Coordinate the issue of needed items.</li> <li>e. Arrange movement of replacements to platoon of assignment.</li> </ul>		
<ul> <li>* 4. First Sergeant disseminates strength information.</li> <li>a. Briefs commander on unit strength and replacement status.</li> <li>b. Forwards personnel situation report, hasty strength reports, Casualty Feeder Reports (DA Form 1156), and Witness Statements (DA Form 1155) to supporting S1 section.</li> <li>c. Informs subordinate sections of projected replacements.</li> </ul>		
<ul> <li>* 5. Company Commander performs strength management functions.</li> <li>a. Directs cross leveling.</li> <li>b. Verifies combat critical personnel requirements.</li> <li>c. Reviews strength management reports.</li> <li>d. Spot checks strength information processing.</li> <li>e. Briefs superiors on unit strength and replacement status.</li> </ul>		

TASK PERFORMANCE / EVALUATION SUMMARY BLOCK							
ITERATION 1 2 3 4 5 M TOTAL						TOTAL	
TOTAL TASK STEPS EVALUATED							
TOTAL TASK STEPS "GO"							
TRAINING STATUS "GO"/"NO-GO"							

<sup>&</sup>quot;\*" indicates a leader task step.

Task Number	Task Title	References
01-9001.17-0003	Build a Cohesive Unit or Organization	STP 21-II-MQS
		STP 21-I-MQS
01-9001.19-0002	Take Charge of a Company, Staff Section, or Equivalent Sized Organization	STP 21-II-MQS
		STP 21-I-MQS
03-0170.01-1005	Perform Wartime Strength Accounting at Unit Level	STP 21-II-MQS
		STP 21-I-MQS
03-9001.11-0002	Establish a Positive Command Climate	STP 21-II-MQS
		STP 21-I-MQS
03-9001.12-0003	Communicate Effectively as a Commander or Staff Officer	STP 21-II-MQS
		STP 21-I-MQS
03-9001.14-0002	Motivate Subordinates to Accomplish Unit Missions	STP 21-II-MQS
		STP 21-I-MQS
805C-PAD-2461(SL2	Maintain Accountability of Personnel (Status Report)	STP 21-24-SMCT
805C-PAD-4595(SL4	Supervise Cross-leveling of Personnel	STP 21-24-SMCT
850-001-2000(SL2)	Employ Accident Prevention Measures and Risk Mgt Process	STP 21-24-SMCT
850-001-3001(SL3)	Control Mission Safety Hazard	STP 21-24-SMCT
850-001-4001(SL4)	Integrate Risk Mgt Into Platoon	STP 21-24-SMCT

## SUPPORTING COLLECTIVE TASKS: NONE

## **OPFOR TASKS AND STANDARDS**

TASK: Conduct Electronic Warfare (34-OPFOR-1012)

**CONDITION:** OPFOR employs collection and direction finding assets (ground and air), to monitor and locate enemy forces.

**STANDARD:** The positions of enemy command, intelligence, and logistics units were located. The locations of the positions were forwarded to OPFOR headquarters. Jamming signals were used against enemy radio receivers. Enemy radio nets were monitored and all information of intelligence value was reported to OPFOR HQ.

**TASK:** Disrupt Enemy Movement and Operations Using Persistent and Non-Persistent Chemical Weapons (34-OPFOR-1001)

**CONDITION:** Conventional artillery weapons or aircraft are available to deliver chemical weapons. Routes and key bases in the rear area have been selected.

**STANDARD:** Chemical agents were delivered into targeted areas. The movement of enemy supplies and equipment to forward areas was delayed by disrupting command and control systems. Enemy movement was successfully channeled into predesignated ambush areas. Enemy supplies and equipment were contaminated. A high rate of casualties were inflicted on enemy forces.

**ELEMENTS: ANAL & CTRL ELEM HQ** 

**COMPANY** 

COMPANY HEADQUARTERS

SVC SPT PLT HQ CE/IEW MAINT PLT HQ

**TASK:** Maintain Troop Morale and Combat Capability (12-2-C338.34-0001)

(FM 26-2) (FM 21-20) (FM 22-9)

**ITERATION:** 1 2 3 4 5 M (Circle)

COMMANDER/LEADER ASSESSMENT: T P U (Circle)

**CONDITIONS:** Company is preparing to resume combat operations. During preparations, the unit may encounter separate or multiple air, level-1 threat, nuclear, biological, and chemical, and terrorist attacks. Preparations occur during lulls in combat operations. Task may occur in a field or military operations in urban terrain environment. tactical standing operating procedures is available. Some iterations of this task should be performed in MOPP4.

**TASK STANDARDS:** The company followed and applied techniques to counter performance degradation and to enhance combat effectiveness. The time required to prepare is increased when conducting this task in MOPP-4.

TASK STEPS AND PERFORMANCE MEASURES	GO	NO-GO
<ul> <li>* 1. Company commander executes actions to keep soldiers informed.</li> <li>a. Issues warning orders, OPORDs, and FRAGOs to the lowest possible level.</li> <li>b. Provides soldiers an accurate assessment of the friendly and enemy situation.</li> <li>c. Informs soldiers of the leaders' intentions.</li> <li>d. Speaks positive concerning the unit's mission, purpose, and abilities.</li> <li>e. Encourages a positive attitude throughout the unit.</li> <li>f. Quell and prevent rumors.</li> <li>g. Disseminates command information including the availability of religious support.</li> </ul>		
<ul> <li>* 2. Company commander and first sergeant implement the unit's sleep plan.</li> <li>a. Develop the unit's sleep plan.</li> <li>b. Provide and designate safe, secure areas away from vehicles and mission site for sleep.</li> <li>c. Provide opportunity for the maximum number of soldiers to sleep/rest when possible.</li> <li>d. Specify and provide time for leaders to sleep/rest.</li> <li>e. Adjust the plan to the tactical situation.</li> </ul>		
<ul> <li>* 3. Implement task rotation restructuring procedures.</li> <li>a. Cross train soldiers on critical tasks.</li> <li>b. Develop plans for the rotation of soldiers between demanding and nondemanding tasks.</li> <li>c. Assign two soldiers to function independently on tasks requiring a high degree of accuracy, e.g. mathematical computations (duplicate efforts).</li> </ul>		
<ul> <li>* 4. Implement stress coping and management techniques.</li> <li>a. Teach soldiers relaxation techniques prior to deployment.</li> <li>b. Ensure the unit implements a "buddy system" to observe signs of stress or battle fatigue among soldiers and leaders.</li> </ul>		

TASK STEPS AND PERFORMANCE MEASURES	GO	NO-GO
c. Ensure soldiers use relaxation techniques when needed. d. Facilitate the acceptance of newly arrived soldiers into the unit. e. Reintegrate return-to-duty, stressed, or battle fatigued soldiers into the unit.		
<ul> <li>* 5. Company commander/first sergeant implement stress treatment techniques.</li> <li>a. Develop a plan to deal with "mild" and more serious stress or battle fatigue cases.</li> <li>b. Assign soldiers who show signs of stress or battle fatigue to simpler tasks.</li> <li>c. Ensure soldiers are supportive, in speech and behavior, of soldiers suffering from stress or battle fatigue.</li> <li>d. Move stressed or battle fatigued soldiers (who do not show improvement after resting) to unit trains, supporting units, or medical facilities.</li> </ul>		
<ul> <li>e. Refer for medical evaluation or care, those soldiers who have serious signs of stress or battle fatigue or are not recuperating.</li> </ul>		
<ul> <li>6. Company command group provides morale, welfare, and recreation support.</li> <li>a. Implement a sports programs as mission allows.</li> <li>b. Provide hot rations.</li> <li>c. Coordinate soldier mail support.</li> <li>d. Coordinate combat payments.</li> <li>e. Coordinate clothing exchange and personal hygiene area support.</li> <li>f. Coordinate issue and sale of soldier comfort, morale, and welfare items.</li> <li>g. Coordinate legal support.</li> <li>h. Advise higher headquarters on unit morale, welfare, and recreation status.</li> </ul>		
<ul> <li>* 7. Maintain soldiers' fitness.</li> <li>a. Monitor soldiers' fitness.</li> <li>b. Conduct physical training (as the time and combat situation allow).</li> <li>c. Implement personal hygiene and field sanitation procedures.</li> <li>d. Correct problem areas.</li> <li>e. Brief the commander on soldiers fitness status.</li> </ul>		
<ul> <li>* 8. Company commander administers Uniform Code of Military Justice.</li> <li>a. Evaluates evidence and determines appropriate disposition of reported violations of the Uniform Code of Military Justice.</li> <li>b. Administers nonjudicial punishment.</li> <li>c. Forwards charges for trial by courts martial.</li> </ul>		
<ul> <li>* 9. Company commander disposes of disciplinary infractions and misconduct by other than Judicial or nonjudicial proceedings.</li> <li>a. Counsels soldiers for indebtedness.</li> <li>b. Counsels soldiers for nonsupport of dependents.</li> <li>c. Initiates letters of reprimand/admonition.</li> <li>d. Initiates administrative separations.</li> </ul>		

TASK PERFORMANCE / EVALUATION SUMMARY BLOCK							
ITERATION	1	2	3	4	5	M	TOTAL
TOTAL TASK STEPS EVALUATED							
TOTAL TASK STEPS "GO"							
TRAINING STATUS "GO"/"NO-GO"							

<sup>&</sup>quot;\*" indicates a leader task step.

Tool Nombon	T1 T'41-	D. (
Task Number	Task Title	References
01-9001.17-0003	Build a Cohesive Unit or Organization	STP 21-II-MQS
		STP 21-I-MQS
01-9001.19-0002	Take Charge of a Company, Staff Section, or	STP 21-II-MQS
	Equivalent Sized Organization	
	-	STP 21-I-MQS
01-9007.01-0250	Brief to Inform, Persuade, or Direct	STP 21-II-MQS
	, , ,	STP 21-I-MQS
01-9080.10-3001	Administer Military Justice at Company Level	STP 21-II-MQS
	rianimistor inimian's Gasties at Gompany 2010.	STP 21-I-MQS
03-0001.00-0028	Develop a Physical Fitness Program at the	STP 21-II-MQS
00 0001:00 0020	Company or Battalion Level	OTT ZT II WIGO
	Company of Battation Level	STP 21-I-MQS
03-0150.00-1003	Recommend Enlisted Personnel for Reduction	STP 21-II-MQS
03-0130.00-1003		31P 21-11-WQ3
	for Inefficiency or Misconduct	CTD 04 I MOC
00 0004 44 0000	E ( 18 1   B   88   O   108   (	STP 21-I-MQS
03-9001.11-0002	Establish a Positive Command Climate	STP 21-II-MQS
		STP 21-I-MQS
03-9001.12-0003	Communicate Effectively as a Commander or	STP 21-II-MQS
	Staff Officer	
		STP 21-I-MQS
03-9001.14-0002	Motivate Subordinates to Accomplish Unit	STP 21-II-MQS
	Missions	
		STP 21-I-MQS
03-9001.15-0002	Conduct Subordinate Counseling	STP 21-II-MQS
	_	STP 21-I-MQS
03-9001.15-0003	Develop a Unit Counseling Program	STP 21-II-MQS
		STP 21-I-MQS
03-9003.02-0001	Manage Accident Risk in Unit Operations	STP 21-II-MQS
	manage riceiaem men in em eperaneme	STP 21-I-MQS
03-9003.03-0001	Supervise the Management of Accident Risk	STP 21-II-MQS
00 0000.00 000.	in Unit Operations	311 21 11 mgs
	in onit operations	STP 21-I-MQS
181-101-2023(SL2)	Enforce the Uniform Code of Military Justice	STP 21-24-SMCT
101-101-2023(SL2)	(UCMJ)	31F 21-24-3MC1
805C-PAD-1245(SL4		STP 21-24-SMCT
605C-PAD-1245(3L4	Support Unit And Family Readiness Through	31P 21-24-3WC1
	The Army Family Team Building (AFTB)	
0050 DAD 0044/010	Program	OTD 04 04 0MOT
805C-PAD-2044(SL2	Recommend Individual for Award and/or	STP 21-24-SMCT
	Decoration	
805C-PAD-4595(SL4	Supervise Cross-leveling of Personnel	STP 21-24-SMCT
850-001-2000(SL2)	Employ Accident Prevention Measures and	STP 21-24-SMCT
	Risk Mgt Process	
850-001-3001(SL3)	Control Mission Safety Hazard	STP 21-24-SMCT
850-001-4001(SL4)	Integrate Risk Mgt Into Platoon	STP 21-24-SMCT
S1-0150.00-1001	Monitor the Suspension of Favorable	STP 21-II-MQS
	Personnel Actions - FLAG	
		STP 21-I-MQS
S3-0150.00-1002	Process Administrative Discharges	STP 21-II-MQS
	Ŭ	STP 21-I-MQS
S3-9001.18-0002	Minimize Combat Stress	STP 21-II-MQS
		STP 21-I-MQS
		- : · - : : : : · · · · · · · · · · · ·

### SUPPORTING COLLECTIVE TASKS: NONE

### **OPFOR TASKS AND STANDARDS**

**TASK:** Disrupt Enemy Movement and Operations Using Persistent and Non-Persistent Chemical Weapons (34-OPFOR-1001)

**CONDITION:** Conventional artillery weapons or aircraft are available to deliver chemical weapons. Routes and key bases in the rear area have been selected.

**STANDARD:** Chemical agents were delivered into targeted areas. The movement of enemy supplies and equipment to forward areas was delayed by disrupting command and control systems. Enemy movement was successfully channeled into predesignated ambush areas. Enemy supplies and equipment were contaminated. A high rate of casualties were inflicted on enemy forces.

TASK: Conduct Air Attacks (34-OPFOR-1006)

**CONDITION:** OPFOR elements in the rear area have forwarded the coordinates of enemy facilities/elements. OPFOR aircraft have been dispatched to attack enemy installations or convoys.

**STANDARD:** Support sites, command and control facilities, and/or convoys were located. Attack runs on designated targets were conducted. Enemy equipment, supplies, and vehicles were destroyed and enemy personnel were killed.

**ELEMENTS: SVC SPT PLT HQ** 

CE/IEW MAINT PLT HQ ANAL & CTRL ELEM HQ

**COMPANY** 

**COMPANY HEADQUARTERS** 

TASK: Combat Battlefield Stress (12-3-C215.34-0001)

(FM 22-9) (FM 26-2)

ITERATION: 1 2 3 4 5 M (Circle)

COMMANDER/LEADER ASSESSMENT: T P U (Circle)

**CONDITIONS:** Element is deployed performing its combat mission on a continuous or near continuous basis over prolonged periods of time. Some iterations of this task should be performed in MOPP4.

**TASK STANDARDS:** The element followed and applied techniques to counter degradation of morale, training, and physical condition of personnel.

TASK STEPS AND PERFORMANCE MEASURES	GO	NO-GO
<ul> <li>* 1. Perform leader actions.</li> <li>a. Keep soldiers informed.</li> <li>b. Issue warning orders, OPORDs, and FRAGOs to the lowest possible level.</li> <li>c. Provide soldiers an accurate assessment of the friendly and OPFOR situation.</li> <li>d. Tell the soldiers of the leader's intentions.</li> <li>e. Speak positively concerning the element's mission, purpose, and abilities.</li> <li>f. Maintain a positive attitude throughout the element.</li> <li>g. Quell and prevent rumors.</li> </ul>		
<ul> <li>* 2. Implement element sleep plan.</li> <li>a. Develop and enforce a specific work-rest-sleep plan.</li> <li>b. Provide safe, secure areas away from vehicles and other activities for sleep.</li> <li>c. Provide opportunity for the maximum number of soldiers to sleep or rest when possible.</li> <li>d. Specify and provide time for leaders to sleep or rest.</li> <li>e. Adjust the plan to the tactical situation.</li> <li>f. Ensure all soldiers receive a minimum of four hours uninterrupted sleep and/or five hours interrupted sleep per 24-hour period, preferably between the hours of 2400 and 0600.</li> <li>NOTE: This is the minimum requirement for sustained operations.</li> <li>g. Priority for sleep should go to those whose judgment and decision making are critical to mission accomplishment.</li> </ul>		
<ul> <li>* 3. Implement task rotation or restructuring procedures.</li> <li>a. Cross train soldiers on critical tasks.</li> <li>b. Develop a plan for rotation of soldiers between demanding and nondemanding tasks.</li> <li>c. Assign two soldiers to function independently on tasks requiring a high degree of accuracy (for example, mathematical computations (duplicate efforts).</li> </ul>		
efforts).  * 4. Implement stress coping and management techniques.		

TASK STEPS AND PERFORMANCE MEASURES	GO	NO-GO
<ul> <li>a. Implement a buddy system to observe signs of stress or battle fatigue among soldiers and leaders.</li> <li>NOTE: Indicators of stress or battle fatigue (list is not all inclusive): 1. Shaking, constant moving around. 2. Physical exhaustion. 3. Tension, head and back ache.</li> <li>4. Vacant stare. 5. Rapid talking, constant suggesting. 6. Memory loss (time, place, orders). 7. Social withdrawal, silence. 8. Rapid emotional shifts. 9. Arguing, starting fights. 10. Inattention to personal hygiene. <ul> <li>b. Ensure soldiers use relaxation techniques when needed.</li> </ul> </li> <li>NOTE: Relaxation techniques: 1. Take deep breaths, shrug shoulders. 2. Stretch your entire body. 3. Tense muscles for five seconds, then relax, start with toes and work upward to your head. 4. Think "relax," practice self suggestion techniques.</li> </ul>		
<ul> <li>* 5. Orient and ensure acceptance of newly arrived soldiers into the element.</li> <li>a. Where soldier works.</li> <li>b. With whom soldier works.</li> <li>c. Make soldier feel like part of the team.</li> <li>d. Inventory soldier's equipment.</li> <li>e. Issue any shortages.</li> <li>f. Brief new soldiers on present situation.</li> <li>g. Furnish and brief soldiers on tactical standing operating procedures.</li> <li>h. Inquire about personnel data and training skills.</li> </ul>		
* 6. Reintegrate return-to-duty, stress, or battle fatigued soldiers into the element.		

TASK PERFORMANCE / EVALUATION SUMMARY BLOCK							
ITERATION 1 2 3 4 5 M TOTAL						TOTAL	
TOTAL TASK STEPS EVALUATED							
TOTAL TASK STEPS "GO"							
TRAINING STATUS "GO"/"NO-GO"							

<sup>&</sup>quot;\*" indicates a leader task step.

Task Number	Task Title	References
04-5030.00-2018	Check Soldiers Sleeping in Mission-Oriented Protective Posture 4	STP 21-II-MQS
		STP 21-I-MQS
071-326-5502(SL2)	Issue a Fragmentary Order	STP 21-24-SMCT
071-326-5503(SL2)	Issue a Warning Order	STP 21-24-SMCT
071-326-5505(SL2)	Issue an Oral Operation Order	STP 21-24-SMCT
081-831-1000(SL1)	EVALUATE A CASUALTY	STP 21-1-SMCT
081-831-1047(SL4)	SUPERVISE THE IMPLEMENTATION OF	STP 21-24-SMCT
	PREVENTIVE MEDICINE POLICIES	
081-831-1053(SL1)	PRACTICE INDIVIDUAL PREVENTIVE	STP 21-1-SMCT
	MEDICINE COUNTERMEASURES	
081-831-1054(SL2)	EVACUATE CASUALTIES	STP 21-24-SMCT
081-831-9000(SL2)	IMPLEMENT PREVENTIVE MEDICINE	STP 21-24-SMCT
	MEASURES (PMM)	
805C-PAD-4595(SL4	Supervise Cross-leveling of Personnel	STP 21-24-SMCT
850-001-2000(SL2)	Employ Accident Prevention Measures and	STP 21-24-SMCT
	Risk Mgt Process	
850-001-3001(SL3)	Control Mission Safety Hazard	STP 21-24-SMCT

Task Number	Task Title	References
850-001-4001(SL4)	Integrate Risk Mgt Into Platoon	STP 21-24-SMCT
S3-9001.18-0001	Manage Organizational Stress	STP 21-II-MQS
		STP 21-I-MQS
S3-9001.18-0002	Minimize Combat Stress	STP 21-II-MQS
		STP 21-I-MQS

#### SUPPORTING COLLECTIVE TASKS: NONE

### **OPFOR TASKS AND STANDARDS**

TASK: Conduct Aerial Reconnaissance (34-OPFOR-1007)

**CONDITION:** OPFOR HQ requires intelligence on the location and identification of enemy elements. Aircraft is dispatched to take photographs and conduct a visual inspection of enemy area.

**STANDARD:** Located and photographed enemy positions in assigned sectors, to include: support and storage bases and command and control facilities. Visual checks were conducted when possible. The enemy was not engaged. Priority Intelligence Requests and other Information Requirements were reported to OPFOR HQ.

TASK: Conduct Air Attacks (34-OPFOR-1006)

**CONDITION:** OPFOR elements in the rear area have forwarded the coordinates of enemy facilities/elements. OPFOR aircraft have been dispatched to attack enemy installations or convoys.

**STANDARD:** Support sites, command and control facilities, and/or convoys were located. Attack runs on designated targets were conducted. Enemy equipment, supplies, and vehicles were destroyed and enemy personnel were killed.

**ELEMENTS: SVC SPT PLT HQ** 

CE/IEW MAINT PLT HQ ANAL & CTRL ELEM HQ

**TASK:** Maintain Platoon Strength (12-3-C216.34-0001)

(FM 12-15) (FM 12-6) (FM 3-3)

(FM 3-5) (TC 12-16)

ITERATION: 1 2 3 4 5 M (Circle)

COMMANDER/LEADER ASSESSMENT: T P U (Circle)

**CONDITIONS:** Platoon has resumed combat operations. Casualties have occurred and replacements are arriving. During operations, the unit may encounter separate or multiple air; level 1 threat; nuclear, biological, and chemical; and terrorist attacks. Casualty processing and replacement actions continue during lulls in combat operations. Task may occur in a field or military operations in urban terrain environment. Tactical standing operating procedures is available. Some iterations of this task should be performed in MOPP4.

**TASK STANDARDS:** A personnel status report that accounts for all platoon personnel was provided daily or as required. The time required to prepare is increased when conducting this task in MOPP-4.

TASK STEPS AND PERFORMANCE MEASURES	GO	NO-GO
Take immediate action.     a. Perform first aid on wounded soldiers.     b. Request medical aid (as needed).		
<ul> <li>* 2. Report personnel status of squad.</li> <li>a. Account for all assigned or attached personnel.</li> <li>b. Prepare DA Form 1156 (Casualty Feeder Report) for killed or wounded soldiers (body under U.S. control).</li> <li>c. Prepare DA Form 1155 (Witness Statement on individual) for captured or missing soldiers (body not under U.S. control).</li> <li>d. Forward reports and completed forms to the company command post.</li> </ul>		
<ul> <li>* 3. Platoon leader/platoon sergeant process strength information.</li> <li>a. Consolidate squad personnel reports.</li> <li>b. Record situation reports and other personnel information.</li> <li>c. Direct cross leveling training to fill critical positions caused by casualties.</li> <li>d. Collect casualty reports (DA Forms 1155 and 1156).</li> <li>e. Update battle roster/platoon strength accountability system.</li> <li>f. Determine critical replacement requirements.</li> <li>g. Prepare strength report in accordance with the unit standing operating procedures.</li> </ul>		
<ul> <li>* 4. Platoon leader/platoon sergeant process replacements.</li> <li>a. Brief replacements on mission, tactical situation, platoon policies and procedures, specific duties, and site/platoon orientation.</li> <li>b. Enter soldiers' name, MOS, and duty position onto platoon accountability system/battle roster.</li> <li>c. Inspect soldiers for combat critical clothing and equipment.</li> <li>d. Arrange for issue of missing required items of combat critical clothing and equipment.</li> <li>e. Implement buddy system.</li> <li>f. Arrange for movement of soldiers to assignments.</li> </ul>		

TASK STEPS AND PERFORMANCE MEASURES	GO	NO-GO
<ul> <li>* 5. Platoon leader/platoon sergeant report personnel status.</li> <li>a. Forward completed DA Forms 1155 and 1156.</li> <li>b. Transmit strength report and other requested personnel information.</li> </ul>		

TASK PERFORMANCE / EVALUATION SUMMARY BLOCK							
ITERATION	ITERATION         1         2         3         4         5         M         TOTAL						TOTAL
TOTAL TASK STEPS EVALUATED							
TOTAL TASK STEPS "GO"							
TRAINING STATUS "GO"/"NO-GO"							

<sup>&</sup>quot;\*" indicates a leader task step.

Task Number	Task Title	References
01-9001.17-0002	Develop a Cohesive Platoon Sized Organization	STP 21-II-MQS
	-	STP 21-I-MQS
01-9007.01-0250	Brief to Inform, Persuade, or Direct	STP 21-II-MQS
		STP 21-I-MQS
03-9007.01-0020	Give Briefings	STP 21-II-MQS
27. 422.2227(21.4)	<b>.</b>	STP 21-I-MQS
071-430-0007(SL4)	Consolidate a Platoon Following Enemy Contact While in the Defense	STP 21-24-SMCT
071-430-0008(SL4)	Reorganize a Platoon Following Enemy Contact While in the Defense	STP 21-24-SMCT
081-831-0101(SL2)	REQUEST MEDICAL EVACUATION	STP 21-24-SMCT
081-831-1000(SL1)	EVALUATE A CASUALTY	STP 21-1-SMCT
081-831-1003(SL1)	PERFORM FIRST AID TO CLEAR AN	STP 21-1-SMCT
	OBJECT STUCK IN THE THROAT OF A	
004 004 4005(01.4)	CONSCIOUS CASUALTY	OTD 04 4 0140T
081-831-1005(SL1)	PERFORM FIRST AID TO PREVENT OR CONTROL SHOCK	STP 21-1-SMCT
081-831-1007(SL1)	PERFORM FIRST AID FOR BURNS	STP 21-1-SMCT
081-831-1025(SL1)	PERFORM FIRST AID FOR AN OPEN ABDOMINAL WOUND	STP 21-1-SMCT
081-831-1026(SL1)	PERFORM FIRST AID FOR AN OPEN CHEST WOUND	STP 21-1-SMCT
081-831-1032(SL1)	PERFORM FIRST AID FOR BLEEDING OF AN EXTREMITY	STP 21-1-SMCT
081-831-1033(SL1)	PERFORM FIRST AID FOR AN OPEN HEAD WOUND	STP 21-1-SMCT
081-831-1034(SL1)	PERFORM FIRST AID FOR A SUSPECTED FRACTURE	STP 21-1-SMCT
081-831-1042(SL1)	PERFORM MOUTH-TO-MOUTH RESUSCITATION	STP 21-1-SMCT
081-831-1044(SL1)	PERFORM FIRST AID FOR NERVE AGENT INJURY	STP 21-1-SMCT
081-831-1046(SL1)	TRANSPORT A CASUALTY	STP 21-1-SMCT
081-831-1054(SL2)	EVACUATE CASUALTIES	STP 21-24-SMCT
805C-PAD-2060(SL2	Report Casualties	STP 21-24-SMCT

Task Number	Task Title	References
805C-PAD-2461(SL2	Maintain Accountability of Personnel (Status Report)	STP 21-24-SMCT
805C-PAD-4595(SL4	Supervise Cross-leveling of Personnel	STP 21-24-SMCT
850-001-2000(SL2)	Employ Accident Prevention Measures and Risk Mgt Process	STP 21-24-SMCT
850-001-3001(SL3) 850-001-4001(SL4)	Control Mission Safety Hazard Integrate Risk Mgt Into Platoon	STP 21-24-SMCT STP 21-24-SMCT

## SUPPORTING COLLECTIVE TASKS: NONE

### **OPFOR TASKS AND STANDARDS**

**TASK:** Conduct Electronic Warfare (34-OPFOR-1012)

**CONDITION:** OPFOR employs collection and direction finding assets (ground and air), to monitor and locate enemy forces.

**STANDARD:** The positions of enemy command, intelligence, and logistics units were located. The locations of the positions were forwarded to OPFOR headquarters. Jamming signals were used against enemy radio receivers. Enemy radio nets were monitored and all information of intelligence value was reported to OPFOR HQ.

**TASK:** Disrupt Enemy Movement and Operations Using Persistent and Non-Persistent Chemical Weapons (34-OPFOR-1001)

**CONDITION:** Conventional artillery weapons or aircraft are available to deliver chemical weapons. Routes and key bases in the rear area have been selected.

**STANDARD:** Chemical agents were delivered into targeted areas. The movement of enemy supplies and equipment to forward areas was delayed by disrupting command and control systems. Enemy movement was successfully channeled into predesignated ambush areas. Enemy supplies and equipment were contaminated. A high rate of casualties were inflicted on enemy forces.

**ELEMENT: UNIT MINISTRY TEAM** 

**TASK:** Conduct the Command Religious Support Program (16-1-C410.34-0001)

(<u>FM 16-1</u>)

ITERATION: 1 2 3 4 5 M (Circle)

COMMANDER/LEADER ASSESSMENT: T P U (Circle)

**CONDITIONS:** The battalion is engaged in combat operations. Casualties have occurred. Requests for religious support have been received. Some iterations of this task should be performed in MOPP4.

**TASK STANDARDS:** Command and soldier religious support needs were promptly met in a manner which enhanced soldier morale and improved combat capability.

TASK STEPS AND PERFORMANCE MEASURES	GO	NO-GO
<ul> <li>* 1. The chaplain plans the religious support program.</li> <li>a. Obtains battalion commander's guidance.</li> <li>b. Assesses the religious needs of the command.</li> <li>c. Prepares and disseminates battalion religious support plan.</li> <li>d. Coordinates denominational religious coverage.</li> <li>e. Provides coordinating staff with required input to plans and orders.</li> </ul>		
<ul> <li>2. The chaplain section provides religious rites and services.</li> <li>a. Conducts or arranges worship services.</li> <li>b. Conducts or arranges memorial services and funerals.</li> <li>c. Conducts or arranges for other sacraments, rites, and ordinances.</li> </ul>		
<ul> <li>* 3. The chaplain provides pastoral care to soldiers and their families.</li> <li>a. Provides pastoral care to soldiers to counter battlefield shock and trauma.</li> <li>b. Conducts pastoral counseling to reduce stress and enhance morale and performance.</li> <li>c. Conducts specialized counseling for soldiers, such as spiritual comfort, morale support, and encouragement.</li> </ul>		
<ul> <li>* 4. The chaplain advises the commander on unit morale, moral climate, and religious welfare.</li> <li>a. Provides direct, personally verified information on the morale and moral climate of the command.</li> <li>b. Informs the commander of the impact of command procedures and policies perceived by soldiers as unjust.</li> <li>c. Informs the commander of disruptive and potentially disruptive social patterns and violations of the laws of war.</li> <li>d. Advises the commander personally on policies or procedures affecting soldiers' rights to the free exercise of religion.</li> </ul>		
<ul> <li>* 5. The chaplain advises commander on ethical issues.</li> <li>a. Advises the commander on methods of improving the ethical climate within the unit.</li> <li>b. Serves as ethical advocate to assist the commander in the prevention of dehumanizing treatment of soldiers and violations of codes, illegal acts, desecration of sacred places, and disrespect for human life.</li> <li>c. Reaffirms the value of human life, justice, dignity, and truth, through preaching, pastoral counseling, and ethical instruction, thereby challenging soldiers to serve their country honorably.</li> </ul>		

TASK PERFORMANCE / EVALUATION SUMMARY BLOCK							
ITERATION	1	2	3	4	5	M	TOTAL
TOTAL TASK STEPS EVALUATED							
TOTAL TASK STEPS "GO"							
TRAINING STATUS "GO"/"NO-GO"							

<sup>&</sup>quot;\*" indicates a leader task step.

Task Number	Task Title	References
01-9001.17-0003	Build a Cohesive Unit or Organization	STP 21-II-MQS
		STP 21-I-MQS
01-9007.01-0250	Brief to Inform, Persuade, or Direct	STP 21-II-MQS
00 0004 40 0000	And the Edited Best and Maline Besses	STP 21-I-MQS
03-9001.10-0003	Apply the Ethical Decision-Making Process	STP 21-II-MQS STP 21-I-MQS
03-9001.11-0002	Establish a Positive Command Climate	STP 21-II-MQS
03-9001.11-0002	Establish a Positive Command Climate	STP 21-II-MQS
03-9001.12-0002	Communicate Effectively	STP 21-II-MQS
00 0001.12 0002	Communicate Effectively	STP 21-I-MQS
03-9001.13-0001	Solve Problems Using the Military Problem Solving Process	STP 21-II-MQS
	•	STP 21-I-MQS
03-9001.14-0002	Motivate Subordinates to Accomplish Unit Missions	STP 21-II-MQS
		STP 21-I-MQS
181-105-2001(SL2)	Enforce the Law of War and the Geneva and Hague Conventions	STP 21-24-SMCT
805C-PAD-1245(SL4	Support Unit And Family Readiness Through The Army Family Team Building (AFTB) Program	STP 21-24-SMCT
850-001-2000(SL2)	Employ Accident Prevention Measures and Risk Mgt Process	STP 21-24-SMCT
850-001-3001(SL3)	Control Mission Safety Hazard	STP 21-24-SMCT
850-001-4001(SL4)	Integrate Risk Mgt Into Platoon	STP 21-24-SMCT
S3-9001.18-0001	Manage Organizational Stress	STP 21-II-MQS
S3-9001.18-0002	Minimize Combat Stress	STP 21-I-MQS STP 21-II-MQS STP 21-I-MQS

# SUPPORTING COLLECTIVE TASKS: NONE

# **OPFOR TASKS AND STANDARDS**

**TASK:** Disrupt Enemy Movement and Operations Using Tactical Nuclear Weapons (34-OPFOR-1002)

**CONDITION:** Orders have been received to use tactical nuclear weapons in the enemy's rear. Key locations have been identified.

**STANDARD:** Tactical nuclear missiles were delivered on target. Movement of equipment and supplies was disrupted or delayed to forward areas. Enemy equipment and supplies were destroyed. A high rate of nuclear casualties was inflicted among enemy troops.

TASK: Conduct Air Attacks (34-OPFOR-1006)

**CONDITION:** OPFOR elements in the rear area have forwarded the coordinates of enemy facilities/elements. OPFOR aircraft have been dispatched to attack enemy installations or convoys.

**STANDARD:** Support sites, command and control facilities, and/or convoys were located. Attack runs on designated targets were conducted. Enemy equipment, supplies, and vehicles were destroyed and enemy personnel were killed.

**ELEMENTS: SVC SPT PLT HQ** 

CE/IEW MAINT PLT HQ

**COMPANY** 

COMPANY HEADQUARTERS CE EQUIP MAINT SEC

**TASK:** Rearm/Resupply (17-3-1030.34-0001)

ITERATION: 1 2 3 4 5 M (Circle)

COMMANDER/LEADER ASSESSMENT: T P U (Circle)

**CONDITIONS:** While conducting tactical operations as part of a company/troop, the platoon has been directed to receive supplies or has determined that resupply operations are necessary. The platoon has received an operation order/fragmentary order (OPORD/FRAGO) and has a standing operating procedure (SOP) with all required report formats. Enemy contact is not expected. Some iterations of this task should be performed in MOPP4.

**TASK STANDARDS:** The platoon successfully completes resupply operations to replenish its basic load of critical supplies while maintaining security at a level consistent with mission, enemy, troops, terrain, time available, and civilian considerations (METT-TC) factors.

TASK STEPS AND PERFORMANCE MEASURES	GO	NO-GO
<ol> <li>Platoon monitors supply status as required by SOP.</li> <li>a. Vehicle commanders maintain accurate supply status (by class) for each vehicle and reports status, as directed, to platoon sergeant (PSG).</li> <li>b. Based on guidance from the PSG, vehicle commanders should conduct cross-leveling before submitting resupply reports/requests (status reports cover the following):         <ol> <li>Class I (rations).</li> <li>Class II (supplies and equipment).</li> <li>Class III (petroleum, oils, lubricants [POL]).</li> <li>Class IV (construction materials).</li> <li>Class V (ammunition).</li> <li>Class VI (personal demand items).</li> <li>Class VIII (major end items).</li> <li>Class VIII (medical supplies).</li> </ol> </li> <li>NOTE: In determining medical resupply needs, team leaders should focus on critical items, such as first aid dressings, refills for first aid kits, and combat lifesaver bags.</li></ol>		
<ol> <li>Platoon reports personnel status, requests replacements using proper formats, and processes reassignments/replacements as required.         <ul> <li>a. Vehicle commanders report personnel strength and losses to the platoon/team leader or PSG.</li> <li>b. PSG compiles vehicle reports and sends consolidated reports to the 1SG.</li> <li>c. Platoon leader/PSG reassigns remaining personnel to ensure key positions are filled and critical weapons are manned.</li> <li>d. Platoon leader/PSG assigns replacements using the same criteria as in step 2c.</li> </ul> </li> </ol>		

TASK STEPS AND PERFORMANCE MEASURES	GO	NO-GO
<ul> <li>3. Platoon reports vehicle, equipment, fuel, and ammunition status and requests resupply or other support as necessary.</li> <li>a. Vehicle commanders report vehicle and equipment status, including battle damage assessment.</li> <li>b. Vehicle commanders report maintenance, recovery, and evacuation support requirements.</li> <li>c. PSG compiles vehicle reports/requests and submits consolidated reports/requests to the 1SG.</li> </ul>		
<ul> <li>* 4. Platoon leader/PSG conducts initial planning and coordination for combat service support (CSS).</li> <li>NOTE: This step may include coordination with higher headquarters for a logistics package (LOGPAC) to be conducted out of cycle from resupply of the rest of the unit.</li> </ul>		
<ul> <li>* 5. PSG coordinates LOGPAC support/activities with 1SG.</li> <li>a. Verifies platoon's personnel, vehicle, equipment, fuel, and ammunition status.</li> <li>b. If tailgate resupply is appropriate, coordinates for link up at the designated contact point.</li> <li>c. Submits specific resupply request.</li> <li>d. If service station resupply is appropriate, coordinates LOGPAC location and other resupply details.</li> </ul>		
<ul> <li>6. Platoon conducts resupply operations using the tailgate method.</li> <li>a. Vehicle commanders ensure there are accessible routes affording adequate cover and concealment into and out of vehicle positions.</li> <li>b. Vehicle commanders establish and maintain local security to provide early warning of enemy activity, if necessary.</li> <li>c. PSG meets LOGPAC at the designated linkup point and leads it to the first vehicle to be resupplied.</li> <li>d. LOGPAC halts to the rear of each vehicle in a covered and concealed position.</li> <li>e. Conducts resupply to replenish basic load of critical supplies as available f. PSG maintains control over LOGPAC during resupply and guides it to the next vehicle location when the operation is completed.</li> <li>g. Platoon leader/PSG monitors progress of resupply operations.</li> <li>h. PSG, when all vehicles have completed resupply, leads the LOGPAC to the linkup point or another point as designated by the 1SG.</li> <li>i. PSG coordinates with 1SG for additional requirements, as necessary.</li> <li>j. Platoon leader keeps commander informed of the status of resupply operations at all times.</li> </ul>		
<ol> <li>Platoon conducts resupply operations using service station method.         <ul> <li>a. Platoon leader directs movement to the resupply point.</li> <li>b. Platoon leader establishes local security for LOGPAC activities.</li> <li>c. Platoon leader/PSG, if the platoon does not move together, determines order in which vehicles will be resupplied and when each vehicle will move.</li> <li>d. Platoon leader/PSG, if platoon moves together, determines order of movement to the resupply location.</li> <li>e. Moves to resupply location.</li> <li>f. Conducts resupply at each point to replenish basic load of critical supplies as available.</li> <li>g. Maintains adequate dispersion during resupply and rotates to different supply points as directed.</li> <li>h. PSG coordinates with 1SG for additional requirements.</li> </ul> </li> </ol>		

TASK STEPS AND PERFORMANCE MEASURES	GO	NO-GO
<ul><li>i. Returns to original positions when resupply is completed.</li><li>j. Platoon leader reports status of resupply operations to higher headquarters.</li></ul>		
<ul> <li>8. Platoon conducts refuel on the move IAW OPORD/FRAGO.</li> <li>a. Moves to the ROM site IAW OPORD/FRAGO and/or METT-TC factors.</li> <li>b. Refuels IAW OPORD/FRAGO (OPORD/FRAGO should designate location, time, and amount of fuel per vehicle).</li> <li>c. Maintains local security and dispersion IAW OPORD/FRAGO and/or METT-TC factors.</li> </ul>		
d. Platoon leader reports status of ROM operation to higher headquarters.		

TASK PERFORMANCE / EVALUATION SUMMARY BLOCK						
ITERATION 1 2 3 4 5 M TOTAL					TOTAL	
TOTAL TASK STEPS EVALUATED						
TOTAL TASK STEPS "GO"						
TRAINING STATUS "GO"/"NO-GO"						

<sup>&</sup>quot;\*" indicates a leader task step.

Task Number	Task Title	References
01-5700.02-0001	Enforce Platoon and Company Communications Security Measures	STP 21-II-MQS
	•	STP 21-I-MQS
01-9001.19-0001	Take Charge of a Platoon or Equivalent Organization	STP 21-II-MQS
	· ·	STP 21-I-MQS
03-0170.01-1005	Perform Wartime Strength Accounting at Unit Level	STP 21-II-MQS
		STP 21-I-MQS
04-3303.02-0014	Prepare Platoon or Company Combat Orders	STP 21-II-MQS
		STP 21-I-MQS
04-3303.02-0037	Navigate While Mounted	STP 21-II-MQS
	-	STP 21-I-MQS
071-329-1006(SL1)	Navigate from One Point on the Ground to Another Point While Dismounted	STP 21-1-SMCT
071-329-1030(SL1)	Navigate from One Point on the Ground to Another Point While Mounted	STP 21-1-SMCT
101-92Y-0001(SL4)	Supervise Supply Activities	STP 21-24-SMCT
101-92Y-0002(SL3)	Plan Tactical Re-Supply Operations	STP 21-24-SMCT
113-637-2001(SL1)	Communicate via a Tactical Radio	STP 21-1-SMCT
151-357-0001 (SL4)	Supervise CSS Functions During Platoon Operations	STP 21-24-SMCT
551-88M-0001(SL3)	Lead a Convoy Serial/March Unit	STP 21-24-SMCT
805C-PAD-4595(SL4	Supervise Cross-leveling of Personnel	STP 21-24-SMCT
850-001-2000(SL2)	Employ Accident Prevention Measures and Risk Mgt Process	STP 21-24-SMCT
850-001-3001(SL3)	Control Mission Safety Hazard	STP 21-24-SMCT
850-001-4001(SL4)	Integrate Risk Mgt Into Platoon	STP 21-24-SMCT

### SUPPORTING COLLECTIVE TASKS: NONE

#### **OPFOR TASKS AND STANDARDS**

TASK: Disrupt Enemy Movement and Operations Using Tactical Nuclear Weapons (34-OPFOR-1002)

**CONDITION:** Orders have been received to use tactical nuclear weapons in the enemy's rear. Key locations have been identified.

**STANDARD:** Tactical nuclear missiles were delivered on target. Movement of equipment and supplies was disrupted or delayed to forward areas. Enemy equipment and supplies were destroyed. A high rate of nuclear casualties was inflicted among enemy troops.

**TASK:** Counter Passage of Lines (34-OPFOR-1016)

**CONDITION:** Friendly units are in defense positions but are expected to attempt a passage of lines. Friendly forces have close air support and NBC capabilities. The OPFOR element receives orders to disrupt the friendly passage of lines.

**STANDARD:** The friendly force passage of lines was delayed by the OPFOR element for a minimum of two hours.

TASK: Conduct Hasty Ambush (34-OPFOR-1003)

**CONDITION:** OPFOR element is moving in a concealed area when an enemy element is reported moving along an adjacent route.

**STANDARD:** The ambush site was prepared before the arrival of enemy element. The enemy force was surprised and casualties were inflicted within the designated kill zone. Delayed enemy march element from reaching its specified destination. Withdrew, on order, within two minutes of ambush initiation. Reported results of mission to headquarters.

TASK: Conduct Air Attacks (34-OPFOR-1006)

**CONDITION:** OPFOR elements in the rear area have forwarded the coordinates of enemy facilities/elements. OPFOR aircraft have been dispatched to attack enemy installations or convoys.

**STANDARD:** Support sites, command and control facilities, and/or convoys were located. Attack runs on designated targets were conducted. Enemy equipment, supplies, and vehicles were destroyed and enemy personnel were killed.

**ELEMENTS: COMMAND SECTION** 

S4 SECTION

**TASK:** Prepare the Logistic Plan (34-1-0006)

(<u>FM 100-5</u>) (FM 101-5) (FM 34-10)

(FM 6-20-1) (FM 6-60)

**ITERATION:** 1 2 3 4 5 M (Circle)

COMMANDER/LEADER ASSESSMENT: T P U (Circle)

**CONDITIONS:** The battalion is conducting combat operations or combat is imminent. The division OPORD/OPLAN and combat service support products have been received. The S4 participated in the military decision making process and has completed the logistic estimate. The operations section is gathering the staff's input to prepare the military intelligence support plan. Some iterations of this task should be performed in MOPP4.

**TASK STANDARDS:** The battalion logistic plan addressed all aspects of combat service support operations to allow sustainment of the battalion's combat capability through mission completion. The plan was prepared in accordance with FM 101-5 and the unit tactical standing operating procedures.

TASK STEPS AND PERFORMANCE MEASURES	GO	NO-GO
* 1. With assistance from the S1, the S4 writes Paragraph 4, Service Support, and an administration/logistic appendix to the MI support plan (if necessary). The plan addresses deviations from the unit tactical standing operating procedures.		
* 2. Ensure the plan is supportable by external support agencies.		
* 3. Ensure the plan addresses:     a. Concept of logistic support;     b. Combat service support essential tasks;     c. Commander's combat service support priorities;     d. Higher headquarters priority of support;     e. Initial locations of battalion trains and composition if different from the unit tactical standing operating procedures;     f. Locations of critical combat service support agencies and sites;     g. Battalion medical support;     h. Personnel status;     i. Mail services and support;     j. Maintenance support;     k. Field services.		
<ul> <li>4. Ensure the plan addresses the tactical combat service support functions of manning, arming, fueling, fixing, moving, and sustainment.</li> </ul>		
<ul> <li>* 5. Prepare and attaches appropriate overlay depicting combat service support information, such as:</li> <li>a. Initial and proposed locations of battalion trains;</li> <li>b. Main supply routes/alternate supply routes;</li> <li>c. Supply nodes;</li> <li>d. Ammunition site;</li> <li>e. Logistic release point.</li> </ul>		
* 6. Obtain the battalion XO approval of plan.		

TASK STEPS AND PERFORMANCE MEASURES	GO	NO-GO
* 7. Provide the plan to the operations section for incorporation in the military intelligence support plan.		
* 8. Ensure the combat service support plan is rehearsed as a part of the overall military intelligence support plan and necessary adjustments are made.		

TASK PERFORMANCE / EVALUATION SUMMARY BLOCK							
ITERATION	1	2	3	4	5	М	TOTAL
TOTAL TASK STEPS EVALUATED							
TOTAL TASK STEPS "GO"							
TRAINING STATUS "GO"/"NO-GO"							

<sup>&</sup>quot;\*" indicates a leader task step.

Task Number	Task Title	References
01-3303.03-0013	Prepare Battalion Combat Orders	STP 21-II-MQS
		STP 21-I-MQS
01-9001.19-0002	Take Charge of a Company, Staff Section, or Equivalent Sized Organization	STP 21-II-MQS
		STP 21-I-MQS
01-9007.01-0130	Write to Persuade a Decision Maker to Choose a Course of Action	STP 21-II-MQS
		STP 21-I-MQS
01-9007.01-0250	Brief to Inform, Persuade, or Direct	STP 21-II-MQS
		STP 21-I-MQS
03-5101.00-0281	Direct the Preparation and Maintenance of Unit Supply Records	STP 21-II-MQS
		STP 21-I-MQS
03-5101.00-0284	Inspect Unit Supply Records	STP 21-II-MQS
		STP 21-I-MQS
03-9001.10-0004	Apply the Ethical Decision-Making Process as a Commander or Staff Officer	STP 21-II-MQS
		STP 21-I-MQS
03-9001.12-0003	Communicate Effectively as a Commander or Staff Officer	STP 21-II-MQS
		STP 21-I-MQS
03-9001.13-0001	Solve Problems Using the Military Problem Solving Process	STP 21-II-MQS
	•	STP 21-I-MQS
04-9007.01-0220	Write to Inform or Direct	STP 21-II-MQS
		STP 21-I-MQS
101-92Y-0001(SL4)	Supervise Supply Activities	STP 21-24-SMCT
151-357-0002(SL4)	Coordinate Combat Service Support (CSS) Operations	STP 21-24-SMCT
850-001-2000(SL2)	Employ Accident Prevention Measures and Risk Mgt Process	STP 21-24-SMCT
850-001-3001(SL3)	Control Mission Safety Hazard	STP 21-24-SMCT
850-001-4001(SL4)	Integrate Risk Mgt Into Platoon	STP 21-24-SMCT

### SUPPORTING COLLECTIVE TASKS: NONE

### **OPFOR TASKS AND STANDARDS**

TASK: Disrupt Enemy Movement and Operations Using Tactical Nuclear Weapons (34-OPFOR-1002)

**CONDITION:** Orders have been received to use tactical nuclear weapons in the enemy's rear. Key locations have been identified.

**STANDARD:** Tactical nuclear missiles were delivered on target. Movement of equipment and supplies was disrupted or delayed to forward areas. Enemy equipment and supplies were destroyed. A high rate of nuclear casualties was inflicted among enemy troops.

TASK: Conduct Air Attacks (34-OPFOR-1006)

**CONDITION:** OPFOR elements in the rear area have forwarded the coordinates of enemy facilities/elements. OPFOR aircraft have been dispatched to attack enemy installations or convoys.

**STANDARD:** Support sites, command and control facilities, and/or convoys were located. Attack runs on designated targets were conducted. Enemy equipment, supplies, and vehicles were destroyed and enemy personnel were killed.

**ELEMENTS: S4 SECTION** 

**COMMAND SECTION** 

TASK: Establish and Maintain Combat Service Support (CSS) Situational Awareness (34-1-0007)

(FM 100-15) (FM 101-5) (FM 6-20-1) (FM 6-20-2) (FM 6-60) (FM 71-100)

ITERATION: 1 2 3 4 5 M (Circle)

COMMANDER/LEADER ASSESSMENT: T P U (Circle)

**CONDITIONS:** The military intelligence battalion is operating in a joint and combined environment engaged in combat in support of close, deep, and rear operations. The S4 and unit logistics personnel operate within the military intelligence tactical operations center or in a separate administration and logistics center as determined by the unit tactical standing operating procedures. The S4 establishes visibility over the command logistic capabilities and limitations; coordinates logistic requirements; and assists subordinate MI units in resolving problems. Some iterations of this task should be performed in MOPP4.

**TASK STANDARDS:** Administration and logistics center members aggressively collected, processed, and displayed combat service support information pertaining to the passage of all classes of supplies and the execution of logistic functions. Information was disseminated expeditiously and reliably to all appropriate higher, supporting, subordinate, and supported elements. Information gaps were identified and corrected in accordance with unit tactical standing operating procedures. Combat service support information management lead to a high degree of situational awareness and facilitated MI tactical operations.

TASK STEPS AND PERFORMANCE MEASURES	GO	NO-GO
* 1. The XO supervises the establishment of the military intelligence administration/logistic (admin/log) net which serves as the net control station.		
* 2. The XO and S4 focus on mission, enemy, terrain, troops-time and civilian considerations to gain the necessary situational awareness in support of the logistic preparation of the battlefield, staff estimate, and decision making processes.		
<ul> <li>a. Gain clear understanding of the commander's intent and scheme of operations.</li> </ul>		
<ul> <li>b. In close coordination with the S2:</li> <li>(1) Assess the impact of the enemy capabilities on friendly logistical operations.</li> </ul>		
(2) Forecast potential friendly losses by classes of supply and predicts corresponding resupply needs.		
(3) Monitor friendly forces information requirements and essential elements of friendly information within the logistic's area of responsibility.		
<ul> <li>(4) Identify hostile capabilities to detect military intelligence combat service support facilities.</li> </ul>		
c. Gain clear understanding of internal and external support assets, to include their availability. Includes location, organization, and capabilities of the division's main support battalion/forward support battalions.		
<ul> <li>d. Gain clear understanding of prevailing and projected weather conditions and terrain and their impact on projected logistic operations.</li> </ul>		
<ul> <li>e. Determine time available to plan, prepare, and execute support operations and react to mission requirements.</li> </ul>		

TASK STEPS AND PERFORMANCE MEASURES	GO	NO-GO
<ul> <li>3. Administration and logistics center personnel evaluate combat service support reports submitted by subordinate commands and attached units, to include: <ul> <li>a. Command regulated pacing items.</li> <li>b. Current equipment losses and projected status of maintenance activities and equipment readiness.</li> <li>c. Status of weapon system replacement operations and other requisitions.</li> <li>d. Status of storage and distribution of supplies, with emphasis on petroleum, oil, and lubricants.</li> <li>e. Transportation and movement requirements to include aerial resupply operations.</li> </ul> </li> </ul>		
<ol> <li>Administration and logistics center personnel stay aware of shifting corps and division logistic capabilities and limitations during mission preparation and execution.</li> </ol>		
* 5. The S4 updates the commander/XO as new information becomes available, focusing on the commander's critical information requirements.		
<ol><li>The S4 Section monitors the requisition, acquisition, storage, and distribution of supplies.</li></ol>		
<ul> <li>7. The maintenance sections monitor equipment readiness of subordinate elements.</li> <li>a. Monitor the serviceability of intelligence electronic warfare and equipment.</li> <li>b. Verify that maintenance operations conform to command priorities.</li> <li>c. Monitor evacuation and replacement of intelligence electronic warfare systems.</li> </ul>		
<ol> <li>Administration and logistics center assumes the roll of the Battalion TOC during the TOC's displacement to a new location or in case of it's degradation/destruction.</li> <li>NOTE: The tactics, techniques, and procedures for Step #8 are not doctrine based. Units may have alternative mean of maintaining command and control during TOC displacement in accordance with their local TACSOP.</li> </ol>		

TASK PERFORMANCE / EVALUATION SUMMARY BLOCK							
ITERATION	1	2	3	4	5	M	TOTAL
TOTAL TASK STEPS EVALUATED							
TOTAL TASK STEPS "GO"							
TRAINING STATUS "GO"/"NO-GO"							

<sup>&</sup>quot;\*" indicates a leader task step.

Task Number	Task Title	References
01-4965.90-0001	Supervise Unit Maintenance Operations	STP 21-II-MQS
		STP 21-I-MQS
01-9001.19-0002	Take Charge of a Company, Staff Section, or Equivalent Sized Organization	STP 21-II-MQS
	•	STP 21-I-MQS
01-9007.01-0130	Write to Persuade a Decision Maker to Choose a Course of Action	STP 21-II-MQS

Task Number	Task Title	References STP 21-I-MQS
01-9007.01-0250	Brief to Inform, Persuade, or Direct	STP 21-I-MQS STP 21-II-MQS STP 21-I-MQS
03-5101.00-0281	Direct the Preparation and Maintenance of Unit Supply Records	STP 21-II-MQS
		STP 21-I-MQS
03-9001.10-0004	Apply the Ethical Decision-Making Process as a Commander or Staff Officer	STP 21-II-MQS
		STP 21-I-MQS
03-9001.12-0003	Communicate Effectively as a Commander or Staff Officer	STP 21-II-MQS
		STP 21-I-MQS
03-9001.13-0001	Solve Problems Using the Military Problem Solving Process	STP 21-II-MQS
		STP 21-I-MQS
04-9007.01-0220	Write to Inform or Direct	STP 21-II-MQS
		STP 21-I-MQS
091-CLT-3009(SL4)	Supervise Maintenance Operations	STP 21-24-SMCT
101-92Y-0001(SL4)	Supervise Supply Activities	STP 21-24-SMCT
850-001-2000(SL2)	Employ Accident Prevention Measures and Risk Mgt Process	STP 21-24-SMCT
850-001-3001(SL3)	Control Mission Safety Hazard	STP 21-24-SMCT
850-001-4001(SL4)	Integrate Risk Mgt Into Platoon	STP 21-24-SMCT

#### SUPPORTING COLLECTIVE TASKS: NONE

### **OPFOR TASKS AND STANDARDS**

TASK: Disrupt Enemy Movement and Operations Using Tactical Nuclear Weapons (34-OPFOR-1002)

**CONDITION:** Orders have been received to use tactical nuclear weapons in the enemy's rear. Key locations have been identified.

**STANDARD:** Tactical nuclear missiles were delivered on target. Movement of equipment and supplies was disrupted or delayed to forward areas. Enemy equipment and supplies were destroyed. A high rate of nuclear casualties was inflicted among enemy troops.

TASK: Conduct Air Attacks (34-OPFOR-1006)

**CONDITION:** OPFOR elements in the rear area have forwarded the coordinates of enemy facilities/elements. OPFOR aircraft have been dispatched to attack enemy installations or convoys.

**STANDARD:** Support sites, command and control facilities, and/or convoys were located. Attack runs on designated targets were conducted. Enemy equipment, supplies, and vehicles were destroyed and enemy personnel were killed.

**TASK:** Disrupt Enemy Movement and Operations Using Persistent and Non-Persistent Chemical Weapons (34-OPFOR-1001)

**CONDITION:** Conventional artillery weapons or aircraft are available to deliver chemical weapons. Routes and key bases in the rear area have been selected.

**STANDARD:** Chemical agents were delivered into targeted areas. The movement of enemy supplies and equipment to forward areas was delayed by disrupting command and control systems. Enemy movement was successfully channeled into predesignated ambush areas. Enemy supplies and equipment were contaminated. A high rate of casualties were inflicted on enemy forces.

**ELEMENT: COMMAND SECTION** 

**TASK:** Supervise Sustainment Operations (34-1-0008)

(FM 34-10)

ITERATION: 1 2 3 4 5 M (Circle)

COMMANDER/LEADER ASSESSMENT: T P U (Circle)

**CONDITIONS:** The battalion has deployed with its supported force and is engaged in combat support operations. Headquarters and headquarters operations company has been task organized to form the battalion tactical operations center and administration and logistics center. The military intelligence support plan (to include service support appendix) has been approved as part of the force OPORD. Some iterations of this task should be performed in MOPP4.

**TASK STANDARDS:** The battalion XO managed the battalion combat service support operation allowing the unit to sustain continuous combat capability.

TASK STEPS AND PERFORMANCE MEASURES	GO	NO-GO
* 1. During the planning phase of operations the XO:  a. Determines the best organization of the battalion trains to support the operations. This is based on information such as:  (1) Commander's detailed planning guidance (to include combat service support priorities);  (2) Mission, enemy, terrain, troops-time and civilian considerations; (3) Ability to command and control logistic operations; (4) Security of the trains; (5) Locations of external support agencies; (6) Responsiveness.  b. Supervises and provides guidance to the combat service support staff in developing their supporting plans/documents. Considers combat service support products such as: (1) Personnel estimate; (2) Medical estimate; (3) Combat service support appendix; (4) Para 4 (Service Support) to the military intelligence support plan; (5) combat service support overlays; (6) Transportation and movement plans. c. Reviews and approves combat service support staff planning documents to the military intelligence support plan. d. Ensures each combat service support staff member establishes and maintains liaison with corresponding external logistics agencies. e. Ensures situational awareness is established and maintained in the battalion logistic center(s).		
<ul> <li>* 2. During preparation and execution phases of operations the XO:</li> <li>a. Ensures combat service support is synchronized with other battlefield operating systems during rehearsals, and plans are adjusted accordingly.</li> <li>b. Ensures the battalion trains and controlling command posts are positioned for continued support.</li> <li>c. Verifies combat service support staff has arranged for emplacement or prepositioned all necessary classes of supplies.</li> <li>d. Verifies logistic center(s) combat service support staff are maintaining situational awareness to anticipate current and future requirements.</li> </ul>		

TASK STEPS AND PERFORMANCE MEASURES	GO	NO-GO
<ul> <li>e. Ensures the logistic center(s) maintain communications and the combat service support staff coordinates with other staff members and battalion units.</li> </ul>		
f. Reviews designated supply routes to ensure combat service support assets can provide timely response without interfering with movement of maneuver units.		
g. Ensures vehicles and equipment are being recovered, repaired, and returned to users or, if necessary, delivered to higher maintenance echelons.		
<ul> <li>h. Verifies push packages of emergency resupplies are configured and ready to support continuous operations.</li> </ul>		
<ul> <li>* 3. Ensures the combat service support staff provides accurate readiness reports/updates to the commander.</li> </ul>		

TASK PERFORMANCE / EVALUATION SUMMARY BLOCK							
ITERATION	1	2	3	4	5	M	TOTAL
TOTAL TASK STEPS EVALUATED							
TOTAL TASK STEPS "GO"							
TRAINING STATUS "GO"/"NO-GO"							

<sup>&</sup>quot;\*" indicates a leader task step.

Task NumberTask TitleReferences850-001-2000(SL2)Employ Accident Prevention Measures and<br/>Risk Mgt ProcessSTP 21-24-SMCT

SUPPORTING COLLECTIVE TASKS: NONE

#### **OPFOR TASKS AND STANDARDS**

TASK: Disrupt Enemy Movement and Operations Using Tactical Nuclear Weapons (34-OPFOR-1002)

**CONDITION:** Orders have been received to use tactical nuclear weapons in the enemy's rear. Key locations have been identified.

**STANDARD:** Tactical nuclear missiles were delivered on target. Movement of equipment and supplies was disrupted or delayed to forward areas. Enemy equipment and supplies were destroyed. A high rate of nuclear casualties was inflicted among enemy troops.

TASK: Conduct Air Attacks (34-OPFOR-1006)

**CONDITION:** OPFOR elements in the rear area have forwarded the coordinates of enemy facilities/elements. OPFOR aircraft have been dispatched to attack enemy installations or convoys.

**STANDARD:** Support sites, command and control facilities, and/or convoys were located. Attack runs on designated targets were conducted. Enemy equipment, supplies, and vehicles were destroyed and enemy personnel were killed.

TASK: Conduct Hasty Ambush (34-OPFOR-1003)

**CONDITION:** OPFOR element is moving in a concealed area when an enemy element is reported moving along an adjacent route.

**STANDARD:** The ambush site was prepared before the arrival of enemy element. The enemy force was surprised and casualties were inflicted within the designated kill zone. Delayed enemy march element from reaching its specified destination. Withdrew, on order, within two minutes of ambush initiation. Reported results of mission to headquarters.

**ELEMENTS: S4 SECTION** 

MECH MAINT SECTION

**TASK:** Manage and Coordinate Battalion Supply Operations (34-1-0009)

(FM 34-10) (FM 6-20-1) (FM 6-60)

**ITERATION:** 1 2 3 4 5 M (Circle)

COMMANDER/LEADER ASSESSMENT: T P U (Circle)

**CONDITIONS:** The battalion is conducting combat operations. The commander's supply guidance has been received. Supplies are in the battalion area for distribution to subordinate elements. Some iterations of this task should be performed in MOPP4.

**TASK STANDARDS:** The S4 officer/supply technician and battalion maintenance officer/maintenance NCO continuously managed all battalion supply operations in accordance with commander's guidance. The S4 officer/supply technician and battalion maintenance officer/maintenance NCO ensured coordination was made with supporting agencies and services were provided to the units.

TASK STEPS AND PERFORMANCE MEASURES	GO	NO-GO
<ul> <li>* 1. The S4 officer/property book officer/battalion maintenance officer completes the following: <ul> <li>a. Coordinates all administrative logistical functions for the battalion.</li> <li>b. Ensures a continuous flow of all classes of supply (except medical) to the battalion.</li> <li>c. Identifies support requirements and gives them to supporting units.</li> <li>d. Coordinates with supporting units to ensure support requirements are met.</li> <li>e. Makes recommendations and suggestions to increase logistical readiness posture.</li> <li>f. Provides guidance to the company supply sections on the execution of logistical operations.</li> </ul> </li> </ul>		
<ul> <li>* 2. The property book officer/SGT and maintenance NCO ensure all necessary supplies are requisitioned by doing the following: <ul> <li>a. Verify all supply requests on the basis of battalion and company requirements.</li> <li>b. Help the company in requesting and receiving supplies by coordinating with supporting supply activities.</li> <li>c. Maintain property accountability for the commander and maintain the property book.</li> <li>d. Ensure all requests with an issue priority designator of 01-10 are authenticated by the commander or his authorized representative.</li> <li>e. Record all requests for expendable property in the document register.</li> <li>f. Determine transportation requirements necessary to pick up all requested supplies.</li> <li>g. Ensure all section personnel know routes and/or have a strip map and know what to do should the unit displace during their absence.</li> <li>h. Conduct tactical movement to supply/distribution point(s) and draw necessary supplies. Provide required documentation to the supply/distribution point.</li> <li>i. Check to ensure all supplies are received in the quantity requested. Check supplies received against the filed request for issue to verify quantities, national stock numbers, and line numbers.</li> <li>j. Conduct tactical movement to return to battalion location.</li> </ul> </li> </ul>		

TASK STEPS AND PERFORMANCE MEASURES	GO	NO-GO
<ul><li>k. Establish and maintains all stockage levels at the quantities directed or authorized.</li><li>l. Maintain all basic loads and identify all shortages and overages.</li></ul>		
<ul> <li>3. The supply section distributes supplies to the supporting elements.</li> <li>a. Notifies all elements that supplies are ready for pickup.</li> <li>b. Issues all nonexpendable and expendable supplies to the hand receipt holder or requester.</li> <li>c. Issues all high-issue priority designator items (01-10) to hand receipt holder or requester immediately upon receipt.</li> </ul>		
<ul> <li>4. The supply and maintenance sections store, protect, and secure all supplies. <ul> <li>a. Protect supplies from adverse weather by:</li> <li>(1) Placing supplies in an area where weather (rain, snow) will not damage the supplies;</li> <li>(2) Storing supplies off the ground (pallets, vehicles).</li> <li>b. Supplies will be protected from pilferage by: <ul> <li>(1) Providing surveillance (guards walking battalion area);</li> <li>(2) Emplacing barricades;</li> <li>(3) Controlling access.</li> </ul> </li> </ul></li></ul>		
<ul> <li>5. The supply section coordinates for the supporting unit laundry service.</li> <li>a. Coordinates with the laundry service.</li> <li>b. Notifies units of laundry service location.</li> <li>c. Notifies units of turn-in and pickup days and times.</li> </ul>		
<ul> <li>6. The maintenance section ensures the basic load of petroleum, oil, and lubricants is available and maintained.</li> <li>a. Order petroleum, oil, and lubricants as required.</li> <li>b. Distribute petroleum, oil, and lubricants as needed.</li> <li>c. Assist in the setup and operation of refuel sites.</li> <li>d. Account for all petroleum, oil, and lubricants products.</li> </ul>		

TASK PERFORMANCE / EVALUATION SUMMARY BLOCK							
ITERATION	1	2	3	4	5	M	TOTAL
TOTAL TASK STEPS EVALUATED							
TOTAL TASK STEPS "GO"							
TRAINING STATUS "GO"/"NO-GO"							

<sup>&</sup>quot;\*" indicates a leader task step.

Task Number	Task Title	References
01-4965.90-0001	Supervise Unit Maintenance Operations	STP 21-II-MQS
		STP 21-I-MQS
03-5101.00-0281	Direct the Preparation and Maintenance of	STP 21-II-MQS
	Unit Supply Records	OTD 04 I MOO
		STP 21-I-MQS
091-CLT-3009(SL4)	Supervise Maintenance Operations	STP 21-24-SMCT
101-92Y-0001(SL4)	Supervise Supply Activities	STP 21-24-SMCT
101-92Y-0002(SL3)	Plan Tactical Re-Supply Operations	STP 21-24-SMCT

Task Number	Task Title	References
101-92Y-0003(SL2)	Enforce Compliance with Supply Discipline	STP 21-24-SMCT
	Procedures	
101-92Y-0004(SL2)	Enforce Property Accountability Policies	STP 21-24-SMCT
101-92Y-0005(SL2)	Enforce Compliance with Property	STP 21-24-SMCT
	Accountability Policies	
850-001-2000(SL2)	Employ Accident Prevention Measures and	STP 21-24-SMCT
	Risk Mgt Process	
850-001-3001(SL3)	Control Mission Safety Hazard	STP 21-24-SMCT
850-001-4001(SL4)	Integrate Risk Mgt Into Platoon	STP 21-24-SMCT

#### SUPPORTING COLLECTIVE TASKS: NONE

#### **OPFOR TASKS AND STANDARDS**

TASK: Disrupt Enemy Movement and Operations Using Tactical Nuclear Weapons (34-OPFOR-1002)

**CONDITION:** Orders have been received to use tactical nuclear weapons in the enemy's rear. Key locations have been identified.

**STANDARD:** Tactical nuclear missiles were delivered on target. Movement of equipment and supplies was disrupted or delayed to forward areas. Enemy equipment and supplies were destroyed. A high rate of nuclear casualties was inflicted among enemy troops.

**TASK:** Conduct Air Attacks (34-OPFOR-1006)

**CONDITION:** OPFOR elements in the rear area have forwarded the coordinates of enemy facilities/elements. OPFOR aircraft have been dispatched to attack enemy installations or convoys.

**STANDARD:** Support sites, command and control facilities, and/or convoys were located. Attack runs on designated targets were conducted. Enemy equipment, supplies, and vehicles were destroyed and enemy personnel were killed.

**TASK:** Disrupt Enemy Movement and Operations Using Persistent and Non-Persistent Chemical Weapons (34-OPFOR-1001)

**CONDITION:** Conventional artillery weapons or aircraft are available to deliver chemical weapons. Routes and key bases in the rear area have been selected.

**STANDARD:** Chemical agents were delivered into targeted areas. The movement of enemy supplies and equipment to forward areas was delayed by disrupting command and control systems. Enemy movement was successfully channeled into predesignated ambush areas. Enemy supplies and equipment were contaminated. A high rate of casualties were inflicted on enemy forces.

TASK: Conduct Electronic Warfare (34-OPFOR-1012)

**CONDITION:** OPFOR employs collection and direction finding assets (ground and air), to monitor and locate enemy forces.

**STANDARD:** The positions of enemy command, intelligence, and logistics units were located. The locations of the positions were forwarded to OPFOR headquarters. Jamming signals were used against enemy radio receivers. Enemy radio nets were monitored and all information of intelligence value was reported to OPFOR HQ.

**ELEMENT: COMPANY HEADQUARTERS** 

**TASK:** Establish the Administration and Logistics Center Site (34-1-0423)

(FM 34-10) (FM 100-5) (FM 101-5)

**ITERATION:** 1 2 3 4 5 M (Circle)

COMMANDER/LEADER ASSESSMENT: T P U (Circle)

**CONDITIONS:** The battalion has received a mission order and has deployed to the vicinity of its higher headquarters. The tactical operations center and trains have arrived at their operational site (not necessarily collocated) and have all required plans, standing operating procedures, forms, manuals, and equipment. A threat exists. Some iterations of this task should be performed in MOPP4.

**TASK STANDARDS:** Command was exercised over all headquarters troops; the battalion command post, including the tactical operations center and trains, was relocated; local and physical security for the command post and operational area were established; the perimeter was established; and fighting positions were prepared.

TASK STEPS AND PERFORMANCE MEASURES	GO	NO-GO
<ul> <li>* 1. The Headquarters and Headquarters Operations Company (HHOC) commander exercises command over all personnel assigned or attached to the HHOC.</li> <li>NOTE: A headquarters commandant may be appointed by the battalion commander with the S3 designated to be responsible for the tactical operations center.</li> <li>a. Identifies personnel not assigned or attached to subordinate units.</li> <li>b. Advises personnel of the command structure.</li> </ul>		
2. The Bn commander and S3 decide the location of the tactical operating center.		
<ol><li>The XO and S4 coordinate for the location of the Bn trains and company headquarters.</li></ol>		
<ul> <li>* 4. HHOC commander controls the movement of the battalion trains and company headquarters.</li> <li>a. Conducts a reconnaissance of the route to and the location of the new area.</li> <li>b. Accompanies the advance party.</li> </ul>		
<ul> <li>* 5. The XO and HHOC commander arrange the layout of the ALOC site.</li> <li>a. Designates the location of the administration and logistics operations center and battalion trains in coordination with the staff.</li> <li>b. Designates the operational area for each section.</li> <li>c. Ensures health and hygiene facilities are provided.</li> </ul>		
<ul> <li>6. The HHOC provides local security for the operational area.</li> <li>a. Obtains a list of personnel available for a security force from each section.</li> <li>b. Emplaces local security.</li> <li>c. Coordinates with adjacent units.</li> <li>d. Marks entrances, exits, and internal routes.</li> <li>e. Marks or removes enemy mines and obstacles.</li> <li>f. Marks vehicle or equipment positions.</li> <li>g. Identifies possible and probable threat avenues of approach (mounted or dismounted).</li> </ul>		
<ul><li>7. The HHOC establishes security.</li><li>a. Assigns subsectors to subelements.</li><li>b. Ensures sector sketches are prepared.</li></ul>		

TASK STEPS AND PERFORMANCE MEASURES	GO	NO-GO
<ul> <li>c. Ensures sketches are in duplicate: one copy for the sector and one copy for the unit commander.</li> <li>d. Coordinates the location of positions and sectors of fire with adjacent units.</li> <li>e. Establishes listening posts within range of supporting small arms fire from the perimeter.</li> <li>f. Establishes communications with observation posts, including a land line.</li> <li>g. Implements security and control procedures.</li> </ul>		
<ul> <li>8. Prepare fighting positions.</li> <li>a. Cover the most dangerous avenues of approach first.</li> <li>b. Cover each designated sector of fire.</li> <li>c. Construct frontal cover consisting of a minimum of 18 inches (46 centimeters) of dirt.</li> <li>d. Construct positions high enough to cover the heads of personnel.</li> <li>e. Ensure positions are dug armpit deep.</li> <li>f. Provide a supported firing position.</li> <li>g. Provide elbow holes.</li> <li>h. Use aiming and sector stakes.</li> <li>i. Construct floors that are sloped into trench-shaped, hand-grenade sumps.</li> <li>j. Allow for overhead, flank, and rear cover as time permits.</li> <li>k. Provide overhead cover with logs four to six inches in diameter.</li> <li>l. Provide overhead cover with a water repellant layer.</li> <li>m. Provide top overhead cover with six to eight inches of dirt.</li> <li>n. Ensure positions accommodate all personnel.</li> <li>o. Ensure positions are mutually supporting.</li> </ul>		
<ul> <li>9. Camouflage positions.</li> <li>a. Use natural camouflage where available.</li> <li>b. Bring additional camouflage material from outside the position if needed.</li> <li>c. Alter shapes to blend with the surroundings.</li> <li>d. Conceal shiny equipment or cover it with mud or paint.</li> </ul>		
*10. The HHOC commander establishes a command post.  a. Ensures the command post is staffed for 24-hour operation.  b. Establishes communications between the tactical operations center, battalion trains, higher headquarters, and subelements.  c. Ensures the command post is camouflaged.  d. Ensures the command post is hardened.		

TASK PERFORMANCE / EVALUATION SUMMARY BLOCK							
ITERATION	1	2	3	4	5	М	TOTAL
TOTAL TASK STEPS EVALUATED							
TOTAL TASK STEPS "GO"							
TRAINING STATUS "GO"/"NO-GO"							

<sup>&</sup>quot;\*" indicates a leader task step.

Task Number	Task Title	References
01-0401.20-0001	Direct Unit Air Defense	STP 21-II-MQS
		STP 21-I-MQS
01-1940.00-1001	Supervise Construction of Obstacles	STP 21-II-MQS

Task Number	Task Title	References
01-3301.02-0011	Defend a Company Position	STP 21-I-MQS STP 21-II-MQS
01-7200.75-0100	Conduct Convoy Operations	STP 21-I-MQS STP 21-II-MQS
01-7300.75-0500	Plan Convoy Operations	STP 21-I-MQS STP 21-II-MQS
01-9001.19-0002	Take Charge of a Company, Staff Section, or	STP 21-I-MQS STP 21-II-MQS
	Equivalent Sized Organization	STP 21-I-MQS
01-9017.02-0002	Conduct a Battle Analysis	STP 21-II-MQS STP 21-I-MQS
03-0170.01-1005	Perform Wartime Strength Accounting at Unit Level	STP 21-II-MQS
03-4966.90-0010	Supervise Preventive Maintenance Checks	STP 21-I-MQS STP 21-II-MQS
03-4900.90-0010	and Services	
03-5105.00-0002	Direct Field Feeding Operations	STP 21-I-MQS STP 21-II-MQS
00 0100.00 0002	Direct Field Feeding Operations	STP 21-I-MQS
03-9001.10-0004	Apply the Ethical Decision-Making Process as a Commander or Staff Officer	STP 21-II-MQS
		STP 21-I-MQS
03-9001.13-0001	Solve Problems Using the Military Problem Solving Process	STP 21-II-MQS
		STP 21-I-MQS
03-9001.14-0002	Motivate Subordinates to Accomplish Unit Missions	STP 21-II-MQS
03-9003.02-0001	Manage Accident Risk in Unit Operations	STP 21-I-MQS STP 21-II-MQS
03-9003.02-0001	Manage Accident Risk in Onit Operations	STP 21-II-MQS
03-9003.03-0001	Supervise the Management of Accident Risk in Unit Operations	STP 21-II-MQS
	•	STP 21-I-MQS
04-3303.02-0037	Navigate While Mounted	STP 21-II-MQS
050 404 4004(014)	CAMOUEL AGE VOURGELE AND VOUR	STP 21-I-MQS
052-191-1361(SL1)	CAMOUFLAGE YOURSELF AND YOUR INDIVIDUAL EQUIPMENT	STP 21-1-SMCT
052-191-1362(SL1)	CAMOUFLAGE EQUIPMENT	STP 21-1-SMCT
052-195-3066(SL3)	DIRECT CONSTRUCTION OF NONEXPLOSIVE OBSTACLES	STP 21-24-SMCT
052-196-3065	PREPARE A ROUTE RECONNAISSANCE OVERLAY	STP 21-24-SMCT
071-022-0015(SL1)	Prepare a Range Card for a Caliber .50 M2 Machine Gun	STP 21-1-SMCT
071-030-0002(SL1)	Prepare a Range Card for an MK19 Machine Gun	STP 21-1-SMCT
071-312-4032(SL1)	Prepare a Range Card for an M249 Machine Gun	STP 21-1-SMCT
071-325-4425(SL1)	Employ an M18A1 Claymore Mine	STP 21-1-SMCT
071-326-0513(SL1)	Select Temporary Fighting Positions	STP 21-1-SMCT
071-326-0515	SELECT A MOVEMENT ROUTE USING A MAP	STP 21-24-SMCT

Task Number	Task Title	References
071-326-3013(SL3)	CONDUCT A TACTICAL ROAD MARCH	STP 21-24-SMCT
071-326-5703(SL1)	Construct Individual Fighting Positions	STP 21-1-SMCT
071-326-5704(SL2)	Supervise Construction of a Fighting Position	STP 21-24-SMCT
071-326-5705(SL2)	Establish an Observation Post	STP 21-24-SMCT
071-326-5770	PREPARE A PLATOON SECTOR SKETCH	STP 21-24-SMCT
071-326-5775(SL4)	Coordinate with an Adjacent Platoon	STP 21-24-SMCT
071-326-5805(SL3)	Conduct a Route Reconnaissance Mission	STP 21-24-SMCT
071-329-1006(SL1)	Navigate from One Point on the Ground to Another Point While Dismounted	STP 21-1-SMCT
071-329-1008	MEASURE DISTANCE ON A MAP	STP 21-1-SMCT
071-329-1019(SL2)	Use a Map Overlay	STP 21-24-SMCT
071-329-1030(SL1)	Navigate from One Point on the Ground to Another Point While Mounted	STP 21-1-SMCT
071-331-0815	PRACTICE NOISE, LIGHT, AND LITTER DISCIPLINE	STP 21-1-SMCT
071-331-0815(SL1)	Practice Noise, Light, and Litter Discipline	STP 21-1-SMCT
071-331-0852`´´	CLEAR A FIELD OF FIRE	STP 21-1-SMCT
071-410-0012(SL3)	Conduct Occupation of an Assembly Area	STP 21-24-SMCT
071-430-0002(SL2)	Conduct a Defense by a Squad	STP 21-24-SMCT
071-430-0006(SL4)	Conduct a Defense by a Platoon	STP 21-24-SMCT
071-710-0006(SL1)	Plan Use of Night Vision Devices	STP 21-1-SMCT
091-CLT-4029(SL2)	Supervise Preventive Maintenance Checks and Services (PMCS)	STP 21-24-SMCT
101-92Y-0002(SL3)	Plan Tactical Re-Supply Operations	STP 21-24-SMCT
101-CLT-0198(SL4)	Supervise Tactical Feeding Operation	STP 21-24-SMCT
113-637-2001(SL1)	Communicate via a Tactical Radio	STP 21-1-SMCT
441-091-3000(SL3)	Supervise the Implementation of Air Defense Measures	STP 21-24-SMCT
551-721-1363	DRIVE VEHICLE WITH OR WITHOUT TRAILER/SEMITRAILER IN BLACKOUT CONDITIONS	STP 21-1-SMCT
551-721-3352	DIRECT CONVOY DEFENSE OPERATIONS	STP 21-24-SMCT
551-721-3359	PREPARE A STRIP MAP	STP 21-24-SMCT
551-721-4326(SL4)	PERFORM DUTIES AS CONVOY COMMANDER	STP 21-24-SMCT
551-88M-0001(SL3)	Lead a Convoy Serial/March Unit	STP 21-24-SMCT
551-88M-0005(SL1)	Operate a Vehicle in a Convoy	STP 21-1-SMCT
850-001-2000(SL2)	Employ Accident Prevention Measures and Risk Mgt Process	STP 21-24-SMCT
850-001-3001(SL3)	Control Mission Safety Hazard	STP 21-24-SMCT
850-001-4001(SL4)	Integrate Risk Mgt Into Platoon	STP 21-24-SMCT
O4-3303.02-0040	Navigate with a Compass and Map	STP 21-II-MQS
	9	STP 21-I-MQS
S3-8961.00-0001	Describe Rear Operations Doctrine Leadership	STP 21-II-MQS
	- 1	STP 21-I-MQS
S3-9001.18-0002	Minimize Combat Stress	STP 21-II-MQS
		STP 21-I-MQS

# SUPPORTING COLLECTIVE TASKS: NONE

#### **OPFOR TASKS AND STANDARDS**

TASK: Conduct Raid (34-OPFOR-1009)

**CONDITION:** OPFOR element has occupied an objective rally point and has orders to conduct a raid on a rear area base.

**STANDARD:** Enemy forces were surprised. Assaulted enemy support base and accomplished assigned tasks. Specified equipment and supplies were destroyed. Decisive engagement was avoided. All personnel were withdrawn from the area within the prescribed time. The collected intelligence data satisfied the Priority Intelligence Requirements.

TASK: Disrupt Enemy Movement and Operations Using Tactical Nuclear Weapons (34-OPFOR-1002)

**CONDITION:** Orders have been received to use tactical nuclear weapons in the enemy's rear. Key locations have been identified.

**STANDARD:** Tactical nuclear missiles were delivered on target. Movement of equipment and supplies was disrupted or delayed to forward areas. Enemy equipment and supplies were destroyed. A high rate of nuclear casualties was inflicted among enemy troops.

TASK: Conduct Air Attacks (34-OPFOR-1006)

**CONDITION:** OPFOR elements in the rear area have forwarded the coordinates of enemy facilities/elements. OPFOR aircraft have been dispatched to attack enemy installations or convoys.

**STANDARD:** Support sites, command and control facilities, and/or convoys were located. Attack runs on designated targets were conducted. Enemy equipment, supplies, and vehicles were destroyed and enemy personnel were killed.

**TASK:** Disrupt Enemy Movement and Operations Using Persistent and Non-Persistent Chemical Weapons (34-OPFOR-1001)

**CONDITION:** Conventional artillery weapons or aircraft are available to deliver chemical weapons. Routes and key bases in the rear area have been selected.

**STANDARD:** Chemical agents were delivered into targeted areas. The movement of enemy supplies and equipment to forward areas was delayed by disrupting command and control systems. Enemy movement was successfully channeled into predesignated ambush areas. Enemy supplies and equipment were contaminated. A high rate of casualties were inflicted on enemy forces.

TASK: Conduct Hasty Ambush (34-OPFOR-1003)

**CONDITION:** OPFOR element is moving in a concealed area when an enemy element is reported moving along an adjacent route.

**STANDARD:** The ambush site was prepared before the arrival of enemy element. The enemy force was surprised and casualties were inflicted within the designated kill zone. Delayed enemy march element from reaching its specified destination. Withdrew, on order, within two minutes of ambush initiation. Reported results of mission to headquarters.

TASK: Maintain Contact (34-OPFOR-1011)

**CONDITION:** OPFOR element is tactically engaged with enemy base defense forces. Enemy forces are withdrawing under pressure.

**STANDARD:** The enemy forces were engaged decisively. As the enemy withdrew, the unit or force advanced maintaining contact.

TASK: Attack (34-OPFOR-1010)

**CONDITION:** Enemy rear area support base has been located. PIR's and other intelligence requirements have been obtained by OPFOR patrols. Element has automatic and anti-armor weapons, and light mortars. Element is approximately the size of two platoons.

**STANDARD:** An attack plan was developed. An attack was initiated using a scheme of maneuver that exploited enemy flanks, gaps, and weaknesses. Covered and concealed routes were used to approach enemy areas. Employed indirect fire to support attack. Penetrated enemy defenses. Destroyed equipment and supplies, inflicted casualties, isolated the support base, and blocked reinforcements. The enemy unit was forced to displace.

TASK: Conduct Deliberate Ambush (34-OPFOR-1004)

**CONDITION:** OPFOR element is operating along an enemy major supply route. Intelligence has reported an enemy convoy approaching the element. Headquarters has ordered complete destruction of the march element. The march element is approximately fifteen minutes from the ambush point. OPFOR element possesses automatic weapons, anti-armor weapons, and command detonated mines.

**STANDARD:** Prepared ambush site before arrival of enemy convoy. Surprised enemy forces. Forced enemy march element to halt in kill zone. Killed, wounded, or captured enemy personnel and destroyed all vehicles and equipment. Consolidated and withdrew from the area on order. Results of the mission were reported to headquarters.

**ELEMENTS: COMMAND SECTION** 

S1 SECTION S4 SECTION

TASK: Conduct Administration and Logistics Center Operations (34-1-0424)

(FM 34-10)

ITERATION: 1 2 3 4 5 M (Circle)

COMMANDER/LEADER ASSESSMENT: T P U (Circle)

**CONDITIONS:** The battalion is conducting combat operations in support of force operations. The battalion commander has directed that an administration and logistics center be established. Some iterations of this task should be performed in MOPP4.

**TASK STANDARDS:** The administration and logistics center was established IAW the commander's guidance and the tactical standing operating procedures. It was staffed with sufficient personnel to perform as the battalion's interface with all admin/log operations that occurred outside of the battalion.

<ul> <li>* 1. The XO ensures the field trains are positioned to allow the administration and logistics center responsive access to external support agencies to coordinate battalion requests.</li> <li>* 2. The XO/S4 (assisted by the S1) ensure the administration and logistics center is manned for 24-hour capability.</li> <li>* 3. The S1 ensures the administration and logistics center establishes and maintains liaison with external and higher headquarters combat service support agencies.</li> <li>4. The staff receives, consolidates, and submits all the battalion combat service support requirements to external and higher headquarters combat service support agencies.</li> <li>5. The staff establishes appropriate reporting timelines for subordinate elements in accordance with the tactical standing operating procedures.</li> <li>6. The administration and logistics center establishes and maintains communications</li> </ul>	
<ul> <li>* 3. The S1 ensures the administration and logistics center establishes and maintains liaison with external and higher headquarters combat service support agencies.</li> <li>4. The staff receives, consolidates, and submits all the battalion combat service support requirements to external and higher headquarters combat service support agencies.</li> <li>5. The staff establishes appropriate reporting timelines for subordinate elements in accordance with the tactical standing operating procedures</li> <li>6. The administration and logistics center establishes and maintains</li> </ul>	
<ul> <li>liaison with external and higher headquarters combat service support agencies.</li> <li>4. The staff receives, consolidates, and submits all the battalion combat service support requirements to external and higher headquarters combat service support agencies.</li> <li>5. The staff establishes appropriate reporting timelines for subordinate elements in accordance with the tactical standing operating procedures</li> <li>6. The administration and logistics center establishes and maintains</li> </ul>	
<ul> <li>support requirements to external and higher headquarters combat service support agencies.</li> <li>5. The staff establishes appropriate reporting timelines for subordinate elements in accordance with the tactical standing operating procedures</li> <li>6. The administration and logistics center establishes and maintains</li> </ul>	
accordance with the tactical standing operating procedures  6. The administration and logistics center establishes and maintains	
<ul> <li>a. Operates secure frequency modulated radio equipment to facilitate best transmission and reception attainable.</li> <li>b. Installs and maintains range enhancing antennas in accordance with technical manuals.</li> <li>c. Uses remote radio site in accordance with the unit tactical standing operating procedures.</li> <li>d. Establishes and maintains communications in accordance with the unit tactical standing operating procedures and the intelligence support plan.</li> <li>e. Installs and maintains multiple subscriber network communications.</li> <li>f. Establishes and maintains information exchange in accordance with the unit tactical standing operating procedures.</li> <li>g. If collocated, establishes landline communications within higher headquarters support area.</li> </ul>	

TASK STEPS AND PERFORMANCE MEASURES	GO	NO-GO
a. Establish and maintain a situation map and overlays displaying the locations of all battalion elements, supported friendly locations, maneuver control measures, etc.  b. Maintain current intelligence products. c. Maintain current fire support overlays and target lists. d. Establish and maintain mail service for the battalion. e. Maintain casualty status. f. Maintain current personnel status reports. g. Conduct replacement center operations for the battalion. h. Establish, maintain, and distribute current combat service support situation maps and overlays displaying such things as: (1) Main supply routes; (2) Alternate supply routes; (3) Logistic release points; (4) Ammunition points; (5) Petroleum, oil, and lubricants points; (6) Maintenance facilities; (7) Graves registration collection points; (8) Clothing/bath/laundry facilities; (9) Medical facilities; i. Establish and maintain combat service support staff journals.		NO-30
<ul> <li>j. Maintain current and projected status charts on unit locations, personnel, weapons systems, equipment, and all classes of supply.</li> </ul>		
<ul> <li>8. Performs, but is not limited to, the following functions:</li> <li>a. Receipt/distribution of class V from the division support area ammunition transfer point;</li> <li>b. Receipt/distribution of mail and official documents;</li> <li>c. Receipt, preparation, and distribution of class I, water, ice, and sundry</li> </ul>		
packs; d. Receipt/distribution of class II, III, IV, VII, and IX from division support area support companies; e. Monitor repair operations performed by the division support area maintenance company; f. In-process new personnel;		
g. Process new personnel, g. Process awards, finance transactions, legal actions, and other personnel actions; h. Provide forward support planning for division support area operations.		
<ul> <li>9. The S4 establishes procedures for obtaining and distributing supplies.</li> <li>a. Establishes procedures for the requisition of supplies.</li> <li>b. Establishes procedures for the procurement of supplies.</li> <li>c. Establishes a facility for the storage of supplies.</li> <li>d. Establishes procedures for the distribution of supplies.</li> </ul>		
10. Evacuates displaced personnel, enemy prisoners of war, and their equipment.		

TASK PERFORMANCE / EVALUATION SUMMARY BLOCK							
ITERATION	1	2	3	4	5	M	TOTAL
TOTAL TASK STEPS EVALUATED							
TOTAL TASK STEPS "GO"							
TRAINING STATUS "GO"/"NO-GO"							

<sup>&</sup>quot;\*" indicates a leader task step.

	SOLI OKTINO INDIVIDUAL LASKS	
Task Number	Task Title	References
01-3303.03-0013	Prepare Battalion Combat Orders	STP 21-II-MQS
		STP 21-I-MQS
01-4965.90-0001	Supervise Unit Maintenance Operations	STP 21-II-MQS
	·	STP 21-I-MQS
01-9001.19-0002	Take Charge of a Company, Staff Section, or Equivalent Sized Organization	STP 21-II-MQS
	·	STP 21-I-MQS
01-9007.01-0250	Brief to Inform, Persuade, or Direct	STP 21-II-MQS
	, , ,	STP 21-I-MQS
01-9017.02-0002	Conduct a Battle Analysis	STP 21-II-MQS
		STP 21-I-MQS
03-4976.90-0501	Prepare a Materiel Condition Status Report	STP 21-II-MQS
		STP 21-I-MQS
03-4995.90-0010	Direct Vehicle and Equipment Recovery	STP 21-II-MQS
00 1000.00 00 10	Operations	511 21 11 11 QS
	Operations	STP 21-I-MQS
03-5101.00-0281	Direct the Preparation and Maintenance of	STP 21-II-MQS
00 0101.00 0201	Unit Supply Records	511 21 11 W.Q.5
	Onit Supply Resolus	STP 21-I-MQS
03-5105.00-0002	Direct Field Feeding Operations	STP 21-II-MQS
03 3103.00 0002	Direct Field Feeding Operations	STP 21-I-MQS
03-9001.10-0004	Apply the Ethical Decision-Making Process as	STP 21-II-MQS
03-9001.10-0004	a Commander or Staff Officer	STF ZT-II-WQS
	a commander or clair cineer	STP 21-I-MQS
03-9001.12-0003	Communicate Effectively as a Commander or	STP 21-II-MQS
03 3001:12 0003	Staff Officer	on zi ii wgo
	Stan Sincer	STP 21-I-MQS
03-9001.13-0001	Solve Problems Using the Military Problem	STP 21-II-MQS
03-9001.13-0001	Solving Process	311 21-11-MQ3
	Solving 1 100ess	STP 21-I-MQS
03-9003.02-0001	Manage Accident Risk in Unit Operations	STP 21-II-MQS
03 3003.02 0001	Manage Addition Mak in Onit Operations	STP 21-I-MQS
03-9003.03-0001	Supervise the Management of Accident Risk	STP 21-II-MQS
03-9003.03-0001	in Unit Operations	31F 21-11-WQ3
	in Onit Operations	STP 21-I-MQS
071-329-1019(SL2)	Use a Map Overlay	STP 21-1-MQS STP 21-24-SMCT
	Prepare an Operation Overlay	STP 21-24-SMCT
071-332-5000(SL3)		
071-332-5021(SL3)	Prepare a Situation Map	STP 21-24-SMCT
091-CLT-3009(SL4)	Supervise Maintenance Operations	STP 21-24-SMCT
101-92Y-0001(SL4)	Supervise Supply Activities	STP 21-24-SMCT
101-92Y-0002(SL3)	Plan Tactical Re-Supply Operations	STP 21-24-SMCT
101-92Y-0003(SL2)	Enforce Compliance with Supply Discipline	STP 21-24-SMCT
	Procedures	

Task Number	Task Title	References
101-CLT-0198(SL4)	Supervise Tactical Feeding Operation	STP 21-24-SMCT
113-637-2001(SL1)	Communicate via a Tactical Radio	STP 21-1-SMCT
151-357-0002(SL4)	Coordinate Combat Service Support (CSS) Operations	STP 21-24-SMCT
159-200-2020(SL4)	Integrate threat capabilities into mission planning.	STP 21-24-SMCT
181-105-2002(SL2)	Conduct Combat Operations According to the Law of War	STP 21-24-SMCT
301-371-1050(SL1)	IMPLEMENT OPERATIONS SECURITY (OPSEC) MEASURES	STP 21-1-SMCT
805C-PAD-2461(SL2	Maintain Accountability of Personnel (Status Report)	STP 21-24-SMCT
850-001-2000(SL2)	Employ Accident Prevention Measures and Risk Mgt Process	STP 21-24-SMCT
850-001-3001(SL3)	Control Mission Safety Hazard	STP 21-24-SMCT
850-001-4001(SL4)	Integrate Risk Mgt Into Platoon	STP 21-24-SMCT
S3-9001.18-0002	Minimize Combat Stress	STP 21-II-MQS STP 21-I-MQS

#### SUPPORTING COLLECTIVE TASKS: NONE

#### **OPFOR TASKS AND STANDARDS**

TASK: Disrupt Enemy Movement and Operations Using Tactical Nuclear Weapons (34-OPFOR-1002)

**CONDITION:** Orders have been received to use tactical nuclear weapons in the enemy's rear. Key locations have been identified.

**STANDARD:** Tactical nuclear missiles were delivered on target. Movement of equipment and supplies was disrupted or delayed to forward areas. Enemy equipment and supplies were destroyed. A high rate of nuclear casualties was inflicted among enemy troops.

TASK: Conduct Air Attacks (34-OPFOR-1006)

**CONDITION:** OPFOR elements in the rear area have forwarded the coordinates of enemy facilities/elements. OPFOR aircraft have been dispatched to attack enemy installations or convoys.

**STANDARD:** Support sites, command and control facilities, and/or convoys were located. Attack runs on designated targets were conducted. Enemy equipment, supplies, and vehicles were destroyed and enemy personnel were killed.

**TASK:** Disrupt Enemy Movement and Operations Using Persistent and Non-Persistent Chemical Weapons (34-OPFOR-1001)

**CONDITION:** Conventional artillery weapons or aircraft are available to deliver chemical weapons. Routes and key bases in the rear area have been selected.

**STANDARD:** Chemical agents were delivered into targeted areas. The movement of enemy supplies and equipment to forward areas was delayed by disrupting command and control systems. Enemy movement was successfully channeled into predesignated ambush areas. Enemy supplies and equipment were contaminated. A high rate of casualties were inflicted on enemy forces.

**TASK:** Conduct Hasty Ambush (34-OPFOR-1003)

**CONDITION:** OPFOR element is moving in a concealed area when an enemy element is reported moving along an adjacent route.

**STANDARD:** The ambush site was prepared before the arrival of enemy element. The enemy force was surprised and casualties were inflicted within the designated kill zone. Delayed enemy march element from reaching its specified destination. Withdrew, on order, within two minutes of ambush initiation. Reported results of mission to headquarters.

**TASK:** Maintain Contact (34-OPFOR-1011)

**CONDITION:** OPFOR element is tactically engaged with enemy base defense forces. Enemy forces are withdrawing under pressure.

**STANDARD:** The enemy forces were engaged decisively. As the enemy withdrew, the unit or force advanced maintaining contact.

TASK: Attack (34-OPFOR-1010)

**CONDITION:** Enemy rear area support base has been located. PIR's and other intelligence requirements have been obtained by OPFOR patrols. Element has automatic and anti-armor weapons, and light mortars. Element is approximately the size of two platoons.

**STANDARD:** An attack plan was developed. An attack was initiated using a scheme of maneuver that exploited enemy flanks, gaps, and weaknesses. Covered and concealed routes were used to approach enemy areas. Employed indirect fire to support attack. Penetrated enemy defenses. Destroyed equipment and supplies, inflicted casualties, isolated the support base, and blocked reinforcements. The enemy unit was forced to displace.

**TASK:** Conduct Electronic Warfare (34-OPFOR-1012)

**CONDITION:** OPFOR employs collection and direction finding assets (ground and air), to monitor and locate enemy forces.

**STANDARD:** The positions of enemy command, intelligence, and logistics units were located. The locations of the positions were forwarded to OPFOR headquarters. Jamming signals were used against enemy radio receivers. Enemy radio nets were monitored and all information of intelligence value was reported to OPFOR HQ.

**ELEMENT: COMPANY HEADQUARTERS** 

TASK: Execute Headquarters & Headquarters Operations Company (HHOC) Operations (34-2-9012)

(FM 34-1) (FM 100-16) (FM 100-34)

(FM 100-5)

**ITERATION:** 2 3 Μ (Circle)

COMMANDER/LEADER ASSESSMENT:

Ρ U

Т

5

(Circle)

CONDITIONS: The headquarters and headquarters operations company is deployed in support of battalion operations in a joint or combined force theater of operations. A battalion OPORD or FRAGO has been issued. A threat exists. Some iterations of this task should be performed in MOPP4.

TASK STANDARDS: The company successfully deployed its' assets and provided effective combat support and combat service support in support of battalion operations for the duration of the mission or tactical deployment.

TASK STEPS AND PERFORMANCE MEASURES	GO	NO-GO
Deploy the battalion tactical operations center and analysis and control element with the division main in support of division operations.		
<ol><li>Company (-) establishes the administration and logistics center in the division support area in support of battalion operations.</li></ol>		
3. Ensure communications are established.		
<ol> <li>Detach necessary intelligence and electronic warfare and mechanical maintenance contact teams with the direct support and general support companies as prescribed by the OPORD or FRAGO.</li> </ol>		
<ol><li>Administration and logistics center personnel establish and maintain combat service support operations in support of the battalion.</li></ol>		
<ol> <li>Administration and logistics center personnel maintain combat service support situational awareness during tactical operations.</li> </ol>		
<ul> <li>* 7. Commander ensures coordination is conducted with other friendly forces for asset site selection in the division area of operations.</li> </ul>		
8. Monitor company operational status.		

TASK PERFORMANCE / EVALUATION SUMMARY BLOCK							
ITERATION 1 2 3 4 5 M TOTAL						TOTAL	
TOTAL TASK STEPS EVALUATED							
TOTAL TASK STEPS "GO"							
TRAINING STATUS "GO"/"NO-GO"							

<sup>&</sup>quot;\*" indicates a leader task step.

#### SUPPORTING INDIVIDUAL TASKS

**Task Number** Task Title 01-0401.20-0001 Direct Unit Air Defense

References

STP 21-II-MQS

Task Number	Task Title	References
01-1940.00-1001	Supervise Construction of Obstacles	STP 21-II-MQS STP 21-II-MQS
01-3301.02-0011	Defend a Company Position	STP 21-I-MQS STP 21-II-MQS
01-4965.90-0001	Supervise Unit Maintenance Operations	STP 21-I-MQS STP 21-II-MQS
01 4000.00 0001	Cupervise of the Maintenance Operations	STP 21-I-MQS
01-9001.17-0003	Build a Cohesive Unit or Organization	STP 21-II-MQS STP 21-I-MQS
01-9001.19-0002	Take Charge of a Company, Staff Section, or Equivalent Sized Organization	STP 21-II-MQS
01-9007.01-0250	Priof to Inform Parauada or Direct	STP 21-I-MQS STP 21-II-MQS
01-9007.01-0250	Brief to Inform, Persuade, or Direct	STP 21-II-MQS STP 21-I-MQS
01-9017.02-0002	Conduct a Battle Analysis	STP 21-II-MQS
	,	STP 21-I-MQS
03-0170.01-1005	Perform Wartime Strength Accounting at Unit Level	STP 21-II-MQS
		STP 21-I-MQS
03-4995.90-0010	Direct Vehicle and Equipment Recovery Operations	STP 21-II-MQS
00 5405 00 0000	Blood Field Fee Pro Occording	STP 21-I-MQS
03-5105.00-0002	Direct Field Feeding Operations	STP 21-II-MQS STP 21-I-MQS
03-8310.00-9000	Supervise Unit Preventive Medicine and Field	STP 21-II-MQS
00 00 10.00 0000	Sanitation Procedures	STP 21-I-MQS
03-9001.10-0004	Apply the Ethical Decision-Making Process as	STP 21-II-MQS
00 0001.10 0004	a Commander or Staff Officer	
03-9001.11-0002	Establish a Positive Command Climate	STP 21-I-MQS STP 21-II-MQS
03-9001.11-0002	Establish a Positive Command Climate	STP 21-II-MQS
03-9001.12-0003	Communicate Effectively as a Commander or	STP 21-II-MQS
	Staff Officer	CTD 24 I MOC
03-9001.13-0001	Solve Problems Using the Military Problem	STP 21-I-MQS STP 21-II-MQS
03-9001.13-0001	Solving Process	
03-9001.14-0002	Motivate Subordinates to Accomplish Unit	STP 21-I-MQS STP 21-II-MQS
03-9001.14-0002	Missions	
02 0002 02 0004	Managa Assidant Diak in Unit Operations	STP 21-I-MQS
03-9003.02-0001	Manage Accident Risk in Unit Operations	STP 21-II-MQS STP 21-I-MQS
03-9003.03-0001	Supervise the Management of Accident Risk	STP 21-II-MQS
00 0000.00 0001	in Unit Operations	STP 21-I-MQS
04-3303.02-0014	Prepare Platoon or Company Combat Orders	STP 21-II-MQS
0.0000.02 00	. repaire realiser or demparty connect cracic	STP 21-I-MQS
04-3303.02-0037	Navigate While Mounted	STP 21-II-MQS
	-	STP 21-I-MQS
04-5030.00-2013	Implement Mission-Oriented Protective	STP 21-II-MQS
	Posture Based on Threat or Direction	STP 21-I-MQS

Task Number	Task Title	References
071-326-5502(SL2)	Issue a Fragmentary Order	STP 21-24-SMCT
071-326-5503(SL2)	Issue a Warning Order	STP 21-24-SMCT
071-326-5505(SL2)	Issue an Oral Operation Order	STP 21-24-SMCT
071-326-5705(SL2)	Establish an Observation Post	STP 21-24-SMCT
071-329-1019(SL2)	Use a Map Overlay	STP 21-24-SMCT
071-332-5000(SL3)	Prepare an Operation Overlay	STP 21-24-SMCT
071-332-5021(SL3)	Prepare a Situation Map	STP 21-24-SMCT
071-410-0012(SL3)	Conduct Occupation of an Assembly Area	STP 21-24-SMCT
081-831-1047(SL4)	SUPERVISE THE IMPLEMENTATION OF PREVENTIVE MEDICINE POLICIES	STP 21-24-SMCT
091-CLT-3009(SL4)	Supervise Maintenance Operations	STP 21-24-SMCT
101-92Y-0001(SL4)	Supervise Supply Activities	STP 21-24-SMCT
101-92Y-0002(SL3)	Plan Tactical Re-Supply Operations	STP 21-24-SMCT
101-CLT-0198(SL4)	Supervise Tactical Feeding Operation	STP 21-24-SMCT
113-637-2001(SL1)	Communicate via a Tactical Radio	STP 21-1-SMCT
151-357-0002(SL4)	Coordinate Combat Service Support (CSS) Operations	STP 21-24-SMCT
159-200-2020(SL4)	Integrate threat capabilities into mission planning.	STP 21-24-SMCT
181-105-2002(SL2)	Conduct Combat Operations According to the Law of War	STP 21-24-SMCT
301-371-1000(SL1)	REPORT INTELLIGENCE INFORMATION	STP 21-1-SMCT
301-371-1052(SL1)	PROTECT CLASSIFIED INFORMATION AND MATERIAL	STP 21-1-SMCT
301-371-1150(SL3)	IDENTIFY INTELLIGENCE AND ELECTRONIC WARFARE (IEW) ASSETS	STP 21-24-SMCT
301-371-1200(SL2)	PROCESS CAPTURED MATERIEL	STP 21-24-SMCT
441-091-3000(SL3)	Supervise the Implementation of Air Defense Measures	STP 21-24-SMCT
805C-PAD-2461(SL2	Maintain Accountability of Personnel (Status Report)	STP 21-24-SMCT
805C-PAD-4595(SL4	Supervise Cross-leveling of Personnel	STP 21-24-SMCT
850-001-2000(SL2)	Employ Accident Prevention Measures and Risk Mgt Process	STP 21-24-SMCT
850-001-3001(SL3)	Control Mission Safety Hazard	STP 21-24-SMCT
850-001-4001(SL4)	Integrate Risk Mgt Into Platoon	STP 21-24-SMCT
S1-9011.07-0001	Describe the Brigade Fight	STP 21-II-MQS
	ŭ ŭ	STP 21-I-MQS
S3-9001.18-0002	Minimize Combat Stress	STP 21-II-MQS
		STP 21-I-MQS
S3-9060.00-1000	Conduct Small Unit Combat Operations According to the Law of War	STP 21-II-MQS
	ŭ	STP 21-I-MQS

SUPPORTING COLLECTIVE TASKS: NONE

### **OPFOR TASKS AND STANDARDS**

TASK: Disrupt Enemy Movement and Operations Using Tactical Nuclear Weapons (34-OPFOR-1002)

**CONDITION:** Orders have been received to use tactical nuclear weapons in the enemy's rear. Key locations have been identified.

**STANDARD:** Tactical nuclear missiles were delivered on target. Movement of equipment and supplies was disrupted or delayed to forward areas. Enemy equipment and supplies were destroyed. A high rate of nuclear casualties was inflicted among enemy troops.

TASK: Conduct Air Attacks (34-OPFOR-1006)

**CONDITION:** OPFOR elements in the rear area have forwarded the coordinates of enemy facilities/elements. OPFOR aircraft have been dispatched to attack enemy installations or convoys.

**STANDARD:** Support sites, command and control facilities, and/or convoys were located. Attack runs on designated targets were conducted. Enemy equipment, supplies, and vehicles were destroyed and enemy personnel were killed.

**TASK:** Disrupt Enemy Movement and Operations Using Persistent and Non-Persistent Chemical Weapons (34-OPFOR-1001)

**CONDITION:** Conventional artillery weapons or aircraft are available to deliver chemical weapons. Routes and key bases in the rear area have been selected.

**STANDARD:** Chemical agents were delivered into targeted areas. The movement of enemy supplies and equipment to forward areas was delayed by disrupting command and control systems. Enemy movement was successfully channeled into predesignated ambush areas. Enemy supplies and equipment were contaminated. A high rate of casualties were inflicted on enemy forces.

TASK: Conduct Aerial Reconnaissance (34-OPFOR-1007)

**CONDITION:** OPFOR HQ requires intelligence on the location and identification of enemy elements. Aircraft is dispatched to take photographs and conduct a visual inspection of enemy area.

**STANDARD:** Located and photographed enemy positions in assigned sectors, to include: support and storage bases and command and control facilities. Visual checks were conducted when possible. The enemy was not engaged. Priority Intelligence Requests and other Information Requirements were reported to OPFOR HQ.

TASK: Attack (34-OPFOR-1010)

**CONDITION:** Enemy rear area support base has been located. PIR's and other intelligence requirements have been obtained by OPFOR patrols. Element has automatic and anti-armor weapons, and light mortars. Element is approximately the size of two platoons.

**STANDARD:** An attack plan was developed. An attack was initiated using a scheme of maneuver that exploited enemy flanks, gaps, and weaknesses. Covered and concealed routes were used to approach enemy areas. Employed indirect fire to support attack. Penetrated enemy defenses. Destroyed equipment and supplies, inflicted casualties, isolated the support base, and blocked reinforcements. The enemy unit was forced to displace.

**TASK:** Maintain Contact (34-OPFOR-1011)

**CONDITION:** OPFOR element is tactically engaged with enemy base defense forces. Enemy forces are withdrawing under pressure.

**STANDARD:** The enemy forces were engaged decisively. As the enemy withdrew, the unit or force advanced maintaining contact.

TASK: Conduct Electronic Warfare (34-OPFOR-1012)

**CONDITION:** OPFOR employs collection and direction finding assets (ground and air), to monitor and locate enemy forces.

**STANDARD:** The positions of enemy command, intelligence, and logistics units were located. The locations of the positions were forwarded to OPFOR headquarters. Jamming signals were used against enemy radio receivers. Enemy radio nets were monitored and all information of intelligence value was reported to OPFOR HQ.

TASK: Conduct Raid (34-OPFOR-1009)

**CONDITION:** OPFOR element has occupied an objective rally point and has orders to conduct a raid on a rear area base.

**STANDARD:** Enemy forces were surprised. Assaulted enemy support base and accomplished assigned tasks. Specified equipment and supplies were destroyed. Decisive engagement was avoided. All personnel were withdrawn from the area within the prescribed time. The collected intelligence data satisfied the Priority Intelligence Requirements.

**ELEMENT:** CE/IEW MAINT PLT HQ

**TASK:** Execute Communications Electronics/Intelligence Electronic Warfare (CE/IEW) Maintenance

Platoon Operations (34-3-9019)

(<u>FM 11-50</u>) (FM 11-41) (FM 11-490-2)

ITERATION: 1 2 3 4 5 M (Circle)

COMMANDER/LEADER ASSESSMENT: T P U (Circle)

**CONDITIONS:** Given a deployed communications electronics/intelligence and electronic warfare maintenance platoon, as a part of the Headquarters and headquarters operations company, supporting the military intelligence battalion in a theater of operations. The administration and logistics center is established and operational. A battalion OPORD or FRAGO has been issued. A threat exists. Some iterations of this task should be performed in MOPP4.

**TASK STANDARDS:** The communications electronics/intelligence and electronic warfare maintenance platoon successfully ensured communications and maintenance support necessary for the battalion to conduct and sustain operations was provided.

TASK STEPS AND PERFORMANCE MEASURES	GO	NO-GO
* 1. Plan, coordinate, and supervise communications electronics and intelligence and electronic warfare maintenance operations for the battalion		
<ol> <li>Establish a maintenance facility for communications electronics and intelligence and electronic warfare maintenance within the administration and logistics center.</li> </ol>		
Dispatch maintenance contact teams, as directed by the OPORD or FRAGO, with the direct support/general support military intelligence companies.		
4. React to requests for maintenance support in a timely manner.		
<ol> <li>Assist direct support and general support companies in fielding and maintaining new intelligence and electronic warfare equipment that may be issued while in the theater of operations.</li> </ol>		
6. Monitor platoon operational status.		

TASK PERFORMANCE / EVALUATION SUMMARY BLOCK							
ITERATION 1 2 3 4 5 M TOTAL							TOTAL
TOTAL TASK STEPS EVALUATED							
TOTAL TASK STEPS "GO"							
TRAINING STATUS "GO"/"NO-GO"							

<sup>&</sup>quot;\*" indicates a leader task step.

### SUPPORTING INDIVIDUAL TASKS

**Task Number** 01-9001.17-0003

**Task Title**Build a Cohesive Unit or Organization

References STP 21-II-MQS STP 21-I-MQS

Task Number	Task Title	References
01-9001.19-0002	Take Charge of a Company, Staff Section, or Equivalent Sized Organization	STP 21-II-MQS
		STP 21-I-MQS
01-9007.01-0250	Brief to Inform, Persuade, or Direct	STP 21-II-MQS
	,	STP 21-I-MQS
01-9017.02-0002	Conduct a Battle Analysis	STP 21-II-MQS
		STP 21-I-MQS
03-5105.00-0002	Direct Field Feeding Operations	STP 21-II-MQS
00 0100.00 0002	Biredt Floid Feeding Operations	STP 21-I-MQS
03-8310.00-9000	Supervise Unit Preventive Medicine and Field	STP 21-II-MQS
03-0310.00-9000	Sanitation Procedures	
		STP 21-I-MQS
03-9001.10-0004	Apply the Ethical Decision-Making Process as a Commander or Staff Officer	STP 21-II-MQS
		STP 21-I-MQS
03-9001.12-0003	Communicate Effectively as a Commander or Staff Officer	STP 21-II-MQS
		STP 21-I-MQS
03-9001.13-0001	Solve Problems Using the Military Problem Solving Process	STP 21-II-MQS
	· ·	STP 21-I-MQS
03-9001.14-0002	Motivate Subordinates to Accomplish Unit	STP 21-II-MQS
	Missions	STP 21-I-MQS
03-9003.02-0001	Manage Accident Risk in Unit Operations	STP 21-II-MQS
03-9003.02-0001	Manage Accident Nisk in Onit Operations	STP 21-II-MQS
04 2202 02 0044	Dranava Blataan ar Campany Cambat Ordara	
04-3303.02-0014	Prepare Platoon or Company Combat Orders	STP 21-II-MQS
04 0000 00 0007	NI - Parata NATI II. NA - Ata II	STP 21-I-MQS
04-3303.02-0037	Navigate While Mounted	STP 21-II-MQS
		STP 21-I-MQS
04-5030.00-2013	Implement Mission-Oriented Protective	STP 21-II-MQS
	Posture Based on Threat or Direction	
		STP 21-I-MQS
04-5030.00-2017	Prepare for Nuclear, Biological, or Chemical Attack	STP 21-II-MQS
		STP 21-I-MQS
071-332-5000(SL3)	Prepare an Operation Overlay	STP 21-24-SMCT
071-332-5021(SL3)	Prepare a Situation Map	STP 21-24-SMCT
101-92Y-0001(SL4)	Supervise Supply Activities	STP 21-24-SMCT
101-92Y-0002(SL3)	Plan Tactical Re-Supply Operations	STP 21-24-SMCT
101-CLT-0198(SL4)	Supervise Tactical Feeding Operation	STP 21-24-SMCT
113-637-2001(SL1)	Communicate via a Tactical Radio	STP 21-1-SMCT
151-357-0001(SL4)	Supervise CSS Functions During Platoon	STP 21-24-SMCT
131 337 0001(814)	Operations	011 21 24 GWO1
181-105-2002(SL2)	Conduct Combat Operations According to the Law of War	STP 21-24-SMCT
301-371-1000(SL1)	REPORT INTELLIGENCE INFORMATION	STP 21-1-SMCT
301-371-1052(SL1)	PROTECT CLASSIFIED INFORMATION	STP 21-1-SMCT
, ,	AND MATERIAL	
441-091-3000(SL3)	Supervise the Implementation of Air Defense Measures	STP 21-24-SMCT
805C-PAD-2461(SL2	Maintain Accountability of Personnel (Status Report)	STP 21-24-SMCT

Task Number	Task Title	References
805C-PAD-4595(SL4	Supervise Cross-leveling of Personnel	STP 21-24-SMCT
850-001-2000(SL2)	Employ Accident Prevention Measures and Risk Mgt Process	STP 21-24-SMCT
850-001-3001(SL3)	Control Mission Safety Hazard	STP 21-24-SMCT
850-001-4001(SL4)	Integrate Risk Mgt Into Platoon	STP 21-24-SMCT
S1-9011.07-0001	Describe the Brigade Fight	STP 21-II-MQS
		STP 21-I-MQS
S3-9001.18-0002	Minimize Combat Stress	STP 21-II-MQS
		STP 21-I-MQS
S3-9060.00-1000	Conduct Small Unit Combat Operations According to the Law of War	STP 21-II-MQS
	-	STP 21-I-MQS

### SUPPORTING COLLECTIVE TASKS: NONE

#### **OPFOR TASKS AND STANDARDS**

**TASK:** Disrupt Enemy Movement and Operations Using Persistent and Non-Persistent Chemical Weapons (34-OPFOR-1001)

**CONDITION:** Conventional artillery weapons or aircraft are available to deliver chemical weapons. Routes and key bases in the rear area have been selected.

**STANDARD:** Chemical agents were delivered into targeted areas. The movement of enemy supplies and equipment to forward areas was delayed by disrupting command and control systems. Enemy movement was successfully channeled into predesignated ambush areas. Enemy supplies and equipment were contaminated. A high rate of casualties were inflicted on enemy forces.

TASK: Disrupt Enemy Movement and Operations Using Tactical Nuclear Weapons (34-OPFOR-1002)

**CONDITION:** Orders have been received to use tactical nuclear weapons in the enemy's rear. Key locations have been identified.

**STANDARD:** Tactical nuclear missiles were delivered on target. Movement of equipment and supplies was disrupted or delayed to forward areas. Enemy equipment and supplies were destroyed. A high rate of nuclear casualties was inflicted among enemy troops.

TASK: Conduct Air Attacks (34-OPFOR-1006)

**CONDITION:** OPFOR elements in the rear area have forwarded the coordinates of enemy facilities/elements. OPFOR aircraft have been dispatched to attack enemy installations or convoys.

**STANDARD:** Support sites, command and control facilities, and/or convoys were located. Attack runs on designated targets were conducted. Enemy equipment, supplies, and vehicles were destroyed and enemy personnel were killed.

TASK: Conduct Aerial Reconnaissance (34-OPFOR-1007)

**CONDITION:** OPFOR HQ requires intelligence on the location and identification of enemy elements. Aircraft is dispatched to take photographs and conduct a visual inspection of enemy area.

**STANDARD:** Located and photographed enemy positions in assigned sectors, to include: support and storage bases and command and control facilities. Visual checks were conducted when possible. The enemy was not engaged. Priority Intelligence Requests and other Information Requirements were reported to OPFOR HQ.

**TASK:** Conduct Electronic Warfare (34-OPFOR-1012)

**CONDITION:** OPFOR employs collection and direction finding assets (ground and air), to monitor and locate enemy forces.

**STANDARD:** The positions of enemy command, intelligence, and logistics units were located. The locations of the positions were forwarded to OPFOR headquarters. Jamming signals were used against enemy radio receivers. Enemy radio nets were monitored and all information of intelligence value was reported to OPFOR HQ.

TASK: Conduct Raid (34-OPFOR-1009)

**CONDITION:** OPFOR element has occupied an objective rally point and has orders to conduct a raid on a rear area base.

**STANDARD:** Enemy forces were surprised. Assaulted enemy support base and accomplished assigned tasks. Specified equipment and supplies were destroyed. Decisive engagement was avoided. All personnel were withdrawn from the area within the prescribed time. The collected intelligence data satisfied the Priority Intelligence Requirements.

**ELEMENT: SVC SPT PLT HQ** 

TASK: Execute Service Support Platoon Operations (34-3-9020)

(<u>FM 11-50</u>) (<u>FM 11-41</u>) (<u>FM 11-490-2</u>)

**ITERATION:** 1 2 3 4 5 M (Circle)

COMMANDER/LEADER ASSESSMENT: T P U (Circle)

**CONDITIONS:** Given a deployed service support platoon as part of the headquarters and headquarters operations company or the military intelligence company of an armored cavalry regiment or brigade supporting the mission in a theater of operations. The administration and logistics center is established and operational. A battalion or regimental/brigade OPORD or FRAGO has been issued. A threat exists. Some iterations of this task should be performed in MOPP4.

**TASK STANDARDS:** The service support platoon successfully provides maintenance and food service support in support of battalion or regimental/brigade operations for the duration of the mission or deployment.

	TASK STEPS AND PERFORMANCE MEASURES	GO	NO-GO
* 1.	Plan, coordinate, and supervise mechanical maintenance and food service operations for the battalion/company.		
2.	Establish a mechanical maintenance facility within the administration and logistics center.		
3.	. Establish and maintain a field mess facility within the administration and logistics center.		
4.	Establish and maintain an intelligence and electronic warfare maintenance facility within the administration and logistics center. (For those units with an intelligence and electronic warfare maintenance section in the service support platoon)		
5.	Dispatch maintenance contact teams to the direct support, general support, or separate companies as directed by the OPORD or FRAGO.		
6.	Provide timely maintenance and food service support throughout the duration of the mission or deployment.		
7.	. Monitor platoon operational status.		

TASK PERFORMANCE / EVALUATION SUMMARY BLOCK							
							TOTAL
TOTAL TASK STEPS EVALUATED							
TOTAL TASK STEPS "GO"							
TRAINING STATUS "GO"/"NO-GO"							

<sup>&</sup>quot;\*" indicates a leader task step.

### **SUPPORTING INDIVIDUAL TASKS**

Task NumberTask TitleReferences01-9001.17-0003Build a Cohesive Unit or OrganizationSTP 21-II-MQS

Task Number	Task Title	References
		STP 21-I-MQS
01-9001.19-0002	Take Charge of a Company, Staff Section, or Equivalent Sized Organization	STP 21-II-MQS
		STP 21-I-MQS
01-9007.01-0250	Brief to Inform, Persuade, or Direct	STP 21-II-MQS
		STP 21-I-MQS
01-9017.02-0002	Conduct a Battle Analysis	STP 21-II-MQS
		STP 21-I-MQS
03-5105.00-0002	Direct Field Feeding Operations	STP 21-II-MQS
		STP 21-I-MQS
03-8310.00-9000	Supervise Unit Preventive Medicine and Field Sanitation Procedures	STP 21-II-MQS
		STP 21-I-MQS
03-9001.10-0004	Apply the Ethical Decision-Making Process as a Commander or Staff Officer	STP 21-II-MQS
		STP 21-I-MQS
03-9001.12-0003	Communicate Effectively as a Commander or Staff Officer	STP 21-II-MQS
		STP 21-I-MQS
03-9001.13-0001	Solve Problems Using the Military Problem Solving Process	STP 21-II-MQS
		STP 21-I-MQS
03-9001.14-0002	Motivate Subordinates to Accomplish Unit Missions	STP 21-II-MQS
		STP 21-I-MQS
03-9003.02-0001	Manage Accident Risk in Unit Operations	STP 21-II-MQS
	·	STP 21-I-MQS
04-3303.02-0014	Prepare Platoon or Company Combat Orders	STP 21-II-MQS
		STP 21-I-MQS
04-3303.02-0037	Navigate While Mounted	STP 21-II-MQS
	· ·	STP 21-I-MQS
04-5030.00-2013	Implement Mission-Oriented Protective Posture Based on Threat or Direction	STP 21-II-MQS
		STP 21-I-MQS
04-5030.00-2017	Prepare for Nuclear, Biological, or Chemical Attack	STP 21-II-MQS
		STP 21-I-MQS
071-332-5000(SL3)	Prepare an Operation Overlay	STP 21-24-SMCT
071-332-5021(SL3)	Prepare a Situation Map	STP 21-24-SMCT
101-92Y-0001(SL4)	Supervise Supply Activities	STP 21-24-SMCT
101-92Y-0002(SL3)	Plan Tactical Re-Supply Operations	STP 21-24-SMCT
101-CLT-0198(SL4)	Supervise Tactical Feeding Operation	STP 21-24-SMCT
113-637-2001(SL1)	Communicate via a Tactical Radio	STP 21-1-SMCT
151-357-0001(SL4)	Supervise CSS Functions During Platoon	STP 21-24-SMCT
181-105-2002(SL2)	Operations Conduct Combat Operations According to the	STP 21-24-SMCT
, ,	Law of War	
301-371-1000(SL1)	REPORT INTELLIGENCE INFORMATION	STP 21-1-SMCT
301-371-1052(SL1)	PROTECT CLASSIFIED INFORMATION AND MATERIAL	STP 21-1-SMCT
441-091-3000(SL3)	Supervise the Implementation of Air Defense Measures	STP 21-24-SMCT

Task Number	Task Title	References
805C-PAD-2461(SL2	Maintain Accountability of Personnel (Status Report)	STP 21-24-SMCT
805C-PAD-4595(SL4	Supervise Cross-leveling of Personnel	STP 21-24-SMCT
850-001-2000(SL2)	Employ Accident Prevention Measures and Risk Mgt Process	STP 21-24-SMCT
850-001-3001(SL3)	Control Mission Safety Hazard	STP 21-24-SMCT
850-001-4001(SL4)	Integrate Risk Mgt Into Platoon	STP 21-24-SMCT
S1-9011.07-0001	Describe the Brigade Fight	STP 21-II-MQS
		STP 21-I-MQS
S3-9001.18-0002	Minimize Combat Stress	STP 21-II-MQS
		STP 21-I-MQS
S3-9060.00-1000	Conduct Small Unit Combat Operations According to the Law of War	STP 21-II-MQS
	-	STP 21-I-MQS

#### SUPPORTING COLLECTIVE TASKS: NONE

#### **OPFOR TASKS AND STANDARDS**

**TASK:** Disrupt Enemy Movement and Operations Using Persistent and Non-Persistent Chemical Weapons (34-OPFOR-1001)

**CONDITION:** Conventional artillery weapons or aircraft are available to deliver chemical weapons. Routes and key bases in the rear area have been selected.

**STANDARD:** Chemical agents were delivered into targeted areas. The movement of enemy supplies and equipment to forward areas was delayed by disrupting command and control systems. Enemy movement was successfully channeled into predesignated ambush areas. Enemy supplies and equipment were contaminated. A high rate of casualties were inflicted on enemy forces.

**TASK:** Disrupt Enemy Movement and Operations Using Tactical Nuclear Weapons (34-OPFOR-1002)

**CONDITION:** Orders have been received to use tactical nuclear weapons in the enemy's rear. Key locations have been identified.

**STANDARD:** Tactical nuclear missiles were delivered on target. Movement of equipment and supplies was disrupted or delayed to forward areas. Enemy equipment and supplies were destroyed. A high rate of nuclear casualties was inflicted among enemy troops.

TASK: Conduct Air Attacks (34-OPFOR-1006)

**CONDITION:** OPFOR elements in the rear area have forwarded the coordinates of enemy facilities/elements. OPFOR aircraft have been dispatched to attack enemy installations or convoys.

**STANDARD:** Support sites, command and control facilities, and/or convoys were located. Attack runs on designated targets were conducted. Enemy equipment, supplies, and vehicles were destroyed and enemy personnel were killed.

TASK: Conduct Aerial Reconnaissance (34-OPFOR-1007)

**CONDITION:** OPFOR HQ requires intelligence on the location and identification of enemy elements. Aircraft is dispatched to take photographs and conduct a visual inspection of enemy area.

**STANDARD:** Located and photographed enemy positions in assigned sectors, to include: support and storage bases and command and control facilities. Visual checks were conducted when possible. The enemy was not engaged. Priority Intelligence Requests and other Information Requirements were reported to OPFOR HQ.

TASK: Conduct Raid (34-OPFOR-1009)

**CONDITION:** OPFOR element has occupied an objective rally point and has orders to conduct a raid on a rear area base.

**STANDARD:** Enemy forces were surprised. Assaulted enemy support base and accomplished assigned tasks. Specified equipment and supplies were destroyed. Decisive engagement was avoided. All personnel were withdrawn from the area within the prescribed time. The collected intelligence data satisfied the Priority Intelligence Requirements.

**ELEMENT: IEW EQUIP MAINT SEC** 

**TASK:** Repair IEW Equipment in a Unit/DS/GS Maintenance Facility (34-4-0301) (AR 710-2) (AR 725-50) (AR 750-1)

ITERATION: 1 2 3 4 5 M (Circle)

COMMANDER/LEADER ASSESSMENT: T P U (Circle)

**CONDITIONS:** Given a maintenance mission in a combat environment, soldiers with MOS 33W, intelligence and electronic warfare systems and equipment, malfunctioning intelligence and electronic warfare end items, components or assemblies, test measurement and diagnostic equipment, prescribed load list, calibration and supply support activities, maintenance and stock funded depot level repair budget, appropriate publications, a 24-hour operationally capable facility, and a tactical standing operating procedures. Some iterations of this task should be performed in MOPP4.

**TASK STANDARDS:** Malfunctioning intelligence electronic warfare systems and equipment were repaired to meet performance specifications in accordance with -10 and -20 technical manuals or met operational requirements of the tactical command.

TASK STEPS AND PERFORMANCE MEASURES	GO	NO-GO
<ol> <li>Log/initiate maintenance work orders.</li> <li>a. The personnel enter administrative data into the manual or automated maintenance register.</li> <li>b. The personnel assign priority for work and repair parts in accordance with commander's guidance, tactical standing operating procedures, and UND/FAD listed in AR 750-1 and AR 710-2.</li> <li>c. The personnel perform MEL, ECOD, and other maintenance estimates.</li> </ol>		
<ol> <li>Track and manage work orders.         <ul> <li>a. Enter maintenance/supply data on DA Form 2407 and in the automated maintenance management system (standard army maintenance system-1, unit level logistics system-G, unit level logistics system-A).</li> <li>b. Leader prioritizes and assigns work orders to maintainers, indicating special repair activity or battle damage assessment and repair action requirements.</li> <li>c. Leader reviews work in progress.</li></ul></li></ol>		
<ol> <li>Verify symptoms and isolate faulty assemblies and components.</li> <li>Request, receive, and install repair parts.         <ul> <li>a. Assign appropriate priority in accordance with UND/FAD in AR 710-2.</li> <li>b. Support nonstandard requests with exception data and advice codes.</li> <li>c. Conduct a review and follow-up of open and back order requisitions and work orders.</li> <li>d. Process controlled substitution actions when warranted and authorized.</li> <li>e. Execute cannibalization under proper authority.</li> </ul> </li> </ol>		
<ol> <li>Process unserviceable components and assemblies.</li> <li>a. Process unserviceable repairable exchange, operational readiness float, and operational spares through the repair cycle.</li> </ol>		

TASK STEPS AND PERFORMANCE MEASURES	GO	NO-GO
<ul> <li>Perform Technical Inspections and assign supply codes in accordance with AR 725-50, Table C-38, and the assigned recoverability code.</li> </ul>		
<ol> <li>Perform preventive maintenance checks and services on repaired equipment.</li> <li>a. Verify repair and fully mission capable status.</li> <li>b. Annotate limited capability/deficiencies on DA Form 5988.</li> </ol>		
* 7. Perform quality control on repair/supply actions.		
<ul> <li>8. Control repairable exchange, operational readiness float, diagnostic spares, shop stock, calibration, tools, publications, and other shop resources. <ul> <li>a. Control access to float or diagnostic items.</li> <li>b. Control and document usage of shop stocks and repairable exchange items.</li> <li>c. Conduct preventive maintenance checks and services on float and spare end-items.</li> <li>d. Operate and conduct preventive maintenance checks and services of test measurement and diagnostic equipment.</li> <li>e. Maintain control of tools.</li> <li>f. Use the shop publication library.</li> <li>g. Ensure safety procedures are followed.</li> <li>h. Ensure physical security procedures are followed.</li> <li>i. Ensure appropriate environmental procedures are followed.</li> <li>j. Take necessary actions for energy conservation.</li> <li>k. Complete maintenance records and reports in accordance with DA Pam 738-750 or DA Pam 738-751.</li> </ul> </li> </ul>		
* 9. Develop and maintain a local shop standing operating procedures.		

TASK PERFORMANCE / EVALUATION SUMMARY BLOCK							
ITERATION	1	2	3	4	5	M	TOTAL
TOTAL TASK STEPS EVALUATED							
TOTAL TASK STEPS "GO"							
TRAINING STATUS "GO"/"NO-GO"							

<sup>&</sup>quot;\*" indicates a leader task step.

Task Number	Task Title	References
091-CLT-3009(SL4)	Supervise Maintenance Operations	STP 21-24-SMCT
091-CLT-4029(SL2)	Supervise Preventive Maintenance Checks and Services (PMCS)	STP 21-24-SMCT
101-92Y-0006(SL2)	Inspect equipment for accountability, cleanliness, and serviceability	STP 21-24-SMCT
151-357-0002(SL4)	Coordinate Combat Service Support (CSS) Operations	STP 21-24-SMCT
301-371-1052(SL1)	PROTECT CLASSIFIED INFORMATION AND MATERIAL	STP 21-1-SMCT
301-371-1150(SL3)	IDENTIFY INTELLIGENCE AND ELECTRONIC WARFARE (IEW) ASSETS	STP 21-24-SMCT
850-001-2000(SL2)	Employ Accident Prevention Measures and Risk Mgt Process	STP 21-24-SMCT

Task Number	Task Title	References
850-001-3001(SL3)	Control Mission Safety Hazard	STP 21-24-SMCT
850-001-4001(SL4)	Integrate Risk Mgt Into Platoon	STP 21-24-SMCT

#### SUPPORTING COLLECTIVE TASKS: NONE

#### **OPFOR TASKS AND STANDARDS**

TASK: Disrupt Enemy Movement and Operations Using Tactical Nuclear Weapons (34-OPFOR-1002)

**CONDITION:** Orders have been received to use tactical nuclear weapons in the enemy's rear. Key locations have been identified.

**STANDARD:** Tactical nuclear missiles were delivered on target. Movement of equipment and supplies was disrupted or delayed to forward areas. Enemy equipment and supplies were destroyed. A high rate of nuclear casualties was inflicted among enemy troops.

TASK: Conduct Air Attacks (34-OPFOR-1006)

**CONDITION:** OPFOR elements in the rear area have forwarded the coordinates of enemy facilities/elements. OPFOR aircraft have been dispatched to attack enemy installations or convoys.

**STANDARD:** Support sites, command and control facilities, and/or convoys were located. Attack runs on designated targets were conducted. Enemy equipment, supplies, and vehicles were destroyed and enemy personnel were killed.

**TASK:** Disrupt Enemy Movement and Operations Using Persistent and Non-Persistent Chemical Weapons (34-OPFOR-1001)

**CONDITION:** Conventional artillery weapons or aircraft are available to deliver chemical weapons. Routes and key bases in the rear area have been selected.

**STANDARD:** Chemical agents were delivered into targeted areas. The movement of enemy supplies and equipment to forward areas was delayed by disrupting command and control systems. Enemy movement was successfully channeled into predesignated ambush areas. Enemy supplies and equipment were contaminated. A high rate of casualties were inflicted on enemy forces.

**ELEMENT: IEW EQUIP MAINT SEC** 

**TASK:** Control Intelligence and Electronic Warfare Equipment Repair Process in a Unit/Direct Support/General Support Facility (34-4-0302)

(<u>STP 34-33W14-SM-STP</u>) (AR 710-2) (AR 750-1)

**ITERATION:** 1 2 3 4 5 M (Circle)

COMMANDER/LEADER ASSESSMENT: T P U (Circle)

**CONDITIONS:** Given a maintenance mission in a combat environment, soldiers with MOS 33W, intelligence and electronic warfare systems and equipment, doctrinal publications, regulatory publications, and command policy, the intelligence and electronic warfare maintenance section conducts production control operations in support of military intelligence elements in a tactical environment. Some iterations of this task should be performed in MOPP4.

**TASK STANDARDS:** Production control operations were conducted in support of military intelligence elements in accordance with appropriate doctrinal publications and command policy.

TASK STEPS AND PERFORMANCE MEASURES	GO	NO-GO
<ol> <li>Maintain log files for maintenance work orders.         <ul> <li>a. Develop a system for prioritizing work.</li> <li>b. Establish and maintain a filing system, in accordance with applicable guidance, for work orders.</li> <li>c. Reconcile the maintenance work order log for all work orders.</li> <li>d. Ensure closed and open work orders are filed by Julian date and sequence number.</li> <li>e. Ensure open and closed work orders are filed separately.</li> <li>f. Ensure daily/weekly/monthly status reports are completed and forwarded as appropriate.</li> <li>g. File maintenance work orders as established by the standing operating procedures.</li> </ul> </li> </ol>		
<ul><li>2. Process work orders with repair part back orders.</li><li>a. Receive part(s) from supply.</li><li>b. Annotate the appropriate work order with parts received and the date.</li><li>c. Issue the work order and parts to the maintenance NCOIC.</li></ul>		
<ul> <li>3. Control non mission capable equipment and diagnostic spare equipment.</li> <li>a. Identify the forms and tags used in, and related to, work order control.</li> <li>b. Ensure non mission capable equipment is tagged as non mission capable.</li> <li>c. Ensure the database of serial numbers and location of non mission capable and diagnostic spare equipment is updated as required.</li> <li>d. Ensure the non mission capable storage area is secured from the rest of the maintenance shop to prevent the pilfering of parts.</li> </ul>		
<ul> <li>4. Reconcile back order repair parts.</li> <li>a. Perform monthly reconciliation of the document register.</li> <li>b. Perform monthly reconciliation of open work orders to ensure parts ordered are still required.</li> <li>c. Identify substitute parts if the specific part is not available in the supply system.</li> </ul>		
5. Reconcile the work order backlog.		

TASK STEPS AND PERFORMANCE MEASURES	GO	NO-GO
<ul><li>a. Perform monthly reconciliation of open work orders to ensure no duplication of the same fault on the same equipment.</li><li>b. Ensure parts requested are still required.</li></ul>		
<ul> <li>* 6. Ensure maintenance operations are performed safely.</li> <li>a. Ensure weekly safety inspections are conducted.</li> <li>b. Spot check maintenance shop personnel for rings, watches, or other dangerous jewelry.</li> <li>c. Conduct or coordinate training sessions to prevent or stop any unsafe acts.</li> <li>d. Complete and forward safety reports to appropriate higher headquarters.</li> </ul>		

TASK PERFORMANCE / EVALUATION SUMMARY BLOCK							
ITERATION 1 2 3 4 5 M TOTAL							TOTAL
TOTAL TASK STEPS EVALUATED							
TOTAL TASK STEPS "GO"							
TRAINING STATUS "GO"/"NO-GO"							

<sup>&</sup>quot;\*" indicates a leader task step.

Task Number	Task Title	References
091-CLT-3009(SL4)	Supervise Maintenance Operations	STP 21-24-SMCT
091-CLT-4029(SL2)	Supervise Preventive Maintenance Checks and Services (PMCS)	STP 21-24-SMCT
101-92Y-0006(SL2)	Inspect equipment for accountability, cleanliness, and serviceability	STP 21-24-SMCT
151-357-0002(SL4)	Coordinate Combat Service Support (CSS) Operations	STP 21-24-SMCT
301-371-1052(SL1)	PROTECT CLASSIFIED INFORMATION AND MATERIAL	STP 21-1-SMCT
301-371-1150(SL3)	IDENTIFY INTELLIGENCE AND ELECTRONIC WARFARE (IEW) ASSETS	STP 21-24-SMCT
850-001-2000(SL2)	Employ Accident Prevention Measures and Risk Mgt Process	STP 21-24-SMCT
850-001-3001(SL3)	Control Mission Safety Hazard	STP 21-24-SMCT
850-001-4001(SL4)	Integrate Risk Mgt Into Platoon	STP 21-24-SMCT

## SUPPORTING COLLECTIVE TASKS: NONE

## **OPFOR TASKS AND STANDARDS**

**TASK:** Disrupt Enemy Movement and Operations Using Tactical Nuclear Weapons (34-OPFOR-1002)

**CONDITION:** Orders have been received to use tactical nuclear weapons in the enemy's rear. Key locations have been identified.

**STANDARD:** Tactical nuclear missiles were delivered on target. Movement of equipment and supplies was disrupted or delayed to forward areas. Enemy equipment and supplies were destroyed. A high rate of nuclear casualties was inflicted among enemy troops.

**TASK:** Conduct Air Attacks (34-OPFOR-1006)

**CONDITION:** OPFOR elements in the rear area have forwarded the coordinates of enemy facilities/elements. OPFOR aircraft have been dispatched to attack enemy installations or convoys.

**STANDARD:** Support sites, command and control facilities, and/or convoys were located. Attack runs on designated targets were conducted. Enemy equipment, supplies, and vehicles were destroyed and enemy personnel were killed.

**TASK:** Disrupt Enemy Movement and Operations Using Persistent and Non-Persistent Chemical Weapons (34-OPFOR-1001)

**CONDITION:** Conventional artillery weapons or aircraft are available to deliver chemical weapons. Routes and key bases in the rear area have been selected.

**STANDARD:** Chemical agents were delivered into targeted areas. The movement of enemy supplies and equipment to forward areas was delayed by disrupting command and control systems. Enemy movement was successfully channeled into predesignated ambush areas. Enemy supplies and equipment were contaminated. A high rate of casualties were inflicted on enemy forces.

**ELEMENT: IEW EQUIP MAINT SEC** 

**TASK:** Perform Material Technical Inspection (TI) and Evacuation Operations of IEW Equipment (34-4-0303)

(<u>AR 725-50</u>) (AR 700-138) (AR 735-5) (AR 750-1)

**ITERATION:** 1 2 3 4 5 (Circle)

COMMANDER/LEADER ASSESSMENT: T P U (Circle)

**CONDITIONS:** Given a maintenance mission in a combat environment; soldiers with MOS 33W; tool kit; test measurement and diagnostic equipment; special test equipment; appropriate publications and forms; packing/crating materials; nuclear, biological, and chemical protected, controlled environment facility; and excess or unserviceable intelligence and electronic warfare systems. This task should not be trained in MOPP4.

**TASK STANDARDS:** A technical inspection was performed by a technically qualified individual in accordance with AR 750-1, section 4-3 prior to repair or evacuation of excess unserviceable end items or components. Evacuation of unserviceable end items or components were conducted in accordance with AR 750-1, sections 3-9, 3-10, and 3-11; the local maintenance standing operating procedures; and the appropriate battle damage assessment and repair manual. This task will be deferred in a nuclear, biological, and chemical contaminated environment.

TASK STEPS AND PERFORMANCE MEASURES	GO	NO-GO
<ol> <li>prepare to conduct the technical inspection and equipment evacuation.         <ul> <li>a. Gather the necessary forms and publications in accordance with the local maintenance standing operating procedures.</li> <li>b. Identify and collect the needed tool kits, common and special test equipment.</li> <li>c. Coordinate for transportation of equipment.</li> <li>d. Coordinate for additional supporting equipment (hoist, lifts, etc.).</li> </ul> </li> </ol>		
2. Conduct a technical inspection.		
<ul> <li>a. Perform a visual inspection of equipment to determine if equipment is complete and was rendered unserviceable due to fair wear and tear.</li> <li>b. Initiate a work order.  (1) Complete and submit a DA Form 2407 to initiate work request.  (2) Attach a shop tag to the equipment in accordance with the local maintenance standing operating procedures.</li> <li>c. Perform an operational function check of the equipment in accordance with the appropriate technical manual.</li> <li>d. Note deficiencies on a DA Form 2404 and/or DA Form 2407.</li> <li>e. Isolate the faulty components to the lowest replaceable unit.</li> <li>f. Determine the authorized level of repair using the maintenance allocation charts in the appropriate technical manuals and the local maintenance standing operating procedures.</li> </ul>		
g. Determine whether higher level repairs can be performed locally in accordance with AR 750-1, section 3-10, paragraph c.		
<ul> <li>h. Evaluate equipment for battle damage assessment and repair candidacy in accordance with local maintenance standing operating procedures and battle damage assessment and repair manuals.</li> <li>i. Estimate the cost of repair parts and materials needed to restore the equipment to serviceable condition and annotate it on DA Form 2407.</li> </ul>		

TASK STEPS AND PERFORMANCE MEASURES	GO	NO-GO
j. Calculate the maintenance expenditure limits to determine economic		
repairability of the item.		
k. Assign a supply condition code to the equipment in accordance with AR		
725-50 table C-38 and annotate it on a DA Form 2407.		
<ol> <li>Complete and attach appropriate condition tag DD Form 1570 series to the equipment in accordance with DA Pam 738-751.</li> </ol>		
m. Update DA Form 2408-13 for equipment removed from aircraft in accordance DA PAM 738-751.		
n. Store equipment in a secure area until receipt of repair parts or evacuation.		
o. Obtain release statement from unit commander if deficiency is other than		
fair ware and tear.		
3. Evacuate equipment.		
a. Report equipment to shop officer.		
b. Prepare documentation on the equipment.		
(1) Complete DA Form 2404.		
(2) Complete DA Form 2407.		
c. Prepare the equipment for transport.		
<ol><li>Packages/crate equipment to reduce further damage.</li></ol>		
(2) Include copies of maintenance forms with the equipment.		
(3) Complete DA Form 3161 or 2765-1 (for supply turn in).		
<ul> <li>d. Deliver the equipment to the support activity or unit supply section.</li> </ul>		
e. File documentation of maintenance and evacuation for equipment		
accountability		

TASK PERFORMANCE / EVALUATION SUMMARY BLOCK							
						TOTAL	
TOTAL TASK STEPS EVALUATED							
TOTAL TASK STEPS "GO"							
TRAINING STATUS "GO"/"NO-GO"							

<sup>&</sup>quot;\*" indicates a leader task step.

Task Number	Task Title	References
091-CLT-3009(SL4)	Supervise Maintenance Operations	STP 21-24-SMCT
091-CLT-4029(SL2)	Supervise Preventive Maintenance Checks and Services (PMCS)	STP 21-24-SMCT
101-92Y-0006(SL2)	Inspect equipment for accountability, cleanliness, and serviceability	STP 21-24-SMCT
151-357-0002(SL4)	Coordinate Combat Service Support (CSS) Operations	STP 21-24-SMCT
301-371-1052(SL1)	PROTECT CLASSIFIED INFORMATION AND MATERIAL	STP 21-1-SMCT
301-371-1150(SL3)	IDENTIFY INTELLIGENCE AND ELECTRONIC WARFARE (IEW) ASSETS	STP 21-24-SMCT
850-001-2000(SL2)	Employ Accident Prevention Measures and Risk Mgt Process	STP 21-24-SMCT
850-001-3001(SL3)	Control Mission Safety Hazard	STP 21-24-SMCT
850-001-4001(SL4)	Integrate Risk Mgt Into Platoon	STP 21-24-SMCT

## SUPPORTING COLLECTIVE TASKS: NONE

#### **OPFOR TASKS AND STANDARDS**

TASK: Disrupt Enemy Movement and Operations Using Tactical Nuclear Weapons (34-OPFOR-1002)

**CONDITION:** Orders have been received to use tactical nuclear weapons in the enemy's rear. Key locations have been identified.

**STANDARD:** Tactical nuclear missiles were delivered on target. Movement of equipment and supplies was disrupted or delayed to forward areas. Enemy equipment and supplies were destroyed. A high rate of nuclear casualties was inflicted among enemy troops.

TASK: Conduct Air Attacks (34-OPFOR-1006)

**CONDITION:** OPFOR elements in the rear area have forwarded the coordinates of enemy facilities/elements. OPFOR aircraft have been dispatched to attack enemy installations or convoys.

**STANDARD:** Support sites, command and control facilities, and/or convoys were located. Attack runs on designated targets were conducted. Enemy equipment, supplies, and vehicles were destroyed and enemy personnel were killed.

TASK: Conduct Raid (34-OPFOR-1009)

**CONDITION:** OPFOR element has occupied an objective rally point and has orders to conduct a raid on a rear area base.

**STANDARD:** Enemy forces were surprised. Assaulted enemy support base and accomplished assigned tasks. Specified equipment and supplies were destroyed. Decisive engagement was avoided. All personnel were withdrawn from the area within the prescribed time. The collected intelligence data satisfied the Priority Intelligence Requirements.

## **ELEMENT: IEW EQUIP MAINT SEC**

**TASK:** Repair Intelligence and Electronic Warfare Systems/Equipment at a Forward-Deployed Location (34-4-0304)

 (FM 43-5)
 (AR 700-138)
 (AR 725-50)

 (AR 750-1)
 (DA PAM 710-2-1)
 (DA PAM 710-2-2)

 (DA PAM 750-1)
 (FM 21-26)
 (FM 24-18)

 (FM 24-35)
 (FM 43-11)
 (STP 21-1-SMCT)

 (STP 21-24-SMCT)
 (STP 34-33W14-SM-STP)

ITERATION: 1 2 3 4 5 M (Circle)

COMMANDER/LEADER ASSESSMENT: T P U (Circle)

**CONDITIONS:** Given an intelligence and electronic warfare system trouble call in a combat environment, land navigation materials/equipment, a tactical vehicle, communication equipment, and all required tools, test measurement and diagnostic equipment, publications and repair parts; during day, night, or nuclear, biological, and chemical environment; and the intelligence and electronic warfare system is required to support battlefield commanders. Some iterations of this task should be performed in MOPP4.

**TASK STANDARDS:** The intelligence and electronic warfare maintenance section repaired intelligence and electronic warfare systems/equipment in accordance with AR 750-1, equipment technical manuals, unit standing operating procedures, and higher command policies.

TASK STEPS AND PERFORMANCE MEASURES	GO	NO-GO
* 1. Review the maintenance requests.		
<ul> <li>* 2. Conduct risk assessment and management.</li> <li>a. Identify risks and safety hazards.</li> <li>b. Evaluate the risk and safety hazards.</li> <li>c. Identify risk reduction measures.</li> <li>d. Implement the risk reduction measures.</li> <li>e. Make on-the-spot safety corrections.</li> </ul>		
* 3. Determine personnel, equipment, and material requirements.		
* 4. Brief the maintenance support team on mission.		
<ul> <li>5. Deploy/redeploy the maintenance support team.</li> <li>a. Plan the movement route.</li> <li>b. Perform preventive maintenance checks and services on vehicles and equipment.</li> <li>c. Navigate to the remote site.</li> <li>d. Maintain communications with the tactical maintenance facility.</li> </ul>		
<ul> <li>6. Perform an initial inspection of the intelligence and electronic warfare equipment.</li> <li>a. Inspect the equipment for physical damage and determine if it is feasible to repair the equipment.</li> <li>b. Ensures operator maintenance was performed, the equipment is complete, and all modification work orders have been completed.</li> <li>c. Perform self-tests or checks on the equipment if necessary.</li> <li>d. Record all defects on the maintenance forms.</li> </ul>		
<ol> <li>Troubleshoot and repair the system/equipment (if found defective and repairable).</li> <li>Test the system/equipment.</li> </ol>		

т	ASK STEPS AND PERFORMANCE MEASURES	GO	NO-GO
<ul><li>c. Service, applicable)</li><li>d. Code the e</li></ul>	equipment if NRTS, not economically repairable, or condemned. system/equipment (if the adjusted or defective component was		
equipment.  a. Assess the b. Identify the c. Identify a d d. Ensure the e. Obtain autl f. Ensure app g. Remove re	e need to perform a controlled exchange. e required repair parts. donor system. e task is within the team's ability. horization for a controlled exchange. colicable tools and publications are available. epair parts from the donor system. eair parts on the like system.		
equipment, or e. a. Assess the b. Identify the c. Check the d. Ensure the e. Remove as economica f. Immediate	alization of unserviceable, not economically repairable xcess end-items authorized for local disposal. e need to cannibalize equipment. e required parts. supply status of the repair parts. e task is within team's authorization/ability. essemblies and repair parts from the unserviceable/not ally repairable or excess end-item. It is assemblies/repair parts on the intelligence and electronic estem or to supplement supply.		
<ul><li>a. Assess the systems/ed</li><li>b. Request ap system/equ</li></ul>	oproval for BDAR on an intelligence and electronic warfare		
. Follow all safety	precautions during maintenance operations.		
a. ensure the b. ensure the technical m c. ensure onl d. ensure all i e. ensure onl	ess inspection of repair activities. proper tools and equipment are being used. proper repair procedures are followed in accordance with nanuals. y authorized repair parts and supplies are being used. required repairs are performed. y authorized personnel make the repairs on intelligence and warfare systems/equipment.		
<ul><li>a. Check the the initial ir</li><li>b. Ensure all</li><li>c. Record and</li><li>d. Sign and dothe inspect</li></ul>			
<ul><li>a. Check the the initial ir</li><li>b. Ensure all</li><li>c. Record and</li><li>d. Sign and dothe inspect</li></ul>	equipment to determine if it is complete and all defects found on aspection and in-process inspections have been corrected. forms and records are complete and accurate. y additional defects on the applicable maintenance forms. ate the applicable maintenance forms if the equipment passes		

TASK STEPS AND PERFORMANCE MEASURES	GO	NO-GO
15. Complete maintenance forms and records.		
16. Turn in all maintenance forms and records to the production control section upon return to the intelligence and electronic warfare maintenance facility.		

TASK PERFORMANCE / EVALUATION SUMMARY BLOCK							
ITERATION	1	2	3	4	5	M	TOTAL
TOTAL TASK STEPS EVALUATED							
TOTAL TASK STEPS "GO"							
TRAINING STATUS "GO"/"NO-GO"							

<sup>&</sup>quot;\*" indicates a leader task step.

Task Number	Task Title	References
031-503-3004	SUPERVISE THE CROSSING OF A CONTAMINATED AREA	STP 21-24-SMCT
091-CLT-3009(SL4)	Supervise Maintenance Operations	STP 21-24-SMCT
091-CLT-4029(SL2)	Supervise Preventive Maintenance Checks and Services (PMCS)	STP 21-24-SMCT
101-92Y-0006(SL2)	Inspect equipment for accountability, cleanliness, and serviceability	STP 21-24-SMCT
151-357-0002(SL4)	Coordinate Combat Service Support (CSS) Operations	STP 21-24-SMCT
301-371-1052(SL1)	PROTECT CLASSIFIED INFORMATION AND MATERIAL	STP 21-1-SMCT
301-371-1150(SL3)	IDENTIFY INTELLIGENCE AND ELECTRONIC WARFARE (IEW) ASSETS	STP 21-24-SMCT
850-001-2000(SL2)	Employ Accident Prevention Measures and Risk Mgt Process	STP 21-24-SMCT
850-001-3001(SL3)	Control Mission Safety Hazard	STP 21-24-SMCT
850-001-4001(SL4)	Integrate Risk Mgt Into Platoon	STP 21-24-SMCT

## SUPPORTING COLLECTIVE TASKS: NONE

# **OPFOR TASKS AND STANDARDS**

TASK: Disrupt Enemy Movement and Operations Using Tactical Nuclear Weapons (34-OPFOR-1002)

**CONDITION:** Orders have been received to use tactical nuclear weapons in the enemy's rear. Key locations have been identified.

**STANDARD:** Tactical nuclear missiles were delivered on target. Movement of equipment and supplies was disrupted or delayed to forward areas. Enemy equipment and supplies were destroyed. A high rate of nuclear casualties was inflicted among enemy troops.

TASK: Conduct Air Attacks (34-OPFOR-1006)

**CONDITION:** OPFOR elements in the rear area have forwarded the coordinates of enemy facilities/elements. OPFOR aircraft have been dispatched to attack enemy installations or convoys.

**STANDARD:** Support sites, command and control facilities, and/or convoys were located. Attack runs on designated targets were conducted. Enemy equipment, supplies, and vehicles were destroyed and enemy personnel were killed.

**TASK:** Disrupt Enemy Movement and Operations Using Persistent and Non-Persistent Chemical Weapons (34-OPFOR-1001)

**CONDITION:** Conventional artillery weapons or aircraft are available to deliver chemical weapons. Routes and key bases in the rear area have been selected.

**STANDARD:** Chemical agents were delivered into targeted areas. The movement of enemy supplies and equipment to forward areas was delayed by disrupting command and control systems. Enemy movement was successfully channeled into predesignated ambush areas. Enemy supplies and equipment were contaminated. A high rate of casualties were inflicted on enemy forces.

TASK: Conduct Raid (34-OPFOR-1009)

**CONDITION:** OPFOR element has occupied an objective rally point and has orders to conduct a raid on a rear area base.

**STANDARD:** Enemy forces were surprised. Assaulted enemy support base and accomplished assigned tasks. Specified equipment and supplies were destroyed. Decisive engagement was avoided. All personnel were withdrawn from the area within the prescribed time. The collected intelligence data satisfied the Priority Intelligence Requirements.

**ELEMENT: IEW EQUIP MAINT SEC** 

**TASK:** Conduct Intelligence and Electronic Warfare (IEW) Systems Integration Operations (34-4-0305) (AR 750-1)

ITERATION:12345M(Circle)COMMANDER/LEADER ASSESSMENT:TPU(Circle)

**CONDITIONS:** Given a maintenance mission in a combat environment, soldiers with the 33W MOS, intelligence and electronic warfare systems and equipment, a new intelligence and electronic warfare system required to be integrated into the mission, a prescribed parts list, calibration and supply support activities, appropriate publications, and a standing operating procedures. Some iterations of this task should be performed in MOPP4.

**TASK STANDARDS:** The new intelligence and electronic warfare system was integrated into the unit and met the operational requirements of tactical, operational, and combat support commanders.

TASK STEPS AND PERFORMANCE MEASURES	GO	NO-GO
<ul> <li>* 1. Review logistical support.</li> <li>a. Analyze the integrated logistics support plan or material fielding plan.</li> <li>b. Integrate prescribed parts list and support packages provided with the system.</li> <li>c. Establish prescribed parts list requirements for all repair parts.</li> </ul>		
<ul> <li>* 2. Establish test measurement diagnostic equipment procedures.</li> <li>a. Analyze test measurement diagnostic equipment provided with the system to determine support requirements.</li> <li>b. Establish test measurement diagnostic equipment calibration support.</li> </ul>		
<ol> <li>Personnel install the intelligence and electronic warfare system.         <ul> <li>a. Analyze the installation plan.</li> <li>b. Inventory tools, parts, and material supplied for the installation.</li> <li>c. Order tools, parts, and material necessary for installation, but not supplied.</li> <li>d. Install the intelligence and electronic warfare system.</li> <li>e. Adjust and properly calibrate the new system.</li> <li>f. Support the acceptance testing.</li> </ul> </li> </ol>		
4. Remove the system being replaced.  a. Determine the disposition of the replaced system.  b. Remove the system being replaced.  c. Perform a technical inspection of the replace system.  d. Turn in the replaced equipment to the designated supply or maintenance activity.		
<ul> <li>* 5. Train the maintainers of the new system.</li> <li>a. Analyzes the training plan.</li> <li>b. Plan and conduct the training.</li> </ul>		
<ul> <li>* 6. Establish a preventative maintenance checks and services schedule for the new system.</li> <li>a. Analyzes the integrated logistics support plan or technical manual for preventative maintenance checks and services requirements.</li> <li>b. Create a preventative maintenance checks and services schedule for the new system.</li> </ul>		

TASK STEPS AND PERFORMANCE MEASURES	GO	NO-GO
<ul> <li>7. Update the unit's publications.</li> <li>a. Determine standardized maintenance requirements.</li> <li>b. Write or edit appropriate annexes to the unit's standing operating procedures.</li> <li>c. Add technical manuals or other publications to the unit's library.</li> </ul>		

TASK PERFORMANCE / EVALUATION SUMMARY BLOCK							
ITERATION	1	2	3	4	5	M	TOTAL
TOTAL TASK STEPS EVALUATED							
TOTAL TASK STEPS "GO"							
TRAINING STATUS "GO"/"NO-GO"							

<sup>&</sup>quot;\*" indicates a leader task step.

Task Number	Task Title	References
091-CLT-3009(SL4)	Supervise Maintenance Operations	STP 21-24-SMCT
091-CLT-4029(SL2)	Supervise Preventive Maintenance Checks and Services (PMCS)	STP 21-24-SMCT
101-92Y-0006(SL2)	Inspect equipment for accountability, cleanliness, and serviceability	STP 21-24-SMCT
151-357-0002(SL4)	Coordinate Combat Service Support (CSS) Operations	STP 21-24-SMCT
301-371-1052(SL1)	PROTECT CLASSIFIED INFORMATION AND MATERIAL	STP 21-1-SMCT
301-371-1150(SL3)	IDENTIFY INTELLIGENCE AND ELECTRONIC WARFARE (IEW) ASSETS	STP 21-24-SMCT
850-001-2000(SL2)	Employ Accident Prevention Measures and Risk Mgt Process	STP 21-24-SMCT
850-001-3001(SL3)	Control Mission Safety Hazard	STP 21-24-SMCT
850-001-4001(SL4)	Integrate Risk Mgt Into Platoon	STP 21-24-SMCT

#### SUPPORTING COLLECTIVE TASKS: NONE

## **OPFOR TASKS AND STANDARDS**

TASK: Disrupt Enemy Movement and Operations Using Tactical Nuclear Weapons (34-OPFOR-1002)

**CONDITION:** Orders have been received to use tactical nuclear weapons in the enemy's rear. Key locations have been identified.

**STANDARD:** Tactical nuclear missiles were delivered on target. Movement of equipment and supplies was disrupted or delayed to forward areas. Enemy equipment and supplies were destroyed. A high rate of nuclear casualties was inflicted among enemy troops.

TASK: Conduct Air Attacks (34-OPFOR-1006)

**CONDITION:** OPFOR elements in the rear area have forwarded the coordinates of enemy facilities/elements. OPFOR aircraft have been dispatched to attack enemy installations or convoys.

**STANDARD:** Support sites, command and control facilities, and/or convoys were located. Attack runs on designated targets were conducted. Enemy equipment, supplies, and vehicles were destroyed and enemy personnel were killed.

**TASK:** Disrupt Enemy Movement and Operations Using Persistent and Non-Persistent Chemical Weapons (34-OPFOR-1001)

**CONDITION:** Conventional artillery weapons or aircraft are available to deliver chemical weapons. Routes and key bases in the rear area have been selected.

**STANDARD:** Chemical agents were delivered into targeted areas. The movement of enemy supplies and equipment to forward areas was delayed by disrupting command and control systems. Enemy movement was successfully channeled into predesignated ambush areas. Enemy supplies and equipment were contaminated. A high rate of casualties were inflicted on enemy forces.

**ELEMENT: IEW EQUIP MAINT SEC** 

TASK: Perform Quality Assurance on IEW Systems Maintenance Operations (34-4-0306)

(<u>FM 43-5</u>) (AR 385-10) (AR 750-1) (FM 24-18) (FM 24-35) (FM 3-100)

(FM 3-4) (FM 3-5) (STP 21-24-SMCT)

**ITERATION:** 1 2 3 4 5 (Circle)

COMMANDER/LEADER ASSESSMENT: T P U (Circle)

**CONDITIONS:** Given an intelligence and electronic warfare maintenance mission in a combat environment, soldiers with MOS 33W, intelligence and electronic warfare systems and Equipment, components or assemblies, test measurement and diagnostic equipment, primary load list, an organic supply section, appropriate publications and forms, an nuclear, biological, and chemical protected environment, a 24-hour operationally capable facility, and standing operating procedures. Hazardous conditions may include, but are not limited to: high voltages, electromagnetic discharge, radiation, movement in and around aircraft, and outside weather conditions. Safety will be a daily concern. This task should not be trained in MOPP4.

**TASK STANDARDS:** The intelligence and electronic warfare maintenance section ensured quality assurance operations complied with all supporting regulations and supported the unit's operational maintenance requirements.

TASK STEPS AND PERFORMANCE MEASURES	GO	NO-GO
<ul> <li>* 1. Perform quality evaluations of the repair processes.</li> <li>a. Inspect the work for cleanliness and completeness.</li> <li>b. Inspect paperwork for accuracy and completeness.</li> <li>c. Ensure equipment has no other deficiencies.</li> </ul>		
<ul> <li>* 2. Perform equipment verification checks.</li> <li>a. Verify deadline or UFR equipment symptoms.</li> <li>b. Verify work order comments to ensure accuracy.</li> <li>c. Verify equipment UFR/DL tags for accuracy.</li> <li>d. Perform Quality Control (QC) on work order related paperwork for completeness and accuracy.</li> <li>e. Perform QC on supply actions for work order paperwork for accuracy.</li> <li>f. Perform QC on parts request ordering procedures.</li> <li>g. Verify the repairability and classification of turn-in items.</li> <li>h. Perform QC on turn-in paperwork for completeness and accuracy.</li> <li>i. Verify the serviceability of equipment returned to service.</li> <li>j. Verify the operational condition of float/spare equipment.</li> </ul>		
<ul> <li>* 3. Inspect tool kit control:</li> <li>a. Ensure accountability of assigned tools.</li> <li>b. Check serviceability of tools.</li> <li>c. Verify that damaged or broken tools are turned in for replacement.</li> <li>d. Inspect the general cleanliness/condition of tools.</li> <li>e. Inspect each soldier's hand receipt for completeness and accuracy.</li> </ul>		
<ul> <li>* 4. Conduct work area safety inspections.</li> <li>a. Inspect the general cleanliness of work area.</li> <li>b. Ensure the Test Measurement and Diagnostic Equipment (TMDE) and work area is properly grounded.</li> </ul>		

TASK STEPS AND PERFORMANCE MEASURES	GO	NO-GO
<ul> <li>5. Perform operational inspections on spare equipment.</li> <li>a. Ensure the end-item being inspected is complete with all required components/assemblies.</li> <li>b. Verify that the equipment is fully operational.</li> </ul>		
<ul> <li>* 6. Inspect TMDE control.</li> <li>a. Ensure TMDE items are complete.</li> <li>b. Inspect the item for cleanliness.</li> <li>c. Verify that the item is within calibration standards.</li> <li>d. Review the delinquency rate for TMDE.</li> <li>e. Inspect the TMDE repair program.</li> <li>f. Ensure all TMDE procedures are in accordance with AR 750-43, TB 43-180, and DA Pam 750-43.</li> </ul>		
<ul> <li>* 7. Conduct class IX support operations quality assurance evaluations.</li> <li>a. Perform supply/primary load list evaluations.</li> <li>b. Review the automated DA Form 3318 (Record of Demand).</li> <li>c. Review the DA Form 2064 (Document Register).</li> <li>d. Conduct random physical inventories of primary load list.</li> <li>e. Verify that inventory is stored neatly to avoid damage.</li> <li>f. Inspect the packaging of turn-in equipment.</li> <li>g. Inspect supply procedures and correct/point out potential problem areas.</li> </ul>		
<ul> <li>* 8. Conduct production control inspections.</li> <li>a. Conduct a QC on the army maintenance management system Procedures.</li> <li>b. Review paper work for accuracy, neatness, and accountability.</li> <li>c. Inventory dead lined equipment.</li> <li>d. Verify that all items have been properly tagged.</li> <li>e. Check for general cleanliness and neatness.</li> <li>f. Ensure equipment is stored in a safe, stable, and secure area.</li> </ul>		
* 9. Inspect the publications library.		
*10. Conduct follow-up inspections of deficient areas.		
<ol> <li>Use standing operating procedures in performing maintenance processing actions.</li> </ol>		

TASK PERFORMANCE / EVALUATION SUMMARY BLOCK							
ITERATION	1	2	3	4	5		TOTAL
TOTAL TASK STEPS EVALUATED							
TOTAL TASK STEPS "GO"							
TRAINING STATUS "GO"/"NO-GO"							

<sup>&</sup>quot;\*" indicates a leader task step.

Task Number	Task Title	References
031-503-3004	SUPERVISE THE CROSSING OF A	STP 21-24-SMCT
	CONTAMINATED AREA	
071-326-0515	SELECT A MOVEMENT ROUTE USING A	STP 21-24-SMCT
	MAP	

Task Number	Task Title	References
071-326-5626	PREPARE AN ORAL OPERATION ORDER	STP 21-24-SMCT
071-328-5301	INSPECT PERSONNEL/EQUIPMENT	STP 21-24-SMCT
071-329-1006	NAVIGATE FROM ONE POINT ON THE GROUND TO ANOTHER POINT WHILE DISMOUNTED	STP 21-24-SMCT
091-CLT-3009(SL4)	Supervise Maintenance Operations	STP 21-24-SMCT
091-CLT-4029(SL2)	Supervise Preventive Maintenance Checks and Services (PMCS)	STP 21-24-SMCT
101-92Y-0006(SL2)	Inspect equipment for accountability, cleanliness, and serviceability	STP 21-24-SMCT
113-573-8006	USE AN AUTOMATED SIGNAL OPERATION INSTRUCTION (SOI)	STP 21-24-SMCT
151-357-0002(SL4)	Coordinate Combat Service Support (CSS) Operations	STP 21-24-SMCT
301-371-1052(SL1)	PROTECT CLASSIFIED INFORMATION AND MATERIAL	STP 21-1-SMCT
301-371-1150(SL3)	IDENTIFY INTELLIGENCE AND ELECTRONIC WARFARE (IEW) ASSETS	STP 21-24-SMCT
551-721-3359	PREPARE A STRIP MAP	STP 21-24-SMCT
850-001-2000(SL2)	Employ Accident Prevention Measures and Risk Mgt Process	STP 21-24-SMCT
850-001-3001(SL3)	Control Mission Safety Hazard	STP 21-24-SMCT
850-001-4001(SL4)	Integrate Risk Mgt Into Platoon	STP 21-24-SMCT

## SUPPORTING COLLECTIVE TASKS: NONE

#### **OPFOR TASKS AND STANDARDS**

TASK: Disrupt Enemy Movement and Operations Using Tactical Nuclear Weapons (34-OPFOR-1002)

**CONDITION:** Orders have been received to use tactical nuclear weapons in the enemy's rear. Key locations have been identified.

**STANDARD:** Tactical nuclear missiles were delivered on target. Movement of equipment and supplies was disrupted or delayed to forward areas. Enemy equipment and supplies were destroyed. A high rate of nuclear casualties was inflicted among enemy troops.

TASK: Conduct Air Attacks (34-OPFOR-1006)

**CONDITION:** OPFOR elements in the rear area have forwarded the coordinates of enemy facilities/elements. OPFOR aircraft have been dispatched to attack enemy installations or convoys.

**STANDARD:** Support sites, command and control facilities, and/or convoys were located. Attack runs on designated targets were conducted. Enemy equipment, supplies, and vehicles were destroyed and enemy personnel were killed.

**ELEMENTS: MECH MAINT SECTION** 

CE EQUIP MAINT SEC IEW EQUIP MAINT SEC

COMPANY

SVC SPT PLT HQ

CE/IEW MAINT PLT HQ

**COMPANY HEADQUARTERS** 

TASK: Perform Unit Level Maintenance (43-2-C322.34-0001)

 (FM 43-5)
 (AR 220-1)
 (AR 385-10)

 (AR 385-30)
 (AR 385-40)
 (AR 700-138)

 (AR 750-1)
 (DA PAM 738-750)
 (DA PAM 750-35)

(FM 20-22)

ITERATION: 1 2 3 4 5 M (Circle)

COMMANDER/LEADER ASSESSMENT: T P U (Circle)

**CONDITIONS:** The company is tactically deployed and is currently engaged in combat. Unit maintenance personnel receive requests to repair inoperative equipment. The unit maintenance area is established. Required tools, repair parts, equipment, and personnel are available. Operators are performing preventive maintenance checks and services on the equipment. Recovery operations with injured operators on board may be required. The company tactical standing operating procedures is available. Some iterations of this task should be performed in MOPP4.

**TASK STANDARDS:** Unit vehicles and equipment were maintained in an operational ready status in accordance with Department of the Army standards. Time required to prepare is increased when conducting this task in MOPP 4.

TASK STEPS AND PERFORMANCE MEASURES	GO	NO-GO
<ul> <li>* 1. Company commander/motor officer directs unit maintenance program. (01-4965.90-0001) <ul> <li>a. Monitors implementation of unit maintenance program.</li> <li>b. Monitors unit operational levels by reviewing vehicle and equipment status reports.</li> <li>c. Identifies current or anticipated maintenance problems.</li> <li>d. Coordinates resolution of maintenance problems with higher headquarters.</li> <li>e. Requests control substitution approval from higher headquarters.</li> <li>f. Approves emergency field repairs.</li> <li>g. Prepares materiel condition status reports.</li> <li>h. Conducts periodic inspections of personnel and equipment to ensure safety program is enforced.</li> </ul> </li> </ul>		
<ul> <li>* 2. Platoon/section leaders supervise operator maintenance. (04-4966.90-0010, 01-4965.90-0001, 03-5101.00-0283)</li> <li>a. Monitor performance of preventive maintenance checks and services.</li> <li>b. Inspect vehicle, weapons, and equipment.</li> <li>c. Coordinate maintenance assistance with the unit maintenance section.</li> <li>d. Monitor equipment repair parts status.</li> <li>e. Request approval for emergency field repairs.</li> <li>f. Maintain maintenance status of vehicle, weapons, and equipment.</li> <li>g. Provide input for materiel condition status report.</li> </ul>		
Perform operator maintenance.     a. Perform preventive maintenance checks and services.		

TASK STEPS AND PERFORMANCE MEASURES	GO	NO-GO
b. Notify supervisor of maintenance problems beyond operator's capability.		
c. Perform emergency field repairs.		
d. Assist unit maintenance personnel with repairs and services.		
* 4. Motor sergeant supervises unit maintenance personnel.		
Organizes unit maintenance personnel to perform unit maintenance		
activities.		
b. Supervises the army maintenance management system and prescribed		
load list procedures for completeness and accuracy.		
c. Supervises repair and inspection procedures to ensure they are done safely		
and in accordance with appropriate references.		
d. Requests approval for Battle Damage Assessment and Repair (BDAR) from		
company commander when established repair procedures can not be used.		
e. Supervises BDAR procedures to ensure procedures are accomplished in		
accordance with appropriate BDAR manuals.		
<ol> <li>Requests approval to use controlled exchange from company commander when required repair parts are not available.</li> </ol>		
g. Supervises use of controlled exchange for compliance with commander's		
guidance.		
h. Supervises recovery operations to ensure correct recovery and safety		
procedures are used.		
Supervises army oil analysis program procedures to ensure testing of oil		
samples is completed at required intervals.		
j. Coordinates maintenance status with platoon/section leaders.		
k. Provides unit maintenance status to company commander.		
5. Danais agrania agranant		
5. Repair organic equipment.		
a. Diagnose faults on inoperative equipment.		
<ul> <li>Request required repair parts to complete the repair from prescribed load list clerk.</li> </ul>		
c. Repair equipment in accordance with applicable technical manuals.		
d. Request approval for BDAR through the motor sergeant when established		
repair procedures can not be used.		
e. Perform BDAR in accordance with appropriate BDAR manual.		
f. Request approval for controlled exchange through motor sergeant when		
required repair parts are not available.		
g. Perform controlled exchange.		
h. Perform final inspection to ensure quality control of repairs.		
i. Record completed work on appropriate document(s).		
j. Employ safety procedures to minimize accidents.		
6. Conduct transactions with support maintenance.		
a. Identify category of repair.		
b. Correct unit level deficiencies.		
c. Prepare required documentation for submission to support maintenance.		
<ul><li>d. Evacuate equipment to support maintenance.</li><li>e. Verify completion of repairs.</li></ul>		
f. Pick up equipment upon completion of repairs.		
1. I lok up equipment upon completion of repairs.		
7. Perform administrative support functions.		
a. Maintain prescribed load list.		
b. Request repair parts for unit equipment.		
c. Perform required army oil analysis program tasks.		
d. Turn in unserviceable repairable items.		
e. Maintain document registers.		
f. Maintain maintenance control records.		

TASK STEPS AND PERFORMANCE MEASURES	GO	NO-GO
g. Maintain technical publications on all organic equipment.		
h. Maintain tools and test equipment.		
i. Maintain power generation equipment.		
8. Recover disabled vehicles.		
<ul> <li>a. Verify location of disabled vehicles.</li> </ul>		
<ul> <li>b. Move on a concealed route to disabled vehicles.</li> </ul>		
<ul> <li>c. Inspect vehicles to determine required parts.</li> </ul>		
d. Repair vehicles on site.		
e. Evacuate nonrepairable vehicles to unit maintenance area.		
9. React to battle damaged vehicle (recoverable) within a hostile area.		
Request covering fire.		
b. Move on a concealed route to disabled vehicle.		
c. Tow vehicle to a concealed location.		
d. Remove casualties from vehicle.		
e. Perform self aid/buddy aid.		
f. Request medical assistance if required.		
g. Evacuate casualties.		
<ul><li>h. Perform battle damage assessment.</li><li>i. Repair vehicle if possible.</li></ul>		
j. Recover nonrepairable vehicle.		
j. Necover nomepanable venicle.		
10. React to battle damaged vehicle (unrecoverable) within a hostile area.		
<ul> <li>Request direct and supporting fire.</li> </ul>		
<ul> <li>b. Move on a concealed route to disabled vehicle.</li> </ul>		
c. Remove casualties from vehicle.		
d. Treat casualties.		
e. Request medical assistance if required.		
f. Evacuate casualties.		
g. Request disposition of unrecoverable vehicle from company commander.		
h. Conduct salvage operations.		
i. Prepare vehicle for destruction.		
<ul> <li>j. Destroy vehicle on order of commander or designated representative.</li> </ul>		

TASK PERFORMANCE / EVALUATION SUMMARY BLOCK							
ITERATION	1	2	3	4	5	M	TOTAL
TOTAL TASK STEPS EVALUATED							
TOTAL TASK STEPS "GO"							
TRAINING STATUS "GO"/"NO-GO"							

<sup>&</sup>quot;\*" indicates a leader task step.

Task Number	Task Title	References
01-4965.90-0001	Supervise Unit Maintenance Operations	STP 21-II-MQS
		STP 21-I-MQS
03-4651.90-0001	Supervise Training and Licensing of Unit Equipment Operators	STP 21-II-MQS
		STP 21-I-MQS
03-4966.90-0010	Supervise Preventive Maintenance Checks and Services	STP 21-II-MQS

Task Number	Task Title	References
03-4976.90-0501	Prepare a Materiel Condition Status Report	STP 21-I-MQS STP 21-II-MQS STP 21-I-MQS
03-4995.90-0010	Direct Vehicle and Equipment Recovery Operations	STP 21-II-MQS
03-5101.00-0283	Supervise the Maintenance of Unit Prescribed	STP 21-I-MQS STP 21-II-MQS
03-3101.00-0263	Load List	
03-9003.02-0001	Manage Accident Risk in Unit Operations	STP 21-I-MQS STP 21-II-MQS
03-9003.03-0001	Supervise the Management of Accident Risk	STP 21-I-MQS STP 21-II-MQS
00 3000.00 0001	in Unit Operations	
091-CLT-3009(SL4)	Supervise Maintenance Operations	STP 21-I-MQS STP 21-24-SMCT
091-CLT-4029(SL2)	Supervise Preventive Maintenance Checks and Services (PMCS)	STP 21-24-SMCT
850-001-2000(SL2)	Employ Accident Prevention Measures and Risk Mgt Process	STP 21-24-SMCT
850-001-3001(SL3)	Control Mission Safety Hazard	STP 21-24-SMCT
850-001-4001(SL4)	Integrate Risk Mgt Into Platoon	STP 21-24-SMCT

#### SUPPORTING COLLECTIVE TASKS: NONE

#### **OPFOR TASKS AND STANDARDS**

**TASK:** Disrupt Enemy Movement and Operations Using Persistent and Non-Persistent Chemical Weapons (34-OPFOR-1001)

**CONDITION:** Conventional artillery weapons or aircraft are available to deliver chemical weapons. Routes and key bases in the rear area have been selected.

**STANDARD:** Chemical agents were delivered into targeted areas. The movement of enemy supplies and equipment to forward areas was delayed by disrupting command and control systems. Enemy movement was successfully channeled into predesignated ambush areas. Enemy supplies and equipment were contaminated. A high rate of casualties were inflicted on enemy forces.

TASK: Conduct Air Attacks (34-OPFOR-1006)

**CONDITION:** OPFOR elements in the rear area have forwarded the coordinates of enemy facilities/elements. OPFOR aircraft have been dispatched to attack enemy installations or convoys.

**STANDARD:** Support sites, command and control facilities, and/or convoys were located. Attack runs on designated targets were conducted. Enemy equipment, supplies, and vehicles were destroyed and enemy personnel were killed.

TASK: Conduct Aerial Reconnaissance (34-OPFOR-1007)

**CONDITION:** OPFOR HQ requires intelligence on the location and identification of enemy elements. Aircraft is dispatched to take photographs and conduct a visual inspection of enemy area.

**STANDARD:** Located and photographed enemy positions in assigned sectors, to include: support and storage bases and command and control facilities. Visual checks were conducted when possible. The enemy was not engaged. Priority Intelligence Requests and other Information Requirements were reported to OPFOR HQ.

TASK: Disrupt Enemy Movement and Operations Using Tactical Nuclear Weapons (34-OPFOR-1002)

**CONDITION:** Orders have been received to use tactical nuclear weapons in the enemy's rear. Key locations have been identified.

**STANDARD:** Tactical nuclear missiles were delivered on target. Movement of equipment and supplies was disrupted or delayed to forward areas. Enemy equipment and supplies were destroyed. A high rate of nuclear casualties was inflicted among enemy troops.

**TASK:** Conduct Hasty Ambush (34-OPFOR-1003)

**CONDITION:** OPFOR element is moving in a concealed area when an enemy element is reported moving along an adjacent route.

**STANDARD:** The ambush site was prepared before the arrival of enemy element. The enemy force was surprised and casualties were inflicted within the designated kill zone. Delayed enemy march element from reaching its specified destination. Withdrew, on order, within two minutes of ambush initiation. Reported results of mission to headquarters.

TASK: Conduct Raid (34-OPFOR-1009)

**CONDITION:** OPFOR element has occupied an objective rally point and has orders to conduct a raid on a rear area base.

**STANDARD:** Enemy forces were surprised. Assaulted enemy support base and accomplished assigned tasks. Specified equipment and supplies were destroyed. Decisive engagement was avoided. All personnel were withdrawn from the area within the prescribed time. The collected intelligence data satisfied the Priority Intelligence Requirements.

**ELEMENTS: COMPANY HEADQUARTERS** 

SVC SPT PLT HQ CE/IEW MAINT PLT HQ

**TASK:** Manage Unit Maintenance Operations (43-2-C323.34-0001)

(FM 43-5)

**ITERATION:** 1 2 3 4 5 M (Circle)

COMMANDER/LEADER ASSESSMENT: T P U (Circle)

**CONDITIONS:** Unit is deployed with organic equipment on a tactical mission. Some iterations of this task should be performed in MOPP4.

**TASK STANDARDS:** Maintained an operational readiness rate consistent with the tactical mission requirements and established Department of the Army standards.

TASK STEPS AND PERFORMANCE MEASURES	GO	NO-GO
<ul> <li>* 1. Unit commander supervises maintenance activities.</li> <li>a. Establishes maintenance priorities.</li> <li>b. Monitors maintenance activities for individual and table of organization and equipment.</li> <li>c. Monitors equipment status.</li> <li>d. Monitors maintenance personnel strength shortages.</li> <li>e. Conducts periodic inspections of personnel and equipment to check enforcement of safety measures and safe usage of equipment.</li> </ul>		
<ol> <li>Conduct a quality control program.         <ul> <li>a. Perform initial inspections during turn-in operations.</li> <li>b. Record results of inspections on DA Form 2404.</li> <li>c. Perform in-process inspections of new equipment.</li> <li>d. Perform final inspections prior to turn in to supply channels after operator preparation procedures are complete.</li> <li>e. Review maintenance records.</li> <li>f. Monitor preventive maintenance checks and services conducted by operators.</li> <li>g. Monitor equipment status.</li> <li>h. Verify inspection procedures.</li> <li>i. Inspect calibration equipment records.</li> </ul> </li> </ol>		
* 3. Maintain the unit equipment safety program.  a. Brief personnel on specifics of the safety program. b. Conduct safety inspections. c. Inspect disabled equipment for safety hazards. d. Enforce safety procedures. e. Report accidents and mishaps. f. Investigate accidents and mishaps. g. Monitor equipment status. h. Verify inspection procedures. i. Inspect calibration equipment records.		
<ul> <li>* 4. Supervise prescribed load list operations.</li> <li>a. Verify prescribed load list accuracy at prescribed intervals.</li> <li>b. Inspect document registers to verify replenishment of repair parts.</li> <li>c. Inspect prescribed load list for approving authority signature.</li> </ul>		

TASK STEPS AND PERFORMANCE MEASURES	GO	NO-GO
5. Calibration NCO monitors (element) calibration program.  a. Maintains calibration schedule.  b. Monitors calibration schedule.  c. Advises supporting calibration facility of new or additional equipment.  d. Prepares calibration data cards.		
e. Verifies maintenance of equipment.  * 6. Commander enforces unit safety program.  a. Conducts risk assessment of working environment.  b. Ensures soldiers are aware of inherent dangers of their equipment.  c. Ensures soldiers are aware of the hazards their equipment poses to others.  d. Ensures chain of command enforces safety.		

TASK PERFORMANCE / EVALUATION SUMMARY BLOCK							
ITERATION	1	2	3	4	5	М	TOTAL
TOTAL TASK STEPS EVALUATED							
TOTAL TASK STEPS "GO"							
TRAINING STATUS "GO"/"NO-GO"							

<sup>&</sup>quot;\*" indicates a leader task step.

Task Number	Task Title	References
01-4965.90-0001	Supervise Unit Maintenance Operations	STP 21-II-MQS
		STP 21-I-MQS
03-4651.90-0001	Supervise Training and Licensing of Unit Equipment Operators	STP 21-II-MQS
		STP 21-I-MQS
03-4966.90-0010	Supervise Preventive Maintenance Checks and Services	STP 21-II-MQS
		STP 21-I-MQS
03-4976.90-0501	Prepare a Materiel Condition Status Report	STP 21-II-MQS
		STP 21-I-MQS
03-4995.90-0010	Direct Vehicle and Equipment Recovery Operations	STP 21-II-MQS
		STP 21-I-MQS
03-5101.00-0283	Supervise the Maintenance of Unit Prescribed Load List	STP 21-II-MQS
		STP 21-I-MQS
03-9003.02-0001	Manage Accident Risk in Unit Operations	STP 21-II-MQS
		STP 21-I-MQS
03-9003.03-0001	Supervise the Management of Accident Risk in Unit Operations	STP 21-II-MQS
	·	STP 21-I-MQS
091-CLT-3009(SL4)	Supervise Maintenance Operations	STP 21-24-SMCT
091-CLT-4029(SL2)	Supervise Preventive Maintenance Checks and Services (PMCS)	STP 21-24-SMCT
850-001-2000(SL2)	Employ Accident Prevention Measures and Risk Mgt Process	STP 21-24-SMCT
850-001-3001(SL3)	Control Mission Safety Hazard	STP 21-24-SMCT
850-001-4001(SL4)	Integrate Risk Mgt Into Platoon	STP 21-24-SMCT

### SUPPORTING COLLECTIVE TASKS: NONE

#### **OPFOR TASKS AND STANDARDS**

TASK: Conduct Air Attacks (34-OPFOR-1006)

**CONDITION:** OPFOR elements in the rear area have forwarded the coordinates of enemy facilities/elements. OPFOR aircraft have been dispatched to attack enemy installations or convoys.

**STANDARD:** Support sites, command and control facilities, and/or convoys were located. Attack runs on designated targets were conducted. Enemy equipment, supplies, and vehicles were destroyed and enemy personnel were killed.

TASK: Disrupt Enemy Movement and Operations Using Tactical Nuclear Weapons (34-OPFOR-1002)

**CONDITION:** Orders have been received to use tactical nuclear weapons in the enemy's rear. Key locations have been identified.

**STANDARD:** Tactical nuclear missiles were delivered on target. Movement of equipment and supplies was disrupted or delayed to forward areas. Enemy equipment and supplies were destroyed. A high rate of nuclear casualties was inflicted among enemy troops.

**TASK:** Conduct Hasty Ambush (34-OPFOR-1003)

**CONDITION:** OPFOR element is moving in a concealed area when an enemy element is reported moving along an adjacent route.

**STANDARD:** The ambush site was prepared before the arrival of enemy element. The enemy force was surprised and casualties were inflicted within the designated kill zone. Delayed enemy march element from reaching its specified destination. Withdrew, on order, within two minutes of ambush initiation. Reported results of mission to headquarters.

**TASK:** Disrupt Enemy Movement and Operations Using Persistent and Non-Persistent Chemical Weapons (34-OPFOR-1001)

**CONDITION:** Conventional artillery weapons or aircraft are available to deliver chemical weapons. Routes and key bases in the rear area have been selected.

**STANDARD:** Chemical agents were delivered into targeted areas. The movement of enemy supplies and equipment to forward areas was delayed by disrupting command and control systems. Enemy movement was successfully channeled into predesignated ambush areas. Enemy supplies and equipment were contaminated. A high rate of casualties were inflicted on enemy forces.

**ELEMENTS: SVC SPT PLT HQ** 

CE/IEW MAINT PLT HQ

**COMPANY** 

**COMPANY HEADQUARTERS** 

**TASK:** Receive External Sling Load Resupply (55-2-C325.34-0001)

 (FM 10-27)
 (101-Y-0003)
 (DA PAM 710-2-1)

 (FM 10-15)
 (FM 10-27-4)
 (FM 10-60)

 (SUPPLY UPDATE)
 (SUPPLY UPDATE SB 708-48)
 (UPDATE 13)

(UPDATE 2-14)

ITERATION: 1 2 3 4 5 M (Circle)

COMMANDER/LEADER ASSESSMENT: T P U (Circle)

**CONDITIONS:** Company is alerted for incoming resupply by external sling load. S2/S3 (if immediate resupply) or S4 (if routine resupply) notifies the company of the anticipated type and amount of supplies or equipment and the scheduled delivery time. The company has personnel trained in sling load procedures. Helicopter(s) deliver supplies and/or equipment to a designated landing zone near the company's position. The landing zone is secured. Slings and other materials may or may not be returned with delivery helicopter(s) to unit of origin. Company tactical standing operating procedures and battalion operations order are available. Some iterations of this task should be performed in MOPP4.

**TASK STANDARDS:** Supplies and/or equipment were derigged and cleared from the landing zone. Time required to perform sling load operations increases when conducting this task in MOPP 4.

TASK STEPS AND PERFORMANCE MEASURES	GO	NO-GO
<ul> <li>* 1. Develop supply and/or equipment receipt plan.</li> <li>a. Verify quantity and type of supplies and/or equipment and delivery time with S2/S3 or S4.</li> <li>b. Coordinate Landing Zone (LZ) security and location with S2/S3.</li> <li>c. Appoint LZ officer or NCO.</li> <li>d. Coordinate additional motor transport and special equipment requirements with S4.</li> <li>e. Assign appropriate number and composition of ground crew(s) based on tactical situation, type and quantity of cargo, and size of LZ.</li> <li>f. Request required protective equipment from unit supply facility.</li> <li>g. Brief LZ officer or NCO on tactical situation, size of operation, preparation and clearance of LZ, protective equipment, and safety precautions.</li> <li>h. Disseminate plan to all company elements.</li> </ul>		
<ul> <li>* 2. LZ officer/NCO supervises external sling load resupply operations. <ul> <li>a. Identifies wind direction and speed.</li> <li>b. Transmits wind direction and speed to incoming aircraft as requested.</li> <li>c. Identifies aircraft approach direction.</li> <li>d. Prepares LZ emergency security and reaction plan.</li> <li>e. Identifies ground crew(s) rendezvous or rally point(s).</li> <li>f. Secures all required LZ marking and personnel protection equipment.</li> <li>g. Organizes ground crew team(s).</li> <li>h. Briefs ground crew team(s) on tactical situation, size of operation, preparation and clearance of LZ, emergency procedures, protective equipment, and safety precautions.</li> <li>i. Assigns individual team member duties.</li> <li>j. Supervises derigging operations.</li> </ul> </li> </ul>		

TASK STEPS AND PERFORMANCE MEASURES	GO	NO-GO
<ul><li>k. Supervises loading of supplies and/or equipment on motor transport vehicles.</li><li>l. Supervises LZ clearance activities.</li><li>m. Enforces safety procedures.</li></ul>		
<ul> <li>3. Perform LZ preparation activities.</li> <li>a. Remove all obstructions from LZ.</li> <li>b. Mark all unremovable obstructions.</li> <li>c. Clear all loose debris from the LZ.</li> <li>d. Set up all required visual markers.</li> <li>e. Position vehicles and other special equipment out of the LZ.</li> <li>f. Rehearse hand or arm and other visual signals.</li> </ul>		
<ul> <li>4. Derig external sling load supplies or equipment.</li> <li>a. Wear hearing and eye protection.</li> <li>b. Employ safety precautions.</li> <li>c. Employ visual signals to guide helicopter to derigging point.</li> <li>d. Ground static discharge probe to cargo hook.</li> <li>e. Release load from helicopter.</li> <li>f. Provide "affirmative" signal to pilot for liftoff when load is unhooked and clear of helicopter.</li> </ul>		
<ul> <li>5. Prepare slings and/or nets for air transport retrograde.</li> <li>a. Remove cargo sling and/or nets from supplies or equipment.</li> <li>b. Secure all slings and/or nets in a cargo net.</li> <li>c. Employ proper hand signals to guide helicopter into position.</li> <li>d. Ground static discharge probe to net rings.</li> <li>e. Connect sling equipment to helicopter cargo hook.</li> <li>f. Provide "affirmative" signal to pilot for liftoff when net is secure and all personnel are clear.</li> </ul>		
<ul><li>6. Clear LZ.</li><li>a. Load all supplies or equipment on vehicle(s).</li><li>b. Load all slings and/or nets and markers on vehicle(s).</li><li>c. Remove all loose debris from LZ.</li></ul>		

TASK PERFORMANCE / EVALUATION SUMMARY BLOCK							
ITERATION	1	2	3	4	5	M	TOTAL
TOTAL TASK STEPS EVALUATED							
TOTAL TASK STEPS "GO"							
TRAINING STATUS "GO"/"NO-GO"							

<sup>&</sup>quot;\*" indicates a leader task step.

Task Number	Task Title	References
01-9001.19-0002	Take Charge of a Company, Staff Section, or Equivalent Sized Organization	STP 21-II-MQS
03-9003.02-0001	Manage Accident Risk in Unit Operations	STP 21-I-MQS STP 21-II-MQS STP 21-I-MQS

Task Number	Task Title	References
03-9003.03-0001	Supervise the Management of Accident Risk in Unit Operations	STP 21-II-MQS
	·	STP 21-I-MQS
101-92Y-0001(SL4)	Supervise Supply Activities	STP 21-24-SMCT
101-92Y-0002(SL3)	Plan Tactical Re-Supply Operations	STP 21-24-SMCT
151-357-0001(SL4)	Supervise CSS Functions During Platoon Operations	STP 21-24-SMCT
850-001-2000(SL2)	Employ Accident Prevention Measures and Risk Mgt Process	STP 21-24-SMCT
850-001-3001(SL3)	Control Mission Safety Hazard	STP 21-24-SMCT
850-001-4001(SL4)	Integrate Risk Mgt Into Platoon	STP 21-24-SMCT

#### SUPPORTING COLLECTIVE TASKS: NONE

#### **OPFOR TASKS AND STANDARDS**

**TASK:** Conduct Sniper Operations (34-OPFOR-1005)

**CONDITION:** OPFOR element has received a sniper mission from headquarters. Snipers are assigned missions in the enemy rear area along major supply routes and near support sites.

**STANDARD:** Infiltrated enemy area of operations and set up a well concealed location. Vehicle drivers or personnel on foot were engaged with short bursts of semiautomatic fire. Selected targets were killed or wounded. Prevented position from being discovered and evacuated the area without being detected. Results of the operation were reported to OPFOR headquarters.

**TASK:** Conduct Aerial Reconnaissance (34-OPFOR-1007)

**CONDITION:** OPFOR HQ requires intelligence on the location and identification of enemy elements. Aircraft is dispatched to take photographs and conduct a visual inspection of enemy area.

**STANDARD:** Located and photographed enemy positions in assigned sectors, to include: support and storage bases and command and control facilities. Visual checks were conducted when possible. The enemy was not engaged. Priority Intelligence Requests and other Information Requirements were reported to OPFOR HQ.

TASK: Gather Intelligence (34-OPFOR-1008)

**CONDITION:** OPFOR elements, operating in the rear area, are planning attacks on enemy bases. Information is needed before plans are finalized.

**STANDARD:** All Priority Intelligence Requests and other intelligence requirements were identified. Passed through any outpost, defensive wire, or warning device undetected. Moved to an observation point that offered cover and concealment and was close enough to gather required information. Gathered data which answered intelligence requirements. Withdrew from area undetected. All information of value was reported to OPFOR headquarters.

**TASK:** Conduct Electronic Warfare (34-OPFOR-1012)

**CONDITION:** OPFOR employs collection and direction finding assets (ground and air), to monitor and locate enemy forces.

**STANDARD:** The positions of enemy command, intelligence, and logistics units were located. The locations of the positions were forwarded to OPFOR headquarters. Jamming signals were used against enemy radio receivers. Enemy radio nets were monitored and all information of intelligence value was reported to OPFOR HQ.

TASK: Conduct Air Attacks (34-OPFOR-1006)

**CONDITION:** OPFOR elements in the rear area have forwarded the coordinates of enemy facilities/elements. OPFOR aircraft have been dispatched to attack enemy installations or convoys.

**STANDARD:** Support sites, command and control facilities, and/or convoys were located. Attack runs on designated targets were conducted. Enemy equipment, supplies, and vehicles were destroyed and enemy personnel were killed.

**TASK:** Disrupt Enemy Movement and Operations Using Tactical Nuclear Weapons (34-OPFOR-1002)

**CONDITION:** Orders have been received to use tactical nuclear weapons in the enemy's rear. Key locations have been identified.

**STANDARD:** Tactical nuclear missiles were delivered on target. Movement of equipment and supplies was disrupted or delayed to forward areas. Enemy equipment and supplies were destroyed. A high rate of nuclear casualties was inflicted among enemy troops.

**TASK:** Conduct Hasty Ambush (34-OPFOR-1003)

**CONDITION:** OPFOR element is moving in a concealed area when an enemy element is reported moving along an adjacent route.

**STANDARD:** The ambush site was prepared before the arrival of enemy element. The enemy force was surprised and casualties were inflicted within the designated kill zone. Delayed enemy march element from reaching its specified destination. Withdrew, on order, within two minutes of ambush initiation. Reported results of mission to headquarters.

TASK: Conduct Raid (34-OPFOR-1009)

**CONDITION:** OPFOR element has occupied an objective rally point and has orders to conduct a raid on a rear area base.

**STANDARD:** Enemy forces were surprised. Assaulted enemy support base and accomplished assigned tasks. Specified equipment and supplies were destroyed. Decisive engagement was avoided. All personnel were withdrawn from the area within the prescribed time. The collected intelligence data satisfied the Priority Intelligence Requirements.

**TASK:** Disrupt Enemy Movement and Operations Using Persistent and Non-Persistent Chemical Weapons (34-OPFOR-1001)

**CONDITION:** Conventional artillery weapons or aircraft are available to deliver chemical weapons. Routes and key bases in the rear area have been selected.

**STANDARD:** Chemical agents were delivered into targeted areas. The movement of enemy supplies and equipment to forward areas was delayed by disrupting command and control systems. Enemy movement was successfully channeled into predesignated ambush areas. Enemy supplies and equipment were contaminated. A high rate of casualties were inflicted on enemy forces.

**ELEMENTS: SVC SPT PLT HQ** 

CE/IEW MAINT PLT HQ COMPANY HEADQUARTERS

**COMPANY** 

TASK: Perform Risk Management Procedures (71-3-C231.34-0001)

(<u>FM 100-14</u>) (154-R-6667) (AR 385-10)

ITERATION: 1 2 3 4 5 M (Circle)

COMMANDER/LEADER ASSESSMENT: T P U (Circle)

**CONDITIONS:** Unit is deployed performing its combat mission. Some iterations of this task should be performed in MOPP4.

**TASK STANDARDS:** All leaders and soldiers were aware of all potential safety problems inherent in the conduct of the mission. Appropriate measures were taken to minimize risks. All risks taken were necessary to accomplish training objectives. Company trained to standard and did not take shortcuts that endangered unit members.

TASK STEPS AND PERFORMANCE MEASURES	GO	NO-GO
<ul> <li>* 1. Commander identifies risk/safety hazards.</li> <li>a. Analyze OPLAN/FRAGO/OPORD for specified and implied missions (tasks).</li> <li>b. Integrate safety into every phase of the planning process.</li> <li>c. Assess risks before issuing a FRAGO when missions or conditions change.</li> </ul>		
<ul> <li>* 2. Evaluate risk/safety hazards identified in the operation.</li> <li>a. Compare the risk to the acceptable level of risk in the commander's intent based on the stated training objective.</li> <li>b. Determine the likelihood of equipment and personnel losses from accidents.</li> <li>c. Describe the operation in terms of high, medium, or low risk.</li> <li>d. Prepare courses of action that minimize accidental losses.</li> </ul>		
<ul> <li>* 3. Eliminate or reduce risk/safety hazards.</li> <li>a. Choose course of action that maximizes the operation and minimizes risk.</li> <li>b. Develop procedures that reduce risk/safety hazards.</li> <li>c. Prescribe safety/protective equipment.</li> <li>d. Brief elements prior to all operations.</li> </ul>		
<ul> <li>4. Carry out safety procedures.</li> <li>a. Receive safety briefings prior to all operations.</li> <li>b. Practice safety procedures during all mission rehearsals.</li> <li>c. Make on the spot safety corrections.</li> <li>NOTE: Safety is a part of realism and realism includes building safety into training so that safe practices, which eliminate accidents, become second nature during war.</li> <li>FM 100-5 emphasizes the need for boldness and that commanders must take "risks and tenaciously press soldiers and systems" as an imperative. However, such an imperative is founded on the premise that protecting the force to the maximum possible ensures winning the battle.</li> </ul>		

TASK PERFORMANCE / EVALUATION SUMMARY BLOCK							
ITERATION	1	2	3	4	5	M	TOTAL
TOTAL TASK STEPS EVALUATED							
TOTAL TASK STEPS "GO"							
TRAINING STATUS "GO"/"NO-GO"							

<sup>&</sup>quot;\*" indicates a leader task step.

Task Number	Task Title	References
850-001-2000(SL2)	Employ Accident Prevention Measures and	STP 21-24-SMCT
	Risk Mgt Process	
850-001-3001(SL3)	Control Mission Safety Hazard	STP 21-24-SMCT
850-001-4001(SL4)	Integrate Risk Mgt Into Platoon	STP 21-24-SMCT

SUPPORTING COLLECTIVE TASKS: NONE

OPFOR TASKS AND STANDARDS: NONE

**ELEMENTS: ANAL & CTRL ELEM HQ** 

SVC SPT PLT HQ CE/IEW MAINT PLT HQ

S3 SECTION

**COMPANY HEADQUARTERS** 

**TASK:** Establish and Operate a Single Channel Voice Radio Net with Single Channel Ground and Airborne Radio System (SINCGARS) System Implementation Program (SIP) (11-2-C302.34-0001)

 (FM 24-18)
 (FM 20-3)
 (FM 24-1)

 (FM 24-33)
 (FM 24-35)
 (FM 24-35-1)

(FM 3-4) (FM 3-5)

ITERATION: 1 2 3 4 5 M (Circle)

COMMANDER/LEADER ASSESSMENT: T P U (Circle)

**CONDITIONS:** The element is tactically deployed and must establish the communications networks. Operators were briefed and issued signal operating instructions/signal supplemental instructions (SOI/SSI) extracts, numerical cipher authenticated system, operations codes, and brevity lists. Situational hazards such as nuclear, biological, chemical (NBC) conditions; opposing forces (OPFOR), electronic warfare (EW), and directional finding ability exists. Some iterations of this task should be performed in MOPP4.

**TASK STANDARDS:** Operators establish and enter a radio net no later than the time prescribed in the Operation Plan/Operation Order (OPLAN/OPORD). The net is not compromised. Performance in MOPP 4 increases the time required to complete the task.

TASK STEPS AND PERFORMANCE MEASURES	GO	NO-GO
The crew/operators install radio set for operation.     a. Secure radios in mount.     b. Connect audio accessories.     c. Install antennas.     d. Perform before operation PMCS.		
<ol> <li>The crew/operators initializes SINCGARS SIP for single channel operations.         <ul> <li>a. Turns VAA Power Switch (CB1) to ON.</li> <li>b. Performs self-test by tuning FCTN switch to TST.</li> <li>c. Takes SINCGARS out of Packet (PCKT) mode. Sets SINCGARS FCTN switch to SQ ON. Presses DATA (4) key and CHG (&amp;) key to take SINCGARS SIP out of PCKT mode.</li> <li>d. Loads variables:</li></ul></li></ol>		
FCTN LD CHAN MAN MODE FH-M COMSEC CT  (2) Turns Automated Net Control Device (ANCD) on. (3) Selects Radio and presses ENTER. (4) Selects Send and presses ENTER. (5) Selects Radio and presses ENTER. (6) Selects iCon and presses ENTER. (7) Connects fill cable to RT J3 AUD/FILL connector and presses down arrow on ANCD. (8) Presses down arrow on ANCD.		

TASK STEPS AND PERFORMANCE MEASURES	GO	NO-GO
<ul> <li>(9) Selects Y and presses ENTER.</li> <li>(10) Presses LOAD key on radio transmitter (RT) keypad.</li> <li>(11) Turns RT FCTN switch to SQ ON.</li> <li>(12) Steps CHAN switch through channels 1-6 and observes fills.</li> <li>e. Sets SINCGARS MODE switch to SC.</li> <li>f. Sets SINCGARS MODE switch to LD.</li> <li>g. Presses FREQ key.</li> <li>h. Presses CLR key.</li> <li>i. Enters assigned single channel frequency (5 digits) and presses STO key.</li> <li>j. Sets SINCGARS SIP FCTN switch to SQ ON and sets communications security (COMSEC) switch to CT.</li> <li>k. Enters assigned FM radio net.</li> <li>l. Sets up SINCGARS for operation in the Packet mode.</li> <li>(1) Uses RCU (2) key and CHG (7) key to put SINCGARS in RT mode.</li> <li>(2) Uses DATA (4) key and CHG (7) key to put SINCGARS in PCKT mode.</li> </ul>		
<ul> <li>3. Crew/operators makes initial entry into the net.</li> <li>a. Obtains appropriate call signs, suffixes, and frequencies from the SOI/SSI.</li> <li>b. Enters radio net.</li> <li>c. Authenticates when challenged by net control station (NCS).</li> </ul>		
<ul> <li>4. Crew/operator recognizes frequency interference.</li> <li>a. Recognizes jamming/interference.</li> <li>b. Determines if interference is internal or external.</li> <li>c. Determines if interference is intentional or unintentional.</li> </ul>		
<ul> <li>5. Crew/operator initiates prescribed Electronic Protect (EP) techniques.</li> <li>a. Continues operation.</li> <li>b. Increases transmit power.</li> <li>c. Tunes receiver for maximum signal.</li> <li>d. Relocates antenna.</li> <li>e. Requests frequency change.</li> <li>f. Reports suspected jamming to immediate supervisor.</li> <li>g. Submits meaconing, intrusion, jamming, and interference (MIJI) FEEDER report.</li> </ul>		
<ul> <li>6. Crew/operator employs preventive electronic counter-countermeasures (ECCM) and radio procedures.</li> <li>a. Uses only approved radiotelephone procedures, as required by the SOI/SSI.</li> <li>b. Encrypts and decrypts grid coordinates using the SOI/SSI (not necessary in secure voice operation).</li> <li>c. Keeps length and number of transmissions to a minimum (not more than 20 seconds per transmission).</li> <li>d. Uses lowest power setting required to communicate with desired stations.</li> <li>e. Uses correct call signs and frequencies.</li> <li>f. Observes periods of radio "listening" silence.</li> <li>g. Adheres to net discipline.</li> </ul>		

TASK PERFORMANCE / EVALUATION SUMMARY BLOCK							
					TOTAL		
TOTAL TASK STEPS EVALUATED							
TOTAL TASK STEPS "GO"							
TRAINING STATUS "GO"/"NO-GO"							

<sup>&</sup>quot;\*" indicates a leader task step.

Task NumberTask TitleReferences113-573-4003ENCODE AND DECODE MESSAGE USING<br/>KTC 600(\*) TACTICAL OPERATIONS CODEMOS E 31C 1

## SUPPORTING COLLECTIVE TASKS: NONE

#### **OPFOR TASKS AND STANDARDS**

TASK: Conduct Electronic Warfare (34-OPFOR-1012)

**CONDITION:** OPFOR employs collection and direction finding assets (ground and air), to monitor and locate enemy forces.

**STANDARD:** The positions of enemy command, intelligence, and logistics units were located. The locations of the positions were forwarded to OPFOR headquarters. Jamming signals were used against enemy radio receivers. Enemy radio nets were monitored and all information of intelligence value was reported to OPFOR HQ.

**ELEMENTS: ANAL & CTRL ELEM HQ** 

COMPANY SVC SPT PLT HQ CE/IEW MAINT PLT HQ

COMPANY HEADQUARTERS

TASK: Install/Operate/Maintain a Single Channel Ground and Airborne Radio System (SINCGARS)

Frequency Hopping (FH) Net (11-3-1102.34-0001)

 (FM 24-18)
 (FM 20-3)
 (FM 24-19)

 (FM 24-33)
 (FM 24-35-1)
 (FM 24-35-1)

(FM 3-4) (FM 3-5)

**ITERATION:** 1 2 3 4 5 M (Circle)

COMMANDER/LEADER ASSESSMENT: T P U (Circle)

**CONDITIONS:** The team was briefed and has signal operating instructions/signal supplemental instructions extracts, appropriate loading devices with keys, maps, and grid coordinates. Subtasks one through four are accomplished in the motor pool or staging area prior to going to the field location. Some iterations of this task should be performed in MOPP4.

**TASK STANDARDS:** The single channel ground and airborne radio system radio sets were operational in accordance with the tactical SOP and the operation plan/operation order. Performance in MOPP-4 increases time required to complete the task.

TASK STEPS AND PERFORMANCE MEASURES	GO	NO-GO
SAFETY NOTE: Follow all appropriate safety guidelines and regulations. All COMMANDERS WHO USE THE OE-254/RC-292 ANTENNA FAMILIES MUST COMPLY WITH THE FOLLOWING: 1. Follow procedures outlined in TM 11-5985-357-13. 2. Wear protective equipment when erecting and assembling the antennas (eye goggles, helmet, gloves). 3. Install element tip protectors (NSN: 5985-00-930-7223) or other suitable tip caps (locally modified tennis balls, rubber tubing, etc.) over the tip ends as authorized in CECOM Message 031800Z Feb 89. 4. Prohibit unauthorized modifications (use of camouflage poles in lieu of the OE-254 mast sections). 5. Prohibit raising the antenna past its maximum safe height. 6. Inspect all OE-254 antenna masts for the presence of "through" cracks around the notch before and after erection. Remove all antenna masts from service if "through" cracks of 1/4 inch or greater are identified and order replacement masts. 7. Use a gin pole or other suitable device to lift the antenna feed cone with elements off the ground to erect. This will reduce the stress placed on the antenna during erection. 8. Do not place an individual under the antenna during the erection process. 9. Remove one upper mast section as authorized by CECOM message 101800Z Mar 90.		
<ul> <li>* 1. Check radios for completeness and operability. <ul> <li>a. Ensure vehicular and/or man pack systems are assembled correctly.</li> </ul> </li> <li>WARNING: High voltages exist at connector J1 on the mounting adapter. Be sure J1 is covered or capped when not in use. <ul> <li>b. Ensure operator has logged amp-hours (man pack only).</li> <li>c. Ensure preoperational preventive maintenance checks and services are completed.</li> </ul> </li> <li>CAUTION: RF energy is present near the antenna during transmission. Maintain at least 30 inches between vehicular antenna and personnel during transmission. An antenna tip cap must be in place on the antenna. Tie down the antenna so the distance from the ground to the tip cap is seven feet or more.</li> </ul>		
* 2. Select the site.		

TASK STEPS AND PERFORMANCE MEASURES	GO	NO-GO
<ul> <li>a. Select primary and alternate locations within the general site.</li> <li>b. Establish/maintain camouflage discipline.</li> <li>c. Ensure location provides effective use of terrain in an electronic warfare environment.</li> <li>d. Ensure location avoids interference from power lines and other friendly sources of frequency interference.</li> </ul>		
<ol> <li>Perform premission checks for single channel ground and airborne radio system frequency hopping cold-start net opening.         <ul> <li>a. Perform before operation preventive maintenance checks and services.</li> <li>b. Load transmission security key using AN/CYZ-10 (ANCD).</li> <li>c. Load hopset using AN/CYZ-10 (ANCD).</li> <li>d. Load traffic encryption key using KYK-13.</li> </ul> </li> </ol>		
<ul> <li>4. Net control station performs premission checks for single channel ground and airborne radio system frequency hopping cold-start net opening.</li> <li>a. Performs preoperational preventive maintenance checks and services.</li> <li>b. Loads transmission security key and hopset using AN/CYZ-10 (ANCD).</li> <li>c. Loads hopset using AN/CYZ-10 (ANCD).</li> <li>d. Loads traffic encryption key using KYK-13.</li> <li>e. Loads frequency hopping sync time in accordance with signal operating instructions/signal supplemental instructions.</li> <li>f. Loads CUE frequency.</li> <li>g. Directs alternate net control station to load CUE frequency as required.</li> <li>h. Changes net identification in accordance with signal operating instructions/signal supplemental instructions.</li> </ul>		
<ul> <li>5. Net control station opens net. <ul> <li>a. Issue net call in the secure mode on the MAN channel.</li> <li>b. Issue electronic counter countermeasures remote fill instructions and send electronic counter countermeasures remote fill.</li> <li>c. Set channel switch to hopset channel and issue net call.</li> <li>d. Open net.</li> <li>e. Reset channel switch to MAN and call missing net members.</li> <li>f. Repeat cold-start.</li> <li>g. Set function switch to SQ ON.</li> </ul> </li> </ul>		
<ul> <li>6. Enter net.</li> <li>a. Respond in correct sequence to net call.</li> <li>b. Store electronic counter countermeasures remote fill, set channel switch to hopset channel and function switch to SQ ON.</li> <li>c. Respond in correct sequence to net call.</li> <li>d. If electronic counter countermeasures remote fill missed or heard no communications on hopset channel, reset channel switch to MAN and function switch to LO.</li> <li>e. Respond in sequence to net control station call.</li> </ul>		
<ul> <li>7. Perform late net entry, CUE, and electronic counter countermeasures remote fill method.</li> <li>a. Perform premission checks for frequency hopping cold-start.</li> <li>b. Load CUE frequency in accordance with signal operating instructions/signal supplemental instructions.</li> <li>c. Initiate CUE call.</li> <li>d. Report into net.</li> <li>e. Switch to MAN channel and conduct cold-start net opening.</li> </ul>		

TASK STEPS AND PERFORMANCE MEASURES	GO	NO-GO
8. Use proper radio procedures.  a. Keep the length and number of transmissions to a minimum.  b. Use the lowest power setting required to communicate.  c. Use authorized call signs and frequencies.  d. Observe periods of radio listening silence.  e. Operate on a random schedule.  f. Adhere to net discipline.		
<ul> <li>9. Recognize different types of interference.</li> <li>a. Check RT SIG display when not transmitting if the display is constantly or intermittently higher than 1; discount antenna to determine if interference is internal or external.</li> <li>b. Notify maintenance of internal symptoms.</li> <li>c. Initiate electronic counter countermeasures for external symptoms.</li> </ul>		
<ul> <li>10. Initiate electronic counter countermeasures actions. <ul> <li>a. Continue to operate.</li> <li>b. Do not disclose in the clear the effectiveness of the jamming.</li> <li>c. Reduce transmission speed.</li> <li>d. Increase transmitter power.</li> <li>e. Relocate antenna.</li> <li>f. Prepare and forward MIJI FEEDER voice template message report to supervisor.</li> </ul> </li> </ul>		
<ul> <li>11. Extend the range of the radio station.</li> <li>a. Inspect OE-254 for serviceability.</li> <li>b. Install OE-254 antenna (team method).</li> <li>c. Accomplish the transaction from the whip to OE-254 without unnecessary interruption of service.</li> </ul>		
<ul> <li>12. The retrans team establishes a retransmission site. <ul> <li>a. Installs and connect OE-354.</li> <li>b. Performs pre operational preventive maintenance checks and services.</li> <li>c. Loads CMD NET MAN frequency in radio C.</li> <li>d. Loads CMD NET MAN and CUE frequencies in radio D.</li> <li>e. Loads transmission security key and traffic encryption key into both radios (external communications security only).</li> <li>f. Loads hopset and traffic encryption key into both radios (internal communications security only).</li> <li>g. CUEs late net entry using radio D.</li> <li>h. Stores electronic counter countermeasures remote fill in both radios.</li> <li>i. Charges radio D to RTS MAN and CUE frequencies and RTS net identification.</li> <li>j. Sets radios C and D function switches to retransmit.</li> </ul> </li> </ul>		
<ul> <li>13. Initiate net radio interface call.</li> <li>a. Call the net radio interface operator on the net radio interface hopset channel or initiate a CUE call on the NCI CUE channel as required.</li> <li>b. Switch to net radio interface MAN channel.</li> <li>c. Establish communications on the net radio interface hopset channel.</li> <li>d. Identify telephone subscriber by call sign or telephone number.</li> </ul>		
<ul><li>14. Maintain single channel ground and airborne radio system net.</li><li>a. Perform preventive maintenance checks and services as required.</li><li>b. Perform fault isolation as required.</li></ul>		

TASK STEPS AND PERFORMANCE MEASURES	GO	NO-GO
c. Perform user level maintenance as required.		
d. Evacuate faulty equipment as required.		
e. Complete all necessary entries in maintenance records.		
f. Report all uncorrected deficiencies to immediate supervisor.		
15. Net control station closes the net.		
a. Call net and issue close down instructions.		
b. Receive acknowledgment in correct sequence.		
c. Acknowledge net members.		
d. Perform after operation preventive maintenance checks and services.		

TASK PERFORMANCE / EVALUATION SUMMARY BLOCK							
ITERATION	1	2	3	4	5	М	TOTAL
TOTAL TASK STEPS EVALUATED							
TOTAL TASK STEPS "GO"							
TRAINING STATUS "GO"/"NO-GO"							

<sup>&</sup>quot;\*" indicates a leader task step.

Task Number	Task Title	References
01-5700.01-0001	Communicate on a Tactical Radio	STP 21-II-MQS
		STP 21-I-MQS
01-5700.01-0002	Determine Call Signs, Frequencies, and Item Numbers	STP 21-II-MQS
		STP 21-I-MQS
01-5700.01-0003	Employ a Numeral Cipher Authentication System	STP 21-II-MQS
		STP 21-I-MQS
01-5767.02-0001	Conduct Electronic Counter-Counter Measures	STP 21-II-MQS
		STP 21-I-MQS
113-571-1022	PERFORM VOICE COMMUNICATIONS	STP 21-1-SMCT
113-573-8006	USE AN AUTOMATED SIGNAL OPERATION INSTRUCTION (SOI)	STP 21-24-SMCT
113-637-2001(SL1)	Communicate via a Tactical Radio	STP 21-1-SMCT
850-001-2000(SL2)	Employ Accident Prevention Measures and Risk Mgt Process	STP 21-24-SMCT
850-001-3001(SL3)	Control Mission Safety Hazard	STP 21-24-SMCT
850-001-4001(SL4)	Integrate Risk Mgt Into Platoon	STP 21-24-SMCT

# SUPPORTING COLLECTIVE TASKS: NONE

# **OPFOR TASKS AND STANDARDS**

TASK: Conduct Electronic Warfare (34-OPFOR-1012)

**CONDITION:** OPFOR employs collection and direction finding assets (ground and air), to monitor and locate enemy forces.

**STANDARD:** The positions of enemy command, intelligence, and logistics units were located. The locations of the positions were forwarded to OPFOR headquarters. Jamming signals were used against enemy radio receivers. Enemy radio nets were monitored and all information of intelligence value was reported to OPFOR HQ.

TASK: Disrupt Enemy Movement and Operations Using Tactical Nuclear Weapons (34-OPFOR-1002)

**CONDITION:** Orders have been received to use tactical nuclear weapons in the enemy's rear. Key locations have been identified.

**STANDARD:** Tactical nuclear missiles were delivered on target. Movement of equipment and supplies was disrupted or delayed to forward areas. Enemy equipment and supplies were destroyed. A high rate of nuclear casualties was inflicted among enemy troops.

**TASK:** Disrupt Enemy Movement and Operations Using Persistent and Non-Persistent Chemical Weapons (34-OPFOR-1001)

**CONDITION:** Conventional artillery weapons or aircraft are available to deliver chemical weapons. Routes and key bases in the rear area have been selected.

**STANDARD:** Chemical agents were delivered into targeted areas. The movement of enemy supplies and equipment to forward areas was delayed by disrupting command and control systems. Enemy movement was successfully channeled into predesignated ambush areas. Enemy supplies and equipment were contaminated. A high rate of casualties were inflicted on enemy forces.

**TASK:** Conduct Hasty Ambush (34-OPFOR-1003)

**CONDITION:** OPFOR element is moving in a concealed area when an enemy element is reported moving along an adjacent route.

**STANDARD:** The ambush site was prepared before the arrival of enemy element. The enemy force was surprised and casualties were inflicted within the designated kill zone. Delayed enemy march element from reaching its specified destination. Withdrew, on order, within two minutes of ambush initiation. Reported results of mission to headquarters.

TASK: Conduct Raid (34-OPFOR-1009)

**CONDITION:** OPFOR element has occupied an objective rally point and has orders to conduct a raid on a rear area base.

**STANDARD:** Enemy forces were surprised. Assaulted enemy support base and accomplished assigned tasks. Specified equipment and supplies were destroyed. Decisive engagement was avoided. All personnel were withdrawn from the area within the prescribed time. The collected intelligence data satisfied the Priority Intelligence Requirements.

**ELEMENTS: SVC SPT PLT HQ** 

CE/IEW MAINT PLT HQ ANAL & CTRL ELEM HQ

**COMPANY** 

**COMPANY HEADQUARTERS** 

TASK: Establish and Operate a Single Channel Voice Radio Net (11-3-C302.34-0001)

(<u>FM 24-18</u>) (FM 24-1) (FM 24-19)

(FM 24-33)

**ITERATION:** 1 2 3 4 5 M (Circle)

COMMANDER/LEADER ASSESSMENT: T P U (Circle)

**CONDITIONS:** The element is tactically deployed, and must establish communications networks. Operators were briefed and issued signal operating instructions/signal supplemental instructions extracts, numerical cipher, authentication system, operations codes, and brevity lists. Situational hazards such as NBC conditions, opposing force, electronic warfare, and directional finding ability exists. Some iterations of this task should be performed in MOPP4.

**TASK STANDARDS:** Established and entered a radio net no later than the time prescribed in the operation order/operation plan. The net was not compromised. Performance in MOPP-4 increases the time required to complete the task.

TASK STEPS AND PERFORMANCE MEASURES	GO	NO-GO
<ol> <li>Install radio set for operation.         <ul> <li>Secure radios in mount.</li> <li>Connect audio accessories.</li> <li>Install antennas.</li> <li>Perform before operation preventive maintenance checks and services.</li> <li>Perform operational checks for radios.</li> </ul> </li> </ol>		
<ul> <li>2. Make initial entry into radio net(s).</li> <li>a. Obtain appropriate call signs, suffixes, and frequencies from signal operating instructions/signal supplemental instructions.</li> <li>b. Enter a radio net.</li> <li>c. Authenticate when challenged by net control station.</li> </ul>		
<ul> <li>3. Recognize frequency interference.</li> <li>a. Recognize jamming/interference.</li> <li>b. Determine if interference is internal or external.</li> <li>c. Determine if interference is intentional or unintentional.</li> </ul>		
<ul> <li>4. Initiate prescribed electronic counter countermeasures.</li> <li>a. Continue to operate.</li> <li>b. Increase transmitter power.</li> <li>c. Tune receiver for maximum signal.</li> <li>d. Relocate antenna.</li> <li>e. Request frequency change.</li> <li>f. Report suspected jamming to immediate supervisor.</li> <li>g. Submit MIJI FEEDER report.</li> </ul>		
<ol> <li>Employ preventive electronic counter countermeasures and radio procedures.</li> <li>Load appropriate key variables using the AN/CYZ-10 (ANCD).</li> </ol>		

TASK STEPS AND PERFORMANCE MEASURES	GO	NO-GO
<ul> <li>Use only approved radiotelephone procedures as required by signal operating instructions/signal supplemental instructions.</li> </ul>		
<ul> <li>c. Encrypt and decrypt grid coordinates using the signal operating instructions/signal supplemental instructions (not necessary in secure voice operation).</li> </ul>		
<ul> <li>d. Keep the length and number of transmissions to a minimum (not more than 20 seconds per transmission).</li> </ul>		
<ul> <li>Use the lowest power setting possible to communicate with required stations.</li> </ul>		
f. Use correct call signs and frequencies.		
g. Observe periods of radio listening silence.		
h. Adhere to net discipline.		

TASK PERFORMANCE / EVALUATION SUMMARY BLOCK							
ITERATION	1	2	3	4	5	М	TOTAL
TOTAL TASK STEPS EVALUATED							
TOTAL TASK STEPS "GO"							
TRAINING STATUS "GO"/"NO-GO"							

<sup>&</sup>quot;\*" indicates a leader task step.

Task Number	Task Title	References
01-5700.01-0001	Communicate on a Tactical Radio	STP 21-II-MQS
		STP 21-I-MQS
01-5700.01-0002	Determine Call Signs, Frequencies, and Item Numbers	STP 21-II-MQS
		STP 21-I-MQS
01-5700.01-0003	Employ a Numeral Cipher Authentication System	STP 21-II-MQS
		STP 21-I-MQS
113-573-4003	ENCODE AND DECODE MESSAGE USING KTC 600(*) TACTICAL OPERATIONS CODE	STP 34-96R14-SM-TG
		STP 34-96R14-SM-TG- PROPOS
113-573-4006	USE THE KTC 1400(*) NUMERAL CIPHER/AUTHENTICATION SYSTEM	STP 34-96R14-SM-TG
		STP 34-96R14-SM-TG- PROPOS
113-573-8006	USE AN AUTOMATED SIGNAL OPERATION INSTRUCTION (SOI)	STP 21-24-SMCT
113-637-2001(SL1)	Communicate via a Tactical Radio	STP 21-1-SMCT
850-001-2000(SL2)	Employ Accident Prevention Measures and Risk Mgt Process	STP 21-24-SMCT
850-001-3001(SL3)	Control Mission Safety Hazard	STP 21-24-SMCT
850-001-4001(SL4)	Integrate Risk Mgt Into Platoon	STP 21-24-SMCT

# SUPPORTING COLLECTIVE TASKS: NONE

### **OPFOR TASKS AND STANDARDS**

**TASK:** Conduct Electronic Warfare (34-OPFOR-1012)

**CONDITION:** OPFOR employs collection and direction finding assets (ground and air), to monitor and locate enemy forces.

**STANDARD:** The positions of enemy command, intelligence, and logistics units were located. The locations of the positions were forwarded to OPFOR headquarters. Jamming signals were used against enemy radio receivers. Enemy radio nets were monitored and all information of intelligence value was reported to OPFOR HQ.

TASK: Disrupt Enemy Movement and Operations Using Tactical Nuclear Weapons (34-OPFOR-1002)

**CONDITION:** Orders have been received to use tactical nuclear weapons in the enemy's rear. Key locations have been identified.

**STANDARD:** Tactical nuclear missiles were delivered on target. Movement of equipment and supplies was disrupted or delayed to forward areas. Enemy equipment and supplies were destroyed. A high rate of nuclear casualties was inflicted among enemy troops.

**TASK:** Disrupt Enemy Movement and Operations Using Persistent and Non-Persistent Chemical Weapons (34-OPFOR-1001)

**CONDITION:** Conventional artillery weapons or aircraft are available to deliver chemical weapons. Routes and key bases in the rear area have been selected.

**STANDARD:** Chemical agents were delivered into targeted areas. The movement of enemy supplies and equipment to forward areas was delayed by disrupting command and control systems. Enemy movement was successfully channeled into predesignated ambush areas. Enemy supplies and equipment were contaminated. A high rate of casualties were inflicted on enemy forces.

**TASK:** Conduct Hasty Ambush (34-OPFOR-1003)

**CONDITION:** OPFOR element is moving in a concealed area when an enemy element is reported moving along an adjacent route.

**STANDARD:** The ambush site was prepared before the arrival of enemy element. The enemy force was surprised and casualties were inflicted within the designated kill zone. Delayed enemy march element from reaching its specified destination. Withdrew, on order, within two minutes of ambush initiation. Reported results of mission to headquarters.

**TASK:** Conduct Air Attacks (34-OPFOR-1006)

**CONDITION:** OPFOR elements in the rear area have forwarded the coordinates of enemy facilities/elements. OPFOR aircraft have been dispatched to attack enemy installations or convoys.

**STANDARD:** Support sites, command and control facilities, and/or convoys were located. Attack runs on designated targets were conducted. Enemy equipment, supplies, and vehicles were destroyed and enemy personnel were killed.

**ELEMENTS: ANAL & CTRL ELEM HQ** 

**COMPANY** 

3 SATCOMM TEAMS 2 COMMS CONTROL TMS

SIGINT TEAM HUMINT/CI TEAM IMINT TEAM

INTEL PROCESSING TEAMS ALL SOURCE PROD TEAM COLL & MSN MGT TEAM

TGT NOMIN TEAM DISSEM TEAM

ELINT/IMAGERY ANAL TM UNIT MINISTRY TEAM INTEL PROCESSING TEAM

MITT TEAM

ALL-SOURCE PROD TEAM 3 INTEL PROCESSING TEAMS

IEW EQUIP MAINT SEC CE EQUIP MAINT SEC MECH MAINT SECTION FOOD SERVICE SECTION

**ASI HQ** 

TC&P SECTION S4 SECTION CE OPS SECTION

S3 SECTION S2 SECTION

S1 SECTION

COMMAND SECTION C-E OPS SECTION TC&P SECTION HQ ASI SECTION HQ

ACE

ACE COMMS

ANAL & CON TEAM

**COMPANY HEADQUARTERS** 

SVC SPT PLT HQ CE/IEW MAINT PLT HQ 3 INTEL PROCESS TMS

TASK: Install/Operate/Maintain a Single Channel Voice Radio Station (FM) (11-5-0102.34-0001)

 (FM 24-19)
 (FM 20-3)
 (FM 24-18)

 (FM 24-33)
 (FM 24-35)
 (FM 24-35-1)

(FM 3-4) (FM 3-5)

ITERATION: 1 2 3 4 5 M (Circle)

COMMANDER/LEADER ASSESSMENT: T P U (Circle)

**CONDITIONS:** The team was briefed and has the signal operating instructions/signal supplemental instructions extract, appropriate keying devices for secure speech operations, maps, and grid coordinates. Some iterations of this task should be performed in MOPP4.

**TASK STANDARDS:** The radio set was properly installed and fully operational in accordance with times specified in the operation plan/operation order. Performance in MOPP-4 increases time required to complete the task.

TASK STEPS AND PERFORMANCE MEASURES	GO	NO-GO
<ul> <li>* 1. Select site for equipment placement.</li> <li>a. Select site for antenna mast(s).</li> <li>b. Ensure location provides the best cover and concealment possible.</li> <li>c. Ensure location provides the best possible physical security.</li> <li>d. Ensure location provides access to at least one escape route from the opposing forces.</li> </ul>		
2. Install radio set.  a. Perform before operation preventive maintenance checks and services.  b. Set assigned frequency.  c. Make required settings.  d. Check for proper cable connections.  e. Load variables in required encryption devices.		
<ul> <li>* 3. Prepare physical security plan.</li> <li>a. Establish/maintain physical security/control of communications security materials and documents containing essential elements of friendly information.</li> <li>b. Incorporate site defense into overall defense plan.</li> </ul>		
4. Operate radio set.  a. Use the lowest power setting possible to communicate with required stations.  b. Establish contact. c. Properly enter net. d. Perform during operations preventive maintenance checks and services. e. Remote radio set if required.		
<ul> <li>5. Extend the range of the radio station. (See safety note) <ul> <li>a. Select site for antenna installation.</li> <li>b. Install RC-292 or OE-254 antenna (team method).</li> <li>c. Ensure the number of antenna sections used for the radiating and ground plane elements conform to the operating frequency IAW the signal operating instructions/signal supplemental instructions when using RC-292 antenna.</li> <li>d. Accomplish the transition from whip to appropriate antenna without unnecessary interruption of service.</li> </ul> </li> </ul>		
<ul> <li>6. Install generator set if required.</li> <li>a. Position generator set.</li> <li>b. Conduct pre operational checks.</li> <li>c. Roll canvas inward and up if required.</li> <li>d. Unpack cables and equipment if required.</li> <li>e. Ground generator.</li> <li>f. Establish fuel point.</li> <li>g. Establish fire point.</li> <li>h. Start generator.</li> <li>i. Accomplish transition to generator power without unnecessary interruption of communications.</li> </ul>		

TASK STEPS AND PERFORMANCE MEASURES	GO	NO-GO
<ul> <li>j. Attempt to reduce generator noise by sandbagging or other appropriate means.</li> </ul>		
<ul> <li>7. Employ preventive electronic counter countermeasures techniques. <ul> <li>a. Preplan messages.</li> <li>b. Transmit quickly and precisely.</li> <li>c. Use low power when possible.</li> <li>d. Use antenna with shortest feasible range.</li> <li>e. Select site that will mask signal from enemy interception.</li> <li>f. Use proper radiotelephone operator procedures.</li> <li>g. Operate on a random schedule.</li> <li>h. Encrypt all essential elements of friendly information category data.</li> <li>i. Authenticate when using non secure communications means.</li> </ul> </li></ul>		
<ul> <li>8. Implement remedial electronic counter countermeasures techniques. <ul> <li>a. Recognize jamming/interference.</li> <li>b. Determine if interference is from internal or external source.</li> <li>c. Determine if interferences is unintentional or intentional.</li> <li>d. Notify immediate supervisor of suspected jamming.</li> <li>e. Continue to operate.</li> <li>f. Increase transmitter power.</li> <li>g. Reroute traffic using alternate means.</li> <li>h. Relocate antenna.</li> <li>i. Request change of frequency.</li> <li>j. Submit MIJI FEEDER voice template message report.</li> </ul> </li> </ul>		
<ul> <li>9. Assume the duties of net control station.</li> <li>a. Initiate net call.</li> <li>b. Control entry and departure of stations in the net.</li> <li>c. Monitor the net and correct errors in operating procedures.</li> <li>d. Impose or lift listening silence.</li> <li>e. Close the net.</li> </ul>		
<ul> <li>10. Maintain radio equipment.</li> <li>a. Perform preventive maintenance checks and services as required.</li> <li>b. Perform fault isolation as required.</li> <li>c. Perform user level maintenance as required.</li> <li>d. Evacuate faulty equipment as required.</li> <li>e. Complete all necessary entries in maintenance records.</li> <li>f. Report all uncorrected deficiencies to immediate supervisor.</li> </ul>		

TASK PERFORMANCE / EVALUATION SUMMARY BLOCK							
ITERATION         1         2         3         4         5         M         TOTAL							TOTAL
TOTAL TASK STEPS EVALUATED							
TOTAL TASK STEPS "GO"							
TRAINING STATUS "GO"/"NO-GO"							

<sup>&</sup>quot;\*" indicates a leader task step.

Task NumberTask TitleReferences01-5700.01-0001Communicate on a Tactical RadioSTP 21-II-MQS

Task Number	Task Title	References
01-5700.01-0002	Determine Call Signs, Frequencies, and Item Numbers	STP 21-I-MQS STP 21-II-MQS
01-5700.01-0003	Employ a Numeral Cipher Authentication	STP 21-I-MQS STP 21-II-MQS
440 570 4000	System  ENCORE AND DECORE MESSAGE HOUNG	STP 21-I-MQS
113-573-4003	ENCODE AND DECODE MESSAGE USING KTC 600(*) TACTICAL OPERATIONS CODE	STP 34-96R14-SM-TG
		STP 34-96R14-SM-TG- PROPOS
113-573-4006	USE THE KTC 1400(*) NUMERAL CIPHER/AUTHENTICATION SYSTEM	STP 34-96R14-SM-TG
		STP 34-96R14-SM-TG- PROPOS
113-573-8006	USE AN AUTOMATED SIGNAL OPERATION INSTRUCTION (SOI)	STP 21-24-SMCT
113-637-2001(SL1)	Communicate via a Tactical Radio	STP 21-1-SMCT
850-001-2000(SL2)	Employ Accident Prevention Measures and Risk Mgt Process	STP 21-24-SMCT
850-001-3001(SL3)	Control Mission Safety Hazard	STP 21-24-SMCT
850-001-4001(SL4)	Integrate Risk Mgt Into Platoon	STP 21-24-SMCT

SUPPORTING COLLECTIVE TASKS: NONE

### **OPFOR TASKS AND STANDARDS**

TASK: Conduct Electronic Warfare (34-OPFOR-1012)

**CONDITION:** OPFOR employs collection and direction finding assets (ground and air), to monitor and locate enemy forces.

**STANDARD:** The positions of enemy command, intelligence, and logistics units were located. The locations of the positions were forwarded to OPFOR headquarters. Jamming signals were used against enemy radio receivers. Enemy radio nets were monitored and all information of intelligence value was reported to OPFOR HQ.

**TASK:** Disrupt Enemy Movement and Operations Using Tactical Nuclear Weapons (34-OPFOR-1002)

**CONDITION:** Orders have been received to use tactical nuclear weapons in the enemy's rear. Key locations have been identified.

**STANDARD:** Tactical nuclear missiles were delivered on target. Movement of equipment and supplies was disrupted or delayed to forward areas. Enemy equipment and supplies were destroyed. A high rate of nuclear casualties was inflicted among enemy troops.

**TASK:** Disrupt Enemy Movement and Operations Using Persistent and Non-Persistent Chemical Weapons (34-OPFOR-1001)

**CONDITION:** Conventional artillery weapons or aircraft are available to deliver chemical weapons. Routes and key bases in the rear area have been selected.

**STANDARD:** Chemical agents were delivered into targeted areas. The movement of enemy supplies and equipment to forward areas was delayed by disrupting command and control systems. Enemy movement was successfully channeled into predesignated ambush areas. Enemy supplies and equipment were contaminated. A high rate of casualties were inflicted on enemy forces.

**TASK:** Conduct Hasty Ambush (34-OPFOR-1003)

**CONDITION:** OPFOR element is moving in a concealed area when an enemy element is reported moving along an adjacent route.

**STANDARD:** The ambush site was prepared before the arrival of enemy element. The enemy force was surprised and casualties were inflicted within the designated kill zone. Delayed enemy march element from reaching its specified destination. Withdrew, on order, within two minutes of ambush initiation. Reported results of mission to headquarters.

**ELEMENT: COMPANY HEADQUARTERS** 

TASK: Operate the Company Command Post (17-2-3808.34-0002)

(<u>FM 100-34-1</u>) (FM 100-1) (FM 100-34)

(FM 100-5) (FM 34-35)

**ITERATION:** 1 2 3 4 5 M (Circle)

COMMANDER/LEADER ASSESSMENT: T P U (Circle)

**CONDITIONS:** The company is conducting tactical operations. The company command post has all equipment and supplies in accordance with the OPORD/FRAGO, company standing operating procedures, and/or commander's guidance. Additional combat support and combat service support assets are available to sustain operations. Threat contact is possible. Some iterations of this task should be performed in MOPP4.

**TASK STANDARDS:** Command post personnel performed all assigned tasks in accordance with the OPORD/FRAGO/SOP, and/or commander's guidance. It conducted command post operations, regardless of the tactical situation, while either moving or stationary. It maintained situational awareness by receiving, processing, recording, plotting, tracking, and reporting information to the company commander, company elements, and/or the company's higher headquarters, as necessary. If available, the company used digital communications equipment as necessary, or as directed, to accomplish the mission.

TASK STEPS AND PERFORMANCE MEASURES	GO	NO-GO
* 1. Executive officer or commander directs movement of company command post.		
a. Positions command post where it can maintain communications with higher units and subordinate elements.		
b. Displaces, as necessary, to maintain communications throughout operation.		
c. Employs appropriate movement techniques, based on terrain, visibility, and probability of threat contact.		
d. Occupies position providing good cover, concealment, and limited access to civilian population unless mission dictates otherwise.		
e. Establishes camouflage and local security.		
<ul> <li>f. Establishes communications with higher headquarters and subordinate elements (FM voice/digital).</li> </ul>		
<ul> <li>g. Conducts rehearsals of defense plans, including occupation of fighting positions covering possible avenues of approach.</li> </ul>		
h. Reconnoiters and prepares alternate site for command post and as many		
subsequent command post sites as required.		
i. Rehearses movement to alternate and subsequent command post sites.		
2. XO/commander and command post personnel monitor operations and maintain		
situational awareness from company command post.		
<ul> <li>a. Operates as net control station for troop command net.</li> </ul>		
b. Monitors company and battalion radio nets (company command, battalion		
command, battalion operations and intelligence, and enters the battalion		
administrative/logistics net, as needed.		
c. Manages flow of information between company and battalion.		
(1) Maintains operations log and operations map, continuously tracks		
operations, updates situational awareness, and tracks locations of subordinate and adjacent units.		

TASK STEPS AND PERFORMANCE MEASURES	GO	NO-GO
(2) Provides commander and subordinate leaders with periodic updates of friendly/threat units to the front, flanks, and rear and information on		
civilian personnel and activities.		
(3) Reports unit location(s) in a secure manner when required (FM		
voice/digital).  (4) Records and plots all spot reports and forwards them to battalion		
command post.		
(5) Processes information, prepares and submits all reports in accordance		
with SOP to higher headquarters (FM voice/digital).  (6) Forwards battalion orders and other critical information to company		
commander.		
(7) Distributes air attack warnings to all company elements.		
(8) Maintains accurate status reports for all subordinate elements (e.g., combat power and maintenance status, classes of supply, pre-combat		
inspection completion).		
d. Performs troop nuclear, biological, chemical defense activities.		
(1) Distributes nuclear, biological, and chemical attack warnings to all company elements.		
(2) Supervises radiological monitoring, chemical detection, and		
decontamination operations.		
<ul> <li>e. Assisted by company 1SG, plans and coordinates combat service support for the company.</li> </ul>		
Command post reacts to indirect fire.		
NOTE: Items such as camouflage nets and wire lines are not recovered at this time.		
a. Don masks. b. Button up.		
c. Move out of impact area.		
d. Occupy alternate or subsequent command post site, as necessary.		
<ul> <li>e. Re-establish communications with subordinate elements and battalion command post and continues to monitor operations.</li> </ul>		
Command post group defends the command post.		
a. Establishes local security.		
b. Engages attacking threat forces with appropriate direct fire weapons.		
<ul><li>c. Submits spot report to company commander and battalion command post.</li><li>d. Disengages and moves on covered and concealed route to subsequent</li></ul>		
command post site.		

TASK PERFORMANCE / EVALUATION SUMMARY BLOCK						
ITERATION 1 2 3 4 5 M TOTA					TOTAL	
TOTAL TASK STEPS EVALUATED						
TOTAL TASK STEPS "GO"						
TRAINING STATUS "GO"/"NO-GO"						

<sup>&</sup>quot;\*" indicates a leader task step.

Task NumberTask TitleReferences01-5700.02-0001Enforce Platoon and Company<br/>Communications Security MeasuresSTP 21-II-MQS

STP 21-I-MQS

Task Number	Task Title	References
01-9017.02-0002	Conduct a Battle Analysis	STP 21-II-MQS
01-3017.02-0002	Conduct a Dattle Analysis	STP 21-II-MQS
03-0170.01-1005	Perform Wartime Strength Accounting at Unit	STP 21-II-MQS
00 0170.01 1000	Level	OH ZIII WQO
	20101	STP 21-I-MQS
031-503-1018(SL1)	REACT TO NUCLEAR HAZARD OR ATTACK	STP 21-1-SMCT
031-503-1019(SL1)	REACT TO CHEMICAL OR BIOLOGICAL	STP 21-1-SMCT
,	HAZARD OR ATTACK	
031-503-3005(SL2)	SUBMIT NBC 1 REPORT	STP 21-24-SMCT
031-503-3008(SL2)	IMPLEMENT MISSION-ORIENTED	STP 21-24-SMCT
	PROTECTIVE POSTURE	
031-503-4002(SL2)	SUPERVISE UNIT PREPARATION FOR	STP 21-24-SMCT
	NBC ATTACK	
031-506-1053(SL2)	REPORT NBC INFORMATION USING NBC 4	STP 21-24-SMCT
00 0004 40 0004	REPORT	OTD 04 II MO0
03-9001.13-0001	Solve Problems Using the Military Problem	STP 21-II-MQS
	Solving Process	STP 21-I-MQS
03-9001.14-0002	Motivate Subordinates to Accomplish Unit	STP 21-II-MQS
03-9001.14-0002	Missions	OTT ZT-II-WQO
	WISSIGNS	STP 21-I-MQS
04-5030.00-2006	Supervise Unit Response to a Chemical or	STP 21-II-MQS
	Biological Attack	
		STP 21-I-MQS
04-5030.00-2007	Supervise Unit Response to Nuclear Attack or	STP 21-II-MQS
	Radiological Hazard	
		STP 21-I-MQS
052-196-3065	PREPARE A ROUTE RECONNAISSANCE	STP 21-24-SMCT
	OVERLAY	0.75 0.4 0.4 0.4 0.7
071-326-0515	SELECT A MOVEMENT ROUTE USING A	STP 21-24-SMCT
074 000 0040/010\	MAP CONDUCT A TACTICAL ROAD MARCH	STP 21-24-SMCT
071-326-3013(SL3) 071-326-5805(SL3)	Conduct a Route Reconnaissance Mission	STP 21-24-SMCT STP 21-24-SMCT
071-329-1006(SL1)	Navigate from One Point on the Ground to	STP 21-1-SMCT
071-323-1000(SE1)	Another Point While Dismounted	311 21-1-3W01
071-329-1019(SL2)	Use a Map Overlay	STP 21-24-SMCT
071-329-1030(SL1)	Navigate from One Point on the Ground to	STP 21-1-SMCT
,	Another Point While Mounted	
071-331-0820	ANALYZE TERRAIN	STP 21-24-SMCT
071-332-5000(SL3)	Prepare an Operation Overlay	STP 21-24-SMCT
071-332-5021(SL3)	Prepare a Situation Map	STP 21-24-SMCT
301-371-1000(SL1)	REPORT INTELLIGENCE INFORMATION	STP 21-1-SMCT
301-371-1050(SL1)	IMPLEMENT OPERATIONS SECURITY	STP 21-1-SMCT
444 004 4040	(OPSEC) MEASURES	070 04 04 04407
441-091-1040	VISUALLY IDENTIFY THREAT AIRCRAFT	STP 21-24-SMCT
441-091-3000(SL3)	Supervise the Implementation of Air Defense	STP 21-24-SMCT
551 701 2050	Measures DIRECT CONVOY DEFENSE OPERATIONS	STP 21-24-SMCT
551-721-3352 551-721-3359	DIRECT CONVOY DEFENSE OPERATIONS PREPARE A STRIP MAP	STP 21-24-SMCT STP 21-24-SMCT
551-721-3339 551-721-4326(SL4)	PERFORM DUTIES AS CONVOY	STP 21-24-SMCT
331 121-4320(SL4)	COMMANDER	GII ZI-ZT-ONICI
551-88M-0001(SL3)	Lead a Convoy Serial/March Unit	STP 21-24-SMCT
805C-PAD-2060(SL2	Report Casualties	STP 21-24-SMCT
`	•	

Task Number	Task Title	References
850-001-2000(SL2)	Employ Accident Prevention Measures and Risk Mgt Process	STP 21-24-SMCT
850-001-3001(SL3)	Control Mission Safety Hazard	STP 21-24-SMCT
850-001-4001(SL4)	Integrate Risk Mgt Into Platoon	STP 21-24-SMCT
O4-3303.02-0040	Navigate with a Compass and Map	STP 21-II-MQS
		STP 21-I-MQS
S1-9011.07-0001	Describe the Brigade Fight	STP 21-II-MQS
		STP 21-I-MQS
S1-9060.00-3000	Conduct Company and Battalion Operations According to the Laws of War	STP 21-II-MQS
	-	STP 21-I-MQS

### SUPPORTING COLLECTIVE TASKS: NONE

#### **OPFOR TASKS AND STANDARDS**

TASK: Disrupt Enemy Movement and Operations Using Tactical Nuclear Weapons (34-OPFOR-1002)

**CONDITION:** Orders have been received to use tactical nuclear weapons in the enemy's rear. Key locations have been identified.

**STANDARD:** Tactical nuclear missiles were delivered on target. Movement of equipment and supplies was disrupted or delayed to forward areas. Enemy equipment and supplies were destroyed. A high rate of nuclear casualties was inflicted among enemy troops.

TASK: Conduct Aerial Reconnaissance (34-OPFOR-1007)

**CONDITION:** OPFOR HQ requires intelligence on the location and identification of enemy elements. Aircraft is dispatched to take photographs and conduct a visual inspection of enemy area.

**STANDARD:** Located and photographed enemy positions in assigned sectors, to include: support and storage bases and command and control facilities. Visual checks were conducted when possible. The enemy was not engaged. Priority Intelligence Requests and other Information Requirements were reported to OPFOR HQ.

**TASK:** Disrupt Enemy Movement and Operations Using Persistent and Non-Persistent Chemical Weapons (34-OPFOR-1001)

**CONDITION:** Conventional artillery weapons or aircraft are available to deliver chemical weapons. Routes and key bases in the rear area have been selected.

**STANDARD:** Chemical agents were delivered into targeted areas. The movement of enemy supplies and equipment to forward areas was delayed by disrupting command and control systems. Enemy movement was successfully channeled into predesignated ambush areas. Enemy supplies and equipment were contaminated. A high rate of casualties were inflicted on enemy forces.

**TASK:** Conduct Electronic Warfare (34-OPFOR-1012)

**CONDITION:** OPFOR employs collection and direction finding assets (ground and air), to monitor and locate enemy forces.

**STANDARD:** The positions of enemy command, intelligence, and logistics units were located. The locations of the positions were forwarded to OPFOR headquarters. Jamming signals were used against enemy radio receivers. Enemy radio nets were monitored and all information of intelligence value was reported to OPFOR HQ.

TASK: Conduct Hasty Ambush (34-OPFOR-1003)

**CONDITION:** OPFOR element is moving in a concealed area when an enemy element is reported moving along an adjacent route.

**STANDARD:** The ambush site was prepared before the arrival of enemy element. The enemy force was surprised and casualties were inflicted within the designated kill zone. Delayed enemy march element from reaching its specified destination. Withdrew, on order, within two minutes of ambush initiation. Reported results of mission to headquarters.

TASK: Conduct Air Attacks (34-OPFOR-1006)

**CONDITION:** OPFOR elements in the rear area have forwarded the coordinates of enemy facilities/elements. OPFOR aircraft have been dispatched to attack enemy installations or convoys.

**STANDARD:** Support sites, command and control facilities, and/or convoys were located. Attack runs on designated targets were conducted. Enemy equipment, supplies, and vehicles were destroyed and enemy personnel were killed.

TASK: Conduct Sniper Operations (34-OPFOR-1005)

**CONDITION:** OPFOR element has received a sniper mission from headquarters. Snipers are assigned missions in the enemy rear area along major supply routes and near support sites.

**STANDARD:** Infiltrated enemy area of operations and set up a well concealed location. Vehicle drivers or personnel on foot were engaged with short bursts of semiautomatic fire. Selected targets were killed or wounded. Prevented position from being discovered and evacuated the area without being detected. Results of the operation were reported to OPFOR headquarters.

TASK: Conduct Raid (34-OPFOR-1009)

**CONDITION:** OPFOR element has occupied an objective rally point and has orders to conduct a raid on a rear area base.

**STANDARD:** Enemy forces were surprised. Assaulted enemy support base and accomplished assigned tasks. Specified equipment and supplies were destroyed. Decisive engagement was avoided. All personnel were withdrawn from the area within the prescribed time. The collected intelligence data satisfied the Priority Intelligence Requirements.

**ELEMENTS: SVC SPT PLT HQ** 

CE/IEW MAINT PLT HQ ANAL & CTRL ELEM HQ COMPANY HEADQUARTERS

TASK: Conduct Troop-Leading Procedures (17-3-0065.34-0001)

ITERATION: 1 2 3 4 5 M (Circle)

COMMANDER/LEADER ASSESSMENT: T P U (Circle)

**CONDITIONS:** The platoon has received an OPORD/FRAGO/WARNO from the commander. It has a map with overlays, graphic control measures and applicable standing operating procedures. The order specifies the time of movement and describes the enemy situation. The platoon has conducted linkup with any attachments. Time is available to conduct troop-leading procedures. Some iterations of this task should be performed in MOPP4.

**TASK STANDARDS:** The platoon was prepared to move by the time specified in the order with operational weapons, equipment, and basic load of supplies as specified by the order/platoon leader. All personnel could explain the higher unit mission, the higher commander's intent, the platoon mission, and their specific tasks and duties to support the mission. All attachments were received, briefed, and inspected.

TASK STEPS AND PERFORMANCE MEASURES	GO	NO-GO
NOTE: The format used in this training and evaluation outline (T&EO) to outline task steps and performance measures parallels the eight steps of troop-leading procedures. Steps are generally conducted concurrently rather than sequentially. In addition, troop-leading procedures must be adapted to the factors of mission, enemy, troops, terrain, time available, and civilian considerations (METT-TC) that affect the platoon's area of operations, especially the time available for planning and preparation. The platoon leader may have to abbreviate, combine, or even eliminate steps as the situation dictates.		
Although the platoon leader holds ultimate responsibility for troop-leading procedures, the platoon sergeant (PSG) assists with and/or conducts many activities within the process.		
* 1. Platoon leader/PSG receives and analyzes the mission.  a. Receives the mission from the commander.  (1) Obtains clarification of all aspects of mission from the commander (commander's intent/implied tasks).  (2) Coordinates with higher headquarters, adjacent units, and combat support elements (including sensor support).  (3) Disseminates all pertinent information contained in the WARNO, and/or disseminates initial WARNO as quickly as possible.  b. Analyzes the mission.  (1) Conducts initial METT-TC analysis, focusing on mission and time requirements.  NOTE: Refer to performance measure 3b for details of METT-TC analysis.  (2) Develops reverse planning schedule to ensure all tasks can be accomplished.  NOTE: Platoon leader/PSG use approximately 1/3 of available time for planning, to include issuing the OPORD. They allocate the remaining 2/3 time to vehicle commanders to plan and prepare for the upcoming mission.		

TASK STEPS AND PERFORMANCE MEASURES	GO	NO-GO
* 2. Platoon leader/PSG/section leaders issue the WARNO(s), including, at a minimum, the following information:  NOTE: The platoon leader or PSG issues the initial WARNO as soon as possible after receiving the mission so vehicle commanders/section leaders can start their planning and preparation. He issues subsequent WARNOs as more information becomes available or as the situation changes.  a. Task organization of the platoon; b. Situation; c. Operational graphics; d. Time and nature of the operation; e. Intelligence/human intelligence objectives; f. The earliest time of movement; g. The time and place the OPORD will be issued; h. Delegation/assignment of preparatory tasks to the platoon leader, PSG, vehicle commanders, and section leaders. These include, but are not limited to, the following; (1) Graphics production. (2) Development of terrain model. (3) Coordination requirements. (4) Combat service support requirements. (5) Precombat checks and inspections.		
* 3. Platoon leader makes a tentative plan.  NOTE: The scope of the platoon leader's activities in this troop-leading step is directly affected by the amount of detail and instruction in the commander's OPORD. The OPORD normally will specify the platoon plan and maneuver requirements. The platoon leader is then responsible for analyzing the commander's plan and scheme of maneuver and adapting them to the platoon level. However, the platoon leader must be prepared to develop his plan with a minimum of information and direction from the commander. This involves a detailed METT-TC analysis (as outlined in performance measure 3b of this T&EO) and development of platoon tasks and courses of action (COA).  a. If the commander's OPORD specifies the platoon plan, reviews and		
analyzes platoon tasks as developed in the commander's scheme of maneuver.  (1) Reviews the platoon's role in the scheme of maneuver in relation to the factors of METT-TC.  (2) Identifies critical METT-TC considerations that affect the platoon plan.  NOTE: These considerations may have been addressed in the OPORD.  (3) Based on METT-TC considerations, identifies deficiencies and/or issues in the plan and reports them to the commander.  (4) Adjusts reverse planning schedule as required.		
OR		
<ul> <li>b. If the commander's OPORD does not provide a detailed platoon plan/scheme of maneuver and time is available, conducts a detailed METT-TC analysis.</li> <li>(1) Platoon leader performs mission analysis and identifies the following: <ul> <li>(a) Mission and intent of the commander two levels up;</li> <li>(b) Specified tasks;</li> <li>(c) Implied tasks.</li> </ul> </li> </ul>		

TASK STEPS AND PERFORMANCE MEASURES	GO	NO-GO
(2) Platoon leader performs enemy analysis and identifies the following:		
(a) Current and/or probable enemy locations;		
(b) Enemy's composition and capabilities;		
(c) Enemy's most probable COA.		
(3) Platoon leader performs terrain and weather analysis and identifies the		
following:		
(a) Location of all existing and reinforcing obstacles and determines how they will affect maneuver and how the platoon can use them		
to its advantage;		
( b) Most likely locations for enemy-emplaced obstacles and		
determines how the platoon can maneuver around or breach		
them;		
(c) Most advantageous avenues of approach for both the enemy and		
the platoon;		
<ul> <li>( d) Key terrain and determines how it can be used by the platoon to support the mission;</li> </ul>		
(e) Positions from which enemy can observe and engage platoon;		
(f) Positions from which the platoon can effectively observe and		
engage the enemy;		
(g) Routes and natural firing positions within area of operations that		
offer effective cover and concealment;  ( h) Effects of current and expected weather on smoke or nuclear,		
biological, and chemical operations.		
(i) Effects of recent weather conditions on the area of operations;		
(i) Effects of weather and light conditions on future operations,		
including effects on personnel, equipment, and vehicles.		
(4) Platoon leader performs personnel and equipment analysis and		
identifies the following:		
( a) Platoon's supply status (ammunition, fuel, and other necessary items);		
(b) Present condition of vehicles, equipment, and personnel;		
(c) Present state of training and morale of the platoon;		
(d) Amount of sleep personnel have had or will be able to get prior to		
the mission;		
<ul> <li>(e) Attachments that the platoon has and/or needs to accomplish the mission.</li> </ul>		
(5) Platoon leader performs time analysis and identifies the following:		
(a) Movement times and other milestones specified in the		
WARNO/OPORD/FRAGO, including likely times the enemy may		
conduct operations;		
(b) Effects of weather on movement times;		
(c) Effects of nuclear, biological, and chemical operations on		
movement times;		
(d) Priorities of work the platoon can accomplish in the time available		
prior to start of the mission;		
(e) A revised time line that will enable the platoon to accomplish all		
necessary tasks.		
NOTE: The platoon leader uses backward planning to refine the tentative time line.		
c. Incorporates products developed in the intelligence preparation of the		
battlefield process into the METT-TC analysis.		
•	•	

TASK STEPS AND PERFORMANCE MEASURES	GO	NO-GO
d. Using results of the METT-TC analysis and intelligence preparation of the battlefield process, develops one or more platoon COAs that address all specified, implied, and essential tasks.		
NOTE: COAs are developed and presented using the OPORD format.  e. Identifies reconnaissance requirements.		
f. Identifies additional coordination requirements. g. Evaluates advantages and disadvantages of each COA and makes		
tentative selection of most favorable COA.  NOTE: Final selection of the COA to be used in the operation is made when the		
platoon leader completes his plan. Refer to task step 6 of this T&EO.  h. Adjusts reverse planning schedule as required to incorporate the selected COA.		
* 4. Platoon leader/PSG initiates movement (in accordance with the WARNO/OPORD/FRAGO and/or unit SOP).		
<ul><li>a. Directs platoon to assume the appropriate readiness condition level.</li><li>b. Dispatches quartering party, as necessary.</li></ul>		
<ul><li>c. Directs platoon to begin priorities of work.</li><li>d. Designates a leader to conduct a time-distance check of the route to the start point.</li></ul>		
e. Positions the platoon in an advantageous location to prepare for the upcoming mission.		
<ol> <li>Platoon conducts reconnaissance.</li> <li>Conducts ground, air, or map reconnaissance in accordance with METT-TC.</li> </ol>		
NOTE: At a minimum, platoon leader and other leaders conduct a map reconnaissance focusing on terrain analysis.		
<ul> <li>b. Confirms the initial march route to the line of departure, start point, or initial positions; if possible, checks some of the area beyond the line of departure.</li> <li>c. Platoon leader/PSG adjusts the tentative plan based on results of the reconnaissance.</li> </ul>		
* 6. Platoon leader completes the plan.     a. Selects best available COA based on METT-TC analysis and		
reconnaissance.  b. Completes details of how the platoon will accomplish each task.		
c. Develops platoon graphics to further define his area of responsibility and to aid in command and control of the platoon, as necessary.		
d. Integrates the fire support plan into platoon operations to support the scheme of maneuver.		
<ul><li>e. Develops a communications plan.</li><li>f. Integrates combat support and combat service support elements into the</li></ul>		
plan. g. Based on information from the commander and subsequent		
reconnaissance, continues to update the plan and ensures the plan complies with the commander's OPORD/FRAGO.		
* 7. Platoon leader and PSG issue the order.  NOTE: Units may wish to develop an OPORD checklist to allow a detailed evaluation of this leader task step. Refer to FM 17-15 or SOP for items that can be included in such a checklist.		
<ul><li>a. Use the five-paragraph OPORD format.</li><li>b. Depending on METT-TC factors, use one of the following methods to enhance understanding of the order:</li></ul>		

TASK STEPS AND PERFORMANCE MEASURES	GO	NO-GO
<ul> <li>(1) Issue order from a vantage point overlooking the actual terrain to be used for the mission;</li> <li>(2) Issue order using a terrain model that depicts the area of operations;</li> <li>(3) Issue order using sketches/drawings to help illustrate the plan;</li> <li>(4) Issue order using a map and overlay.</li> </ul>		
<ul> <li>c. Ensure vehicle commanders/section leaders have posted all overlays on their maps and that overlays match the platoon leader's overlay.</li> <li>d. Ensure vehicle commanders/section leaders understand the intent of the commander two levels up.</li> <li>e. Ensure vehicle commanders/section leaders understand the enemy and friendly situations as well as all tasks for which they are responsible.</li> <li>f. Use confirmation briefings to ensure vehicle commanders understand the order.</li> </ul>		
<ul> <li>* 8. Platoon leader/PSG/vehicle commanders supervise and refine platoon preparations.</li> <li>NOTE: The activities covered in this task step begin immediately upon receipt of the OPORD and continue concurrently with the other troop-leading steps.</li> </ul>		
<ul> <li>a. Vehicle commanders brief crews on the platoon mission based on platoon leader's OPORD.</li> <li>b. Platoon leader conducts back briefs and rehearsals.</li> <li>(1) Conducts crew back briefs to ensure all crewmen have been briefed by their vehicle commander and each crew's plan complies with the platoon leader's concept of the operation.</li> <li>(2) Conducts a platoon rehearsal (full-force or reduced-force, depending on available time and resources) based on the following criteria: <ul> <li>(a) Rehearsals can be conducted on the actual terrain to be used in the operation or by means of a terrain model, sand table, rock drill, or map;</li> <li>(b) Rehearsals include any attachments and integrate combat support/combat service support elements;</li> <li>(c) At a minimum, rehearsals cover key events such as actions on expected contact and actions at the objective.</li> </ul> </li> <li>c. PSG directs and supervises resupply operations.</li> <li>d. Vehicle commanders supervise each crew's precombat checks. Checks include, but are not limited to, the following:</li> <li>(1) Before-operations preventive maintenance checks and services are conducted for vehicles, weapon systems, communications, and nuclear, biological, and chemical equipment;</li> <li>(2) Preventive maintenance checks and services deficiencies are reported to maintenance and/or repaired, if possible;</li> <li>(3) Prefire checks are conducted for all weapon systems;</li> <li>(4) Weapon systems are boresighted, if applicable;</li> <li>(5) Machine guns are test-fired, if possible;</li> <li>(6) Each vehicle is loaded IAW the unit load plan/unit SOP;</li> <li>(7) All required items are resupplied, including the following;</li> <li>(a) Rations.</li> <li>(b) Water.</li> </ul>		
<ul> <li>( c) Petroleum, oils, and lubricants.</li> <li>( d) Ammunition and pyrotechnics.</li> <li>( e) Batteries for all equipment.</li> <li>(8) If METT-TC allows, vehicles are camouflaged to match the area of operations;</li> </ul>		

TASK STEPS AND PERFORMANCE MEASURES	GO	NO-GO
<ul> <li>(9) Platoon members are in correct uniform;</li> <li>(10) Each soldier's knowledge of the plan is tested to ensure he knows the commander's and platoon leader's intent;</li> <li>(11) Status of precombat checks is reported to the PSG.</li> <li>e. Platoon leader/PSG/designated representatives conduct precombat inspection to ensure crews have completed all required precombat checks.</li> <li>(1) PSG identifies key inspection areas/items (based on METT-TC) and develops precombat inspection plan.</li> <li>(2) Platoon leader/PSG assign areas of responsibility for the precombat inspection.</li> <li>(3) PSG determines time line for precombat inspection requirements.</li> <li>(4) PSG/designated representatives inspect required areas/items to ensure they are present, functional, clean, and/or complete.</li> <li>(5) Platoon leader inspects selected areas/items to ensure they are present, functional, clean, and/or complete.</li> <li>(6) Platoon leader tests soldiers'/leaders' knowledge of the mission.</li> <li>f. Platoon leader/PSG continue to supervise and refine throughout execution of the operation.</li> <li>(1) Upon receipt of a FRAGO from higher headquarters, continue to execute the mission, making any adjustments as directed in the FRAGO.</li> </ul>		
(2) Upon change of mission, conduct troop-leading procedures and execute new mission.		

TASK PERFORMANCE / EVALUATION SUMMARY BLOCK							
ITERATION 1 2 3 4 5 M TOTAL							
TOTAL TASK STEPS EVALUATED							
TOTAL TASK STEPS "GO"							
TRAINING STATUS "GO"/"NO-GO"							

<sup>&</sup>quot;\*" indicates a leader task step.

Task Number	Task Title	References
01-5700.02-0001	Enforce Platoon and Company Communications Security Measures	STP 21-II-MQS
	Communications Costainly measures	STP 21-I-MQS
01-7200.75-0100	Conduct Convoy Operations	STP 21-II-MQS
	• •	STP 21-I-MQS
01-7300.75-0500	Plan Convoy Operations	STP 21-II-MQS
		STP 21-I-MQS
01-9001.17-0002	Develop a Cohesive Platoon Sized Organization	STP 21-II-MQS
	· ·	STP 21-I-MQS
01-9001.19-0001	Take Charge of a Platoon or Equivalent Organization	STP 21-II-MQS
	-	STP 21-I-MQS

Tools November	Table Title	Defenences
Task Number	Task Title	References
01-9017.02-0002	Conduct a Battle Analysis	STP 21-II-MQS
02 0170 01 1005	Dorform Wortime Strongth Associating at Unit	STP 21-I-MQS
03-0170.01-1005	Perform Wartime Strength Accounting at Unit Level	STP 21-II-MQS
02 0004 44 0002	Establish a Desitive Command Climate	STP 21-I-MQS
03-9001.11-0002	Establish a Positive Command Climate	STP 21-II-MQS STP 21-I-MQS
03-9001.12-0002	Communicate Effectively	STP 21-II-MQS
03-9001.12-0002	Communicate Effectively	STP 21-II-MQS
03-9001.14-0002	Motivate Subordinates to Accomplish Unit	STP 21-II-MQS
03-9001.14-0002	Missions	STP 21-II-MQS
03-9001.16-0002	Develop Subordinate Leaders in a Platoon or	STP 21-II-MQS
03-9001.10-0002	Equivalent Sized Organization	
02 0002 02 0001	Managa Assidant Diak in Unit Operations	STP 21-I-MQS
03-9003.02-0001	Manage Accident Risk in Unit Operations	STP 21-II-MQS STP 21-I-MQS
03-9003.03-0001	Supervise the Management of Accident Risk	STP 21-II-MQS
03-9003.03-0001	in Unit Operations	
04 0000 00 0044	Decrease Distance on Commence Combet Ondone	STP 21-I-MQS
04-3303.02-0014	Prepare Platoon or Company Combat Orders	STP 21-II-MQS
04-3303.02-0037	Navigate While Mounted	STP 21-I-MQS STP 21-II-MQS
04-3303.02-0037	Navigate Wrille Mounted	STP 21-II-MQS
04-5030.00-2006	Supervise Unit Response to a Chemical or	STP 21-II-MQS
04-3030.00-2006	Biological Attack	
0.4. 5000.00.0007	O : 11 " D	STP 21-I-MQS
04-5030.00-2007	Supervise Unit Response to Nuclear Attack or Radiological Hazard	STP 21-II-MQS
		STP 21-I-MQS
04-5030.00-2008	Prepare and Submit Nuclear, Biological, or Chemical 1 Report	STP 21-II-MQS
		STP 21-I-MQS
04-5030.00-2013	Implement Mission-Oriented Protective Posture Based on Threat or Direction	STP 21-II-MQS
		STP 21-I-MQS
04-5030.00-2017	Prepare for Nuclear, Biological, or Chemical Attack	STP 21-II-MQS
		STP 21-I-MQS
850-001-2000(SL2)	Employ Accident Prevention Measures and Risk Mgt Process	STP 21-24-SMCT
850-001-3001(SL3)	Control Mission Safety Hazard	STP 21-24-SMCT
850-001-4001(SL4)	Integrate Risk Mgt Into Platoon	STP 21-24-SMCT
O4-3303.02-0040	Navigate with a Compass and Map	STP 21-II-MQS
		STP 21-I-MQS
S1-9011.07-0001	Describe the Brigade Fight	STP 21-II-MQS
		STP 21-I-MQS
S3-9001.18-0002	Minimize Combat Stress	STP 21-II-MQS
00 0000 00 1000		STP 21-I-MQS
S3-9060.00-1000	Conduct Small Unit Combat Operations According to the Law of War	STP 21-II-MQS
		STP 21-I-MQS

## SUPPORTING COLLECTIVE TASKS: NONE

#### **OPFOR TASKS AND STANDARDS**

TASK: Conduct Aerial Reconnaissance (34-OPFOR-1007)

**CONDITION:** OPFOR HQ requires intelligence on the location and identification of enemy elements. Aircraft is dispatched to take photographs and conduct a visual inspection of enemy area.

**STANDARD:** Located and photographed enemy positions in assigned sectors, to include: support and storage bases and command and control facilities. Visual checks were conducted when possible. The enemy was not engaged. Priority Intelligence Requests and other Information Requirements were reported to OPFOR HQ.

TASK: Conduct Air Attacks (34-OPFOR-1006)

**CONDITION:** OPFOR elements in the rear area have forwarded the coordinates of enemy facilities/elements. OPFOR aircraft have been dispatched to attack enemy installations or convoys.

**STANDARD:** Support sites, command and control facilities, and/or convoys were located. Attack runs on designated targets were conducted. Enemy equipment, supplies, and vehicles were destroyed and enemy personnel were killed.

**ELEMENT: COMMAND SECTION** 

**TASK:** Develop the Commander's Estimate (34-1-0001)

(FM 100-5) (FM 101-5) (FM 34-10) (FM 6-20-1) (FM 6-71) (FM 71-3)

**ITERATION:** 1 2 3 4 5 M (Circle)

COMMANDER/LEADER ASSESSMENT: T P U (Circle)

**CONDITIONS:** The battalion is deployed and preparing for combat operations. The military intelligence battalion is conducting parallel planning in conjunction with the supported maneuver force. The military decision making process is being used. Each staff element is developing their estimates and providing continuous input for the commander's estimate throughout the planning process. Some iterations of this task should be performed in MOPP4.

**TASK STANDARDS:** As a part of the military decision making process, the commander formalized the results of his and the staffs analysis, and selected a Course of Action (COA) that provided the best means of providing fires to the supported force in achieving its mission. The commander's estimate, whether written or verbal, contained the necessary elements as outlined in FM 101-5 and the unit tactical standing operating procedures.

TASK STEPS AND PERFORMANCE MEASURES	GO	NO-GO
* 1. Ensure the estimate provides the battalion's restated mission.		
* 2. Ensure the estimate provides the commander's intent for military intelligence missions.		
* 3. Ensure the estimate provides detailed staff planning guidance and relevant information for the staff to formulate feasible COAs.		
* 4. Ensure the estimate identifies a COA or COAs for war gaming.		
* 5. Ensure the estimate provides the commander's independent assessment of the war game and COA he considers most feasible for MI support.		
<ul> <li>* 6. Ensure the estimate provides the selected COA chosen by the commander based on his analysis and staff recommendations.</li> <li>a. The estimate contains the COA that offers the highest probability in accomplishing the battalion mission.</li> <li>b. The estimate refines the selected COA information into a clear, concise statement that includes his intent, concept of operations, additional fires needed for operations, degree of risk willing to accept, and other information relevant for the staff to finalize the military intelligence support plan.</li> </ul>		

TASK PERFORMANCE / EVALUATION SUMMARY BLOCK							
ITERATION 1 2 3 4 5 M TOTAL							TOTAL
TOTAL TASK STEPS EVALUATED							
TOTAL TASK STEPS "GO"							
TRAINING STATUS "GO"/"NO-GO"							

<sup>&</sup>quot;\*" indicates a leader task step.

## SUPPORTING INDIVIDUAL TASKS: NONE

### SUPPORTING COLLECTIVE TASKS: NONE

## **OPFOR TASKS AND STANDARDS**

TASK: Conduct Air Attacks (34-OPFOR-1006)

**CONDITION:** OPFOR elements in the rear area have forwarded the coordinates of enemy facilities/elements. OPFOR aircraft have been dispatched to attack enemy installations or convoys.

**STANDARD:** Support sites, command and control facilities, and/or convoys were located. Attack runs on designated targets were conducted. Enemy equipment, supplies, and vehicles were destroyed and enemy personnel were killed.

**ELEMENTS: COMMAND SECTION** 

CE OPS SECTION C-E OPS SECTION

**TASK:** Develop the Battalion Communications Plan (34-1-0002)

(<u>FM 101-5</u>) (FM 100-5) (FM 34-10)

(FM 6-20-1) (FM 6-60)

ITERATION: 1 2 3 4 5 M (Circle)

COMMANDER/LEADER ASSESSMENT: T P U (Circle)

**CONDITIONS:** The battalion is conducting combat operations or combat is imminent. The supported unit and/or force military intelligence headquarters OPORD/OPLAN, to include the signal annex, has been received. The battalion communications and electronics staff officer participated in the battalion military decision making process. The operations section is gathering the staff's input to prepare the military intelligence support plan. Some iterations of this task should be performed in MOPP4.

**TASK STANDARDS:** The communications plan addressed all aspects of communications operations not contained in the unit tactical standing operating procedures. It afforded the commander and staff full command and control of battalion operations throughout the mission. The plan was prepared in accordance with FM 101-5, the tactical standing operating procedures, and the battalion commander's guidance.

TASK STEPS AND PERFORMANCE MEASURES	GO	NO-GO
<ul> <li>* 1. The communications officer provides/derives the command and control information in the military decision making process.</li> <li>a. Identifies and provides retransmission sites for information and radio operation.</li> <li>b. States the battalion's allocation of voice and digital communications frequencies based on operational requirement.</li> <li>c. Determines communications security and signal security requirements.</li> <li>d. Provides advice on proposed locations of command posts and subordinate units from a communications stand point.</li> <li>e. Determines requirements for additional communications assets in support of the battalion mission.</li> </ul>		
f. Provides LAN/WAN network configuration data.		
* 2. The communications officer prepares the communications estimate.  a. Ensures it addresses current communications status of the battalion, such as:		
<ul><li>(1) Secure and non-secure radio communications;</li><li>(2) Retransmission capability;</li><li>(3) Land-line requirements;</li></ul>		
<ul><li>(4) Satellite communications.</li><li>(5) LAN/WAN networks.</li></ul>		
<ul> <li>Addresses communications requirements for command posts.</li> </ul>		
c. Addresses signal operating instructions information.		
<ul> <li>d. Addresses availability of communications personnel.</li> <li>e. Addresses communications constraints (i.e., ranges, frequency ranges, dead spaces, atmospheric conditions, etc.).</li> </ul>		
f. Addresses retransmission status (i.e., positioning, serviceability, etc,).		
g. States the assessment of the communications and signal capability to support the battalion's mission.		

TASK STEPS AND PERFORMANCE MEASURES	GO	NO-GO
<ol> <li>Prepare Paragraph 5b, Signal, and the Signal Annex H (if necessary) to the military intelligence operations plan/order.         <ul> <li>a. List locations of retransmission stations.</li> <li>b. Provide index of effective signal operating instructions.</li> <li>c. Address courier schedule.</li> <li>d. Address special communications instructions not in the unit tactical standing operating procedures.</li> <li>e. Address electronic cryptographic coordination instructions.</li> </ul> </li> </ol>		
* 4. Provide necessary signal overlays (i.e., network, area coverage, dead space, etc.) as part of the plan.		
* 5. Provide plan to the S3 for approval and incorporation into the military intelligence support plan.		
* 6. Ensure the communications and electronics plan is rehearsed as a part of the overall military intelligence support plan for integration and synchronization with other battlefield operating systems and necessary adjustments are made.		

TASK PERFORMANCE / EVALUATION SUMMARY BLOCK							
ITERATION	1	2	3	4	5	M	TOTAL
TOTAL TASK STEPS EVALUATED							
TOTAL TASK STEPS "GO"							
TRAINING STATUS "GO"/"NO-GO"							

<sup>&</sup>quot;\*" indicates a leader task step.

Task Number	Task Title	References
01-3303.03-0013	Prepare Battalion Combat Orders	STP 21-II-MQS
		STP 21-I-MQS
01-9001.19-0002	Take Charge of a Company, Staff Section, or Equivalent Sized Organization	STP 21-II-MQS
		STP 21-I-MQS
01-9007.01-0130	Write to Persuade a Decision Maker to Choose a Course of Action	STP 21-II-MQS
		STP 21-I-MQS
01-9007.01-0250	Brief to Inform, Persuade, or Direct	STP 21-II-MQS
		STP 21-I-MQS
03-9001.10-0003	Apply the Ethical Decision-Making Process	STP 21-II-MQS
		STP 21-I-MQS
03-9001.12-0003	Communicate Effectively as a Commander or Staff Officer	STP 21-II-MQS
		STP 21-I-MQS
03-9001.13-0001	Solve Problems Using the Military Problem Solving Process	STP 21-II-MQS
	3	STP 21-I-MQS
04-9007.01-0220	Write to Inform or Direct	STP 21-II-MQS
		STP 21-I-MQS
850-001-2000(SL2)	Employ Accident Prevention Measures and Risk Mgt Process	STP 21-24-SMCT

Task Number	Task Title	References
850-001-3001(SL3)	Control Mission Safety Hazard	STP 21-24-SMCT
850-001-4001(SL4)	Integrate Risk Mgt Into Platoon	STP 21-24-SMCT

SUPPORTING COLLECTIVE TASKS: NONE

### **OPFOR TASKS AND STANDARDS**

TASK: Conduct Air Attacks (34-OPFOR-1006)

**CONDITION:** OPFOR elements in the rear area have forwarded the coordinates of enemy facilities/elements. OPFOR aircraft have been dispatched to attack enemy installations or convoys.

**STANDARD:** Support sites, command and control facilities, and/or convoys were located. Attack runs on designated targets were conducted. Enemy equipment, supplies, and vehicles were destroyed and enemy personnel were killed.

**TASK:** Disrupt Enemy Movement and Operations Using Persistent and Non-Persistent Chemical Weapons (34-OPFOR-1001)

**CONDITION:** Conventional artillery weapons or aircraft are available to deliver chemical weapons. Routes and key bases in the rear area have been selected.

**STANDARD:** Chemical agents were delivered into targeted areas. The movement of enemy supplies and equipment to forward areas was delayed by disrupting command and control systems. Enemy movement was successfully channeled into predesignated ambush areas. Enemy supplies and equipment were contaminated. A high rate of casualties were inflicted on enemy forces.

**ELEMENTS**: S2 SECTION

S3 SECTION COMMAND SECTION

**TASK:** Establish and Maintain Situational Awareness within the MI Battalion (34-1-0003) (FM 34-10) (FM 100-5) (FM 101-5) (FM 34-130) (FM 6-20-1) (FM 6-60)

ITERATION: 1 2 3 4 5 M (Circle)

COMMANDER/LEADER ASSESSMENT: T P U (Circle)

**CONDITIONS:** The battalion has deployed in support of combat operations. Headquarters and headquarters operations company has been task organized to form the battalion tactical operations center and trains. The tactical operations center and administration and logistics center are established in accordance with the unit tactical operating procedures and mission, enemy, terrain, troops-time and civilian considerations. Status reports and other tactical information are received from higher, supported, organic, attached, and reinforcing units on a regular and continuous basis during planning, preparation, and execution of combat operations. Some iterations of this task should be performed in MOPP4.

**TASK STANDARDS:** The battalion staff conducted tactical information management and battle tracking by means of automation and manual capabilities. The information was current and accurate. It allowed the battalion commander and other key leaders to make informed decisions for precise execution of courses of action and reduced risk and uncertainties throughout the operation.

TASK STEPS AND PERFORMANCE MEASURES	GO	NO-GO
<ul> <li>* 1. As the tactical operation center's information manager, the S3:</li> <li>a. Facilitates the flow of information and communications among the staff, higher, supporting, supported, and subordinate units.</li> <li>b. Outlines and monitors the performance and responsibilities of the staff in processing mission information, preparation status, and the commander's information requirements.</li> <li>c. Establishes and enforces timelines.</li> <li>d. Ensures each staff officer disseminates relevant information to other staff members.</li> <li>e. Identifies information gaps and directs actions to fill them.</li> <li>f. Appraises completeness of information.</li> <li>g. Establishes a system to keep the battalion commander informed.</li> <li>h. Ensures tactical information is displayed in an organized and logical manner which does not require explanation when viewed.</li> </ul>		
<ul> <li>* 2. The S3 ensures operational information is communicated among the staff continuously, especially during shift changes, for example: <ul> <li>a. Enemy activities;</li> <li>b. Current friendly operations;</li> <li>c. Status of subordinate units;</li> <li>d. On going staff actions that must be monitored, tracked, and completed;</li> <li>e. Planning for future missions.</li> </ul> </li> </ul>		
<ul> <li>* 3. The S3 ensures the tactical operations center position prior to mission execution to:</li> <li>a. Collect, analyze, and pass critical information.</li> <li>b. Maintain communications with higher, adjacent, supported, and subordinate units.</li> </ul>		

TASK STEPS AND PERFORMANCE MEASURES	GO	NO-GO
<ul> <li>c. Receive and disseminate situation updates during transition from the preparation phase to mission execution.</li> <li>d. Supervise and manage the operations and monitoring of communications nets.</li> </ul>		
<ul> <li>* 4. The S3 ensures the battalion staff elements obtain and evaluate information, and update their products based on results of analyzed information.</li> <li>a. Focuses information collection according to the commander's critical information requirements.</li> <li>b. Provides updates to the battalion commander relative to staff functional areas.</li> <li>c. Continually coordinates with staff and external agencies to obtain and pass critical information.</li> </ul>		
<ul> <li>5. The operations section evaluates operational information, the current situation, and updates operational products. <ul> <li>a. The operations section evaluates information such as:</li> <li>(1) Changes to commander's guidance and its impact on the mission;</li> <li>(2) Information that confirms or refutes intelligence preparation of the battlefield information;</li> <li>(3) Vulnerabilities to enemy nuclear, biological, and chemical attacks;</li> <li>(4) Impacts of changes to the supported force plans on the military intelligence support plan;</li> <li>(5) Results of coordination of plans with the supported force and subordinate units;</li> <li>(6) Desired end state with what is achievable based on current battalion operational status and capabilities.</li> <li>b. Displays and updates operational products such as:</li> <li>(1) Situation map and overlays;</li> <li>(2) Status and location charts;</li> <li>(3) Synchronization and execution matrixes;</li> <li>(4) Current military intelligence operations estimate;</li> <li>(5) Operations journals and logs;</li> <li>(6) Support force OPORD/OPLAN.</li> </ul> </li> </ul>		
<ul> <li>6. The intelligence section evaluates intelligence information and the enemy situation, and updates intelligence products.</li> <li>a. Evaluations indicators of enemy intentions or reactions.</li> <li>b. Evaluates information which confirms or refutes intelligence preparation of the battlefield information relative to achieving the battalion commander's intent.</li> <li>c. Displays and updates intelligence product such as: <ul> <li>(1) Current intelligence estimate;</li> <li>(2) Enemy situation map and overlays;</li> <li>(3) Intelligence preparation of the battlefield products (modified combined obstacle overlay, doctrinal templates, etc.);</li> <li>(4) Intelligence database (enemy order of battle and automated intelligence files);</li> <li>(5) Intelligence journals and logs;</li> <li>(6) Collection plan.</li> </ul> </li> </ul>		

TASK PERFORMANCE / EVALUATION SUMMARY BLOCK							
ITERATION	1	2	3	4	5	M	TOTAL
TOTAL TASK STEPS EVALUATED							
TOTAL TASK STEPS "GO"							
TRAINING STATUS "GO"/"NO-GO"							

<sup>&</sup>quot;\*" indicates a leader task step.

Task Number	Task Title	References
01-3303.03-0013	Prepare Battalion Combat Orders	STP 21-II-MQS
		STP 21-I-MQS
01-9001.19-0002	Take Charge of a Company, Staff Section, or Equivalent Sized Organization	STP 21-II-MQS
		STP 21-I-MQS
01-9007.01-0130	Write to Persuade a Decision Maker to Choose a Course of Action	STP 21-II-MQS
		STP 21-I-MQS
01-9007.01-0250	Brief to Inform, Persuade, or Direct	STP 21-II-MQS
		STP 21-I-MQS
03-9001.10-0003	Apply the Ethical Decision-Making Process	STP 21-II-MQS
		STP 21-I-MQS
03-9001.10-0004	Apply the Ethical Decision-Making Process as a Commander or Staff Officer	STP 21-II-MQS
		STP 21-I-MQS
03-9001.12-0003	Communicate Effectively as a Commander or Staff Officer	STP 21-II-MQS
		STP 21-I-MQS
03-9001.13-0001	Solve Problems Using the Military Problem Solving Process	STP 21-II-MQS
	•	STP 21-I-MQS
04-9007.01-0220	Write to Inform or Direct	STP 21-II-MQS
		STP 21-I-MQS
850-001-2000(SL2)	Employ Accident Prevention Measures and Risk Mgt Process	STP 21-24-SMCT
850-001-3001(SL3)	Control Mission Safety Hazard	STP 21-24-SMCT
850-001-4001(SL4)	Integrate Risk Mgt Into Platoon	STP 21-24-SMCT

## SUPPORTING COLLECTIVE TASKS: NONE

## **OPFOR TASKS AND STANDARDS**

**TASK:** Conduct Air Attacks (34-OPFOR-1006)

**CONDITION:** OPFOR elements in the rear area have forwarded the coordinates of enemy facilities/elements. OPFOR aircraft have been dispatched to attack enemy installations or convoys.

**STANDARD:** Support sites, command and control facilities, and/or convoys were located. Attack runs on designated targets were conducted. Enemy equipment, supplies, and vehicles were destroyed and enemy personnel were killed.

**TASK:** Disrupt Enemy Movement and Operations Using Persistent and Non-Persistent Chemical Weapons (34-OPFOR-1001)

**CONDITION:** Conventional artillery weapons or aircraft are available to deliver chemical weapons. Routes and key bases in the rear area have been selected.

**STANDARD:** Chemical agents were delivered into targeted areas. The movement of enemy supplies and equipment to forward areas was delayed by disrupting command and control systems. Enemy movement was successfully channeled into predesignated ambush areas. Enemy supplies and equipment were contaminated. A high rate of casualties were inflicted on enemy forces.

TASK: Conduct Electronic Warfare (34-OPFOR-1012)

**CONDITION:** OPFOR employs collection and direction finding assets (ground and air), to monitor and locate enemy forces.

**STANDARD:** The positions of enemy command, intelligence, and logistics units were located. The locations of the positions were forwarded to OPFOR headquarters. Jamming signals were used against enemy radio receivers. Enemy radio nets were monitored and all information of intelligence value was reported to OPFOR HQ.

**ELEMENT: COMMAND SECTION** 

TASK: Establish and Maintain MI Situational Awareness (MI Commander) (34-1-0004)

(FM 100-15) (FM 101-5) (FM 6-20-1) (FM 6-20-30) (FM 6-60)

(FM 71-100) (FM 71-3)

**ITERATION:** 1 2 3 4 5 M (Circle)

COMMANDER/LEADER ASSESSMENT: T P U (Circle)

**CONDITIONS:** Military intelligence battalion units are operating in a joint and combined environment engaged in combat or under conditions when combat is imminent. Military intelligence and force command posts are operational and tactically deployed. The force headquarters has issued an initial WARNORD alerting subordinate elements to a new operation. Some iterations of this task should be performed in MOPP4.

**TASK STANDARDS:** The military intelligence commander received and disseminated current and accurate information from a variety of sources regardless of his location on the battlefield. Reports from subordinate, higher, supporting, supported, and adjacent staff sections and units was provided consistently and at specified intervals. By visualizing the situation quickly and accurately, the military intelligence commander made timely and appropriate decisions.

TASK STEPS AND PERFORMANCE MEASURES	GO	NO-GO
* 1. Designates the XO/S3 or other appropriate individual as the battalion tactical operations center information manager.		
<ul> <li>* 2. Prepares/updates the military intelligence commander's estimate of the situation.</li> <li>a. Analyzes mission, enemy, terrain, troops-time and civilian considerations factors, to include changes in mission, facts, assumptions, and the tactical situation.</li> <li>b. Draws on staff estimates with primary emphasis on the G3/G2's operations and intelligence estimates.</li> <li>c. Expands the scope of the operations estimate by assessing: <ul> <li>(1) Intangibles of training, leadership and morale.</li> <li>(2) Input from subordinate commanders.</li> <li>d. Analyzes all available information, to include risk factors, force protection requirements, and availability of resources.</li> <li>e. Confirms staff estimates (either mentally or in writing).</li> <li>f. Uses the military intelligence commander's estimate to provide the staff and subordinate units the MI commander's planning guidance.</li> </ul> </li> </ul>		
<ul> <li>* 3. Establishes clear, concise commander's critical information requirements, using the military intelligence commander's estimate as frame of reference to reduce uncertainties.</li> <li>a. Defines essential additional information to support mission planning preparation and execution, for example: <ul> <li>(1) Status of the enemy's capabilities; tactics, techniques, and procedures; and employment options.</li> <li>(2) Weather and terrain conditions.</li> <li>(3) Friendly force capabilities.</li> <li>b. Links commander's critical information requirements to current and future operations and insists on timely responses.</li> <li>c. Defines his commander's critical information requirements as soon as possible to focus the staff's collection effort.</li> </ul> </li> </ul>		

TASK STEPS AND PERFORMANCE MEASURES	GO	NO-GO
<ul> <li>* 4. Maintains continuous situational awareness of the friendly and enemy situation through:</li> <li>a. Personal observation of critical events and activities;</li> <li>b. Clear and concise spot and status reports;</li> <li>c. Frequent information updates from subordinate commanders and staff officers and higher and adjacent units.</li> </ul>		
<ul> <li>* 5. Focuses the efforts of subordinate units and staff members through effective communication of information. Uses the most effective means available, to include: <ul> <li>a. Face-to-face discussions, briefing, and rehearsals;</li> <li>b. Written, graphic, or verbal orders;</li> <li>c. Radio/wire transmissions;</li> <li>d. Liaison personnel.</li> </ul> </li> </ul>		
* 6. Ensures all information pertaining to mission planning, preparations, and execution is disseminates expeditiously in clear and sufficient detail.		
<ol><li>Supervises rehearsals and back briefs to ensure information and guidance are clearly understood by all concerned.</li></ol>		

TASK PERFORMANCE / EVALUATION SUMMARY BLOCK							
ITERATION	1	2	3	4	5	M	TOTAL
TOTAL TASK STEPS EVALUATED							
TOTAL TASK STEPS "GO"							
TRAINING STATUS "GO"/"NO-GO"							

<sup>&</sup>quot;\*" indicates a leader task step.

SUPPORTING INDIVIDUAL TASKS: NONE

SUPPORTING COLLECTIVE TASKS: NONE

### **OPFOR TASKS AND STANDARDS**

TASK: Conduct Air Attacks (34-OPFOR-1006)

**CONDITION:** OPFOR elements in the rear area have forwarded the coordinates of enemy facilities/elements. OPFOR aircraft have been dispatched to attack enemy installations or convoys.

**STANDARD:** Support sites, command and control facilities, and/or convoys were located. Attack runs on designated targets were conducted. Enemy equipment, supplies, and vehicles were destroyed and enemy personnel were killed.

**TASK:** Disrupt Enemy Movement and Operations Using Persistent and Non-Persistent Chemical Weapons (34-OPFOR-1001)

**CONDITION:** Conventional artillery weapons or aircraft are available to deliver chemical weapons. Routes and key bases in the rear area have been selected.

**STANDARD:** Chemical agents were delivered into targeted areas. The movement of enemy supplies and equipment to forward areas was delayed by disrupting command and control systems. Enemy movement was successfully channeled into predesignated ambush areas. Enemy supplies and equipment were contaminated. A high rate of casualties were inflicted on enemy forces.

**TASK:** Conduct Electronic Warfare (34-OPFOR-1012)

**CONDITION:** OPFOR employs collection and direction finding assets (ground and air), to monitor and locate enemy forces.

**STANDARD:** The positions of enemy command, intelligence, and logistics units were located. The locations of the positions were forwarded to OPFOR headquarters. Jamming signals were used against enemy radio receivers. Enemy radio nets were monitored and all information of intelligence value was reported to OPFOR HQ.

**ELEMENTS: COMMAND SECTION** 

S3 SECTION

TASK: Coordinate and Control Battalion Moves (34-1-0005)

(<u>FM 34-10</u>) (FM 101-5) (FM 6-20-1)

(FM 6-50) (FM 6-60)

**ITERATION:** 1 2 3 4 5 M (Circle)

COMMANDER/LEADER ASSESSMENT: T P U (Circle)

**CONDITIONS:** The battalion is providing intelligence support in support of the force combat operations. A movement plan/overlay was deployed, disseminated, and rehearsed as a part of the intelligence support plan. Threat activities or the battalion's ability to continue to provide effective intelligence support requires the battalion to move elements to new positions. Some iterations of this task should be performed in MOPP4.

**TASK STANDARDS:** The battalion completed the move in accordance with the published movement order and unit tactical standing operating procedures.

TASK STEPS AND PERFORMANCE MEASURES	GO	NO-GO
* 1. The Bn S3, with the battalion commander's approval, determines which elements must move based on the tactical situation.		
<ol><li>The Bn S3 coordinates with the G3 to establish new locations for the MI Bn elements and routes to the locations.</li></ol>		
* 3. The battalion commander and Bn S3 ensure reconnaissance is conducted for proposed locations and routes.		
* 4. The Bn S3 updates the movement plan by publishing and disseminating a movement order to subordinate elements. It addresses:  a. Start point and start time; b. March units and commanders; c. Order of march; d. Type of movement formation; e. Rate of march; f. Route and alternate route; g. Route markers; h. Survey control points; i. Halt locations; j. Critical points; k. Communications; l. Logistical support; m. Distance between march units; n. Release point and time; o. Position areas; p. Restrictions; q. Actions on threat contact; r. Obstacle and terrain; s. Strip map or sketch of route.		
<ul> <li>* 5. The Bn S3 ensures movement control is maintained of the MI assets while moving through:</li> <li>a. Mutual support unit operations (if reinforced with additional MI assets);</li> </ul>		

TASK STEPS AND PERFORMANCE MEASURES	GO	NO-GO
b. Jump/alternate tactical operations center.		
* 6. The XO ensures logistical support is readily available.		
<ul> <li>* 7. The battalion commander positions himself to best support and/or command the battalion during movement.</li> </ul>		

TASK PERFORMANCE / EVALUATION SUMMARY BLOCK							
ITERATION	1	2	3	4	5	М	TOTAL
TOTAL TASK STEPS EVALUATED							
TOTAL TASK STEPS "GO"							
TRAINING STATUS "GO"/"NO-GO"							

<sup>&</sup>quot;\*" indicates a leader task step.

Task Number	Task Title	References
01-3303.03-0013	Prepare Battalion Combat Orders	STP 21-II-MQS
		STP 21-I-MQS
01-9001.19-0002	Take Charge of a Company, Staff Section, or Equivalent Sized Organization	STP 21-II-MQS
		STP 21-I-MQS
01-9007.01-0130	Write to Persuade a Decision Maker to Choose a Course of Action	STP 21-II-MQS
		STP 21-I-MQS
01-9007.01-0250	Brief to Inform, Persuade, or Direct	STP 21-II-MQS
		STP 21-I-MQS
03-9001.10-0004	Apply the Ethical Decision-Making Process as a Commander or Staff Officer	STP 21-II-MQS
		STP 21-I-MQS
03-9001.12-0003	Communicate Effectively as a Commander or Staff Officer	STP 21-II-MQS
		STP 21-I-MQS
03-9001.13-0001	Solve Problems Using the Military Problem Solving Process	STP 21-II-MQS
	•	STP 21-I-MQS
04-9007.01-0220	Write to Inform or Direct	STP 21-II-MQS
		STP 21-I-MQS
551-721-3348	PERFORM DUTIES AS SERIAL/MARCH UNIT COMMANDER	STP 21-24-SMCT
551-721-4326	PERFORM DUTIES AS CONVOY COMMANDER	STP 21-24-SMCT
850-001-2000(SL2)	Employ Accident Prevention Measures and Risk Mgt Process	STP 21-24-SMCT
850-001-3001(SL3)	Control Mission Safety Hazard	STP 21-24-SMCT
850-001-4001(SL4)	Integrate Risk Mgt Into Platoon	STP 21-24-SMCT

# SUPPORTING COLLECTIVE TASKS: NONE

### **OPFOR TASKS AND STANDARDS**

TASK: Conduct Air Attacks (34-OPFOR-1006)

**CONDITION:** OPFOR elements in the rear area have forwarded the coordinates of enemy facilities/elements. OPFOR aircraft have been dispatched to attack enemy installations or convoys.

**STANDARD:** Support sites, command and control facilities, and/or convoys were located. Attack runs on designated targets were conducted. Enemy equipment, supplies, and vehicles were destroyed and enemy personnel were killed.

**TASK:** Maintain Contact (34-OPFOR-1011)

**CONDITION:** OPFOR element is tactically engaged with enemy base defense forces. Enemy forces are withdrawing under pressure.

**STANDARD:** The enemy forces were engaged decisively. As the enemy withdrew, the unit or force advanced maintaining contact.

TASK: Attack (34-OPFOR-1010)

**CONDITION:** Enemy rear area support base has been located. PIR's and other intelligence requirements have been obtained by OPFOR patrols. Element has automatic and anti-armor weapons, and light mortars. Element is approximately the size of two platoons.

**STANDARD:** An attack plan was developed. An attack was initiated using a scheme of maneuver that exploited enemy flanks, gaps, and weaknesses. Covered and concealed routes were used to approach enemy areas. Employed indirect fire to support attack. Penetrated enemy defenses. Destroyed equipment and supplies, inflicted casualties, isolated the support base, and blocked reinforcements. The enemy unit was forced to displace.

TASK: Conduct Electronic Warfare (34-OPFOR-1012)

**CONDITION:** OPFOR employs collection and direction finding assets (ground and air), to monitor and locate enemy forces.

**STANDARD:** The positions of enemy command, intelligence, and logistics units were located. The locations of the positions were forwarded to OPFOR headquarters. Jamming signals were used against enemy radio receivers. Enemy radio nets were monitored and all information of intelligence value was reported to OPFOR HQ.

**ELEMENTS: S1 SECTION** 

**COMMAND SECTION** 

**TASK:** Participate in the Operation Order Process (S-1) (34-1-0010)

(<u>FM 101-5</u>) (FM 34-10)

**ITERATION:** 1 2 3 4 5 M (Circle)

COMMANDER/LEADER ASSESSMENT: T P U (Circle)

**CONDITIONS:** The battalion is engaged in combat operations and has received a mission from higher headquarters. The battalion commander has issued planning guidance. Some iterations of this task should be performed in MOPP4.

**TASK STANDARDS:** The S1 prepared the personnel estimate and the personnel portion of the OPORD to ensure full staff coordination. Work was completed in the time outlined in the commander's guidance.

TASK STEPS AND PERFORMANCE MEASURES	GO	NO-GO
* 1. Prepare personnel portion of the OPORD.		
a. Verify the battalion task organization.		
(1) Review the battalion task force organization.		
(2) Update unit battle rosters of attached and subordinate units		
(3) Update unit deployment rosters.		
(4) Reconcile battle rosters with unit commanders.		
(5) Prepare and disseminate required new battle rosters.		
b. Update the S1 battle rosters and personnel status charts to reflect new task		
organization.		
c. Advise commander and staff on personnel status of attached and		
subordinate units.		
d. Coordinate medical support.		
(1) Develop estimates of injured, sick, and wounded rates.		
(2) Coordinate location of medical support facilities, evacuation routes,		
and evacuation procedures.		
(3) Provide medical support information to staff members in support of		
staff planning.		
(4) Relay tactical and operational information and command directives to		
medical support units.		
(5) Help medical personnel obtain necessary support to accomplish their		
mission.		
(6) Coordinate casualty, data, and strength information with the battalion aid station.		
e. Establish requirements and procedures for strength accounting,		
replacements, and casualty reporting.		
(1) Disseminate casualty reporting requirements.		
(2) Disseminate personnel status reporting requirements.		
f. Disseminate the locations of temporary enemy prisoner of war and civilian		
detainee collection points and outline evacuation procedures.		
g. Disseminate the location of personnel replacement centers within the area		
of operations.		
h. Establish procedures for conducting tactical mail operations while deployed.		
i. Coordinate with the XO and HHOC commander for the designated		
administration and logistics center location.		
<ul> <li>j. Prepare the personnel portion of Paragraph 4, service support, of the OPORD.</li> </ul>		

* 2. Brief the task organization and personnel portions of the OPORD.  * 3. Prepare personnel estimate.  a. Restate the commander's mission. b. Coordinate with other staff sections.  (1) Determine the impact of mission, enemy, terrain, troops-time and	
<ul><li>a. Restate the commander's mission.</li><li>b. Coordinate with other staff sections.</li><li>(1) Determine the impact of mission, enemy, terrain, troops-time and</li></ul>	
civillan considerations on personnel service support activities.  (2) Review the tactical situation by using information obtained from the commander's planning guidance and the S3.  (3) Review the civil-military and logistic situations. State their likely influence on personnel service support operations.  (4) Analyze the personnel service support situation. Determine its impact on soldiers, units, and mission accomplishment.  (5) Prepare the troop preparedness situation of the personnel estimate. Provide the following:  (a) Unit strength data (authorized, assigned, attached, losses, shortages, projections, and deployability);  (b) Replacement information (critical individual and crew replacements and location of replacement processing unit);  (c) Enemy prisoner of war, augmentees, internees, detainees, department of the army civilians, and local labor data;  (d) Soldier personal readiness (morale, organizational climate, esprit de corps, and factors which influence them);  (e) Service support considerations (changes and problems in personnel service support capabilities and their impact on the mission);  (f) Organizational climate (factors such as discipline, communication effectiveness, and stress and their impact on the mission);  (g) Soldier commitment (the relative strength of the soldier's identification with and involvement in the mission);  (h) Unit and team cohesiveness (factors which attract and bind soldiers together).  (i) Linguist available in the unit.  c. Analyze and compare each course of the action on the basis of information obtained in Paragraph b(5)(a) through (h) above.  d. Coordinate analysis with other staff officers and conclude the course of	

TASK PERFORMANCE / EVALUATION SUMMARY BLOCK							
ITERATION	1	2	3	4	5	M	TOTAL
TOTAL TASK STEPS EVALUATED							
TOTAL TASK STEPS "GO"							
TRAINING STATUS "GO"/"NO-GO"							

<sup>&</sup>quot;\*" indicates a leader task step.

Task Number	Task Title	References
01-3303.03-0013	Prepare Battalion Combat Orders	STP 21-II-MQS
		STP 21-I-MQS
01-9001.19-0002	Take Charge of a Company, Staff Section, or Equivalent Sized Organization	STP 21-II-MQS
		STP 21-I-MQS
01-9007.01-0130	Write to Persuade a Decision Maker to Choose a Course of Action	STP 21-II-MQS
		STP 21-I-MQS
01-9007.01-0250	Brief to Inform, Persuade, or Direct	STP 21-II-MQS
		STP 21-I-MQS
03-9001.10-0004	Apply the Ethical Decision-Making Process as a Commander or Staff Officer	STP 21-II-MQS
		STP 21-I-MQS
03-9001.12-0003	Communicate Effectively as a Commander or Staff Officer	STP 21-II-MQS
		STP 21-I-MQS
03-9001.13-0001	Solve Problems Using the Military Problem Solving Process	STP 21-II-MQS
	•	STP 21-I-MQS
03-9007.01-0010	Write in the Army Style	STP 21-II-MQS
		STP 21-I-MQS
04-9007.01-0220	Write to Inform or Direct	STP 21-II-MQS
		STP 21-I-MQS
850-001-2000(SL2)	Employ Accident Prevention Measures and Risk Mgt Process	STP 21-24-SMCT
850-001-3001(SL3)	Control Mission Safety Hazard	STP 21-24-SMCT
850-001-4001(SL4)	Integrate Risk Mgt Into Platoon	STP 21-24-SMCT

### SUPPORTING COLLECTIVE TASKS: NONE

### **OPFOR TASKS AND STANDARDS**

TASK: Disrupt Enemy Movement and Operations Using Tactical Nuclear Weapons (34-OPFOR-1002)

**CONDITION:** Orders have been received to use tactical nuclear weapons in the enemy's rear. Key locations have been identified.

**STANDARD:** Tactical nuclear missiles were delivered on target. Movement of equipment and supplies was disrupted or delayed to forward areas. Enemy equipment and supplies were destroyed. A high rate of nuclear casualties was inflicted among enemy troops.

TASK: Conduct Air Attacks (34-OPFOR-1006)

**CONDITION:** OPFOR elements in the rear area have forwarded the coordinates of enemy facilities/elements. OPFOR aircraft have been dispatched to attack enemy installations or convoys.

**STANDARD:** Support sites, command and control facilities, and/or convoys were located. Attack runs on designated targets were conducted. Enemy equipment, supplies, and vehicles were destroyed and enemy personnel were killed.

**ELEMENTS: S1 SECTION** 

S2 SECTION S3 SECTION S4 SECTION

**COMMAND SECTION** 

TASK: Develop the Battalion OPORD (34-1-0406)

(<u>FM 101-5</u>) (FM 34-10) (FM 34-25)

**ITERATION:** 1 2 3 4 5 M (Circle)

COMMANDER/LEADER ASSESSMENT: T P U (Circle)

**CONDITIONS:** The military intelligence battalion is engaged in combat operations and has received a mission from higher headquarters. The battalion commander has issued planning guidance. Some iterations of this task should be performed in MOPP4.

**TASK STANDARDS:** The OPORD was prepared and issued to allow subordinate units two-thirds of the time available for planning and issuing orders. It clearly stated the battalion's mission and commander's concept and intent, allowing subordinate commander's flexibility to plan for probable contingencies based on staff wargaming and plan for future or follow-on operations. The adjutant (S1), intelligence (S2), operations (S3), and logistics (S4) officers completed their individual estimates and annexes to the OPORD in the time outlined in the commander's guidance. The task organization and missions assigned to subordinate units were those best suited to accomplish the battalion mission within the constraints set forth by the commander and higher headquarters.

TASK STEPS AND PERFORMANCE MEASURES	GO	NO-GO
<ul> <li>* 1. The S3 supervises the preparation of the operations estimate.</li> <li>a. Ensures the mission, commander's intent, and concept of operation are clearly and concisely stated.</li> <li>b. Ensures assets are task organized with the minimal amount of restrictions on their use consistent with Mission, Enemy, Terrain, Troops-Time and Civilian considerations (METT-TC).</li> </ul>		
<ul><li>2. The S3 receives input from other staff sections.</li><li>a. Ensures staff input supports the development of plans and orders.</li><li>b. Integrates staff input into OPORD.</li></ul>		
<ul> <li>* 3. The S3 supervises the preparation of the OPORD.</li> <li>a. Ensures the order and annexes exclude repetition, standing operating procedure items, and unnecessary information normally coordinated by the staff.</li> <li>b. Ensures graphic control measures support the concept of operation statement.</li> <li>c. Ensures graphic control measures allow subordinate commanders the maximum flexibility consistent with METT-TC.</li> <li>d. Issues the plan so a minimum two-thirds available time is set aside for</li> </ul>		
<ul> <li>d. Issues the plan so a minimum two-trings available time is set aside for subordinates to conduct reconnaissance, plan, and issue orders.</li> <li>4. The S2 prepares the intelligence estimate.</li> <li>a. Reviews corps or division G2 intelligence estimate and intelligence summary.</li> <li>b. Extracts pertinent METT-TC information.</li> <li>c. Furnishes information to battalion staff to assist in staff planning.</li> </ul>		

TASK STEPS AND PERFORMANCE MEASURES	GO	NO-GO
<ul> <li>5. The S2 furnishes the commander an intelligence estimate, as required.</li> <li>a. States particular enemy capabilities and vulnerabilities of immediate concern to deployed battalion assets.</li> <li>b. Incorporates significant intelligence into the formal estimate.</li> <li>c. Disseminates estimates to staff and subordinate elements.</li> </ul>		
<ul> <li>6. The S2 prepares the intelligence portion of the OPORD and the intelligence annex.</li> <li>a. Reviews division and corps priority intelligence requirements.</li> <li>b. Establishes information requirements for battalion security plans.</li> <li>c. Coordinates with S3 regarding the use of organic assets to collect information.</li> </ul>		
<ul> <li>7. The S2 conducts staff coordination.</li> <li>a. Provides the staff with an overview of the current enemy situation to assist in the staff planning process.</li> <li>b. Reviews and provides input to the staff's mission analysis.</li> </ul>		
<ul> <li>* 8. The S4 conducts mission analysis.</li> <li>a. Identifies specified and implied tasks.</li> <li>b. Identifies essential logistic tasks necessary to accomplish the mission.</li> <li>c. Identifies logistic constraints impacting on the battalion mission.</li> <li>d. Considers commander's planning guidance.</li> </ul>		
<ul> <li>9. The S4 prepares logistic staff estimates. <ul> <li>a. Determines the situation.</li> <li>b. Identifies courses of action.</li> <li>c. Submits the logistic estimate to the S3.</li> <li>d. Briefs courses of action as required.</li> <li>e. Recommends course of action that best supports the battalion operation from the logistic point of view.</li> <li>f. Coordinates estimate with other staff sections.</li> <li>g. Reviews and updates logistic estimate, as needed.</li> </ul> </li> </ul>		
<ol> <li>The S4 prepares plans and orders.         <ul> <li>a. Participates in staff planning.</li> <li>b. Coordinates with the S1 for preparation of the administrative and logistic annex.</li> <li>c. Submits the administrative and logistic annex to the S3 for incorporation into the OPLAN and OPORD.</li> <li>d. Prepares the logistic portion of the OPLAN and OPORD and the administrative and logistic annex.</li> <li>e. Submits to the S3 the logistic portion of the OPLAN/OPORD and the administrative and logistic annex.</li> <li>f. Develops administrative movement plans, as required.</li> <li>g. Prepares combat service support overlay for incorporation into the OPLAN and OPORD.</li> </ul> </li> </ol>		
*11. The S4 performs logistic staff supervision.  a. Ensures logistic decisions are disseminated and understood.  b. Analyzes reports and messages for impact on logistic plans.  c. Conducts logistic staff visits.  d. Advises commander and staff on progress of logistic plan execution.  e. Recommends to the commander revisions of the logistic plan, as required.  f. Recommends location for the battalion trains.		

TASK STEPS AND PERFORMANCE MEASURES	GO	NO-GO
<ul> <li>12. The S1 prepares the personnel estimate.</li> <li>a. Restates the commander's guidance.</li> <li>b. Determines the impact of METT-TC on personnel service support activities.</li> <li>c. Reviews the tactical situation using information obtained from the commander's planning guidance and the S3.</li> <li>d. Reviews the civil-military and logistic situations and states their likely impact on personnel service support operations.</li> <li>e. Analyzes the personnel service support situation and determines its impact on soldiers, units, and mission accomplishment.</li> <li>f. Prepares the troop preparedness portion of the personnel estimate.</li> </ul>		
<ol> <li>The S1 prepares the personnel portion of the OPORD and administrative and logistic annex.         <ol> <li>Verifies the battalion's task organization.</li> <li>Verifies information on the unit battle rosters.</li> <li>Updates S1 battle roster and personnel status chart to reflect new task organization.</li> <li>Advises commander and staff on personnel status of attached and subordinate units.</li> <li>Coordinates medical support.</li> <li>Develops estimates of injured, sick, and wounded.</li> <li>Coordinates location of medical support facilities, evacuation routes, and evacuation procedures.</li> <li>Provides medical support information to staff members in support of staff planning.</li> <li>Relays tactical and operational information and command directives to medical support units.</li> <li>Verifies casualty data and strength information with the battalion aid station.</li> <li>Establishes requirements and procedures for strength accounting, replacements, and casualty reporting.</li> <li>Establishes requirements and procedures for conducting mail operations and providing mail services to subordinate organizations.</li> <li>Coordinates with the S4 to determine the administrative logistic center location.</li> <li>Prepares the personnel portion of paragraph 4 (service support) of the OPORD.</li> <li>Briefs the task organization and personnel portions of the OPORD.</li> </ol> </li> </ol>		
<ul> <li>*14. The S1 conducts staff coordination.</li> <li>a. Reviews the tactical situation using information obtained from the commander, S2, S3, and other staff officers.</li> <li>b. Reviews the civil-military and logistic situations with the S4 and other staff officers.</li> <li>c. Identifies the impact of personnel shortages on mission capabilities.</li> <li>d. Decides the course of action which can best be supported from a personnel standpoint.</li> <li>e. Includes recommendations for overcoming or reducing deficiencies.</li> <li>f. Briefs the personnel estimate to the commander and staff.</li> </ul>		
*15. The S6 prepares paragraph 5b. (Signal) to the OPORD.  a. State the specific SOI edition number in effect.  b. Describe the nets that must be monitored for reports.  *16. The S6 prepares the Signal Annex to the OPORD.		

TASK STEPS AND PERFORMANCE MEASURES	GO	NO-GO
a. Conducts staff coordination to determine signal support tasks and		
requirements.		
b. State the threat situation and capabilities that impact communications.		
(1) Describe critical terrain aspects that would impact on deployment of		
communications systems.		
(2) Describe significant threat electronic warfare capabilities that impact		
communications systems.		
<ul> <li>c. State the friendly situation and capabilities that impact communications.</li> <li>(1) Describe primary communications gateways providing connectivity to</li> </ul>		
higher, lower, and adjacent units.		
(2) List critical COMSEC measures required to counter expected threat		
electronic warfare capabilities and protect C2 systems.		
(3) List external communications assets that augment capabilities of signal		
support units.		
d. Describe the scheme of execution for signal support operations.		
<ol><li>Describe the concept of signal operations to support the OPORD,</li></ol>		
including primary and alternate systems supporting critical C2		
networks.		
(2) Establish the plan for extending C2 systems through each phase of the		
operation.		
(3) List critical links between tactical and strategic/national		
communications systems.		
(4) Identify critical limitations of organic signal support assets as detailed by the signal plan and define limitations of assets from higher		
headquarters.		
(5) State signal support tasks that all non-signal units must perform to		
accomplish missions and tasks beyond normal MTOE requirements.		
(6) State signal support priorities.		
e. Describe tasks to subordinate units.		
(1) Describe signal support tasks that specific elements are to accomplish		
that the base OPORD does not contain.		
(2) Describe signal support tasks that signal units supporting the battalion		
are to accomplish only as necessary to ensure unity of effort.		
(3) Describe any command, control, communications, computer,		
intelligence, surveillance, and reconnaissance (C4ISR) control		
procedures.		
<ul> <li>f. Describe execution coordinating instructions.</li> <li>(1) Describe critical signal support instructions not already covered in the</li> </ul>		
base OPORD.		
(2) Describe or list key times or events critical to information systems and		
network control procedures.		
g. Identify command and signal procedures.		
(1) Identify the C2 systems control hierarchy for common user network.		
(2) Identify local area network control procedures of network		
administration and management.		
(3) Use appropriate appendixes to diagram any unique changes to		
standard communications networks for specified operations.		

TASK PERFORMANCE / EVALUATION SUMMARY BLOCK							
ITERATION	1	2	3	4	5	M	TOTAL
TOTAL TASK STEPS EVALUATED							
TOTAL TASK STEPS "GO"							
TRAINING STATUS "GO"/"NO-GO"							

<sup>&</sup>quot;\*" indicates a leader task step.

Task Number	Task Title	References
01-3303.03-0013	Prepare Battalion Combat Orders	STP 21-II-MQS
		STP 21-I-MQS
01-9001.19-0002	Take Charge of a Company, Staff Section, or Equivalent Sized Organization	STP 21-II-MQS
		STP 21-I-MQS
01-9007.01-0130	Write to Persuade a Decision Maker to Choose a Course of Action	STP 21-II-MQS
		STP 21-I-MQS
01-9007.01-0250	Brief to Inform, Persuade, or Direct	STP 21-II-MQS
		STP 21-I-MQS
03-9001.10-0004	Apply the Ethical Decision-Making Process as a Commander or Staff Officer	STP 21-II-MQS
		STP 21-I-MQS
03-9001.12-0003	Communicate Effectively as a Commander or Staff Officer	STP 21-II-MQS
		STP 21-I-MQS
03-9001.13-0001	Solve Problems Using the Military Problem Solving Process	STP 21-II-MQS
	•	STP 21-I-MQS
04-9007.01-0220	Write to Inform or Direct	STP 21-II-MQS
		STP 21-I-MQS
850-001-2000(SL2)	Employ Accident Prevention Measures and Risk Mgt Process	STP 21-24-SMCT
850-001-3001(SL3)	Control Mission Safety Hazard	STP 21-24-SMCT
850-001-4001(SL4)	Integrate Risk Mgt Into Platoon	STP 21-24-SMCT

### SUPPORTING COLLECTIVE TASKS: NONE

### **OPFOR TASKS AND STANDARDS**

TASK: Disrupt Enemy Movement and Operations Using Tactical Nuclear Weapons (34-OPFOR-1002)

**CONDITION:** Orders have been received to use tactical nuclear weapons in the enemy's rear. Key locations have been identified.

**STANDARD:** Tactical nuclear missiles were delivered on target. Movement of equipment and supplies was disrupted or delayed to forward areas. Enemy equipment and supplies were destroyed. A high rate of nuclear casualties was inflicted among enemy troops.

TASK: Conduct Air Attacks (34-OPFOR-1006)

**CONDITION:** OPFOR elements in the rear area have forwarded the coordinates of enemy facilities/elements. OPFOR aircraft have been dispatched to attack enemy installations or convoys.

**STANDARD:** Support sites, command and control facilities, and/or convoys were located. Attack runs on designated targets were conducted. Enemy equipment, supplies, and vehicles were destroyed and enemy personnel were killed.

**ELEMENT: S3 SECTION** 

TASK: Establish the Battalion Tactical Operations Center (34-1-0407)

(FM 101-5) (FM 34-10) (FM 34-25)

**ITERATION:** 1 2 3 4 5 M (Circle)

COMMANDER/LEADER ASSESSMENT: T P U (Circle)

**CONDITIONS:** The military intelligence battalion has deployed to an area of operations. The battalion operations order has been prepared and disseminated. Some iterations of this task should be performed in MOPP4.

**TASK STANDARDS:** The military intelligence battalion tactical operations center was operational within 30 minutes and able to displace, on order, within 20 minutes.

TASK STEPS AND PERFORMANCE MEASURES	GO	NO-GO
<ul> <li>* 1. Establish the battalion tactical operations center.</li> <li>a. Select general site location.</li> <li>b. Establish internal tactical operations center procedures.</li> <li>c. Establish communications with the G3 and enter the supported unit's command net.</li> <li>d. Ensure the S2 establishes communications with the G2 and that they have entered the appropriate intelligence dissemination nets.</li> <li>e. Function as the net control station for the battalion command net.</li> </ul>		
<ul> <li>2. Maintain friendly situation map.</li> <li>a. Plot continuous front-line trace.</li> <li>b. Plot primary and alternate locations of subordinate assets.</li> <li>c. Adjust situation map as positions or situation changes.</li> <li>d. Inform staff and subordinate units of situation changes.</li> </ul>		
<ul> <li>* 3. Plan and manage the battalion operations security program.</li> <li>a. Identify battalion profile and recommend essential elements of friendly information.</li> <li>b. Perform risk analysis.</li> <li>c. Select specific operations security measures.</li> <li>d. Apply operations security measures and direct efforts to monitor their effectiveness.</li> </ul>		
<ul> <li>4. Estimate the vulnerability of the battalion to nuclear, biological, and chemical effects.</li> <li>a. Receive radiation exposure status reports from subordinate units.</li> <li>b. Report radiation status to division/corps G3.</li> <li>c. Prepare and disseminate nuclear, biological, and chemical 2, 3, and 5 reports, as necessary.</li> </ul>		

TASK PERFORMANCE / EVALUATION SUMMARY BLOCK							
ITERATION	1	2	3	4	5	M	TOTAL
TOTAL TASK STEPS EVALUATED							
TOTAL TASK STEPS "GO"							
TRAINING STATUS "GO"/"NO-GO"							

<sup>&</sup>quot;\*" indicates a leader task step.

Task Number	Task Title	References
01-9001.19-0002	Take Charge of a Company, Staff Section, or Equivalent Sized Organization	STP 21-II-MQS
		STP 21-I-MQS
01-9007.01-0250	Brief to Inform, Persuade, or Direct	STP 21-II-MQS
		STP 21-I-MQS
01-9017.02-0002	Conduct a Battle Analysis	STP 21-II-MQS
		STP 21-I-MQS
03-0170.01-1005	Perform Wartime Strength Accounting at Unit Level	STP 21-II-MQS
		STP 21-I-MQS
03-9001.12-0003	Communicate Effectively as a Commander or Staff Officer	STP 21-II-MQS
		STP 21-I-MQS
03-9001.13-0001	Solve Problems Using the Military Problem Solving Process	STP 21-II-MQS
		STP 21-I-MQS
03-9001.14-0002	Motivate Subordinates to Accomplish Unit Missions	STP 21-II-MQS
		STP 21-I-MQS
04-5030.00-2013	Implement Mission-Oriented Protective Posture Based on Threat or Direction	STP 21-II-MQS
		STP 21-I-MQS
04-5770.02-0002	Operate Communications Security Equipment VINSON	STP 21-II-MQS
		STP 21-I-MQS
071-332-5000(SL3)	Prepare an Operation Overlay	STP 21-24-SMCT
071-332-5021(SL3)	Prepare a Situation Map	STP 21-24-SMCT
113-637-2001(SL1)	Communicate via a Tactical Radio	STP 21-1-SMCT
181-105-1001(SL1)	Comply with the Law of War and the Geneva and Hague Conventions	STP 21-1-SMCT
181-105-2001(SL2)	Enforce the Law of War and the Geneva and Hague Conventions	STP 21-24-SMCT
181-105-2002(SL2)	Conduct Combat Operations According to the Law of War	STP 21-24-SMCT
301-371-1050(SL1)	IMPLEMENT OPERATIONS SECURITY (OPSEC) MEASURES	STP 21-1-SMCT
850-001-2000(SL2)	Employ Accident Prevention Measures and Risk Mgt Process	STP 21-24-SMCT
850-001-3001(SL3)	Control Mission Safety Hazard	STP 21-24-SMCT
850-001-4001(SL4)	Integrate Risk Mgt Into Platoon	STP 21-24-SMCT
S1-9011.07-0001	Describe the Brigade Fight	STP 21-II-MQS
	3 · · · · · · · · · · · · · · · · · · ·	STP 21-I-MQS

### SUPPORTING COLLECTIVE TASKS: NONE

#### **OPFOR TASKS AND STANDARDS**

TASK: Conduct Raid (34-OPFOR-1009)

**CONDITION:** OPFOR element has occupied an objective rally point and has orders to conduct a raid on a rear area base.

**STANDARD:** Enemy forces were surprised. Assaulted enemy support base and accomplished assigned tasks. Specified equipment and supplies were destroyed. Decisive engagement was avoided. All personnel were withdrawn from the area within the prescribed time. The collected intelligence data satisfied the Priority Intelligence Requirements.

**TASK:** Disrupt Enemy Movement and Operations Using Tactical Nuclear Weapons (34-OPFOR-1002)

**CONDITION:** Orders have been received to use tactical nuclear weapons in the enemy's rear. Key locations have been identified.

**STANDARD:** Tactical nuclear missiles were delivered on target. Movement of equipment and supplies was disrupted or delayed to forward areas. Enemy equipment and supplies were destroyed. A high rate of nuclear casualties was inflicted among enemy troops.

TASK: Conduct Air Attacks (34-OPFOR-1006)

**CONDITION:** OPFOR elements in the rear area have forwarded the coordinates of enemy facilities/elements. OPFOR aircraft have been dispatched to attack enemy installations or convoys.

**STANDARD:** Support sites, command and control facilities, and/or convoys were located. Attack runs on designated targets were conducted. Enemy equipment, supplies, and vehicles were destroyed and enemy personnel were killed.

**TASK:** Disrupt Enemy Movement and Operations Using Persistent and Non-Persistent Chemical Weapons (34-OPFOR-1001)

**CONDITION:** Conventional artillery weapons or aircraft are available to deliver chemical weapons. Routes and key bases in the rear area have been selected.

**STANDARD:** Chemical agents were delivered into targeted areas. The movement of enemy supplies and equipment to forward areas was delayed by disrupting command and control systems. Enemy movement was successfully channeled into predesignated ambush areas. Enemy supplies and equipment were contaminated. A high rate of casualties were inflicted on enemy forces.

**TASK:** Conduct Aerial Reconnaissance (34-OPFOR-1007)

**CONDITION:** OPFOR HQ requires intelligence on the location and identification of enemy elements. Aircraft is dispatched to take photographs and conduct a visual inspection of enemy area.

**STANDARD:** Located and photographed enemy positions in assigned sectors, to include: support and storage bases and command and control facilities. Visual checks were conducted when possible. The enemy was not engaged. Priority Intelligence Requests and other Information Requirements were reported to OPFOR HQ.

TASK: Maintain Contact (34-OPFOR-1011)

**CONDITION:** OPFOR element is tactically engaged with enemy base defense forces. Enemy forces are withdrawing under pressure.

**STANDARD:** The enemy forces were engaged decisively. As the enemy withdrew, the unit or force advanced maintaining contact.

TASK: Attack (34-OPFOR-1010)

**CONDITION:** Enemy rear area support base has been located. PIR's and other intelligence requirements have been obtained by OPFOR patrols. Element has automatic and anti-armor weapons, and light mortars. Element is approximately the size of two platoons.

**STANDARD:** An attack plan was developed. An attack was initiated using a scheme of maneuver that exploited enemy flanks, gaps, and weaknesses. Covered and concealed routes were used to approach enemy areas. Employed indirect fire to support attack. Penetrated enemy defenses. Destroyed equipment and supplies, inflicted casualties, isolated the support base, and blocked reinforcements. The enemy unit was forced to displace.

**ELEMENTS: COMMAND SECTION** 

S2 SECTION

**TASK:** Conduct Intelligence Functions for Deployment (34-1-2032)

 (FM 34-3)
 (FM 101-5)
 (FM 34-1)

 (FM 34-10)
 (FM 34-130)
 (FM 34-25)

 (FM 71-100)

**ITERATION:** 1 2 3 4 5 M (Circle)

COMMANDER/LEADER ASSESSMENT: T P U (Circle)

**CONDITIONS:** The battalion/squadron has received a deployment OPORD/OPLAN. The commander has issued his deployment guidance to the staff. The brigade OPORD/OPLAN and standing operating procedures are available. The battalion/squadron continuously receives messages from the appropriate headquarters and subordinate units. Some iterations of this task should be performed in MOPP4.

**TASK STANDARDS:** Intelligence preparation of the battlefield was conducted; gaps in the intelligence data base were identified; priority intelligence requirements and information requirements were recommended; and the intelligence estimate was produced to support deployment.

TASK STEPS AND PERFORMANCE MEASURES	GO	NO-GO
* 1. Analyze the area of operations.		
* 2. Coordinate with division G2 to obtain required information.		
* 3. The S2 NCOIC identifies organic personnel and system shortfalls and requests support/augmentation.		
<ul> <li>4. Collect intelligence products.</li> <li>a. Collect imagery.</li> <li>b. Collect area studies (terrain and weather).</li> <li>c. Create or update intelligence database.</li> </ul>		
5. Provide classified documents and map services.		
6. Conduct intelligence preparation of the battlefield (Task 34-1-2003).		
7. Identify gaps in intelligence database.		
<ol><li>Prepare intelligence estimate and annex and develop threat models prior to deployment (Task 34-1-2004).</li></ol>		
<ul> <li>9. Recommend priority intelligence requirements and intelligence requirements to support the concept of operation (Task 34-1-2005).</li> </ul>		
10. Provide intelligence briefings on theater of operations.		
*11. Implement security measures as required.  a. Perform personnel security functions (Task 34-5-C502).  b. Implement information security procedures (Task 34-5-C501).  c. Implement physical security procedures.  d. Implement commander's operations security Program.  e. Implement electronic security procedures (Task 34-5-C503).  f. Implement signals security/communications security procedures (Task 34-5-C504).		

TASK PERFORMANCE / EVALUATION SUMMARY BLOCK							
ITERATION	1	2	3	4	5	M	TOTAL
TOTAL TASK STEPS EVALUATED							
TOTAL TASK STEPS "GO"							
TRAINING STATUS "GO"/"NO-GO"							

<sup>&</sup>quot;\*" indicates a leader task step.

Task Number	Task Title	References
01-0401.20-0001	Direct Unit Air Defense	STP 21-II-MQS
		STP 21-I-MQS
01-1940.00-1001	Supervise Construction of Obstacles	STP 21-II-MQS
		STP 21-I-MQS
01-3301.02-0011	Defend a Company Position	STP 21-II-MQS
		STP 21-I-MQS
01-4965.90-0001	Supervise Unit Maintenance Operations	STP 21-II-MQS
		STP 21-I-MQS
01-9001.17-0003	Build a Cohesive Unit or Organization	STP 21-II-MQS
04 0004 40 0000	Tall - Ol ( - O Otal( O )	STP 21-I-MQS
01-9001.19-0002	Take Charge of a Company, Staff Section, or Equivalent Sized Organization	STP 21-II-MQS
		STP 21-I-MQS
01-9007.01-0250	Brief to Inform, Persuade, or Direct	STP 21-II-MQS
0.4 0.0 4 7 0.0 0.0 0.0		STP 21-I-MQS
01-9017.02-0002	Conduct a Battle Analysis	STP 21-II-MQS
00 0470 04 4005	Denferms Westings Otherwalls Assessation at Heit	STP 21-I-MQS
03-0170.01-1005	Perform Wartime Strength Accounting at Unit Level	STP 21-II-MQS
		STP 21-I-MQS
03-4995.90-0010	Direct Vehicle and Equipment Recovery Operations	STP 21-II-MQS
		STP 21-I-MQS
03-5105.00-0002	Direct Field Feeding Operations	STP 21-II-MQS
00 0040 00 0000	O and the Helf December of the Market and LETALL	STP 21-I-MQS
03-8310.00-9000	Supervise Unit Preventive Medicine and Field Sanitation Procedures	STP 21-II-MQS
		STP 21-I-MQS
03-9001.10-0004	Apply the Ethical Decision-Making Process as a Commander or Staff Officer	STP 21-II-MQS
		STP 21-I-MQS
03-9001.11-0002	Establish a Positive Command Climate	STP 21-II-MQS
		STP 21-I-MQS
03-9001.12-0003	Communicate Effectively as a Commander or Staff Officer	STP 21-II-MQS
		STP 21-I-MQS
03-9001.13-0001	Solve Problems Using the Military Problem Solving Process	STP 21-II-MQS
		STP 21-I-MQS
03-9001.14-0002	Motivate Subordinates to Accomplish Unit Missions	STP 21-II-MQS
		STP 21-I-MQS
03-9003.02-0001	Manage Accident Risk in Unit Operations	STP 21-II-MQS

Content	Tarl Namelan	Table Title	D - (
03-9003.03-0001         Supervise the Management of Accident Risk in Unit Operations         STP 21-II-MQS           04-3303.02-0014         Prepare Platoon or Company Combat Orders         STP 21-II-MQS           04-3303.02-0037         Navigate While Mounted         STP 21-II-MQS           04-3303.02-0037         Navigate While Mounted         STP 21-II-MQS           04-5030.00-2013         Implement Mission-Oriented Protective Posture Based on Threat or Direction         STP 21-II-MQS           071-326-5502(SL2)         Issue a Fragmentary Order         STP 21-II-MQS           071-326-5503(SL2)         Issue a Warning Order         STP 21-24-SMCT           071-326-5505(SL2)         Issue a Warning Order         STP 21-24-SMCT           071-326-5505(SL2)         Use a Wan Overlay         STP 21-24-SMCT           071-326-5505(SL2)         Use a Map Overlay         STP 21-24-SMCT           071-326-5019(SL2)         Use a Map Overlay         STP 21-24-SMCT           071-332-5021(SL3)         Prepare a Situation Map         STP 21-24-SMCT           071-340-0012(SL3)         Prepare a Situation Map         STP 21-24-SMCT           071-410-0012(SL4)         Prepare a Situation Map         STP 21-24-SMCT           071-410-0012(SL4)         Prepare a Situation Map         STP 21-24-SMCT           071-410-0012(SL4)         Protect Prepare	Task Number	Task Title	References
04-3303.02-0014         Prepare Platoon or Company Combat Orders         STP 21-II-MQS Posture Based on Threat or Direction           04-5030.00-2013         Implement Mission-Oriented Protective Posture Based on Threat or Direction         STP 21-II-MQS STP 21-II-MQ	03-9003.03-0001		
04-3303.02-0014         Prepare Platoon or Company Combat Orders         STP 21-I-MQS STP 21-24-SMCT STP		in Unit Operations	CTD 04 I MOC
04-3303.02-0037 Navigate While Mounted STP 21-I-MQS STP 21-24-SMCT STP 21-24-S	04 2202 02 0044	Dranava Diataan ay Campany Cambat Ordaya	
04-3303.02-0037         Navigate While Mounted         STP 21-II-MQS STP 21-24-SMCT Issue an Oral Operation Order STP 21-24-SMCT STP 21-24-SMCT Issue an Oral Operation Order STP 21-24-SMCT STP	04-3303.02-0014	Prepare Platoon of Company Combat Orders	
04-5030.00-2013	04 2202 02 0027	Novigate While Mounted	
Implement Mission-Oriented Protective Posture Based on Threat or Direction	04-3303.02-0037	Navigate while Mounted	
Posture Based on Threat or Direction	04 5020 00 2012	Implement Missian Oriented Protective	
STP 21-I-MQS	04-5030.00-2013		31F 21-11-WQ3
071-326-5503(SL2)         Issue a Fragmentary Order         STP 21-24-SMCT           071-326-5503(SL2)         Issue a Warning Order         STP 21-24-SMCT           071-326-5505(SL2)         Issue an Oral Operation Order         STP 21-24-SMCT           071-329-1019(SL2)         Use a Map Overlay         STP 21-24-SMCT           071-332-5000(SL3)         Prepare an Operation Overlay         STP 21-24-SMCT           071-332-5001(SL3)         Prepare a Operation Overlay         STP 21-24-SMCT           071-410-0012(SL3)         Conduct Occupation of an Assembly Area         STP 21-24-SMCT           081-831-1047(SL4)         SUPERVISE THE IMPLEMENTATION OF PREVENTIVE MEDICINE POLICIES         STP 21-24-SMCT           091-CLT-3009(SL4)         Supervise Maintenance Operations         STP 21-24-SMCT           101-92Y-0001(SL4)         Supervise Supply Activities         STP 21-24-SMCT           101-CLT-0198(SL4)         Supervise Tactical Feeding Operation         STP 21-24-SMCT           159-200-2020(SL4)         Coordinate Combat Service Support (CSS)         STP 21-24-SMCT           159-200-2020(SL4)         Coordinate Combat Service Support (CSS)         STP 21-24-SMCT           181-105-2002(SL2)         Conduct Combat Operations According to the Law of War         STP 21-24-SMCT           181-105-2002(SL2)         REPORT INTELLIGENCE INFORMATION         STP 21-24-SM		Posture based on Threat or Direction	STD 21-LMOS
071-326-5503(SL2)         Issue a Warning Order         STP 21-24-SMCT           071-326-5505(SL2)         Issue an Oral Operation Order         STP 21-24-SMCT           071-326-5705(SL2)         Use a Map Overlay         STP 21-24-SMCT           071-329-1019(SL2)         Use a Map Overlay         STP 21-24-SMCT           071-332-5000(SL3)         Prepare a Operation Overlay         STP 21-24-SMCT           071-332-5001(SL3)         Prepare a Situation Map         STP 21-24-SMCT           071-410-0012(SL3)         Conduct Occupation of an Assembly Area         STP 21-24-SMCT           081-831-1047(SL4)         SUPERVISE THE IMPLEMENTATION OF PREVENTIVE MEDICINE POLICIES           091-CLT-3009(SL4)         Supervise Maintenance Operations         STP 21-24-SMCT           091-CLT-3009(SL4)         Supervise Maintenance Operations         STP 21-24-SMCT           091-CLT-0001(SL4)         Supervise Supply Activities         STP 21-24-SMCT           101-92Y-0001(SL4)         Supervise Tactical Feeding Operations         STP 21-24-SMCT           101-92Y-0001(SL4)         Supervise Tactical Feeding Operation         STP 21-24-SMCT           101-92Y-0001(SL4)         Communicate via a Tactical Readio         STP 21-24-SMCT           101-92Y-0001(SL1)         Supervise Tactical Readin         STP 21-24-SMCT           101-92Y-0001(SL1)         Superv	071-326-5502(\$1.2)	Issue a Fragmentary Order	
071-326-5505(SL2)         Issue an Oral Operation Order         STP 21-24-SMCT           071-326-5705(SL2)         Establish an Observation Post         STP 21-24-SMCT           071-329-1019(SL2)         Use a Map Overlay         STP 21-24-SMCT           071-332-5002(SL3)         Prepare an Operation Overlay         STP 21-24-SMCT           071-410-0012(SL3)         Conduct Occupation of an Assembly Area         STP 21-24-SMCT           081-831-1047(SL4)         SUPERVISE THE IMPLEMENTATION OF PREVENTIVE MEDICINE POLICIES         STP 21-24-SMCT           091-CLT-3009(SL4)         Supervise Maintenance Operations         STP 21-24-SMCT           101-92Y-0001(SL4)         Supervise Supply Activities         STP 21-24-SMCT           101-92Y-0002(SL3)         Plan Tactical Re-Supply Operations         STP 21-24-SMCT           101-CLT-0198(SL4)         Plan Tactical Re-Supply Operation         STP 21-24-SMCT           101-CLT-0198(SL4)         Coordinate Combat Service Support (CSS)         STP 21-24-SMCT           159-200-2020(SL4)         Coordinate Combat Service Support (CSS)         STP 21-24-SMCT           159-200-2020(SL4)         Conduct Combat Operations According to the Law of War         STP 21-24-SMCT           301-371-100(SL1)         REPORT INTELLIGENCE INFORMATION         STP 21-24-SMCT           301-371-1200(SL2)         PROCESS CAPTURED MATERIEL         S			
071-329-1019(SL2)         Establish an Observation Post         STP 21-24-SMCT           071-329-1019(SL2)         Use a Map Overlay         STP 21-24-SMCT           071-332-5000(SL3)         Prepare an Operation Overlay         STP 21-24-SMCT           071-432-5021(SL3)         Prepare an Operation Overlay         STP 21-24-SMCT           071-410-0012(SL3)         Conduct Occupation of an Assembly Area         STP 21-24-SMCT           081-813-1047(SL4)         SUPERVISE THE IMPLEMENTATION OF PREVENTIVE MEDICINE POLICIES         STP 21-24-SMCT           091-CLT-3009(SL4)         Supervise Maintenance Operations         STP 21-24-SMCT           101-92Y-0001(SL4)         Supervise Supply Activities         STP 21-24-SMCT           101-92Y-0002(SL3)         Plan Tactical Re-Supply Operations         STP 21-24-SMCT           101-92Y-0002(SL3)         Supervise Tactical Feeding Operation         STP 21-24-SMCT           151-357-0002(SL4)         Communicate via a Tactical Radio         STP 21-24-SMCT           159-200-2020(SL4)         Conduct Combat Operations According to the Law of War         STP 21-24-SMCT           159-200-202(SL2)         Conduct Combat Operations According to the Law of War         STP 21-24-SMCT           301-371-1005(SL3)         PROFECT CLASSIFIED INFORMATION AND MATERIAL         STP 21-24-SMCT           301-371-1200(SL2)         PROCESS CAPTURED MATERI			
071-329-1019(SL2)         Use a Map Overlay         STP 21-24-SMCT           071-332-5000(SL3)         Prepare an Operation Overlay         STP 21-24-SMCT           071-332-5001(SL3)         Prepare a Situation Map         STP 21-24-SMCT           071-410-0012(SL3)         Conduct Occupation of an Assembly Area         STP 21-24-SMCT           081-831-1047(SL4)         SUPERVISE THE IMPLEMENTATION OF PREVENTIVE MEDICINE POLICIES         STP 21-24-SMCT           091-CLT-3009(SL4)         Supervise Maintenance Operations         STP 21-24-SMCT           101-92Y-0001(SL4)         Plan Tactical Re-Supply Operations         STP 21-24-SMCT           101-92Y-0002(SL3)         Plan Tactical Re-Supply Operations         STP 21-24-SMCT           101-CLT-0198(SL4)         Supervise Tactical Feeding Operation         STP 21-24-SMCT           113-637-2001(SL1)         Communicate via a Tactical Radio         STP 21-24-SMCT           159-200-2020(SL4)         Integrate threat capabilities into mission planning.         STP 21-24-SMCT           159-200-2020(SL2)         Integrate threat capabilities into mission planning.         STP 21-24-SMCT           301-371-1006(SL1)         REPORT INTELLIGENCE INFORMATION         STP 21-24-SMCT           301-371-1200(SL1)         PROTECT CLASSIFIED INFORMATION         STP 21-24-SMCT           301-371-1200(SL2)         PROCESS CAPTURED MATERIEL			
071-332-5000(SL3)         Prepare an Operation Overlay         STP 21-24-SMCT           071-332-5001(SL3)         Prepare a Situation Map         STP 21-24-SMCT           071-410-0012(SL3)         Conduct Occupation of an Assembly Area         STP 21-24-SMCT           081-831-1047(SL4)         SUPERVISE THE IMPLEMENTATION OF PREVENTIVE MEDICINE POLICIES         STP 21-24-SMCT           091-CLT-3009(SL4)         Supervise Maintenance Operations         STP 21-24-SMCT           101-92Y-0001(SL4)         Supervise Supply Activities         STP 21-24-SMCT           101-92Y-0002(SL3)         Plan Tactical Re-Supply Operations         STP 21-24-SMCT           101-6LT-0198(SL4)         Supervise Tactical Feeding Operation         STP 21-24-SMCT           101-6LT-0198(SL4)         Communicate via a Tactical Readin         STP 21-24-SMCT           101-6LT-0198(SL4)         Comduct Combat Service Support (CSS)         STP 21-24-SMCT           153-37-0002(SL4)         Coordinate Combat Service Support (CSS)         STP 21-24-SMCT           159-200-2020(SL4)         Integrate threat capabilities into mission         STP 21-24-SMCT           301-371-1000(SL1)         REPORT INTELLIGENCE INFORMATION         STP 21-24-SMCT           301-371-1150(SL3)         REPORT INTELLIGENCE AND         STP 21-24-SMCT           301-371-1200(SL2)         PROCESS CAPTURED MATERIEL         STP 21-2			
071-332-5021(SL3)         Prepare a Situation Map         STP 21-24-SMCT           071-410-0012(SL3)         Conduct Occupation of an Assembly Area         STP 21-24-SMCT           081-831-1047(SL4)         SUPERVISE THE IMPLEMENTATION OF PREVENTIVE MEDICINE POLICIES         STP 21-24-SMCT           091-CLT-3009(SL4)         Supervise Maintenance Operations         STP 21-24-SMCT           101-92Y-0001(SL4)         Supervise Supply Activities         STP 21-24-SMCT           101-92Y-0002(SL3)         Plan Tactical Re-Supply Operations         STP 21-24-SMCT           101-CLT-0198(SL4)         Supervise Tactical Feeding Operation         STP 21-24-SMCT           101-CLT-0198(SL4)         Supervise Tactical Feeding Operation         STP 21-24-SMCT           101-CLT-0198(SL4)         Supervise Tactical Feeding Operation         STP 21-24-SMCT           101-CLT-0198(SL4)         Communicate via a Tactical Radio         STP 21-24-SMCT           101-CLT-0198(SL4)         Integrate threat capabilities into mission         STP 21-24-SMCT           151-357-0002(SL4)         Integrate threat capabilities into mission         STP 21-24-SMCT           159-200-2020(SL2)         Conduct Combat Operations According to the Law of War         STP 21-24-SMCT           301-371-1000(SL1)         REPORT INTELLIGENCE INFORMATION         STP 21-1-SMCT           301-371-105(SL3)         IDENTIFY INT			
071-410-0012(SL3)         Conduct Occupation of an Assembly Area         STP 21-24-SMCT           081-831-1047(SL4)         SUPERVISE THE IMPLEMENTATION OF PREVENTIVE MEDICINE POLICIES         STP 21-24-SMCT           091-CLT-3009(SL4)         Supervise Maintenance Operations         STP 21-24-SMCT           101-92Y-0001(SL4)         Supervise Supply Activities         STP 21-24-SMCT           101-QLT-0198(SL4)         Supervise Tactical Re-Supply Operations         STP 21-24-SMCT           113-637-2001(SL1)         Communicate via a Tactical Radio         STP 21-24-SMCT           151-357-0002(SL4)         Coordinate Combat Service Support (CSS)         STP 21-24-SMCT           159-200-2020(SL4)         Departions         STP 21-24-SMCT           159-200-202(SL2)         Conduct Combat Operations According to the Law of War         STP 21-24-SMCT           301-371-1000(SL1)         REPORT INTELLIGENCE INFORMATION STP 21-1-SMCT AND MATERIAL         STP 21-24-SMCT           301-371-1150(SL3)         IDENTIFY INTELLIGENCE AND ELECTRONIC WARFARE (IEW) ASSETS         STP 21-24-SMCT           301-371-1200(SL2)         PROCESS CAPTURED MATERIEL STP 21-24-SMCT           805C-PAD-3591(SL3)         Maintain Accountability of Personnel (Status Report)         STP 21-24-SMCT           805C-PAD-3594(SL3)         Store Classified Information and Materials STP 21-24-SMCT         STP 21-24-SMCT           805C			
081-831-1047(SL4)         SUPERVISE THE IMPLEMENTATION OF PREVENTIVE MEDICINE POLICIES         STP 21-24-SMCT PREVENTIVE MEDICINE POLICIES           091-CLT-3009(SL4)         Supervise Maintenance Operations         STP 21-24-SMCT Supervise Supply Activities           101-92Y-0002(SL3)         Plan Tactical Re-Supply Operations         STP 21-24-SMCT STP 21-24-SMCT Supervise Tactical Reeding Operation           101-CLT-0198(SL4)         Supervise Tactical Feeding Operation         STP 21-24-SMCT STP 21-24-SMCT STP 21-24-SMCT STP 21-24-SMCT STP 21-24-SMCT Coordinate Via a Tactical Radio STP 21-1-SMCT Operations           151-357-0002(SL4)         Coordinate Combat Service Support (CSS)         STP 21-24-SMCT STP 21-24-SMCT Operations According to the Law of War STP 21-24-SMCT STP 21-24-SMCT STP 21-24-SMCT STP 21-24-SMCT STP 21-24-SMCT STP 21-24-SMCT STP 21-1-SMCT AND MATERIAL STP 21-1-SMCT AND MATERIAL STP 21-1-SMCT AND MATERIAL STP 21-24-SMCT ST			
091-CLT-3009(SL4)         Supervise Maintenance Operations         STP 21-24-SMCT           101-92Y-0001(SL4)         Supervise Supply Activities         STP 21-24-SMCT           101-92Y-0002(SL3)         Plan Tactical Re-Supply Operations         STP 21-24-SMCT           101-CLT-0198(SL4)         Supervise Tactical Feeding Operation         STP 21-24-SMCT           113-637-2001(SL1)         Communicate via a Tactical Radio         STP 21-1-SMCT           151-357-0002(SL4)         Coordinate Combat Service Support (CSS)         STP 21-24-SMCT           0perations         STP 21-24-SMCT           159-200-2020(SL4)         Integrate threat capabilities into mission planning.         STP 21-24-SMCT           181-105-2002(SL2)         Conduct Combat Operations According to the Law of War         STP 21-24-SMCT           301-371-1000(SL1)         REPORT INTELLIGENCE INFORMATION         STP 21-1-SMCT           301-371-1052(SL1)         PROTECT CLASSIFIED INFORMATION         STP 21-1-SMCT           301-371-1150(SL3)         PROTECT CLASSIFIED MATERIEL         STP 21-24-SMCT           301-371-1200(SL2)         PROCESS CAPTURED MATERIEL         STP 21-24-SMCT           441-091-3000(SL3)         Supervise the Implementation of Air Defense Measures         STP 21-24-SMCT           805C-PAD-3591(SL3)         Protect Classified Information and Materials         STP 21-24-SMCT <td></td> <td>SUPERVISE THE IMPLEMENTATION OF</td> <td></td>		SUPERVISE THE IMPLEMENTATION OF	
101-92Y-0001(SL4)         Supervise Supply Activities         STP 21-24-SMCT           101-92Y-0002(SL3)         Plan Tactical Re-Supply Operations         STP 21-24-SMCT           101-CLT-0198(SL4)         Supervise Tactical Feeding Operation         STP 21-24-SMCT           113-637-2001(SL1)         Communicate via a Tactical Radio         STP 21-1-SMCT           151-357-0002(SL4)         Coordinate Combat Service Support (CSS)         STP 21-24-SMCT           159-200-2020(SL4)         Integrate threat capabilities into mission planning.         STP 21-24-SMCT           181-105-2002(SL2)         Conduct Combat Operations According to the Law of War         STP 21-24-SMCT           301-371-1000(SL1)         REPORT INTELLIGENCE INFORMATION AND MATERIAL AND MEASURES         STP 21-24-SMCT           301-371-1200(SL2)         PROCESS CAPTURED MATERIEL STP 21-24-SMCT Measures Measures         STP 21-24-SMCT STP 21-24-SMCT STP 21-24-SMCT STP 21-24-SMCT Measures           805C-PAD-3591(SL3)         Mosc-PAD-3594(SL3)         Protect Classified Information and Materials STP 21-24-SMCT STP 21-24-SMCT STP 21-24-SMCT STP 21-24-SMCT STP 21-24-SMCT STP 21-24-SMCT Risk Mgt Process         STP 21-24-SMCT STP 21-24	091-CLT-3009(SL4)		STP 21-24-SMCT
101-92Y-0002(SL3) 101-CLT-0198(SL4) 101-CLT-0198(SL4) 113-637-2001(SL1) 151-357-0002(SL4) 159-200-2020(SL4) 1159-200-2020(SL4) 1159-200-2020(SL2) 181-105-2002(SL2) 181-105-20			
101-CLT-0198(SL4) Supervise Tactical Feeding Operation STP 21-24-SMCT Communicate via a Tactical Radio STP 21-1-SMCT Coordinate Combat Service Support (CSS) STP 21-1-SMCT Operations Integrate threat capabilities into mission planning.  159-200-2020(SL4) Integrate threat capabilities into mission planning.  181-105-2002(SL2) Conduct Combat Operations According to the Law of War REPORT INTELLIGENCE INFORMATION STP 21-1-SMCT AND MATERIAL STP 21-1-SMCT AND MATERIAL STP 21-1-SMCT AND MATERIAL STP 21-24-SMCT ELECTRONIC WARFARE (IEW) ASSETS STP 21-24-SMCT Supervise the Implementation of Air Defense Measures  805C-PAD-3591(SL3) Maintain Accountability of Personnel (Status Report) Protect Classified Information and Materials STP 21-24-SMCT STP 21-24-SMCT Supervise Cross-leveling of Personnel STP 21-24-SMCT STP 21-11-MQS STP			
113-637-2001(SL1) Communicate via a Tactical Radio STP 21-1-SMCT Coordinate Combat Service Support (CSS) STP 21-24-SMCT Operations  159-200-2020(SL4) Integrate threat capabilities into mission planning.  181-105-2002(SL2) Conduct Combat Operations According to the Law of War REPORT INTELLIGENCE INFORMATION STP 21-1-SMCT PROTECT CLASSIFIED INFORMATION STP 21-1-SMCT AND MATERIAL IDENTIFY INTELLIGENCE AND STP 21-24-SMCT ELECTRONIC WARFARE (IEW) ASSETS  301-371-1200(SL2) PROCESS CAPTURED MATERIEL STP 21-24-SMCT Measures  805C-PAD-3591(SL3) Protect Classified Information and Materials STP 21-24-SMCT Report)  805C-PAD-3594(SL3 Store Classified Information and Materials STP 21-24-SMCT Supervise Cross-leveling of Personnel STP 21-24-SMCT STP 21-1-IMQS STP 21-1-IMQS STP 21-1-IMQS STP 21-1-IMQS STP 21-1-IMQS STP 21-II-IMQS STP 21-II-II-III-III-III-III-III-III-III-III			
151-357-0002(SL4) Coordinate Combat Service Support (CSS) STP 21-24-SMCT Operations 159-200-2020(SL4) Integrate threat capabilities into mission planning. 181-105-2002(SL2) Conduct Combat Operations According to the Law of War 301-371-1000(SL1) REPORT INTELLIGENCE INFORMATION STP 21-1-SMCT PROTECT CLASSIFIED INFORMATION STP 21-1-SMCT AND MATERIAL IDENTIFY INTELLIGENCE AND STP 21-24-SMCT ELECTRONIC WARFARE (IEW) ASSETS 301-371-1200(SL2) PROCESS CAPTURED MATERIEL STP 21-24-SMCT Measures 805C-PAD-3591(SL2) Maintain Accountability of Personnel (Status Report) 805C-PAD-3594(SL3 Store Classified Information and Materials STP 21-24-SMCT Supervise Cross-leveling of Personnel STP 21-24-SMCT STP 21-24-SMCT Employ Accident Prevention Measures and Risk Mgt Process 850-001-3001(SL3) Control Mission Safety Hazard STP 21-24-SMCT STP 21-14-MQS STP 21-14-MQS STP 21-14-MQS			
159-200-2020(SL4) Integrate threat capabilities into mission planning.  181-105-2002(SL2) Conduct Combat Operations According to the Law of War  301-371-1000(SL1) REPORT INTELLIGENCE INFORMATION STP 21-1-SMCT PROTECT CLASSIFIED INFORMATION STP 21-1-SMCT AND MATERIAL  301-371-1150(SL3) IDENTIFY INTELLIGENCE AND STP 21-24-SMCT ELECTRONIC WARFARE (IEW) ASSETS  301-371-1200(SL2) PROCESS CAPTURED MATERIEL STP 21-24-SMCT Measures Measures  805C-PAD-2461(SL2) Maintain Accountability of Personnel (Status Report)  805C-PAD-3591(SL3 Store Classified Information and Materials STP 21-24-SMCT Supervise Cross-leveling of Personnel STP 21-24-SMCT Supervise Cross-leveling of Personnel STP 21-24-SMCT Risk Mgt Process  850-001-3001(SL3) Control Mission Safety Hazard STP 21-24-SMCT STP 21-24-SMCT Risk Mgt Into Platoon STP 21-24-SMCT STP 21-24-SMCT STP 21-24-SMCT STP 21-24-SMCT Risk Mgt Into Platoon STP 21-24-SMCT STP 21-24-SMCT STP 21-24-SMCT STP 21-24-SMCT STP 21-24-SMCT STP 21-24-SMCT Risk Mgt Into Platoon STP 21-24-SMCT STP 21-11-MQS		Coordinate Combat Service Support (CSS)	
Law of War  301-371-1000(SL1) 301-371-1052(SL1) PROTECT CLASSIFIED INFORMATION AND MATERIAL  301-371-1150(SL3) IDENTIFY INTELLIGENCE AND ELECTRONIC WARFARE (IEW) ASSETS  301-371-1200(SL2) PROCESS CAPTURED MATERIEL STP 21-24-SMCT Measures  805C-PAD-2461(SL2 Maintain Accountability of Personnel (Status Report) Protect Classified Information and Materials STP 21-24-SMCT Report)  805C-PAD-3591(SL3 Protect Classified Information and Materials STP 21-24-SMCT SUPERVISE Cross-leveling of Personnel STP 21-24-SMCT SUPERVISE CROSS-LEVELING OF PERSONNEL STP 21-24-SMCT SUPERVISE CROSS-LEVELING OF PERSONNEL STP 21-24-SMCT Risk Mgt Process STP 21-24-SMCT STP 21-1-IMQS STP 21-1-IMQS STP 21-1-IMQS STP 21-1-IMQS STP 21-1-IMQS STP 21-1-IMQS	159-200-2020(SL4)		STP 21-24-SMCT
301-371-1052(SL1) PROTECT CLASSIFIED INFORMATION AND MATERIAL  301-371-1150(SL3) IDENTIFY INTELLIGENCE AND ELECTRONIC WARFARE (IEW) ASSETS  301-371-1200(SL2) PROCESS CAPTURED MATERIEL STP 21-24-SMCT Measures  805C-PAD-2461(SL2) Maintain Accountability of Personnel (Status Report)  805C-PAD-3591(SL3) Protect Classified Information and Materials STP 21-24-SMCT Store Classified Information and Materials STP 21-24-SMCT STP 21-1-1-MQS	181-105-2002(SL2)		STP 21-24-SMCT
AND MATERIAL  301-371-1150(SL3) IDENTIFY INTELLIGENCE AND STP 21-24-SMCT ELECTRONIC WARFARE (IEW) ASSETS  301-371-1200(SL2) PROCESS CAPTURED MATERIEL STP 21-24-SMCT Measures  805C-PAD-2461(SL2 Maintain Accountability of Personnel (Status Report)  805C-PAD-3591(SL3 Protect Classified Information and Materials STP 21-24-SMCT Store Classified Information and Materials STP 21-24-SMCT SUBJECT STP 21-24-SMCT STP 21-1-1-MQS STP 21-1-1-MQS STP 21-1-MQS			
ELECTRONIC WARFARE (IEW) ASSETS  301-371-1200(SL2) PROCESS CAPTURED MATERIEL STP 21-24-SMCT  441-091-3000(SL3) Supervise the Implementation of Air Defense Measures  805C-PAD-2461(SL2 Maintain Accountability of Personnel (Status Report)  805C-PAD-3591(SL3 Protect Classified Information and Materials STP 21-24-SMCT  805C-PAD-3594(SL3 Store Classified Information and Materials STP 21-24-SMCT  805C-PAD-4595(SL4 Supervise Cross-leveling of Personnel STP 21-24-SMCT  850-001-2000(SL2) Employ Accident Prevention Measures and Risk Mgt Process  850-001-3001(SL3) Control Mission Safety Hazard STP 21-24-SMCT  850-001-4001(SL4) Integrate Risk Mgt Into Platoon STP 21-24-SMCT  S1-9011.07-0001 Describe the Brigade Fight STP 21-II-MQS  S3-9001.18-0002 Minimize Combat Stress STP 21-II-MQS	301-371-1052(SL1)		STP 21-1-SMCT
441-091-3000(SL3)  Supervise the Implementation of Air Defense Measures  805C-PAD-2461(SL2 Maintain Accountability of Personnel (Status Report)  805C-PAD-3591(SL3 Protect Classified Information and Materials 805C-PAD-3594(SL3 Store Classified Information and Materials 805C-PAD-4595(SL4 Supervise Cross-leveling of Personnel 850-001-2000(SL2)  Employ Accident Prevention Measures and Risk Mgt Process  850-001-3001(SL3)  Control Mission Safety Hazard STP 21-24-SMCT STP 21-24-SMCT STP 21-24-SMCT STP 21-24-SMCT STP 21-24-SMCT STP 21-24-SMCT STP 21-11-MQS STP 21-1-IMQS STP 21-1-IMQS STP 21-1-IMQS STP 21-1-IMQS STP 21-1-IMQS	301-371-1150(SL3)		STP 21-24-SMCT
Measures  Maintain Accountability of Personnel (Status Report)  805C-PAD-3591(SL3 Protect Classified Information and Materials STP 21-24-SMCT Store Classified Information and Materials STP 21-24-SMCT Supervise Cross-leveling of Personnel STP 21-24-SMCT Supervise Cross-leveling of Personnel STP 21-24-SMCT Supervise Cross-leveling of Personnel STP 21-24-SMCT Risk Mgt Process  850-001-2000(SL2) Employ Accident Prevention Measures and Risk Mgt Process  850-001-3001(SL3) Control Mission Safety Hazard STP 21-24-SMCT STP 21-24-SMCT Integrate Risk Mgt Into Platoon STP 21-24-SMCT STP 21-II-MQS STP 21-II-MQS  S3-9001.18-0002 Minimize Combat Stress STP 21-II-MQS			
Report)  805C-PAD-3591(SL3 Protect Classified Information and Materials STP 21-24-SMCT  805C-PAD-3594(SL3 Store Classified Information and Materials STP 21-24-SMCT  805C-PAD-4595(SL4 Supervise Cross-leveling of Personnel STP 21-24-SMCT  850-001-2000(SL2) Employ Accident Prevention Measures and Risk Mgt Process  850-001-3001(SL3) Control Mission Safety Hazard STP 21-24-SMCT  850-001-4001(SL4) Integrate Risk Mgt Into Platoon STP 21-24-SMCT  S1-9011.07-0001 Describe the Brigade Fight STP 21-II-MQS  S3-9001.18-0002 Minimize Combat Stress STP 21-II-MQS	,	Measures	
805C-PAD-3594(SL3 Store Classified Information and Materials STP 21-24-SMCT Supervise Cross-leveling of Personnel STP 21-24-SMCT Employ Accident Prevention Measures and Risk Mgt Process  850-001-3001(SL3) Control Mission Safety Hazard STP 21-24-SMCT STP 21-24-SMCT Integrate Risk Mgt Into Platoon STP 21-24-SMCT STP 21-1-IMQS STP 21-II-MQS STP 21-II-MQS STP 21-II-MQS STP 21-II-MQS STP 21-II-MQS	805C-PAD-2461(SL2	· · · · · · · · · · · · · · · · · · ·	STP 21-24-SMCT
805C-PAD-4595(SL4 Supervise Cross-leveling of Personnel STP 21-24-SMCT Employ Accident Prevention Measures and Risk Mgt Process  850-001-3001(SL3) Control Mission Safety Hazard STP 21-24-SMCT STP 21-24-SMCT Integrate Risk Mgt Into Platoon STP 21-24-SMCT STP-9011.07-0001 Describe the Brigade Fight STP 21-II-MQS STP 21-II-MQS STP 21-II-MQS STP 21-II-MQS STP 21-II-MQS	805C-PAD-3591(SL3		STP 21-24-SMCT
850-001-2000(SL2) Employ Accident Prevention Measures and Risk Mgt Process 850-001-3001(SL3) Control Mission Safety Hazard STP 21-24-SMCT 850-001-4001(SL4) Integrate Risk Mgt Into Platoon STP 21-24-SMCT S1-9011.07-0001 Describe the Brigade Fight STP 21-II-MQS S3-9001.18-0002 Minimize Combat Stress STP 21-II-MQS			
Risk Mgt Process  850-001-3001(SL3) Control Mission Safety Hazard STP 21-24-SMCT  850-001-4001(SL4) Integrate Risk Mgt Into Platoon STP 21-24-SMCT  S1-9011.07-0001 Describe the Brigade Fight STP 21-II-MQS  S3-9001.18-0002 Minimize Combat Stress STP 21-II-MQS			
850-001-4001(SL4) Integrate Risk Mgt Into Platoon STP 21-24-SMCT S1-9011.07-0001 Describe the Brigade Fight STP 21-II-MQS S3-9001.18-0002 Minimize Combat Stress STP 21-II-MQS	850-001-2000(SL2)	Risk Mgt Process	STP 21-24-SMCT
S1-9011.07-0001 Describe the Brigade Fight STP 21-II-MQS STP 21-I-MQS S3-9001.18-0002 Minimize Combat Stress STP 21-II-MQS			
S3-9001.18-0002 Minimize Combat Stress STP 21-II-MQS STP 21-II-MQS			
S3-9001.18-0002 Minimize Combat Stress STP 21-II-MQS	S1-9011.07-0001	Describe the Brigade Fight	
	00 0004 40 0000	Michael a October Of	
	S3-9001.18-0002	Minimize Combat Stress	

**Task Number** S3-9060.00-1000

**Task Title**Conduct Small Unit Combat Operations
According to the Law of War

**References** STP 21-II-MQS

STP 21-I-MQS

SUPPORTING COLLECTIVE TASKS: NONE

#### **OPFOR TASKS AND STANDARDS**

**TASK:** Disrupt Enemy Movement and Operations Using Tactical Nuclear Weapons (34-OPFOR-1002)

**CONDITION:** Orders have been received to use tactical nuclear weapons in the enemy's rear. Key locations have been identified.

**STANDARD:** Tactical nuclear missiles were delivered on target. Movement of equipment and supplies was disrupted or delayed to forward areas. Enemy equipment and supplies were destroyed. A high rate of nuclear casualties was inflicted among enemy troops.

**TASK:** Disrupt Enemy Movement and Operations Using Persistent and Non-Persistent Chemical Weapons (34-OPFOR-1001)

**CONDITION:** Conventional artillery weapons or aircraft are available to deliver chemical weapons. Routes and key bases in the rear area have been selected.

**STANDARD:** Chemical agents were delivered into targeted areas. The movement of enemy supplies and equipment to forward areas was delayed by disrupting command and control systems. Enemy movement was successfully channeled into predesignated ambush areas. Enemy supplies and equipment were contaminated. A high rate of casualties were inflicted on enemy forces.

**ELEMENTS: COMMAND SECTION** 

S3 SECTION

**TASK:** Supervise MI Battalion IEW Operations During Mission Execution (34-1-9011)

(<u>FM 34-10</u>) (FM 100-5) (FM 101-5)

(FM 34-13)

**ITERATION:** 1 2 3 4 5 M (Circle)

COMMANDER/LEADER ASSESSMENT: T P U (Circle)

**CONDITIONS:** Given a deployed military intelligence battalion in support of a divisional mission in a theater of operations; incoming intelligence from corps and/or national sources; and communications with higher, adjacent, and subordinate units. A division operations order or fragmentary order has been received. Some iterations of this task should be performed in MOPP4.

**TASK STANDARDS:** The military intelligence battalion supervised the execution of intelligence and electronic warfare missions, as assigned by the G3 in support of the division's tactical operations.

TASK STEPS AND PERFORMANCE MEASURES	GO	NO-GO
The S3 establishes the battalion tactical operations center in support of tactical operations (34-1-0407).		
<ol> <li>Analysis and control element (ACE) personnel collocate and establish the analysis and control element with the division main tactical operations center (TOC) (34-7-2017).</li> <li>NOTE: The ACE is OPCON to the division and is normally collocated with the division main TOC.</li> </ol>		
* 3. The XO and the headquarters and headquarters operations company commander supervise the establishment of administration and logistics center operations in support of the battalion's mission.		
<ol> <li>The S3 section plans military intelligence battalion intelligence and electronic warfare operations based upon an OPORD or FRAGO from higher headquarters (34-1-0400).</li> </ol>		
<ul> <li>* 5. The staff, under the direction of the S3, develops the battalion OPORD to support the assigned mission (34-1-0406).</li> </ul>		
<ul> <li>* 6. The commander and S3 supervise the deployment of intelligence and electronic warfare assets within the division's area of operations.</li> </ul>		
<ul> <li>* 7. The commander and staff maintain operational and logistical situational awareness throughout the course of assigned operations.</li> </ul>		
* 8. The commander takes necessary actions throughout the mission to prevent battlefield stress (12-1-C401).		
<ol> <li>Upon a change of mission, the S2 and S3 sections displace the battalion tactical operations center, while maintaining communications with higher, adjacent, and subordinate elements.</li> </ol>		

TASK PERFORMANCE / EVALUATION SUMMARY BLOCK							
ITERATION	1	2	3	4	5	M	TOTAL
TOTAL TASK STEPS EVALUATED							
TOTAL TASK STEPS "GO"							
TRAINING STATUS "GO"/"NO-GO"							

<sup>&</sup>quot;\*" indicates a leader task step.

Task Number	Task Title	References
01-0401.20-0001	Direct Unit Air Defense	STP 21-II-MQS
		STP 21-I-MQS
01-1940.00-1001	Supervise Construction of Obstacles	STP 21-II-MQS
		STP 21-I-MQS
01-3301.02-0011	Defend a Company Position	STP 21-II-MQS
		STP 21-I-MQS
01-4965.90-0001	Supervise Unit Maintenance Operations	STP 21-II-MQS
		STP 21-I-MQS
01-9001.17-0003	Build a Cohesive Unit or Organization	STP 21-II-MQS
04 0004 40 0000	Tall - Ol ( - O Otal( O )	STP 21-I-MQS
01-9001.19-0002	Take Charge of a Company, Staff Section, or Equivalent Sized Organization	STP 21-II-MQS
		STP 21-I-MQS
01-9007.01-0250	Brief to Inform, Persuade, or Direct	STP 21-II-MQS
0.4 0.0 4 7 0.0 0.0 0.0		STP 21-I-MQS
01-9017.02-0002	Conduct a Battle Analysis	STP 21-II-MQS
00 0470 04 4005	Denferms Westings Otherwalls Assessation at Heit	STP 21-I-MQS
03-0170.01-1005	Perform Wartime Strength Accounting at Unit Level	STP 21-II-MQS
		STP 21-I-MQS
03-4995.90-0010	Direct Vehicle and Equipment Recovery Operations	STP 21-II-MQS
		STP 21-I-MQS
03-5105.00-0002	Direct Field Feeding Operations	STP 21-II-MQS
00 0040 00 0000	O and the Helf December of the Market and LETALL	STP 21-I-MQS
03-8310.00-9000	Supervise Unit Preventive Medicine and Field Sanitation Procedures	STP 21-II-MQS
		STP 21-I-MQS
03-9001.10-0004	Apply the Ethical Decision-Making Process as a Commander or Staff Officer	STP 21-II-MQS
		STP 21-I-MQS
03-9001.11-0002	Establish a Positive Command Climate	STP 21-II-MQS
		STP 21-I-MQS
03-9001.12-0003	Communicate Effectively as a Commander or Staff Officer	STP 21-II-MQS
		STP 21-I-MQS
03-9001.13-0001	Solve Problems Using the Military Problem Solving Process	STP 21-II-MQS
		STP 21-I-MQS
03-9001.14-0002	Motivate Subordinates to Accomplish Unit Missions	STP 21-II-MQS
		STP 21-I-MQS
03-9003.02-0001	Manage Accident Risk in Unit Operations	STP 21-II-MQS

	SUPPORTING INDIVIDUAL TASKS	
Task Number	Task Title	References
		STP 21-I-MQS
03-9003.03-0001	Supervise the Management of Accident Risk in Unit Operations	STP 21-II-MQS
04 0000 00 0044		STP 21-I-MQS
04-3303.02-0014	Prepare Platoon or Company Combat Orders	STP 21-II-MQS
		STP 21-I-MQS
04-3303.02-0037	Navigate While Mounted	STP 21-II-MQS
04 5000 00 0040		STP 21-I-MQS
04-5030.00-2013	Implement Mission-Oriented Protective Posture Based on Threat or Direction	STP 21-II-MQS
074 000 5500(01.0)		STP 21-I-MQS
071-326-5502(SL2)	Issue a Fragmentary Order	STP 21-24-SMCT
071-326-5503(SL2)	Issue a Warning Order	STP 21-24-SMCT
071-326-5505(SL2)	Issue an Oral Operation Order	STP 21-24-SMCT
071-326-5705(SL2)	Establish an Observation Post	STP 21-24-SMCT
071-329-1019(SL2)	Use a Map Overlay	STP 21-24-SMCT
071-332-5000(SL3)	Prepare an Operation Overlay	STP 21-24-SMCT
071-332-5021(SL3)	Prepare a Situation Map	STP 21-24-SMCT
071-410-0012(SL3)	Conduct Occupation of an Assembly Area	STP 21-24-SMCT
081-831-1047(SL4)	SUPERVISE THE IMPLEMENTATION OF PREVENTIVE MEDICINE POLICIES	STP 21-24-SMCT
091-CLT-3009(SL4)	Supervise Maintenance Operations	STP 21-24-SMCT
101-92Y-0001(SL4)	Supervise Supply Activities	STP 21-24-SMCT
101-92Y-0002(SL3)	Plan Tactical Re-Supply Operations	STP 21-24-SMCT
101-CLT-0198(SL4)	Supervise Tactical Feeding Operation	STP 21-24-SMCT
113-637-2001(SL1)	Communicate via a Tactical Radio	STP 21-1-SMCT
151-357-0002(SL4)	Coordinate Combat Service Support (CSS) Operations	STP 21-24-SMCT
159-200-2020(SL4)	Integrate threat capabilities into mission planning.	STP 21-24-SMCT
181-105-2002(SL2)	Conduct Combat Operations According to the Law of War	STP 21-24-SMCT
301-371-1000(SL1)	REPORT INTELLIGENCE INFORMATION	STP 21-1-SMCT
301-371-1052(SL1)	PROTECT CLASSIFIED INFORMATION AND MATERIAL	STP 21-1-SMCT
301-371-1150(SL3)	IDENTIFY INTELLIGENCE AND ELECTRONIC WARFARE (IEW) ASSETS	STP 21-24-SMCT
301-371-1200(SL2)	PROCESS CAPTURED MATERIEL	STP 21-24-SMCT
441-091-3000(SL3)	Supervise the Implementation of Air Defense Measures	STP 21-24-SMCT
805C-PAD-2461(SL2	Maintain Accountability of Personnel (Status Report)	STP 21-24-SMCT
805C-PAD-4595(SL4	Supervise Cross-leveling of Personnel	STP 21-24-SMCT
850-001-2000(SL2)	Employ Accident Prevention Measures and Risk Mgt Process	STP 21-24-SMCT
850-001-3001(SL3)	Control Mission Safety Hazard	STP 21-24-SMCT
850-001-4001(SL4)	Integrate Risk Mgt Into Platoon	STP 21-24-SMCT
S1-9011.07-0001	Describe the Brigade Fight	STP 21-II-MQS
		STP 21-I-MQS
S3-9001.18-0002	Minimize Combat Stress	STP 21-II-MQS
		STP 21-I-MQS
S3-9060.00-1000	Conduct Small Unit Combat Operations According to the Law of War	STP 21-II-MQS

Task Number Task Title References
STP 21-I-MQS

SUPPORTING COLLECTIVE TASKS: NONE

#### **OPFOR TASKS AND STANDARDS**

TASK: Disrupt Enemy Movement and Operations Using Tactical Nuclear Weapons (34-OPFOR-1002)

**CONDITION:** Orders have been received to use tactical nuclear weapons in the enemy's rear. Key locations have been identified.

**STANDARD:** Tactical nuclear missiles were delivered on target. Movement of equipment and supplies was disrupted or delayed to forward areas. Enemy equipment and supplies were destroyed. A high rate of nuclear casualties was inflicted among enemy troops.

TASK: Conduct Air Attacks (34-OPFOR-1006)

**CONDITION:** OPFOR elements in the rear area have forwarded the coordinates of enemy facilities/elements. OPFOR aircraft have been dispatched to attack enemy installations or convoys.

**STANDARD:** Support sites, command and control facilities, and/or convoys were located. Attack runs on designated targets were conducted. Enemy equipment, supplies, and vehicles were destroyed and enemy personnel were killed.

**TASK:** Disrupt Enemy Movement and Operations Using Persistent and Non-Persistent Chemical Weapons (34-OPFOR-1001)

**CONDITION:** Conventional artillery weapons or aircraft are available to deliver chemical weapons. Routes and key bases in the rear area have been selected.

**STANDARD:** Chemical agents were delivered into targeted areas. The movement of enemy supplies and equipment to forward areas was delayed by disrupting command and control systems. Enemy movement was successfully channeled into predesignated ambush areas. Enemy supplies and equipment were contaminated. A high rate of casualties were inflicted on enemy forces.

**TASK:** Conduct Electronic Warfare (34-OPFOR-1012)

**CONDITION:** OPFOR employs collection and direction finding assets (ground and air), to monitor and locate enemy forces.

**STANDARD:** The positions of enemy command, intelligence, and logistics units were located. The locations of the positions were forwarded to OPFOR headquarters. Jamming signals were used against enemy radio receivers. Enemy radio nets were monitored and all information of intelligence value was reported to OPFOR HQ.

**ELEMENT: ACE** 

TASK: Conduct Intelligence Functions for Deployment (DIV) (34-7-2032)

 (FM 34-130)
 (FM 101-5)
 (FM 34-1)

 (FM 34-10)
 (FM 34-25)
 (FM 34-3)

 (FM 71-100)
 (FM 34-3)

**ITERATION:** 1 2 3 4 5 M (Circle)

COMMANDER/LEADER ASSESSMENT: T P U (Circle)

**CONDITIONS:** The division has received a deployment operations order/operations plan. The commander has issued his deployment guidance to the division staff. The corps operations order/operations plan and standing operating procedures are available. The division continuously receives messages from the appropriate headquarters and subordinate units. Some iterations of this task should be performed in MOPP4.

**TASK STANDARDS:** Intelligence preparation of the battlefield was conducted, gaps in the intelligence data base were identified, priority intelligence requirements and information requirements were recommended, and the intelligence estimate was produced to support deployment.

TASK STEPS AND PERFORMANCE MEASURES	GO	NO-GO
* 1. G2 analyzes the area of operations.		
* 2. G2 coordinates with corps G2 to obtain required information.		
<ol><li>G2 operations identifies organic personnel and system shortfalls and requests support/augmentation.</li></ol>		
<ul> <li>4. Analysis and control element collects intelligence products.</li> <li>a. Collects imagery.</li> <li>b. Collects area studies (terrain and weather).</li> <li>c. Creates or updates intelligence database.</li> </ul>		
5. G2 operations provides classified documents and map services.		
<ol><li>G2 operations and analysis and control element conduct intelligence preparation of the battlefield (Task 34-7-2003).</li></ol>		
<ol><li>G2 operations and analysis and control element identify gaps in intelligence database.</li></ol>		
<ol><li>G2 operations prepares intelligence estimate and annex and develops threat models prior to deployment (Task 34-6-2004).</li></ol>		
<ul> <li>9. G2 recommends priority intelligence requirements and information requirements to support the concept of operation (Task 34-6-2005).</li> </ul>		
<ol> <li>G2 operations and analysis and control element provide intelligence briefings on theater of operations.</li> </ol>		
<ul> <li>11. G2 operations implements security measures as required.</li> <li>a. Performs personnel security functions (Task 34-5-C502).</li> <li>b. Implements information security procedures (Task 34-5-C501).</li> <li>c. Implements physical security procedures.</li> <li>d. Implements commander's operations security program.</li> <li>e. Implement electronic security procedures (Task 34-5-C503).</li> </ul>		

TASK STEPS AND PERFORMANCE MEASURES	GO	NO-GO
f. Implement signal security/communications security procedures (Task 34-5-C504).		

TASK PERFORMANCE / EVALUATION SUMMARY BLOCK							
ITERATION	1	2	3	4	5	М	TOTAL
TOTAL TASK STEPS EVALUATED							
TOTAL TASK STEPS "GO"							
TRAINING STATUS "GO"/"NO-GO"							

<sup>&</sup>quot;\*" indicates a leader task step.

Task Number	Task Title	References
01-9001.19-0002	Take Charge of a Company, Staff Section, or Equivalent Sized Organization	STP 21-II-MQS
		STP 21-I-MQS
01-9007.01-0130	Write to Persuade a Decision Maker to Choose a Course of Action	STP 21-II-MQS
		STP 21-I-MQS
01-9007.01-0250	Brief to Inform, Persuade, or Direct	STP 21-II-MQS
		STP 21-I-MQS
01-9017.02-0002	Conduct a Battle Analysis	STP 21-II-MQS
		STP 21-I-MQS
03-9001.10-0004	Apply the Ethical Decision-Making Process as a Commander or Staff Officer	STP 21-II-MQS
		STP 21-I-MQS
03-9001.12-0003	Communicate Effectively as a Commander or Staff Officer	STP 21-II-MQS
		STP 21-I-MQS
03-9001.13-0001	Solve Problems Using the Military Problem Solving Process	STP 21-II-MQS
	· ·	STP 21-I-MQS
03-9003.02-0001	Manage Accident Risk in Unit Operations	STP 21-II-MQS
		STP 21-I-MQS
03-9003.03-0001	Supervise the Management of Accident Risk in Unit Operations	STP 21-II-MQS
	·	STP 21-I-MQS
04-9007.01-0220	Write to Inform or Direct	STP 21-II-MQS
		STP 21-I-MQS

## SUPPORTING COLLECTIVE TASKS: NONE

### **OPFOR TASKS AND STANDARDS**

TASK: Disrupt Enemy Movement and Operations Using Tactical Nuclear Weapons (34-OPFOR-1002)

**CONDITION:** Orders have been received to use tactical nuclear weapons in the enemy's rear. Key locations have been identified.

**STANDARD:** Tactical nuclear missiles were delivered on target. Movement of equipment and supplies was disrupted or delayed to forward areas. Enemy equipment and supplies were destroyed. A high rate of nuclear casualties was inflicted among enemy troops.

TASK: Conduct Raid (34-OPFOR-1009)

**CONDITION:** OPFOR element has occupied an objective rally point and has orders to conduct a raid on a rear area base.

**STANDARD:** Enemy forces were surprised. Assaulted enemy support base and accomplished assigned tasks. Specified equipment and supplies were destroyed. Decisive engagement was avoided. All personnel were withdrawn from the area within the prescribed time. The collected intelligence data satisfied the Priority Intelligence Requirements.

**ELEMENTS: CE/IEW MAINT PLT HQ** 

**COMPANY HEADQUARTERS** 

SVC SPT PLT HQ COMPANY

ANAL & CTRL ELEM HQ

**TASK:** Conduct a Convoy (55-2-C324.34-0001) (FM 55-30) (FM 9-16)

TERATION: 1 2 3 4 5 M (Circle)

COMMANDER/LEADER ASSESSMENT: T P U (Circle)

**CONDITIONS:** An operation order requires the element to move and conduct operations at a new location. The operations order provides the new location. Threat mounted forces up to company size have been operating in the area through which the route passes. The company standing operating procedures with movement readiness levels and the current load plans are available. The convoy is performed during daylight and darkness, including blackout conditions. Radio and visual signals will be used for convoy control. Column may conduct halts. Some iterations of this task should be performed in MOPP4.

**TASK STANDARDS:** The company conducted the convoy and arrived at its new location by the time specified in the operations order. Time required to conduct the convoy increases when conducting task in MOPP-4.

TASK STEPS AND PERFORMANCE MEASURES	GO	NO-GO
* 1. Company commander conducts a map reconnaissance using all available positional/navigational and terrain analysis capabilities to include space based assets.  a. Identifies start point. b. Identifies locations of friendly units. c. Identifies potential ambush sites. d. Identifies check points. e. Identifies sites for scheduled halts. f. Identifies release point.  2. Reconnaissance party conducts a route reconnaissance using all available positional/navigational and mapping capabilities available. a. Wears designated MOPP gear. b. Activates automatic chemical alarm. c. Monitors radiation monitoring devices. d. Verifies map information. e. Lists capacities of bridges and underpasses. f. Lists locations of culverts, ferries, forging areas, steep grades, and possible ambush sites. g. Prepares map overlay. h. Computes travel time. i. Prepares strip map.		
* 3. Convoy commander coordinates for required support with higher headquarters. a. Coordinates for military police. b. Coordinates for medical support. c. Coordinates for fire support. d. Coordinates for engineer support. e. Coordinates for maintenance contact team support.		

TASK STEPS AND PERFORMANCE MEASURES	GO	NO-GO
f. Coordinates for additional requirements.		
<ul> <li>4. Prepare vehicles and equipment.</li> <li>a. Perform preventive maintenance checks and services.</li> <li>b. Correct minor deficiencies.</li> <li>c. Report major deficiencies.</li> <li>d. Harden vehicles using sandbags and/or other authorized materials.</li> <li>e. Cover unit identification markings on vehicles and personnel.</li> <li>f. Cover or remove reflective surfaces.</li> <li>g. Place antennas at lowest height.</li> <li>h. Turn radio volumes and squelches to lowest setting consistent with operational requirements.</li> </ul>		
* 5. Convoy commander organizes convoy.  a. Assigns cargo vehicle positions. b. Assigns control vehicles without setting a pattern. c. Assigns recovery vehicle(s) position. d. Assigns hardened vehicle(s) near the head of the convoy. e. Assigns passenger locations. f. Assigns air guards. g. Organizes trail party element. h. Provides vehicle position listings to trail party leader.		
* 6. Convoy commander briefs convoy personnel.  a. Briefs strip maps to each vehicle driver.  b. Briefs convoy chain of command.  c. Briefs convoy route.  d. Prescribes the rate of march and catch up speed.  e. Briefs convoy intervals.  f. Identifies scheduled halts.  g. Briefs accident and breakdown procedures.  h. Briefs immediate action security measures.  i. Briefs blackout condition procedures.  j. Identifies location of medical support.  k. Identifies location of maintenance support.  l. Briefs communication procedures.  m. Provides location and identification of destination.		
<ul> <li>7. Cross start point.</li> <li>a. Cross at specified time.</li> <li>b. Verify the vehicles which have crossed the start point.</li> <li>c. Forward start point crossing report to the convoy commander when the entire unit has passed the start point.</li> </ul>		
<ul> <li>* 8. Convoy commander provides convoy information to higher headquarters.</li> <li>a. Reports start point crossing time.</li> <li>b. Reports checkpoint(s) clearance when crossed.</li> <li>c. Reports data that conflicts with maps.</li> <li>d. Employs correct signal operating instructions codes in all transmissions.</li> <li>e. Reports release point crossing time.</li> </ul>		
<ul> <li>9. Maintain march discipline.</li> <li>a. Maintain designated march speed.</li> <li>b. Maintain proper vehicle interval.</li> <li>c. Cross checkpoints as scheduled.</li> <li>d. React correctly to convoy commander's signals.</li> </ul>		

TASK STEPS AND PERFORMANCE MEASURES	GO	NO-GO
e. Maintain security throughout movement and during halts.		
<ul> <li>10. Conduct scheduled halt(s).</li> <li>a. Stop column at prescribed time.</li> <li>b. Maintain prescribed vehicular interval.</li> <li>c. Move vehicles off road.</li> <li>d. Establish local security.</li> <li>e. Perform preventive maintenance checks and services.</li> <li>f. Inspect vehicle loads.</li> <li>g. Depart at specified times.</li> </ul>		
<ul> <li>11. Conduct unscheduled halt(s).</li> <li>a. Alert march column.</li> <li>b. Report stoppage to higher headquarters.</li> <li>c. Maintain prescribed vehicular interval.</li> <li>d. Establish local security.</li> <li>e. Report resumption of march to higher headquarters.</li> </ul>		
<ul> <li>12. Move under blackout conditions.</li> <li>a. Provide visual adjustment period.</li> <li>b. Prepare vehicles for blackout conditions.</li> <li>c. Maintain prescribed vehicle distances.</li> <li>d. Wear night vision goggles (specified personnel).</li> <li>e. Wear regular eye protection goggles.</li> <li>f. Employ ground guides during poor visibility periods.</li> </ul>		
<ul> <li>13. Trail party recovers disabled vehicles.</li> <li>a. Inspects disabled vehicle.</li> <li>b. Repairs disabled vehicle when possible.</li> <li>c. Tows vehicles.</li> <li>d. Reports vehicle status to convoy commander.</li> </ul>		
<ul> <li>14. Move through urban areas.</li> <li>a. Identify weight, height, and width restrictions.</li> <li>b. Employ close column formation.</li> <li>c. Obey traffic control directions.</li> <li>d. Employ direction guides at critical intersections.</li> </ul>		
<ul><li>15. Cross release point.</li><li>a. Cross at specified time.</li><li>b. Verify the vehicles which crossed the release point.</li><li>c. Forward crossing report to higher headquarters.</li></ul>		

TASK PERFORMANCE / EVALUATION SUMMARY BLOCK							
ITERATION 1 2 3 4 5 M TOTA							TOTAL
TOTAL TASK STEPS EVALUATED							
TOTAL TASK STEPS "GO"							
TRAINING STATUS "GO"/"NO-GO"							

<sup>&</sup>quot;\*" indicates a leader task step.

Task Number	Task Title	References
01-7200.75-0100	Conduct Convoy Operations	STP 21-II-MQS
		STP 21-I-MQS
01-7300.75-0500	Plan Convoy Operations	STP 21-II-MQS
		STP 21-I-MQS
01-9001.19-0002	Take Charge of a Company, Staff Section, or Equivalent Sized Organization	STP 21-II-MQS
		STP 21-I-MQS
031-503-3008(SL2)	IMPLEMENT MISSION-ORIENTED PROTECTIVE POSTURE	STP 21-24-SMCT
03-4651.90-0001	Supervise Training and Licensing of Unit Equipment Operators	STP 21-II-MQS
		STP 21-I-MQS
03-4966.90-0010	Supervise Preventive Maintenance Checks and Services	STP 21-II-MQS
		STP 21-I-MQS
03-4995.90-0010	Direct Vehicle and Equipment Recovery Operations	STP 21-II-MQS
		STP 21-I-MQS
03-9003.02-0001	Manage Accident Risk in Unit Operations	STP 21-II-MQS
		STP 21-I-MQS
03-9003.03-0001	Supervise the Management of Accident Risk in Unit Operations	STP 21-II-MQS
		STP 21-I-MQS
04-5030.00-2013	Implement Mission-Oriented Protective Posture Based on Threat or Direction	STP 21-II-MQS
		STP 21-I-MQS
071-326-5502(SL2)	Issue a Fragmentary Order	STP 21-24-SMCT
071-326-5503(SL2)	Issue a Warning Order	STP 21-24-SMCT
071-326-5505(SL2)	Issue an Oral Operation Order	STP 21-24-SMCT
071-326-5805(SL3)	Conduct a Route Reconnaissance Mission	STP 21-24-SMCT
071-329-1030(SL1)	Navigate from One Point on the Ground to Another Point While Mounted	STP 21-1-SMCT
071-710-0006(SL1)	Plan Use of Night Vision Devices	STP 21-1-SMCT
091-CLT-4029(SL2)	Supervise Preventive Maintenance Checks and Services (PMCS)	STP 21-24-SMCT
113-637-2001(SL1)	Communicate via a Tactical Radio	STP 21-1-SMCT
151-357-0001(SL4)	Supervise CSS Functions During Platoon Operations	STP 21-24-SMCT
441-091-3000(SL3)	Supervise the Implementation of Air Defense Measures	STP 21-24-SMCT
551-721-4326(SL4)	PERFORM DUTIES AS CONVOY COMMANDER	STP 21-24-SMCT
551-88M-0001(SL3)	Lead a Convoy Serial/March Unit	STP 21-24-SMCT
551-88M-0005(SL1)	Operate a Vehicle in a Convoy	STP 21-1-SMCT
850-001-2000(SL2)	Employ Accident Prevention Measures and Risk Mgt Process	STP 21-24-SMCT
850-001-3001(SL3)	Control Mission Safety Hazard	STP 21-24-SMCT
850-001-4001(SL4)	Integrate Risk Mgt Into Platoon	STP 21-24-SMCT
O4-3303.02-0040	Navigate with a Compass and Map	STP 21-II-MQS
	•	STP 21-I-MQS

SUPPORTING COLLECTIVE TASKS: NONE

### **OPFOR TASKS AND STANDARDS**

TASK: Conduct Hasty Ambush (34-OPFOR-1003)

**CONDITION:** OPFOR element is moving in a concealed area when an enemy element is reported moving along an adjacent route.

**STANDARD:** The ambush site was prepared before the arrival of enemy element. The enemy force was surprised and casualties were inflicted within the designated kill zone. Delayed enemy march element from reaching its specified destination. Withdrew, on order, within two minutes of ambush initiation. Reported results of mission to headquarters.

TASK: Conduct Deliberate Ambush (34-OPFOR-1004)

**CONDITION:** OPFOR element is operating along an enemy major supply route. Intelligence has reported an enemy convoy approaching the element. Headquarters has ordered complete destruction of the march element. The march element is approximately fifteen minutes from the ambush point. OPFOR element possesses automatic weapons, anti-armor weapons, and command detonated mines.

**STANDARD:** Prepared ambush site before arrival of enemy convoy. Surprised enemy forces. Forced enemy march element to halt in kill zone. Killed, wounded, or captured enemy personnel and destroyed all vehicles and equipment. Consolidated and withdrew from the area on order. Results of the mission were reported to headquarters.

TASK: Conduct Sniper Operations (34-OPFOR-1005)

**CONDITION:** OPFOR element has received a sniper mission from headquarters. Snipers are assigned missions in the enemy rear area along major supply routes and near support sites.

**STANDARD:** Infiltrated enemy area of operations and set up a well concealed location. Vehicle drivers or personnel on foot were engaged with short bursts of semiautomatic fire. Selected targets were killed or wounded. Prevented position from being discovered and evacuated the area without being detected. Results of the operation were reported to OPFOR headquarters.

**TASK:** Conduct Air Attacks (34-OPFOR-1006)

**CONDITION:** OPFOR elements in the rear area have forwarded the coordinates of enemy facilities/elements. OPFOR aircraft have been dispatched to attack enemy installations or convoys.

**STANDARD:** Support sites, command and control facilities, and/or convoys were located. Attack runs on designated targets were conducted. Enemy equipment, supplies, and vehicles were destroyed and enemy personnel were killed.

**TASK:** Conduct Aerial Reconnaissance (34-OPFOR-1007)

**CONDITION:** OPFOR HQ requires intelligence on the location and identification of enemy elements. Aircraft is dispatched to take photographs and conduct a visual inspection of enemy area.

**STANDARD:** Located and photographed enemy positions in assigned sectors, to include: support and storage bases and command and control facilities. Visual checks were conducted when possible. The enemy was not engaged. Priority Intelligence Requests and other Information Requirements were reported to OPFOR HQ.

TASK: Conduct Electronic Warfare (34-OPFOR-1012)

**CONDITION:** OPFOR employs collection and direction finding assets (ground and air), to monitor and locate enemy forces.

**STANDARD:** The positions of enemy command, intelligence, and logistics units were located. The locations of the positions were forwarded to OPFOR headquarters. Jamming signals were used against enemy radio receivers. Enemy radio nets were monitored and all information of intelligence value was reported to OPFOR HQ.

TASK: Disrupt Enemy Movement and Operations Using Tactical Nuclear Weapons (34-OPFOR-1002)

**CONDITION:** Orders have been received to use tactical nuclear weapons in the enemy's rear. Key locations have been identified.

**STANDARD:** Tactical nuclear missiles were delivered on target. Movement of equipment and supplies was disrupted or delayed to forward areas. Enemy equipment and supplies were destroyed. A high rate of nuclear casualties was inflicted among enemy troops.

TASK: Attack (34-OPFOR-1010)

**CONDITION:** Enemy rear area support base has been located. PIR's and other intelligence requirements have been obtained by OPFOR patrols. Element has automatic and anti-armor weapons, and light mortars. Element is approximately the size of two platoons.

**STANDARD:** An attack plan was developed. An attack was initiated using a scheme of maneuver that exploited enemy flanks, gaps, and weaknesses. Covered and concealed routes were used to approach enemy areas. Employed indirect fire to support attack. Penetrated enemy defenses. Destroyed equipment and supplies, inflicted casualties, isolated the support base, and blocked reinforcements. The enemy unit was forced to displace.

TASK: Conduct Raid (34-OPFOR-1009)

**CONDITION:** OPFOR element has occupied an objective rally point and has orders to conduct a raid on a rear area base.

**STANDARD:** Enemy forces were surprised. Assaulted enemy support base and accomplished assigned tasks. Specified equipment and supplies were destroyed. Decisive engagement was avoided. All personnel were withdrawn from the area within the prescribed time. The collected intelligence data satisfied the Priority Intelligence Requirements.

**TASK:** Maintain Contact (34-OPFOR-1011)

**CONDITION:** OPFOR element is tactically engaged with enemy base defense forces. Enemy forces are withdrawing under pressure.

**STANDARD:** The enemy forces were engaged decisively. As the enemy withdrew, the unit or force advanced maintaining contact.

**TASK:** Disrupt Enemy Movement and Operations Using Persistent and Non-Persistent Chemical Weapons (34-OPFOR-1001)

**CONDITION:** Conventional artillery weapons or aircraft are available to deliver chemical weapons. Routes and key bases in the rear area have been selected.

**STANDARD:** Chemical agents were delivered into targeted areas. The movement of enemy supplies and equipment to forward areas was delayed by disrupting command and control systems. Enemy movement was successfully channeled into predesignated ambush areas. Enemy supplies and equipment were contaminated. A high rate of casualties were inflicted on enemy forces.

**ELEMENTS: SVC SPT PLT HQ** 

CE/IEW MAINT PLT HQ

**COMPANY** 

COMPANY HEADQUARTERS ANAL & CTRL ELEM HQ

TASK: Maintain Operations Security (71-3-C232.34-0001)

(AR 530-1) (AR 380-5) (FM 19-30) (FM 20-3) (FM 24-18) (FM 34-60)

(FM 34-62) (TM 11-5810-256-OP-2) (TM 11-5810-256-OP-5)

**ITERATION:** 1 2 3 4 5 M (Circle)

COMMANDER/LEADER ASSESSMENT: T P U (Circle)

**CONDITIONS:** The element is operating where it can be detected by the enemy. The enemy can employ electronic warfare (EW) measures while also utilizing air and ground reconnaissance. The enemy can use the local populace and enemy intelligence agencies. Some iterations of this task should be performed in MOPP4.

**TASK STANDARDS:** The element prevented the enemy from learning its strength, dispositions, and intentions. The element prevented the enemy from learning any essential elements of friendly information (EEFI). The element prevented the enemy from surprising its main body.

TASK STEPS AND PERFORMANCE MEASURES	GO	NO-GO
<ul> <li>* 1. Implement operations security (OPSEC) protective measures.</li> <li>a. Ensure OPSEC measures are properly implemented.</li> <li>b. Ensure OPSEC is integrated in all operations and activities.</li> <li>c. Maintain awareness of all activities that are OPSEC sensitive.</li> </ul>		
<ul> <li>* 2. Check or perform information security measures.</li> <li>a. Control information on a need-to-know basis.</li> <li>b. Prohibit fraternization with civilians (as applicable).</li> <li>c. Conduct alert, deployment preparation, and loading to minimize detection.</li> <li>d. Ensure maps contain only minimum essential information.</li> <li>e. Inspect and give briefings to ensure personnel do not carry details of military activities in personal materials such as letters, diaries, notes, drawings, sketches, or photographs.</li> <li>f. Sanitize all planning areas and positions before departure.</li> </ul>		
<ul> <li>3. Perform camouflage discipline.</li> <li>a. Use natural concealment and natural camouflage materials, whenever possible, to prevent ground and air observation.</li> <li>b. Move on covered and concealed routes.</li> <li>c. Cover all reflective surfaces and unit markings with non-reflective material such as cloth, mud, or camouflage stick.</li> <li>d. Cover or remove all vehicle markings.</li> </ul>		
<ul> <li>4. Camouflage individual positions and equipment to prevent detection from 35 meters or greater and camouflage vehicles and crew served weapons to prevent detection from 100 meters or greater. <ul> <li>a. Ensure foliage is not stripped near positions.</li> <li>b. Camouflage earth berms.</li> <li>c. Ensure that camouflage nets (if used) are hung properly.</li> <li>d. Avoid crossing near footpaths, trails, and roads, where possible.</li> </ul> </li> </ul>		

TASK STEPS AND PERFORMANCE MEASURES	GO	NO-GO
e. Erase tracks leading into the positions.		
f. Make sure vehicles parked in shadows are moved as shadows shift.		
g. Replace and replenish camouflage as needed.		
h. Avoid movement in the area to prevent ground and air detection.		
Net control station enforces communications procedures.     a. Enforce signal operating instructions (SOI) procedures (challenge,		
authentication and decode, call signs, and frequencies).		
b. Enforce approved radio procedures.		
c. Enforce communications security procedures (short transmissions, lowest power settings possible, directional antennas, avoid transmission patterns,		
maintain radio silence, as directed).		
6. Employ communications security.		
<ul> <li>a. Use SOI procedures (challenge, authentication and decode, call signs, and frequencies).</li> </ul>		
b. Use approved radio procedures.		
<ul> <li>Use communications security procedures (short transmissions, lowest power setting possible, directional antennas, avoid transmission patterns, maintain radio silence, as directed).</li> </ul>		
d. Employ electronic counter-counter measures (ECCM) procedures for operations during jamming.		
e. Uses messenger and wire to the maximum extent.		
f. Uses visual signals IAW the unit's tactical standing operating procedures.		
7. Employ physical security measures.		
a. Establish observation posts.		
b. Use counter-reconnaissance patrols.		
c. Employ stand-to procedures.		
d. Emplace mines and obstacles.		
e. Tie in with adjacent units (coordination and fire).		
f. Use challenge and password.		
g. Limit access into the element area.		
h. Safeguard weapons, ammunition, sensitive items, and classified		
documents.		
i. Employ air guards.		
j. Use noise and light discipline.		
k. Use proper litter discipline.		

TASK PERFORMANCE / EVALUATION SUMMARY BLOCK							
ITERATION	1	2	3	4	5	М	TOTAL
TOTAL TASK STEPS EVALUATED							
TOTAL TASK STEPS "GO"							
TRAINING STATUS "GO"/"NO-GO"							

<sup>&</sup>quot;\*" indicates a leader task step.

# **SUPPORTING INDIVIDUAL TASKS**

Task Number	Task Title	References
052-191-1361(SL1)	CAMOUFLAGE YOURSELF AND YOUR	STP 21-1-SMCT
	INDIVIDUAL EQUIPMENT	
052-191-1362(SL1)	CAMOUFLAGE EQUIPMENT	STP 21-1-SMCT

### SUPPORTING INDIVIDUAL TASKS

Task Number	Task Title	References
052-195-3066(SL3)	DIRECT CONSTRUCTION OF	STP 21-24-SMCT
	NONEXPLOSIVE OBSTACLES	
071-331-0815(SL1)	Practice Noise, Light, and Litter Discipline	STP 21-1-SMCT
113-637-2001(SL1)	Communicate via a Tactical Radio	STP 21-1-SMCT
301-371-1050(SL1)	IMPLEMENT OPERATIONS SECURITY	STP 21-1-SMCT
	(OPSEC) MEASURES	
551-721-4326(SL4)	PERFORM DUTIES AS CONVOY	STP 21-24-SMCT
	COMMANDER	
551-88M-0001(SL3)	Lead a Convoy Serial/March Unit	STP 21-24-SMCT

# SUPPORTING COLLECTIVE TASKS: NONE

#### **OPFOR TASKS AND STANDARDS**

TASK: Conduct Sniper Operations (34-OPFOR-1005)

**CONDITION:** OPFOR element has received a sniper mission from headquarters. Snipers are assigned missions in the enemy rear area along major supply routes and near support sites.

**STANDARD:** Infiltrated enemy area of operations and set up a well concealed location. Vehicle drivers or personnel on foot were engaged with short bursts of semiautomatic fire. Selected targets were killed or wounded. Prevented position from being discovered and evacuated the area without being detected. Results of the operation were reported to OPFOR headquarters.

TASK: Conduct Aerial Reconnaissance (34-OPFOR-1007)

**CONDITION:** OPFOR HQ requires intelligence on the location and identification of enemy elements. Aircraft is dispatched to take photographs and conduct a visual inspection of enemy area.

**STANDARD:** Located and photographed enemy positions in assigned sectors, to include: support and storage bases and command and control facilities. Visual checks were conducted when possible. The enemy was not engaged. Priority Intelligence Requests and other Information Requirements were reported to OPFOR HQ.

TASK: Gather Intelligence (34-OPFOR-1008)

**CONDITION:** OPFOR elements, operating in the rear area, are planning attacks on enemy bases. Information is needed before plans are finalized.

**STANDARD:** All Priority Intelligence Requests and other intelligence requirements were identified. Passed through any outpost, defensive wire, or warning device undetected. Moved to an observation point that offered cover and concealment and was close enough to gather required information. Gathered data which answered intelligence requirements. Withdrew from area undetected. All information of value was reported to OPFOR headquarters.

TASK: Conduct Raid (34-OPFOR-1009)

**CONDITION:** OPFOR element has occupied an objective rally point and has orders to conduct a raid on a rear area base.

**STANDARD:** Enemy forces were surprised. Assaulted enemy support base and accomplished assigned tasks. Specified equipment and supplies were destroyed. Decisive engagement was avoided. All personnel were withdrawn from the area within the prescribed time. The collected intelligence data satisfied the Priority Intelligence Requirements.

**TASK:** Conduct Electronic Warfare (34-OPFOR-1012)

**CONDITION:** OPFOR employs collection and direction finding assets (ground and air), to monitor and locate enemy forces.

**STANDARD:** The positions of enemy command, intelligence, and logistics units were located. The locations of the positions were forwarded to OPFOR headquarters. Jamming signals were used against enemy radio receivers. Enemy radio nets were monitored and all information of intelligence value was reported to OPFOR HQ.

TASK: Conduct Terrorist and Saboteur Attacks (34-OPFOR-1013)

**CONDITION:** OPFOR dispatches small team(s) into enemy rear area to disrupt support operations.

**STANDARD:** Rear support bases and command and control facilities were located. Rear area support operations were delayed and disrupted. Rear area bases were infiltrated to conduct sabotage and terrorist activities. Supplies and equipment were destroyed and casualties were inflicted.

TASK: Conduct Air Attacks (34-OPFOR-1006)

**CONDITION:** OPFOR elements in the rear area have forwarded the coordinates of enemy facilities/elements. OPFOR aircraft have been dispatched to attack enemy installations or convoys.

**STANDARD:** Support sites, command and control facilities, and/or convoys were located. Attack runs on designated targets were conducted. Enemy equipment, supplies, and vehicles were destroyed and enemy personnel were killed.

**TASK:** Disrupt Enemy Movement and Operations Using Persistent and Non-Persistent Chemical Weapons (34-OPFOR-1001)

**CONDITION:** Conventional artillery weapons or aircraft are available to deliver chemical weapons. Routes and key bases in the rear area have been selected.

**STANDARD:** Chemical agents were delivered into targeted areas. The movement of enemy supplies and equipment to forward areas was delayed by disrupting command and control systems. Enemy movement was successfully channeled into predesignated ambush areas. Enemy supplies and equipment were contaminated. A high rate of casualties were inflicted on enemy forces.

# **CHAPTER 6**

#### **External Evaluation**

- 6-1. <u>General</u>. Evaluations are conducted to evaluate the unit's ability to perform its missions. This chapter is a guide for preparing evaluations. Using units may modify this evaluation, based on METT-T and other considerations, as deemed appropriate by the commander. Selected T&EOs in Chapter 5 are used for evaluation which involves the total unit and employs a realistic OPFOR and the use of MILES. At the end of the evaluation, the commander can identify the strengths and weaknesses of his unit. These strengths and weaknesses are the basis for future training and resource allocations.
- 6-2. <u>Preparing the Evaluation</u>. The commander must standardize evaluation procedures to accurately measure the unit's capabilities.
- a. Preparing the Evaluation Instrument. The sample evaluation scenario in Table 6-1 contains the missions as well as the appropriate tasks necessary to develop the scenario and execute the evaluation. Figure 6-1 is a graphic representation of the scenario. Selective tailoring is required because it is not possible to evaluate every task. The following procedures are suggested for developing the evaluation.
- (1) Identify the missions for evaluating each echelon or element, using Figure 2-1 in Chapter 2. Record the selected missions in the Unit Proficiency Worksheet (UPW), Figure 6-2.

	Unit:					Date:
No.	Unit Mission/Task	Section/ Squad GO	Section/ Squad GO	Section/ Squad GO	Section/ Squad GO	Unit Overall Rating & Remarks
		NO-GO	NO-GO	NO-GO	NO-GO	
		GO	GO No co	GO No GO	GO No GO	
		NO-GO GO	NO-GO GO	NO-GO GO	NO-GO GO	
		NO-GO GO	NO-GO GO	NO-GO GO	NO-GO GO	
		NO-GO GO	NO-GO GO	NO-GO GO	NO-GO GO	
		NO-GO	NO-GO	NO-GO	NO-GO	
		GO	GO	GO	GO	
		NO-GO GO	NO-GO GO	NO-GO GO	NO-GO GO	
		NO-GO GO	NO-GO GO	NO-GO GO	NO-GO GO	
		NO-GO	NO-GO	NO-GO	NO-GO	

Figure 6-2. Unit Proficiency Worksheet

(2) List each mission on a Task Summary Sheet, Figure 6-3.

TASK SUMMARY SHEET MISSION:							
		EVALUATION					
TASK TITLES	T&EO NUMBER	GO	NO GO				
		+					
	•	•	•				
	(0 + 11 + 0)						
Observ	ver/Controller's Signature:						
OTE: A separate task summary sheet will be pro	enared for each mission evaluated. Oh	server/Controll	er's commer				
by be placed on an enclosure to the task summar	v sheet	SCI VCI/ COIIIIOII	ci s commen				

Figure 6-3. Example Task Summary Sheet

- (3) Select the tasks for the evaluation of every mission. List the selected tasks on the Task Summary Sheet which is used for recording the results of the evaluation.
- (4) Compile the selected missions and tasks in the order they logically occur in the detailed scenario. Group the selected missions and tasks in parts for continuous operations, Table 6-1, Sample Evaluation Scenario. Parts can be interrupted at logical points to assess MILES casualties and conduct in-process AARs.
- b. Forecasting and Requisitioning Resources. Adequate training ammunition, equipment, and supplies must be forecasted and requisitioned. Figure 6-4 is a list of support requirements for this evaluation. It is based on experiences with the scenario in Table 6-1. The evaluating headquarters prepares its own support requirements.
- c. Selecting and Preparing the Field Evaluation Site. Required size, type of terrain, OPFOR requirements, and administrative requirements are the basis for site selection. For this evaluation an area of 5 kilometers X 10 kilometers was selected. The OPFOR is positioned according to threat doctrine. The site must provide space for the administrative area required to support the evaluation.
- d. Planning Indirect Fire Simulation. Because it greatly influences the outcome of battles, reaction to indirect fire is an important consideration of the evaluation. Indirect fire simulation requires considerable planning to achieve realism.
- (1) The fire marker control system outlined in TC 25-6 is a recommended method of simulating indirect fire. Due to the amount of required resources, this method may be difficult to support.
- (2) The commander may use the evaluation control headquarters method or the simulation without OPFOR method to evaluate the unit's ability to react to indirect fire. If the evaluation control headquarters method is used, the OPFOR initiates a call for fire to the evaluation control headquarters, which simulates the tactical FDC. The control headquarters would then relay the delivery data to the O/Cs who would mark the impact of the round with artillery simulators and assess appropriate causalities. If an OPFOR is not used, the O/C may ignite artillery simulators and observe the unit's reactions. The FM 25 series provide assessment and computation tables that may be used to determine casualties. Indirect fire simulation must be realistic and limited to what the unit could reasonably expect under combat conditions.

# 6-3. Selecting the Observer/Controllers

- a. O/Cs must know the unit's missions, organization, equipment, and employment. The senior O/C should be at least equal in rank to the unit commander and have successfully performed in that specific or similar command position.
  - b. The following are minimum rank and experience requirements for O/Cs:
    - (1) Company O/C is an officer with company command experience.
- (2) Platoon or section O/Cs are lieutenants or NCOs with platoon or section experience.

- (3) Recorder is an officer or NCO at the evaluation control headquarters who receives "kill" information or results and time data from the O/Cs.
- 6-4. <u>Training the Observer/Controllers</u>. O/Cs standardize administration of the evaluation by understanding the following functional areas:
- a. Evaluation Design. Each part is designed to evaluate specific missions or tasks within the overall scenario. O/Cs must thoroughly understand the evaluation and correctly implement it.
- b. MILES. Each O/C, regardless of position, must have full knowledge of the unit's weapons and vehicles and must also thoroughly understand the MILES system being used. The unit commander is responsible for ensuring that all MILES equipment is functional before each part of the scenario.
- c. Evaluation Control System. This system ensures that the evaluation is administered in a consistent and standardized manner and that correct data is collected for the final evaluation. It includes the following elements:
  - (1) Rules of engagement.
  - (2) O/C duties and responsibilities.
  - (3) Communications systems.
  - (4) Evaluation data collection plan.

# 6-5. Recording External Evaluation Information

a. The evaluating headquarters develops the data recording instruments for the O/Cs. The Unit Data Sheet, Figure 6-5, documents demographic information which may reflect on a unit's performance. The Environmental Data Sheet, Figure 6-6, documents weather information in order to compare missions under differing environmental conditions. The Personnel and Equipment Loss Report, Figure 6-7, documents information that may affect the unit's degree of success during engagements with the OPFOR.

1. UNIT DESIGNATION:	DATE:					
2. UNIT LEADERS: (CIRCLE	MOST CORRECT ANSWER	₹)				
<u>POSITION</u>	<u>RANK</u>		TIME	IN UNIT (M	(ONTHS)	
PLATOON LEADER	1LT/2LT	1-3	4-6	7-12	13-18	<u>≥</u> 19
PLATOON SERGEANT	SFC/SSG	1-3	4-6	7-12	13-18	<u>≥</u> 19
1ST SQUAD LEADER	SSG/SGT	1-3	4-6	7-12	13-18	<u>≥</u> 19
2ND SQUAD LEADER	SSG/SGT	1-3	4-6	7-12	13-18	<u>≥</u> 19
3RD SQUAD LEADER	SSG/SGT	1-3	4-6	7-12	13-18	<u>≥</u> 19
2 LIMIT CTDENCTH (EVCL)	DINC LEADEDC).	•	•	•		

<sup>3.</sup> UNIT STRENGTH (EXCLUDING LEADERS):

<sup>4.</sup> EQUIPMENT SHORTAGES (MAJOR ITEMS):

5. COMMENTS:
OBSERVER CONTROLLER's SIGNATURE:

Figure 6-4. Example Platoon Unit Data Sheet

	ENVIRONMENTAL DATA SHEET					
EXERCISE N	UMBER AND	DESCRIPTION:				
DATE/TIME	EXERCISE ST	ARTED:				
DATE/TIME	EXERCISE EN	DED:				
1. WEATHE	R CONDITION	S: (Circle approp	priate description)	)		
Clear	Partly Cloudy	Cloudy	Hazy	Rain	Snow	Fog
Other:						
Temperature:						
	CONDITIONS	: (Circle appropr	riate description)			
2. 01.001.	001,211101	. (Onere appropri	into accompany,			
Dry	Wet	Ice	Snow			
Other:						
3. LIGHT CO	ONDITIONS: (0	Circle appropriate	e description)			
Day	Night					
Moon Phase:		1/4	1/2	3/4	Full	
Average Rang	ge of Visibility D	Oue to Light:				
4. TERRAIN	: (Circle approp	oriate description)	)			
Flat	Rolling	Mountains	Jungle	Desert	Urban	Arctic
Other:						

Top Soil:	Sandy	Rocky	Clay	Other:	
Average Rai	nge of Visibil	ity Due to Terrain	:		
5. REMAR	KS:				

Figure 6-5. Example Environmental Data Sheet

	PERSONNEL AND E	QUIPMENT	LOSS REPO	RT	
Mission Title or Task Number	Date/Time of Enemy Contact	Friendly KIA/WIA	Enemy KIA/WIA	Friendly Vehicles Destroyed	Enemy Vehicles Destroyed
		-			

COMMENTS:		 	

Figure 6-6. Example Personnel and Equipment Loss Report

- b. The senior O/C has the overall responsibility for preparation of the external evaluation. This evaluation is based on his own findings and his subordinate O/C's input. Subordinate O/Cs use the task evaluation criteria (T&EO from Chapter 5 and Task Summary Sheet) to determine overall proficiency in their particular areas. The senior O/C compiles the external evaluation results as prescribed by the evaluating commander. Deviations from the task standard assessed by the battery O/C may be addressed in the senior O/C comments portion of the UPW.
- 6-6. <u>Selecting and Training the Opposing Forces</u>. The selection and training of the OPFOR is crucial to the success of a standardized evaluation. The OPFOR provide one of the control measures that influences the conditions under which the evaluation is administered. The unit should face an opponent who realistically resembles the threat in strength, weapons, and skill.
- a. Selection. Any qualified Skill Level 1 or 2 soldier can serve as a member of the OPFOR. Ideally, the OPFOR should be a small cohesive unit under the control of their leader or commander.
  - b. Training. The OPFOR must understand the following six major areas:
    - (1) Installation and operation of the MILES devices.
    - (2) Rules of engagement.
    - (3) Threat small unit tactics.
    - (4) Training scenarios.
    - (5) OPFOR weapons and equipment, if available.
    - (6) Safety.
  - c. Opposing Forces Strength
- (1) Offense. Using MILES, the unit should outnumber the OPFOR three to one if an attack is to be successful. If the OPFOR are stronger than this ratio, only the most exceptional unit will be successful. They must be armed with weapons capable of defeating any of the unit's assets. As a general rule, the OPFOR should be strong enough to offer the unit a realistic challenge, but one that the unit can defeat when proper tactics are employed.
- (2) Defense. The OPFOR, at a minimum, should have a three-to-one ratio of superiority, because anything less will not have sufficient weapons and ammunition to conduct a

successful attack. They must be more than merely a series of targets to be destroyed. The OPFOR should be allowed to plan their own attack for each mission and not be forced into a "canned" attack that all units quickly defeat. Once the OPFOR establish their plan, they must use the same plan for all other like units for that event in order to maintain the objectivity and standardization of the evaluation.

6-7. <u>Conducting the Evaluation</u>. Evaluations are divided into three distinct areas. Each area requires a different degree of preparation and coordination.

### a. Pre-evaluation

- (1) The senior O/C and all other O/Cs must perform reconnaissance of the evaluation area to know the unit's boundaries, disposition of the OPFOR, and the most likely avenues of approach throughout the field evaluation site's area of operation.
- (2) The unit must prepare an OPORD and FRAGO to control the exercise. An order is prepared for each mission in the evaluation scenario. These can be prepared by using the skeleton orders contained in the STXs contained in Chapter 4.
- (3) Unit preparatory activities include installation and troubleshooting of MILES equipment, loading vehicles, conducting inspections, and performing other logistic and administrative actions, as required.
- (4) The OPFOR are placed in position and briefed while the unit is conducting its preparatory activities.
- (5) In this evaluation scenario, the unit is issued a movement order to move to an assembly area. When the assembly area has been occupied, the OPORD is issued. The O/Cs should make an equipment functions check after the unit occupies the assembly area and after the unit leaders have issued their instructions.

# b. Evaluation

- (1) The evaluation team controls the evaluation in two ways. First, it uses measures established in both the movement order and in Paragraphs 3 and 5 in the OPORD and FRAGO. Second, the team controls the evaluation through the team commander (simulated by the senior O/C for this evaluation) on the team net. The team does not control in the traditional sense, instead it accompanies the unit as observers. Only the senior O/C has direct verbal contact with the unit commander. All other O/Cs do not speak to, aid, advise, point out positions, or in any way influence the unit's performance, except for a possible or actual safety issue or emergency. O/Cs are neutral throughout the evaluation.
- (2) Once the senior O/C issues the OPORD and movement order, the unit commander executes the events and actions prescribed in the first part of the evaluation scenario within the estimated time. From this point on all successive parts begin with a FRAGO.
- (3) The senior O/C terminates a part when the unit has completed all the events and actions in a particular area or has suffered so many casualties or damage that the part cannot be completed. The O/C must record the reasons for the termination in the margin of the O/C's Task Summary Sheet and report his action to the evaluation control headquarters. In the sample evaluation scenario, the completion of each event or action is indicated by

"conducting sustainment operations." During this period, the senior O/C directs the unit to remain in position while "replacements" (personnel and equipment designated as killed or destroyed) are sent forward to reconstitute the unit. At this time, O/Cs must perform the following actions:

- (a) Inspect all MILES equipment, record "kill" codes, and reset equipment. Any damage or inoperative MILES equipment is replaced.
- (b) Resolve all casualty data to determine the time, place, number, and cause of casualties. This information is reported to the recorder in the evaluation control headquarters.
- (c) Debrief the unit to resolve questions. Afterwards, the senior O/C directs the unit to continue its mission after it receives a FRAGO or OPORD for the next part.
  - (4) These guidelines should be followed by the O/Cs:
    - (a) Report major "kills" (vehicles, groups).
- (b) Report major weapons fired. Together with reporting major kills, this is the best method for determining direct fire effectiveness. Both significant firings and hits are reported to the evaluation control headquarters.
  - (c) Enforce rules of engagement.
- (d) Observe critical tactical events of time. O/Cs must spot and record any action that might have an effect on later performance or mission outcome.
  - (e) Record travel routes and unit's location.
- (f) Inform OPFOR controllers of the unit's location, direction, and intent. This is necessary to enable OPFOR action to be controlled in accordance with the desired sequence of events.
  - (g) Enforce safety.
  - (h) Terminate mission.
- c. Post Evaluation. After the evaluation is terminated, the unit moves to an assembly area and performs the following actions:
- (1) The unit O/C debriefs subordinate O/Cs and compiles all data (evaluator packets) for the evaluation.
  - (2) The unit O/C must complete the Task Summary Sheet.
- (3) The unit O/C must turn in all completed O/C packets (with the O/C scoring system) to control headquarters for recording and analysis.
  - (4) The unit O/C must conduct an AAR of the unit's performance.
  - (5) Each element O/C should conduct an AAR of his element's performance.

# 6-8. Conducting the After Action Review

- a. General. At the completion of each evaluation part, the AAR leader provides feedback to the unit in order to increase and reinforce learning.
- b. Feedback. Because all members of the unit participate in an AAR, each member becomes a source of feedback. This provides a richer "database" for key points. The AAR leader draws information from each member that becomes an important part of the discussion. This information is the basis for discussing alternate courses of action.
- c. Preparing the After Action Review. AAR preparation involves five steps:
- (1) Review training orders and objectives. Training objectives are the focus of the discussion of the exercise results. The FRAGOs and OPORDs included in the exercise design implement these objectives. The O/C should be familiar with the objectives, FRAGOs, and OPORDs so that he can note orders given by leaders of the evaluated unit and its subordinate elements that either implement these objectives or deviate from them.
- (2) Observe the exercise. This is an active process. The emphasis is on noting those actions that make the difference between the unit's success or failure. The O/C does not need to remain close to the unit leader, since more can be seen from high ground near the lead element's location or along the unit's route of march. Because unit orders identify important activities and checkpoints, the O/C must be present when the commander issues the order. The O/C should position himself where he can best observe anticipated critical events. Examples of critical events include:
  - (a) Conducting a road march.
  - (b) Crossing a radiologically contaminated area.
  - (c) Reforming unit supply operations.
  - (d) Responding to a NBC attack.
- (3) Select the site and assemble the participants. After the exercise, select a site for the AAR. If possible, hold the AAR where the majority of action occurred, where most of the critical events took place (normally where the OPFOR was positioned), or where the terrain can be observed. Usually, the OPFOR or unit objectives are suitable for assembling the players and conducting the AAR.
- (4) Debrief the O/Cs. While the units are moving to the selected site, the O/Cs should be debriefed. The senior O/C must have a complete understanding of what happened in the exercise. The fourth step in AAR preparation is to obtain a detailed description of the exercise's events in the order in which they occurred.
- (5) Review the events. After the senior O/C has a sound understanding of what happened during the exercise, he reviews the events that are ranked in terms of their relevance to the training objectives and their contributions to the exercise outcome. He selects as many events as can be covered in detail during the time allowed for the AAR and places them in chronological order.
  - d. Conducting the After Action Review. Conducting the AAR requires five steps:

- (1) Organize the participants. When the O/C and AAR leader assembles the participants, he groups them according to their organization in the exercise. Each subordinate element's O/C is the element for which he is responsible.
- (2) State the training objectives. The AAR leader makes a brief statement of the training objectives for the exercise. These are described as specifically as possible. He states any additional teaching points that he intends to cover during the AAR. These should be limited to three or four key points in order to keep the AAR focused and prevent it from becoming excessively long.
- (3) Lead the discussion. The AAR leader guides the discussion of the events in their order of occurrence. Diagrams help players visualize the exercise development. The AAR leader starts by sketching the main terrain features and, as the AAR proceeds, have the participants draw routes of advance, objectives, and locations of engagements. Each event is discussed in detail to make teaching points about the unit's performance during the event. In an effective AAR, the AAR leader should--
  - (a) Avoid giving a critique or lecture.
  - (b) Guide the discussion by asking leading questions.
  - (c) Suggest the players describe what occurred in their own terms.
- (d) Suggest the players discuss not only what happened, buy how it happened, and how it could be done better.
- (e) Focus the discussion to ensure that important tactical lessons are made explicit.
  - (f) Relate events to subsequent results.
- (g) Avoid detailed examination of events not directly related to major training objectives.
- (h) Encourage the participants to use diagrams to illustrate teaching points and to show route, phase lines, and objectives.
- (i) Prohibit players form offering self-serving excuses for inappropriate tactical actions.
- (4) Review the sequence of the events associated with the hazards of the risk assessment made prior to the exercise. Ask the following questions:
  - (a) Were effective controls put in place to avoid accidents?
  - (b) Was training realism reduced through artificial control measures?
  - (c) Were all participants aware of hazards down to the lowest level?
- (d) Did any hazard present itself that was not identified, and what was done to overcome it?

- (e) Were there incidents of fratricide or near fratricide, and how can they be avoided in the future?
- (5) Summarize key points. The AAR leader briefly summarizes teaching points in terms of training objectives covered in the AAR. After the summary, he can have a private conversation with the unit commander regarding his strengths and weaknesses, and what he can do to improve his performance and that of his unit. A good AAR leader--
  - (a) Maintains order and discipline.
  - (b) Reviews the training objectives.
- (c) Addresses important events as they occurred and how the unit could have done them better. During the discussion, the leader avoids a detailed examination of events not directly related to the training objective.
- (d) Traces the chain of events so all participants understand the results of mistakes. One mistake is often the partial cause of another.
  - (e) Clearly relates tactical events to teaching points.
  - (f) Involves participants in the discussion.
  - (g) Clearly and concisely gives summary and new training objectives.
- (h) Reinforces points by using sketches, diagrams, or terrain models in the AAR.
- e. Reference Materials. Reference materials for conducting an AAR are TC 25-6, TC 25-20, and FM 25-101

#### **APPENDIX A - COMBINED ARMS TRAINING STRATEGIES**

- A-1. <u>Unit Training Strategies</u>. This appendix explains the strategy organization and how to use it. The unit training portion of the Combined Arms Training Strategy (CATS) is a series of separately generated training strategies. CATS are designed to be descriptive, not prescriptive training strategies for commanders. These strategies describe the events, frequencies, and prerequisite gates recommended to train to standard. As part of the unit training strategy development process, TRADOC established a standard format to depict unit training strategies. The unit training strategy is a descriptive strategy for training and sustaining soldier and collective task proficiency. The tasks to be trained are based on the unit's METL and commander's assessment. Unit CATS can be found on the Internet at http://usaic.hua.army.mil/112web/aics/aics%20web/mission4.htm.
- A-2. <u>Using the Combined Arms Training Strategy Matrices</u>. Generally, the leader using the matrices for planning will have a METL (or other list of critical tasks in which his unit must be proficient) and will be looking for guidance about appropriate training methods. The key to using CATS for unit training management is understanding the strategy and its various components. The strategy is organized by functional area and echelon to be trained. It has eight interactive components, expressed as columns in a matrix format. An example matrix for one mission/task is at Table A-1.
  - **Task:** This is the CATS task selection for the element to train in support of the battlefield mission listed above the Table.
  - **Supporting Tasks:** This is a list of those MTP collective T&EOs that the element must attain and sustain proficiency in to support the CATS task selection and mission.
  - **Frequency:** This indicates the interval and number of times a year that this CATS task selection should be trained in order to attain and sustain T1 combat readiness.
  - **Types of Events:** This suggests a training event or events (from Classroom training to an Exeval FTX) that the unit can use to train the task.
  - **Training Audience:** This indicates the unit elements and/or individuals that this CATS task selection is designed for.
  - **Means (Event) (TADSS):** This entry further describes this training event by selecting from the Types of Events that this CATS Task Selection is designed for.
  - **Title:** This is the title of the training event, as it might be depicted in a unit training schedule), for the CATS task selection.
  - **Estimated Duration:** This depicts the suggested duration of the training event in hours (in this case Sergeant's Time training).
  - Replication of Conditions (A-D): This entry shows a means quality rating, related to the cost and realism of the event/medium. When choosing events and media, you will have to balance the resource costs of different training media against the needs

for realism and repetition. Generally, as your unit becomes more proficient, realism should increase.

- An "A" level means is identified as a CTC deployment and training activity.
- A "B" level means is described as a well assigned home station training exercise.
- A "C" level means is described as a partial task training exercise.
- A "D" level means is described as a subtask training exercise.
- Multi-echelon Training: This is the simultaneous conduct of different exercises by the unit, or the training of different tasks by elements of the unit. Multi-echelon training occurs whenever collective training is conducted (FM 25-100).
   Units should structure events to allow the integration of required task training and

proficiency (through gate tasks) by each element of the audience and, to permit vertical linkage of unit training strategies.

- Critical Training Gates: These gates facilitate efficient use of training time and other resources during scheduled events. They provide those tasks critical to effective and safe training.
- **Resources:** This identifies to the training and resource manager the Class III, VI, and VII resources expended as a cost of the training event.
- **Comments:** The purpose of this section of CATS is to provide descriptive guidance on the purpose of the task selection, the expected outcome of the training event, and execution guidance.
  - **Purpose Statement:** A description of the rationale for including the event in the overall training strategy for the task. It also provides the basis for describing the event's training objectives.
  - Outcome Statement: A description of the event in terms of proficiencies that the unit should achieve by training in the event. The outcome is described by the end state proficiency in tasks trained.

Supp

• **Execution Guidance:** A description of information and coordinating instructions related to training the task (task selection) in the event.

# MOVE

**Task:** Conduct Tactical Movement ( 34-TS-2004 )

Supporting Task(s):

07-3-C211.34-0001 MOVE TACTICALLY

07-3-C227.34-0001 PERFORM A TACTICAL ROAD MARCH

07-3-C228.34-0001 OCCUPY ASSEMBLY AREA

07-3-C229.34-0001 PERFORM PASSAGE OF LINES

55-2-C324.34-0001 CONDUCT A CONVOY

Frequency: Monthly (12)

Types of Events: SGT Time, STX

Training Audience: COMPANY, COMPANY HEADQUARTERS, ANAL & TECH CNTL SEC, INTEL & SURVL PLT HQ, CI TEAM, INTERR TEAM, REMBASS TEAM, GSR SQUAD, CGS TEAM

Means (Event) (TADSS): 2 - Company SGT Time

**Title:** SGT Time for Conduct Tactical Movement (34357A100)

Estimated Duration: 4 Hours

Replication of Conditions (A-D): C - Gate quality for task or echelon

Multi-echelon Training: Critical Training Gates:

Resources:

Comments: (Includes purpose of event; outcome supported; execution guidance about execution of the event; constraints posed by TADSS/et al)

**PURPOSE:** Train all team, section, or platoon personnel to a basic level of proficiency in common tactical movement and assembly area

tasks.

OUTCOME: All team, section, or platoon personnel can perform common tactical movement and assembly area tasks.

EXECUTION GUIDANCE: Sergeant's Time is used by NCO leaders, as required, for initial training, refresher training, and/or sustainment training to gain and maintain proficiency in tactical movement and assembly area tasks the leader singles out for concentrated attention. Typically, Sergeant's Time training is conducted at the team, section, or platoon level, 4 hours weekly, on a variety of METL, common, and MOS specific tasks. The NCO identifies specific tasks to be trained, participating personnel, and frequency of training based on personnel turnover and a training assessment. Relevant Army doctrinal and training publications and the unit TSOP provide detailed information on the tasks, conditions, and standards used in organizing this training. Whenever possible, Sergeant's Time should be "hands on" performance-oriented exercises employing the systems, equipment, and communications necessary to accomplish the assigned tasks. NCOs should tailor conditions to the appropriate level of training, adding progressively more difficult conditions to increase the challenge as proficiency increases. The three stages of training (initial training, refresher training and sustainment training) can occur separately or in combination, with soldiers and units progressing to sustainment training as soon as standards are met.

Table A-1. Example CATS Task Matrix

#### **APPENDIX B - BATTLEFIELD OPERATING SYSTEMS**

- 1. Intelligence. That knowledge of the enemy, weather, and geographical features required by a commander in planning and conducting combat operations. It is derived from an analysis of information on the enemy's capabilities, intentions, vulnerabilities, and the environment.
- a. Collect information. To obtain information in any manner.
- b. Process Information. To convert information into intelligence through collation, evaluation, analysis, integration, and interpretation.
- c. Prepare Intelligence Reports. To develop and produce standard reports and IPB products for the commander's use to report intelligence or information, to task intelligence assets, or to receive information, intelligence orders, or instructions.
- 2. Maneuver. The employment of forces on the battlefield through movement and direct fires in combination with fire support or fire potential, to achieve a position of advantage, in order to accomplish the mission. This includes direct fire systems (e.g., small arms, tank guns, and attack helicopter fires).
- a. Move. To position or reposition forces (units and equipment) relative to the enemy to secure or retain positional advantage making full use of terrain and formation. It is the dynamic element of combat--the means of concentrating forces at the critical point to achieve the surprise, psychological shock, physical momentum, and moral dominance which enables smaller forces to defeat larger ones. Units supporting combat maneuver units are included since they are expected to go wherever the combat units go. NOTE: Movement of cargo, equipment, and personnel is covered under the Combat Service Support BOS.
- b. Engage Enemy. To enter into conflict or combat on the ground with the enemy using direct fire or close combat. NOTE: Air targets are covered in the Air Defense BOS.
- c. Control Terrain. To dominate an area to prevent enemy occupation of the position through fire, fire potential, or occupation of the terrain.
- 3. Fire Support. The collection and coordinated use of target acquisition data, indirect fire weapons, armed aircraft (less attack helicopters) and other lethal and nonlethal means against ground targets in support of maneuver force operations. It includes artillery, mortar and other nonline-of-sight fires, naval gunfire, CAS, and electronic countermeasures.
- a. Process Ground Targets. To select targets and match the appropriate response to them, taking account of operational requirements and capabilities.
- b. Engage Ground Targets. To enter into conflict with the enemy using fire support systems.
- c. Integrate Fire Support.
- 4. Mobility and Survivability. The capability of the force that permits freedom of movement, relative to the enemy, while retaining the ability to fulfill its primary mission. It also includes those measures the force takes to remain viable and functional by protection from the effects of enemy weapon systems and natural occurrences.

- a. Provide Mobility. To provide freedom of movement for personnel and equipment of the battlefield without delays due to terrain or obstacles.
- b. Provide Countermobility. To delay, channel, or stop offensive movement by the enemy in order to destroy his forces directly or indirectly by enhancing the effectiveness of friendly indirect and direct weapon systems.
- c. Enhance Survivability. To protect personnel, equipment, and supplies from enemy systems and natural occurrences while simultaneously deceiving the enemy.
- 5. Air Defense. All measures designed to nullify or reduce the effectiveness of attack by hostile aircraft or missiles after they are airborne.
- a. Processing Air Targets. To select targets and match the appropriate response to them, taking account of operational requirements and capabilities.
- b. Attack Enemy Air Targets. To intercept, engage, destroy or neutralize enemy aircraft and missiles in flight.
- c. Deny Airspace. To prevent enemy use of airspace through fire potential or other means without direct attack of air targets (e.g., deliberate smoke, barrage balloons).
- d. Integrate Air Defense Fire.
- 6. Combat Service Support. The support and assistance provided to sustain forces, primarily in the field of logistics, personnel services, and health services.
- a. Arm. To provide munitions to weapons systems. This encompasses all types of ammunition to include mines and demolition munitions.
- b. Fuel. To provide fuel and petroleum products (petroleum, oils, and lubricants) to weapon systems and other equipment.
- c. Fix. To preserve the availability of weapon systems and equipment. It includes the provision of repair parts and end items at the right place and time, and all the actions taken before, during, and after the battle to keep equipment operational.
- d. Man The Force. To provide all support to the individual soldier as well as provide healthy, fit soldiers to units.
- e. Distribute. To provide the various classes of supply to military units by employing transportation and supply services.
- f. Provide Sustainment Engineering. To repair and construct facility and lines of communications.
- g. Provide MP Support. To provide EPW collection, evacuation and interment; and to enforce military law and order.

- 7. Command and Control. The exercise of authority and direction by a properly designated commander over assigned force in the accomplishment of the mission. Leaders perform C2 functions through an arrangement of personnel, facilities, and procedures employed by a commander in planning, directing, coordinating, and controlling forces and operations in the accomplishment of the mission.
- a. Acquire and Communicate Information and Maintain Status. To gain possession of information on the mission, enemy forces, friendly troops, terrain, and weather, by or for the commander or his staff, to translate that information into usable form and to retain and disseminate it.
- b. Assess Situation. To continuously evaluate information received through reports or the personal observations of the leader or commander to decide whether different actions are required from those that would result from the most recent orders issued.
- c. Determine Actions. To conduct the continuous process of making estimates and decisions for assigned or projected tasks. This function involves a detailed and systematic examination of all aspects of contemplated operations including deciding to alter planned or ongoing actions. This function also includes the formulation of the commander's concept and intent.
- d. Direct and Lead Subordinate Forces. To provide direction to subordinate forces so that they understand and contribute effectively and efficiently to the attainment of the commander's concept and intent. This function includes the preparation and completion of orders.
- e. Employ Tactical C3CM.

# **GLOSSARY**

Section I Abbreviations

**1SG** First Sergeant

A/SPOE Aerial/Seaport of Embarkation

AA Avenue of Approach; Assembly Area

AB Airborne

AC Active Component; Assistant Commandant

ACC Army Correspondence Course

ACE Air Combat Element (NATO); Analysis and Control Element; Aviation

Combat Element (USMC)

ACL Allowable Combat Load; Allowable Cabin Load

ACT Analysis Control Team

ACU Antenna Control Unit

AD Air Defense; Armored Division

**ADM** Atomic Demolition Munitions

**Admin** Administrative

**AE** Aerial Exploitation

**AER** Army Emergency Relief

AF Audio Frequency

AG Adjutant General

AGE Auxiliary Ground Equipment

Al Air Interdiction; Area of Interest

AIM Air Intercept Missile

AIS Automation Information Systems

Alt Altitude; Alternate

**AMT** Army Modernization Training

**AN** Annually

Anal Analysis

ANC Army Nurse Corps

AP Antipersonnel

APOD Aerial Port of Debarkation

APOE Aerial Port of Embarkation

APP Allied Procedural Publication

**Appl** Application

AR Army regulation; Armor

ARC Accounting Requirement Code

ARF Airborne Relay Facility

ARG Amphibious Ready Group

AS Area Security; All Source; Australia

ASA American Standards Association, Army Security Agency

ASAS All-Source Analysis System

ASAS-AS All-Source Analysis System - All Source

ASAS-RWS All-Source analysis System - Remote Workstation

ASAS-SS All-Source Analysis System - Single Source

ASE All-Source Element

AT Antiterrorism; Antitank

ATC Air Traffic Control; Army Training Center

ATE Automatic Test Equipment

ATF Amphibious Task Force

ATO Air Tasking Order

AUEL Automated Unit Equipment List

**AV** Audiovisual

Biological (Graphics)

**BA** Battery; Bahrain

BC Battle Command

BDA Battle Damage Assessment

BDAR Battle Damage Assessment and Repair

**BF** Beginning of Radioactive Fallout

BFA Battlefield Functional Area; Battlefield Forward Area

BI Background Investigation

BII Basic Issue Items

**BL** Bolivia

**BO** Belarus

C Chemical (Graphics)

**C&A** Collection and Availabilities

**C&J** Collection and Jamming

C2 Command and Control

C2W Command and Control Warfare

CA Combat Assessment, Civil Affairs, Canada

**Cal** Caliber

CALL Center for Army Lessons Learned

**CAM** Chemical Agent Monitor

CAMPS Compartmented ASAS Message Processing System

CAP Crisis Action Plan(ing); Combat Air Patrol

**Capt** Captured

**Cas** Casualty

CB Chemical, Biological

**CC** Chemical Corps; Communication Central

**CCS** Communications Control Set

CD Chemical Defense; Counterdrug; Chad

CE Command Element: Communications Electronics

**C-E** Communications Electronics

**CECOM** Communications Electronics Command

CED Captured Enemy Documents

**CEM** Captured Enemy Material

CEP Circular Error Probable; Circular Error of Probability

**CF** Correlation Factor; Career Field

**CG** Commanding General

**CGA** Color Graphics Adapter

**CGS** Common Ground Station

CH Chaplain; China

**Char** Characteristic

**Chem** Chemical

Cl Counterintelligence; Combat Intelligence; Chili

CIP Correlation and Integration Processor

**Cir** Circular

**CM** Collection Management; Centimeter

**CMD** Command

CO Company Commander; Colombia

COA Course of Action

COL Colonel

**Coll** Collection

**Comm** Communications

**COMSEC** Communications Security

**CON** Confidential

**Const** Construction

**Cont** Continued

CONUS Continental United States

**CP** Command Post

**CR** Carriage Return

CRI Criterion-Referenced Instruction

**Crypto** Cryptographic

CS Combat Support; Costa Rica

CSL Carrier Signal Level

**CSS** Combat Service Support

**CT** Counterterrorism

CTA Consolidated Training Activities

CTRL Control

CTT Common Task Test; Common Task Training; Commander's Tactical

Terminal

CTT H/R Commander's Tactical Terminal Hybrid/Receive Only

**CU** Cuba

**D** Dental (Graphics)

**DA** Department of the Army; Direct Action; Denmark

**DA Form** Department of the Army Form

**DA Pam** Department of the Army Pamphlet

**DACG** Departure Airfield Control Group

**DAG** Division Artillery Group; Data Authentication Group

**DB** Decibel; Database

**DD** Defense Department

**DD Form** Department of Defense Form

**DE** Directed Energy

**Dec** December; Decrease

**Decep** Deception

**Decon** Decontamination

**DEERS** Defense Enrollment Eligibility Reporting System

**DEL** Deployment Equipment List

**Demo** Demolition; Demonstration

**Dest** Destroy

**Det** Detachment

# ARTEP 34-396-30-MTP

**DIN** Deutsche Industrie Norm

**DIS** Distributed Interactive Simulation

**DISSEM** Dissemination

**Dist** Distinguishing

**Div** Division

**DL** Delay Lines

**DO** Delivery Order

**Doc** Document

**DP** Decision Point

**DR** Dominican Republic

**DRO** Disaster Relief Operations

**DS** Direct Support

**DS2** Decontaminating Solution #2

**DSVT** Digital Subscriber Voice Terminal

**DTSS** Data Transmission Subsystem; Digital Topographic Support System

**DZST** Drop Zone Survey Team

**E** East

**e.g.** For example

**EA** Engagement Area; Electronic Attack; Emergency Action

**EAC** Echelons Above Corps

**EAD** Echelons Above Division

**EC** Ecuador

**ECC** Enemy Collector Characteristics

**ECCM** Electronic Counter-Countermeasures

**ECU** Environmental Control Unit

**EDC** External Database Coordination

**EEFI** Essential Elements of Friendly Information

**EER** Enlisted Evaluation Report

**EF** End of radioactive Fallout

**Eff** Effective

**EG** Egypt

El Ireland, Erin

**ELEM** Element

**ELINT** Electronic Intelligence

**ELO** Enabling Learning Objectives

**ELSEC** Electronics Security

**EM** Electromagnetic

**EMI** Electromagnetic Interference

**EMP** Electromagnetic Pulse

**EN** Engineer (Unit designations; Graphics)

**ENSIT** Enemy Situation

**EO** Executive Order

**EOC** Emergency Operation Center

**EP** Electronic Protection

**EPL** ELINT Parameters List

**EPLRS** Enhanced Position Location and Reporting System

**Equip** Equipment

**ER** Evaluation Report; Exploitation Requirement

ES Electronic Support; El Salvador

**ESP** Exploitation of Signal Parametrics

ET Embedded Training

etc. Et cetera

**ETS** Expiration Time of Service

**EW** Electronic Warfare

**Ext** External

**F** Fahrenheit

# ARTEP 34-396-30-MTP

**FA** Field Artillery

**FAC** Forward Air Controller

**FAD** Finance and Accounting Document

**FAR** Federal Acquisition Regulation

Fax Facsimile

**FB** Fire Base

FBCB2 Force XXI Battle Command Brigade and Below

FC Functional Course

FFE Flame Field Expedients

**FH** Field Hospital

FI Finance Corps

FID Foreign Internal Defense

Fig Figure

FL Foreign Language

**FLT** Front Line Trace; Flight

**FM** Field Manual; Frequency Modulated/Modulation

**FO** Forward Observer

**FP** Functional Proponent

**FPF** Final Protective Fire

FR France

Frag Fragmentation

FRAGO Fragmentary Order

Frequency Frequency

**FSO** Fire Support Officer

**FST** Field Sanitation Team

Ft Feet; Fort

**G** Nerve agent

G2 Assistant Chief of Staff, Intelligence

G3 Assistant Chief of Staff, Intelligence

**G4** Assistant Chief of Staff, Logistics

**GA** The symbol for the nerve agent tabun. See FM 3-9.

**GE** Germany

**Gen** General

GI Government Issue

GPS Global Positioning System

**GR** Greece

**GRREG** Graves Registration

**GS** General Support

**GSM** Ground Station Module

**GT** Guatemala

GTA Graphic Training Aid

**H** The symbol for Levinstein mustard, a blister agent. See FM 3-9.

**HA** Haiti; Holding Area; Humanitarian Assistance

**HC** Hydrochloric

**HCU** High Capacity Unit

**HE** high explosive

**Hel** Helicopter

**HHOC** Headquarters and Headquarters Operations Company

**HIC** High Intensity Conflict

**HMMWV** High-Mobility Multipurpose Wheeled Vehicle

**HN** The symbol for nitrogen mustard, a blister agent. See FM 3-9.

**HO** Honduras

Hos Hostile

**How** Howitzer

**HP** Hewlett Packard

**HQ** Headquarters

**HS** Home Station

HT The symbol for a mustard-T mixture, a blister agent. See FM 3-9.

HTI Horizontal Technology Integration

**HU** Hungary

**HUMINT** Human Intelligence

i.e. That is

IA Imagery Analyst

IAW In Accordance With

IC Iceland

ICOM Internal COMSEC

ICS Intercom System

ID Identification; Infantry Division

**IDP** Initial Delay Position

IED Imitative Electromagnetic Deception

IEDK Individual Equipment Decontamination Kit

IES Imagery Exploitation System

IEW Intelligence and Electronic Warfare

IF Intermediate Frequency

IG Inspector General

II Imagery Intelligence

IMA Individual Mobilization Augumentees

IMETS Integrated Meteorological System

IMI Interactive Multimedia Instruction

**IMINT** Imagery Intelligence

IN India; Infantry

INC Increase; Incorporated

**INF** Infantry

**INFO** Information addressee

Init Initialize

INS Immigration and Naturalization Service

**Instr** Instruction

**Intel** Intelligence

INTSUM Intelligence Summary

Information Operations; Information Objective

IP Infrared-Passive sensor; Internet Protocol

IPB Intelligence Preparation of the Battlefield

IPT Intelligence Preparation of the Theater

IR Information Requirements; Infrared, thermal; Iran

IREMBASS Improved Remotely Monitored Battlefield Sensor System

**IS** Israel

ISA International Standardization Agreement

ISE Intelligence Support Element

ISO International Standards Organization

ISS Information System Security

IT Italy

ITO Invitational Travel Orders; Installation Transportation Officer

IV Intravenous

**IZ** Iraq

**JA** Japan

JUMPS Joint Uniform Military Pay System

KO Contracting Officer

L Light infantry (Graphics)

LAN Local Area Network

**Lat** Latitude

**LD** Line of Departure

**Ldr** Leader

# ARTEP 34-396-30-MTP

**LE** Lebanon

**LEA** Law Enforcement Agency

**LES** Leave and Earnings Statement

**LF** Landing Force

**LG** Latvia

**LGSM** Light Ground Station Module

LI Low Intensity

LLVI Low-Level Voice Intercept

**LN** Local National

Lubrication Order; Law and Order; Slovakia

**LOD** Line of Demarcation

LOS Line of Sight

LRS Long-Range Surveillance

**LRU** Line Replaceable Unit

**LT** Light

**LTIOV** Latest Time Information is of Value

**LY** Libya

**LZ** Landing Zone

M Mechanized (Graphics)

Maint Maintenance

Man Manual

MAP Mobile Antenna Platform

MARC Manpower Authorization Requirement Criteria

MBA Main Battle Area

MC Mission Commander; Medical Corps

MCOO Modified Combined Obstacle Overlay

MCS Maneuver Control System; Master Control Station; Master Control Set

MD Moldavia; Medium Division; Medical Doctor

MEL Mission Essential Load

MER Minimum Essential Requirement

METT-TC Mission, Enemy, Terrain, Troops-Time and Civilian considerations

MGT Management

MI Military Intelligence

MIC Mid-Intensity Conflict

MIJI Meaconing, Interference, Jamming, and Intrusion

Mil Military

MITT Mobile Integrated Tactical Terminal

MM Millimeter

**MO** Monthly

MOB Main Operations Base

MOPP Mission-Oriented Protective Posture

Mortar Mortar

MOS Military Occupational Specialty

MOU Memorandum of Understanding

MP Military Police

MPA Mission Planning Agent; Manpower Authorization; Maritime Patrol

Aircraft

MQS Military Qualification Standards

MRA Message Release Authority

MS Methyl Salicylate

MSE Multiple Subscriber Equipment; Mission Support Element

MST Maintenance Support Team

MT Megaton

MTF Medical Treatment Facility

MU Oman

MWR Morale, Welfare, and Recreation

MX Mexico

N Native; North; No

NA Not Applicable

NAI Named Area of Interest

NATO North Atlantic Treaty Organization

NBC Nuclear, Biological, Chemical

NCO Non-Commissioned Officer

NCOIC Non-Commissioned Officer In Charge

NDI Nondevelopmental Items

NE New Emitters

**NET** New Equipment Training

**NETT** New Equipment Training Team

NG National Guard

NI Nigeria

NIC National Intelligence Center

NIS National Intelligence Survey

NIST National Intelligence Support Team

NO Norway; Number

NOMIN Nomination; Nomenclature

NRI Net Radio Interface

NRT Near Real Time

NSN Nonstandard Number; National Stock Number

**NU** Nicaragua

**NV** Navy

**OB** Order of Battle

OC Observer Controller

OCA Offensive Counter Air

**OD** Olive Drab

**OF** Observed Fire

**OIC** Officer in Charge

**OP** Observation Post

**OPER** Operation

**OPFOR** Opposing Force

**OPLAN** Operation Plan

**OPORD** Operation Order

**Ops** Operations

**OPSEC** Operations Security

OR Operational Order

ORD Operational Requirements Document

**Org** Organization

OSI Office of Special Investigation

**OT** Observer-Target

**OVE** On Vehicle Equipment

**P** Pass

PA Paraguay; Public Affairs

PAC Personnel Administration Center

Pam Pamphlet

PAN Production Approval Number

**Para** Paragraph

PAT Process Action Team

PB Particle Beam; Property Book

PC Personal Computer; Politically Correct

PD Point of Departure

PDDE Power-Driven Decontamination Equipment

**PE** Peru

**PEP** Power Entry Panel

Pers Personnel

PHS Primary Heavy Shelter

PIN Production Identification Number

PIR Priority Intelligence Requirements

PL Phase Line; Poland

**PLAD** Plain Language Address Database

PLGR Precision Lightweight GPS Receiver

PLL Prescribed Load List

**Plt** Platoon

PM Provost Marshal; Preventive Maintenance; Project/Program Manager;

Panama

PMCS Preventive Maintenance Checks and Services

PME Prime Mission Equipment

**PO** Portugal

POC Point of Contact; Platoon Operations Center

**POD** Port of Debarkation

**POE** Port of Embarkation

POI Program of Instruction

POL Petroleum, Oil, and Lubricants

POM Preparation for Overseas Movement; Program Objective Memorandum

**Pos** Position

Pos/Nav Positional/Navigational

PP Passage Point

Practice Practice

PRI Primary Review Authority

**Proc** Processing; Procedure

**PS** Personnel Services

**PSA** Port Support Activity

**PSC** Personnel Service Company

**PSE** Psychological operations Support Element

**PSG** Platoon Sergeant

PT Physical Training

**Pub** Publication

PW Prisoner of War

**PWR** Power

QC Quality Control

QUICKFIX Airborne high frequency/very high frequency intercept direction finding

and jamming system.

R Reinforcing

RA Regular Army

RAG Regimental Artillery Group

RAM Random Access Memory

**RATT** Radioteletype

**RB** Rear Battle

**RBO** Rear Battle Operations

RC Reserve Component

RCE Regional Coordinating Element

RD Radius of Damage

**REAR** Rear command post (Graphics)

REC Radio Electronic Combat

**Recon** Reconnaissance

Ref Reference

Reg Regiment

**REMBASS** Remotely Monitored Battlefield Sensor System

**RES** Radiation Exposure Status

**Retrans** Retransmission

RF Reserve Forces; Radio Frequency

RFA Restrictive Fire Area

RI Request for Information

**RISTA** Reconnaissance, Intelligence, Surveillance, and Target Acquisition.

See RSTA also

RM Risk Management; Reparable Management

**RO** Romania

**ROM** Refuel on the Move

ROS Rate of Speed

RP Republic of Philippines; Release Point

RR Recoilless Rifle

RS Russia; Radiation Status

**RSOP** Readiness Standing Operating Procedure

RTD Returned

RTI Regional Training Institute

RTS Regional Training Sites

**RV** Radius of Vulnerability; Recreational Vehicle

**RW** Rwanda

**RWS** Remote Workstation

S Scatterable mines (Graphics)

S1 Adjutant (U.S. Army)

S2 Battalion Intelligence Officer

**S3** Battalion Operations Officer

**S4** Battalion Supply Officer

SA Saudi Arabia; Staging Area

SAB Separate Armored Brigade

SAF Semi-automated Force

SB Supply Bulletin; Sustaining Base

SBF Support by Fire

SC Signal Corps

**SCDL** Surveillance and Control Datalink

SCIF Sensitive Compartmented Information Facility

Sec Section; Second

**Sel** Select

**SEM** Spare Equipment Maintenance

SEN Small Extension Node

**Ser** Serial

SF Special Forces

**SGT** Sergeant

SH Sexual Harassment

SI Slovenia

SIDPERS Standard Installation Division Personnel System

SIF Selective Identification Feature

**SIGINT** Signals Intelligence

SINCGARS Single-Channel Ground and Airborne Radio System

SIR Specific Information Requirement

SJA Staff Judge Advocate

SL Skill Level

SM Soldier's Manual; Service Member

SMA Sergeants Major Academy

**SMCT** Soldier's Manual of Common Tasks

**SO** Special Operations; Somalia

**SOI** Signal Operating Instructions

**SOP** Standing Operating Procedures

**SOR** Specific Order and Request

SP Start Point; Strongpoint; Self-Propelled; Spain

**SPIRIT** Special Purpose Integrated Remote Intelligence Terminal

SPOD Seaport of Debarkation

#### ARTEP 34-396-30-MTP

SPOE Seaport of Embarkation

**SQL** Structured Query Language

**SR** Supply Route

SRP Soldier Readiness Program; School Requirements Package

SS Single Source; Sense Switch

SSI Special Skill Identifier; Signal Supplemental Instructions

SSN Social Security Number

SSO Special Security Office

**SSP** Single Source Processor

**SST** Single Source Terminal

ST SEAL Team

STB Sub Tropical Bleach

**STP** Soldier Training Publication

**SU** Sudan

Suppl Supplement

SurvI Surveillance

Sust Sustainment

**SY** Syria

SYS System

SYSAD System Administrator

T Troops

TA Target Area

TAB Target Acquisition Battery

TAC Tactical command post; Tactical (artillery, naval gunfire, and close air

support) (graphics)

TACFIRE Tactical Fire

TACREP Tactical Report

**TAG** The Adjutant General

TAI Targeted Area of Interest

TAR Target Area Replica

TAT Tactical Analysis Team; To Accompany Troops

**TB** Technical Bulletin; TRAILBLAZER

TC Technical Coordinator; Training Circular

TE Tactical Exploitation

TEA Training Effectiveness Analysis

TEC Training Extension Course

**Tech** Technical

TES Tactical Exploitation System

**TF** Task Force

TG Trainer's Guide; Training Guidance

**TGTDEV** Target Development

**THP** Take Home Packages

**TI** Tajikistan

TIA Training Impact Analysis

TIO Training Information Outline

TL Target Language

**TMDE** Test Measurement and Diagnostic Equipment

**T-MI** Training-Modeling Integration

To Training Orders; Theater of Operations; Training Observation

**TOC** Tactical Operations Center

TOR Terms of Reference

TR TRADOC Regulation

**Trans** Transportation; Transcription

TS Tunisia; Top Secret

TSEC Telecommunications Security; Transmission Security (label)

**TSO** Training Standards Officer

**TSOP** Tactical Standing Operating Procedures

**TSP** Training Support Package

TSR Training Support Requirements; Training Status Report; TRADOC

Status Report

**TSU** Trailer Support Unit

**TU** Turkey

TW Target Width

**U.S.** United States

**UAV** Unmanned Aerial Vehicle

UCMJ Uniform Code of Military Justice

Ul Unit of Issue; Unidentified

**UMC** Unit Movement Coordinator

**UN** United Nations

**UNC** Unclassified

**UP** Ukraine

**UPS** Uninterrupted Power Source

**US** United States

V Veterinary (Graphics)

**VE** Venezuela

Veh Vehicle

VI Visual Information

VIS Visual

Vol Volume

W With

WAN Wide Area Network

WARNO Warning Order

WARNORD Warning Order

**WEA** Weather

WOD Word of the Day

WS Samoa Western

XO Executive Officer

YE Yemen

Z Zulu time

## Section II Terms

## "T P U"

Trained, Practice needed, Untrained

#### Cue

A word, situation, or other signal for action. An initiating cue is a signal to begin performing a task or task performance step. An internal cue is a signal to go from one element of a task to another. A terminating cue indicates task completion.

## GO/NO-GO

This is a pass-fail criterion of evaluation whereby the soldier cannot be "partially correct." The soldier either meets the standard or does not meet the standard.

#### **REFERENCES**

### **Required Publications**

Required publications are sources that users must read in order to understand or to comply with this publication.

## **Department of Defense Publications**

DD FORM 1172 APPLICATION FOR UNIFORMED SERVICES IDENTIFICATION

CARD - DEERS 00 July 1999

DD FORM 1570 Rescinded by CIR 310-86, June 1976.

DD FORM 2266 HOMETOWN NEWS RELEASE INFORMATION 00 June 1995

**Army Regulations** 

AR 30-21 (FM 10-60) THE ARMY FIELD FEEDING SYSTEM 24 September 1990

AR 220-10 PREPARATION FOR OVERSEAS MOVEMENT OF UNITS (POM)

15 June 1973

AR 350-41 TRAINING IN UNITS 19 March 1993

AR 600-8-1 ARMY CASUALTY OPERATIONS/ ASSISTANCE/ INSURANCE

20 October 1994

AR 725-50 REQUISITION, RECEIPT, AND ISSUE SYSTEM 15 November 1995

AR 750-1 ARMY MATERIAL MAINTENANCE POLICY AND RETAIL

MAINTENANCE OPERATIONS 1 August 1994

#### **Department of Army Forms**

DA FORM 31 REQUEST AND AUTHORITY FOR LEAVE (EGA) 00 September 1993

DA FORM 67-8 Superceded by DA Form 67-9.

DA FORM 67-9 (DA FORM 67-8) OFFICER EVALUATION REPORT 00 October 1997

DA FORM 268 REPORT TO SUSPEND FAVORABLE PERSONNEL ACTIONS (FLAG)

00 June 1987

DA FORM 581 REQUEST OR ISSUE AND TURN-IN OF AMMUNITION 00 July 1999

DA FORM 638 RECOMMENDATION FOR AWARD 00 November 1994

DA FORM 647 PERSONNEL REGISTER 1 August 1978
DA FORM 647-1 PERSONNEL REGISTER 1 August 1978

DA FORM 1155 WITNESS STATEMENTS ON INDIVIDUAL 1 June 1966

DA FORM 1156 CASUALTY FEEDER REPORT 1 June 1966
DA FORM 1341 Replaced by DD Form 2559, March 1990.

DA FORM 1594 DAILY STAFF JOURNAL OR DUTY OFFICER'S LOG

1 November 1962

DA FORM 1971-2-R CHEMICAL DATA SHEET MONITORING OR SURVEY

1 September 1986

DA FORM 2028 RECOMMENDED CHANGES TO PUBLICATIONS AND BLANK FORMS

1 February 1974

DA FORM 2062 HAND RECEIPT/ANNEX NUMBER 00 January 1982

DA FORM 2064 DOCUMENT REGISTER FOR SUPPLY ACTIONS 00 January 1982

DA FORM 2142 PAY INQUIRY 00 April 1982

DA FORM 2402 EXCHANGE TAG 00 December 1985

DA FORM 2404 EQUIPMENT INSPECTION AND MAINTENANCE WORKSHEET

1 April 1979

DA FORM 2407 MAINTENANCE REQUEST 00 July 1994

DA FORM 2408-13 AIRCRAFT STATUS INFORMATION RECORD, 00 October 1991

**DA FORM 2446** REQUEST FOR ORDERS 00 January 1976

**DA FORM 2627** RECORD OF PROCEEDINGS UNDER ARTICLE 15, UCMJ

00 August 1984

UNITED STATES ARMY EPW IDENTITY CARD (LRA) 00 MAY 1982 DA FORM 2662-R **DA FORM 2765** 

REQUEST FOR ISSUE OR TURN-IN 00 April 1976 [Rescinded by

PAM 25-30, July 2000.1

DA FORM 2765-1 REQUEST FOR ISSUE OR TURN-IN 00 April 1976 **DA FORM 3161** REQUEST FOR ISSUE OR TURN-IN 00 December 2000 RECORDS OF DEMANDS - TITLE INSERT 00 January 1982 **DA FORM 3318** DA FORM 3328-1 SERIAL/REGISTRATION NUMBER RECORD 00 January 1982

**DA FORM 3685** JUMPS-JSS PAY ELECTIONS 00 September 1990

**DA FORM 3955** CHANGE OF ADDRESS AND DIRECTORY CARD 1 February 1979 **DA FORM 3964** CLASSIFIED DOCUMENT ACCOUNTABILITY RECORD 00 July 1979

DA FORM 4179-R LEAVE CONTROL LOG (LRA) 00 September 1993

PERSONNEL ACTION 00 January 2000 **DA FORM 4187** 

ENEMY PRISONER OF WAR (EPW) CAPTURE TAG [Rescinded by **DA FORM 5976** 

AR 190-8, 1 October 1997.

**DA FORM 5988-E EQUIPMENT INSPECTION MAINTENANCE WORKSHEET** 

00 March 1991

## **Department of Army Pamphlets**

DA PAM 360-525 FAMILY ASSISTANCE HANDBOOK FOR MOBILIZATION

1 January 1984 [Rescinded by C3, PAM 25-30, July 1996.]

DA PAM 600-63-10 STRESS MANAGEMENT MODULE FOR "FIT TO WIN" PROGRAM

1 September 1987

USING UNIT SUPPLY SYSTEM (MANUAL PROCEDURES) DA PAM 710-2-1

1 January 1982 31 December 1997.

DA PAM 710-2-2 SUPPLY SUPPORT ACTIVITY SUPPLY SYSTEM: MANUAL

PROCEDURES 30 September 1998.

DA PAM 750-1 LEADER'S UNIT LEVEL MAINTENANCE HANDBOOK

15 February 1994

#### Field Manuals

FM 1 (FM 100-1) THE ARMY 14 June 2001 FM 3-0 OPERATIONS 14 June 2001

TACTICS, TECHNIQUES AND PROCEDURES FOR THE FIELD FM 3-09.21 (FM 6-20-1)

ARTILLERY BATTALION 22 March 2001

FM 3-4 NBC PROTECTION 29 May 1992

FM 3-5 NBC DECONTAMINATION 28 July 2000

FM 3-25.26 (FM 21-26) MAP READING AND LAND NAVIGATION 20 July 2001

THE MOUNTED BRIGADE COMBAT TEAM 1 November 2001 FM 3-90.3 (FM 71-3)

FM 3-100 NBC OPERATIONS 8 May 1996

UNIT FIELD SANITATION TEAM 25 January 2002 FM 4-25.12 (FM 21-10-1) FM 4-30.3 (FM 9-43-1) (FM 43-5) MAINTENANCE OPERATIONS AND PROCEDURES

1 September 2000

FM 5-34 ENGINEER FIELD DATA 30 August 1999. FM 5-100 **ENGINEER OPERATIONS 27 February 1996** 

FM 5-102 COUNTERMOBILITY 14 March 1985

FM 6-20-1 Superceded by FM 3-09.21. FM 6-20-2 TACTICS, TECHNIQUES, AND PROCEDURES FOR CORPS ARTILLERY, DIVISION ARTILLERY, AND FIELD ARTILLERY BRIGADE **HEADQUARTERS 7 January 1993** FM 6-20-30 TACTICS, TECHNIQUES, AND PROCEDURES FOR FIRE SUPPORT FOR CORPS AND DIVISION OPERATIONS 18 October 1989 TACTICS, TECHNIQUES, AND PROCEDURES FOR THE FIELD FM 6-50 ARTILLERY CANNON BATTERY 23 December 1996 FM 6-60 TACTICS, TECHNIQUES, AND PROCEDURES FOR THE MULTIPLES LAUNCH ROCKET SYSTEM (MLRS) OPERATIONS 23 April 1996 TACTICS. TECHNIQUES. AND PROCEDURES FOR FIRE SUPPORT FM 6-71 FOR THE COMBINED ARMS COMMANDER 29 September 1994 FM 7-7 THE MECHANIZED INFANTRY PLATOON AND SQUAD (APC) 15 March 1985 INFANTRY RIFLE PLATOON AND SQUAD 22 April 1992 FM 7-8 FM 7-20 THE INFANTRY BATTALION 6 April 1992 FM 10-1 QUARTERMASTER PRINCIPLES 11 August 1994 FM 10-15 BASIC DOCTRINE MANUAL FOR SUPPLY AND STORAGE 12 December 1990 FM 10-27 GENERAL SUPPLY IN THEATERS OF OPERATIONS 20 April 1993 ORGANIZATIONAL SUPPLY AND SERVICES FOR UNIT LEADERS FM 10-27-4 14 April 2000 FM 10-60 Superceded by AR 30-21. GRAVES REGISTRATION HANDBOOK [Rescinded by PAM 25-30, FM 10-63-1 October 1996] FM 10-500-7 AIRDROP DERIGGING AND RECOVERY PROCEDURES 20 September 1994 SIGNAL SUPPORT: ECHELON CORPS AND BELOW (ECB) FM 11-41 18 December 1991 FM 11-50 COMBAT COMMUNICATIONS WITHIN THE DIVISION (HEAVY AND LIGHT) 4 April 1991 ARMY COMMUNICATIONS FACILITIES: TELECOMMUNICATIONS FM 11-490-2 CENTER OPERATING PROCEDURES [Rescinded by PAM 25-30, October 1998.] CAVALRY OPERATIONS 24 December 1996 FM 17-95 (FM 17-95-10) FM 20-3 CAMOUFLAGE, CONCEALMENT, AND DECOYS 30 August 1999 FM 21-10 FIELD HYGIENE AND SANITATION 21 June 2000 FM 21-10-1 Superceded by FM 4-25.12. FM 21-11 FIRST AID FOR SOLDIERS 27 October 1988 FOOT MARCHES 1 June 1990 FM 21-18 FM 21-26 Superceded by FM 3-25.26. FM 22-51 (FM 26-2) LEADERS' MANUAL FOR COMBAT STRESS CONTROL 29 September 1994 FM 23-67 MACHINE GUN, 7.62-MM M60 29 February 1984 FM 24-1 SIGNAL SUPPORT IN THE AIRLAND BATTLE 15 October 1990 FM 24-18 TACTICAL SINGLE-CHANNEL RADIO COMMUNICATIONS TECHNIQUES 30 September 1987 FM 24-19 RADIO OPERATOR'S HANDBOOK 24 May 1991 COMMUNICATIONS TECHNIQUES: ELECTRONIC COUNTER-FM 24-33 COUNTERMEASURES 17 July 1990

FM 24-35	(C) SIGNAL OPERATION INSTRUCTIONS "THE SOI" (U) 26 October 1990
FM 24-35-1	SIGNAL SUPPLEMENTAL INSTRUCTIONS 2 October 1990
FM 26-2	Superceded by FM 22-51.
FM 34-1	INTELLIGENCE AND ELECTRONIC WARFARE OPERATIONS 27 September 1994
FM 34-2	COLLECTION MANAGEMENT AND SYNCHRONIZATION PLANNING 8 March 1994
FM 34-3	INTELLIGENCE ANALYSIS 15 March 1990
FM 34-8	COMBAT COMMANDER'S HANDBOOK ON INTELLIGENCE [Rescinded by PAM 25-30, January 2002.]
FM 34-10	DIVISION INTELLIGENCE AND ELECTRONIC WARFARE OPERATIONS 25 November 1986
FM 34-10-2	INTELLIGENCE AND ELECTRONIC WARFARE (IEW) EQUIPMENT HANDBOOK 13 July 1993 [Rescinded by PAM 25-30, July 1999.]
FM 34-25	CORPS INTELLIGENCE AND ELECTRONIC WARFARE OPERATIONS 30 September 1987
FM 34-25-1	JOINT SURVEILLANCE TARGET ATTACK RADAR SYSTEM (JOINT STARS) 3 October 1995
FM 34-25-1A	(S) JOINT SURVEILLANCE TARGET ATTACK RADAR SYSTEM (JOINT STARS) (U) 3 October 1995
FM 34-35	ARMORED CAVALRY REGIMENT (ACR) AND SEPERATE BRIGADE INTELLIGENCE AND ELECTRONIC WARFARE OPERATIONS 12 December 1990 [Rescinded by PAM 25-30, July 1999.]
FM 34-40-3	TACTICAL SIGNALS INTELLIGENCE (SIGINT) ANALYSIS OPERATIONS 21 May 1991
FM 34-40-9	DIRECTION FINDING OPERATIONS 29 August 1991
FM 34-54	TECHNICAL INTELLIGENCE 30 January 1998
FM 34-80	BRIGADE AND BATTALION INTELLIGENCE AND ELECTRONIC WARFARE OPERATIONS 15 April 1986
FM 34-130	INTELLIGENCE PREPARATION OF THE BATTLEFIELD 8 July 1994
FM 43-5	Superceded by FM 4-30.3.
FM 55-10	MOVEMENT CONTROL 9 February 1999
FM 55-30	ARMY MOTOR TRANSPORT UNITS AND OPERATIONS 27 June 1997
FM 55-60	ARMY TERMINAL OPERATIONS 15 April 1996
FM 71-3	Superceded by FM 3-90.3.
FM 71-100	DIVISION OPERATIONS 28 August 1996
FM 100-1	Superceded by FM 1.
FM 100-9	RECONSTITUTION 13 January 1992
FM 100-14	RISK MANAGEMENT 23 April 1998
FM 100-15	CORPS OPERATIONS 29 October 1996
FM 100-17	MOBILIZATION, DEPLOYMENT, REDEPLOYMENT, DEMOBILIZATION 28 October 1992
FM 100-17-3	RECEPTION, STAGING, ONWARD MOVEMENT, AND INTEGRATION 17 March 1999
FM 100-19	DOMESTIC SUPPORT OPERATIONS 1 July 1993
FM 100-34	COMMAND AND CONTROL (Will be published as FM 6-0.)
FM 100-34-1	TACTICS, TECHNIQUES, AND PROCEDURES FOR COMMAND POST OPERATIONS (To be published.)
FM 101-5	STAFF ORGANIZATION AND OPERATIONS 31 May 1997

## **Graphic Training Aids**

GTA 5-2-XX-10 DESTROY EQUIPMENT TO PREVENT ENEMY USE

**Mission Training Plans** 

ARTEP 34-113-11-MTP Superceded by ARTEP 34-114-30-MTP, ARTEP 34-117-30-MTP,

ARTEP 34-143-30-MTP, ARTEP 34-144-30-MTP, ARTEP 34-355-MTP, ARTEP 34-357-30-MTP, ARTEP 34-358-30-MTP, ARTEP 34-388-30-MTP, ARTEP 34-393-30-MTP, ARTEP 34-396-30-MTP, ARTEP 34-397-30-MTP, ARTEP 34-398-30-MTP, ARTEP 34-

399-10-MTP, and ARTEP 34-414-30-MTP.

ARTEP 34-113-12-MTP Superceded by ARTEP 34-114-30-MTP, ARTEP 34-117-30-MTP,

ARTEP 34-143-30-MTP, ARTEP 34-144-30-MTP, ARTEP 34-355-MTP, ARTEP 34-357-30-MTP, ARTEP 34-358-30-MTP, ARTEP 34-388-30-MTP, ARTEP 34-393-30-MTP, ARTEP 34-396-30-MTP, ARTEP 34-397-30-MTP, ARTEP 34-398-30-MTP, ARTEP 34-

399-10-MTP, and ARTEP 34-414-30-MTP.

ARTEP 34-114-30-MTP MISSION TRAINING PLAN FOR THE MILITARY INTELLIGENCE

COMPANY (ARMORED CAVALRY REGIMENT) (To be published.)

ARTEP 34-114-31-MTP To be published.

ARTEP 34-143-30-MTP MISSION TRAINING PLAN FOR THE MILITARY INTELLIGENCE

COMPANY OF THE INITIAL BRIGADE COMBAT TEAM (To be

published.)

ARTEP 34-143-31-MTP To be published.

ARTEP 34-144-30-MTP MISSION TRAINING PLAN FOR THE MILITARY INTELLIGENCE

COMPANY, SEPARATE BRIGADE (To be published.)

ARTEP 34-144-31-MTP To be published.

ARTEP 34-353-30-MTP MISSION TRAINING PLAN FOR THE MILITARY INTELLIGENCE

COMPANY, SEPARATE INFANTRY BRIGADE (ARCTIC) (To be

published.)

ARTEP 34-355-MTP MISSION TRAINING PLAN FOR THE MILITARY INTELLIGENCE

BATTALION OF THE JOINT CONTINGENCY FORCE (To be

published.)

ARTEP 34-357-30-MTP MISSION TRAINING PLAN FOR THE DIRECT SUPPORT MILITARY

INTELLIGENCE COMPANY (LIGHT/AIRBORNE/AIR ASSAULT) (To be

published.)

ARTEP 34-387-30-MTP MISSION TRAINING PLAN FOR THE DIRECT SUPPORT MILITARY

INTELLIGENCE COMPANY (DIGITIZED) (To be published.)

ARTEP 34-388-30-MTP MISSION TRAINING PLAN FOR THE GENERAL SUPPORT MILITARY

INTELLIGENCE COMPANY (DIGITIZED) (To be published.)

ARTEP 34-393-30-MTP MISSION TRAINING PLAN FOR THE MILITARY INTELLIGENCE

COMPANY, SEPARATE BRIGADE (ENHANCED) (To be published.)

ARTEP 34-396-30-MTP MISSION TRAINING PLAN FOR THE HEADQUARTERS &

HEADQUARTERS OPERATIONS COMPANY OF THE MILITARY

INTELLIGENCE BATTALION (To be published.)

ARTEP 34-397-30-MTP MISSION TRAINING PLAN FOR THE DIRECT SUPPORT MILITARY

INTELLIGENCE COMPANY (HEAVY) (To be published.)

ARTEP 34-397-32-MTP To be published.

ARTEP 34-407-30-MTP To be published.

**Other Product Types** 

ARM PH-32 NBC REFERENCE GUIDE

EM 0001 (UPDATE 2-14) ARMY ELECTRONIC LIBRARY 1 July 2002 HANDBOOK REF 97-1 UNIT MOVEMENT OFFICER HANDBOOK

STANAG 2084 HANDLING AND REPORTING OF CAPTURED ENEMY EQUIPMENT

AND DOCUMENTS

**Soldier Training Publications** 

STP 7-11B24-SM-TG SOLDIER'S MANUAL, SKILL LEVELS 1/2/3/4 AND TRAINERS GUIDE,

CMF11, INFANTRY

STP 21-1-SMCT SOLDIER'S MANUAL OF COMMON TASKS (SMCT) SKILL LEVEL 1

1 October 1994

STP 21-24-SMCT SOLDIER'S MANUAL OF COMMON TASKS (SMCT) SKILL LEVEL 2-4

1 October 1992

STP 34-97E1-SM SOLDIER'S MANUAL MOS 97E INTERROGATOR SKILL LEVEL 1

27 June 1990

STP 34-97E24-SM-TG SOLDIER'S MANUAL SKILL LEVELS 2/3/4 AND TRAINER'S GUIDE,

MOS 97E, INTERROGATOR 27 June 1990

**Supply Bulletins** 

SUPPLY UPDATE UNIT SUPPLY UPDATE

SUPPLY UPDATE SB 708-48 UNIT SUPPLY UPDATE SB 708-48

UPDATE 13 UNIT SUPPLY UPDATE UPDATE 2-14 Superceded by EM 0001.

**Training Aids** 

5660-00-921-5561 CONCERTINA TAPE

**Training Support Packages** 

TSP 101-Y-0003 SUPERVISE SUPPLY OPERATIONS AT THE COMPANY LEVEL

1 January 1999

TSP 158-M-1385 IMPLEMENT MEASURES TO REDUCE OPERATIONAL STRESS

21 June 1998

#### **Related Publications**

Related publications are sources of additional information. They are not required in order to understand this publication.

## **Department of Defense Publications**

DoD 4500.9-R Pt III (FM 55-12) MOBILITY 00 November 2001

**Army Regulations** 

AR 25-400-2 THE MODERN ARMY RECORDKEEPING SYSTEM (MARKS)

1 October 2000

AR 27-10 LEGAL SERVICES: MILITARY JUSTICE 24 June 1996

AR 40-5 PREVENTIVE MEDICINE 15 October 1990

AR 190-13 (AR 380-20) THE ARMY PHYSICAL SECURITY PROGRAM 30 September 1993

AR 220-1 UNIT STATUS REPORTING 30 November 2001

AR 380-5 (AR 380-150) DEPARTMENT OF THE ARMY INFORMATION SECURITY PROGRAM

29 September 2000

AR 380-10	FOREIGN DISCLOSURES, TECHNOLOGY TRANSFER, AND CONTACTS WITH FOREIGN REPRESENTATIVES 15 February 2001
AR 380-15	(C) SAFEGUARDING CLASSIFIED NATO INFORMATION (U) 1 March 1984
AR 380-19	INFORMATION SYSTEMS SECURITY 27 February 1998
AR 380-19-1	(C) CONTROL OF COMPROMISING EMANATIONS (U) 00 September 1990
AR 380-20	Superceded by AR 190-13.
AR 380-40	(O) POLICY FOR SAFEGUARDING AND CONTROLLING COMMUNICATIONS SECURITY (COMSEC) INFORMATION (U) 30 June 2000
AR 380-49	INDUSTRIAL SECURITY PROGRAM 15 April 1982
AR 380-67	THE DEPARTMENT OF THE ARMY PERSONNEL SECURITY PROGRAM 9 September 1988
AR 380-150	Superceded by AR 380-5.
AR 381-20	THE U.S. ARMY COUNTERINTELLIGENCE PROGRAM 15 November 1993
AR 385-10	THE ARMY SAFETY PROGRAM 23 May 1988
AR 385-30	SAFETY COLOR CODE MARKINGS AND SIGNS 15 September 1983 [Rescinded by PAM 25-30, July 1994.]
AR 385-40	ACCIDENT REPORTING AND RECORDS 1 November 1994
AR 530-1	OPERATIONS SECURITY (OPSEC) 3 March 1995
AR 600-8-14	IDENTIFICATION CARDS FOR MEMBERS OF THE UNIFORMED SERVICES, THEIR FAMILY MEMBERS, AND OTHER ELIGIBLE PERSONNEL 1 March 1998
AR 600-38	THE MEAL CARD MANAGEMENT SYSTEM 11 March 1988
AR 700-138	ARMY LOGISTICS READINESS AND SUSTAINABILITY 16 September 1997
AR 710-2	INVENTORY MANAGEMENT SUPPLY POLICY BELOW THE WHOLESALE LEVEL 31 October 1997
AR 735-5	POLICIES AND PROCEDURES FOR PROPERTY ACCOUNTABILITY 31 January 1998

## **Department of Army Pamphlets**

-   -   -   -   -   -   -   -   -	• • •
DA PAM 600-8	MANAGEMENT AND ADMINISTRATIVE PROCEDURES 25 February 1986
DA PAM 600-8-1	STANDARD INSTALLATION/DIVISION PERSONNEL SYSTEM (SIDPERS) BATTALION S1 LEVEL PROCEDURES 1 August 1986
DA PAM 738-750	FUNCTIONAL USERS MANUAL FOR THE ARMY MAINTENANCE MANAGEMENT SYSTEM (TAMMS) 1 August 1994
DA PAM 750-35	GUIDE FOR MOTOR POOL OPERATIONS 1 August 1994

**Field Manuals** 

FM 3-3 CHEMICAL AND BIOLOGICAL CONTAMINATION AVOIDANCE

29 September 1994

FM 3-19 NBC RECONNAISSANCE 19 November 1993

FM 3-19.30 (FM 19-30) PHYSICAL SECURITY 8 January 2001 FM 3-20.15 (FM 17-15) TANK PLATOON 1 November 2001

FM 3-50 SMOKE OPERATIONS 4 December 1990 FM 3-50-1 SMOKE UNIT OPERATIONS (To be published.)

FM 4-30.3 (FM 9-43-1) (FM 43-11) MAINTENANCE OPERATIONS AND PROCEDURES

1 September 2000

FM 6-22.5 (FM 22-9) COMBAT STRESS 23 June 2000

FM 7-8 (FM 7-70) INFANTRY RIFLE PLATOON AND SQUAD

22 April 1992

FM 7-10 THE INFANTRY RIFLE COMPANY 14 December 1990

FM 7-70 Superceded by FM 7-8.

FM 8-10 HEALTH SERVICE SUPPORT IN A THEATER OF OPERATIONS

1 March 1991

FM 9-16 Superceded by FM 21-16.

FM 9-43-2 (FM 20-22) RECOVERY AND BATTLEFIELD DAMAGE ASSESSMENT AND

REPAIR 3 October 1995

FM 10-23 BASIC DOCTRINE FOR ARMY FIELD FEEDING AND CLASS I

OPERATIONS MANAGEMENT 18 April 1996

FM 10-23-1 COMMANDER'S GUIDE TO FOOD SERVICE OPERATIONS

23 October 2001

FM 10-63 HANDLING OF DECEASED PERSONNEL IN THEATERS OF

OPERATIONS [Rescinded by PAM 25-30, April 1997.]

FM 10-500-1 AIRDROP SUPPORT OPERATIONS IN A THEATER OF OPERATIONS

19 June 1991

FM 12-6 (FM 12-15) PERSONNEL DOCTRINE 9 September 1994

FM 12-15 Superceded by FM 12-6.

FM 16-1 RELIGIOUS SUPPORT 26 May 1995

FM 17-15 Superceded by FM 3-20.15. FM 19-30 Superceded by FM 3-19.30. FM 20-22 Superceded by FM 9-43-2.

FM 20-400 MILITARY ENVIRONMENTAL PROTECTION 1 January 1998

FM 21-16 (FM 9-16) UNEXPLODED ORDNANCE (UXO) PROCEDURES 30 August 1994

FM 21-20 PHYSICAL FITNESS TRAINING 30 September 1992

FM 22-9 Superceded by FM 6-22.5.

FM 25-100 TRAINING THE FORCE 15 November 1988

FM 34-13 MILITARY INTELLIGENCE (MI) BATTALION, COMBAT ELECTRONIC

WARFARE INTELLIGENCE (CEWI) (DIV) LEADER'S HANDBOOK FOR

PLATOONS AND TEAMS 15 April 1983

FM 34-60 (FM 34-62) COUNTERINTELLIGENCE 3 October 1995

FM 34-62 Superceded by FM 34-60.

FM 34-64 ELECTRONIC SECURITY (ELSEC) TECHNIQUES [Rescinded by C2,

PAM 25-30, April 1994.]

FM 43-11 Superceded by FM 4-30.3.

FM 44-8 COMBINED ARMS FOR AIR DEFENSE 1 June 1999

FM 44-30 Superceded by FM 44-80.

FM 44-80 (FM 44-30) VISUAL AIRCRAFT RECOGNITION 30 September 1996
FM 55-1 TRANSPORTATION OPERATIONS 3 October 1995
FM 55-9 UNIT AIR MOVEMENT PLANNING 5 April 1993

FM 55-12 Superceded by DoD 4500.9-R, Pt. III

FM 55-15 TRANSPORTATION REFERENCE DATA 27 October 1997

FM 55-30 (FM 55-312) ARMY MOTOR TRANSPORT UNITS AND OPERATIONS 27 June 1997

FM 55-50 ARMY WATER TRANSPORT OPERATIONS 30 September 1993

FM 55-312 Superceded by FM 55-30.

FM 57-38 PATHFINDER OPERATIONS 9 April 1993

FM 63-2 (FM 63-2-2) DIVISION SUPPORT COMMAND, ARMORED, INFANTRY, AND

MECHANIZED INFANTRY DIVISIONS 20 May 1991

FM 63-2-2 Superceded by FM 63-2.

FM 63-4 COMBAT SERVICE SUPPORT OPERATION - THEATER ARMY AREA

COMMAND 24 September 1984

FM 63-6 COMBAT SERVICE SUPPORT IN LOW-INTENSITY CONFLICT

21 January 1992 [Rescinded by PAM 25-30, July 2000.]

FM 71-1 TANK AND MECHANIZED INFANTRY COMPANY TEAM

26 January 1998

FM 100-10 COMBAT SERVICE SUPPORT 3 October 1995 FM 100-16 ARMY OPERATIONAL SUPPORT 31 May 1995 FM 100-23 PEACE OPERATIONS 30 December 1994

FM 100-27 U.S. ARMY/U.S. AIR FORCE FOR JOINT AIRBORNE AND TACTICAL

AIRLIFT OPERATIONS 31 January 1985 [Rescinded by PAM 25-30,

July 2001.]

FM 101-5-1 OPERATIONAL TERMS AND GRAPHICS 30 September 1997

Simulators, Simulations

BBS BATTALION/BRIGADE BATTLE SIMULATION

CSTAR COMBAT SYNTHETIC TRAINING ASSESSMENT RANGE

1 August 1999

JANUS COMPUTER BASED BATTLE SIMULATION SYSTEM (JANUS)

**Soldier Training Publications** 

STP 3-54B2-SM SOLDIER'S MANUAL CHEMICAL OPERATIONS SPECIALIST,

MOS 54B, SKILL LEVEL 2 3 October 1995

STP 3-54B2-4-SM-TG-PROP SOLDIER'S MANUAL CHEMICAL OPERATIONS SPECIALIST.

MOS 54B, SKILL LEVEL 2 1 September 1998

STP 34-33W14-SM-STP SOLDIER'S MANUAL OF COMMON TASKS SKILL LEVEL 1

1 October 1994

STP 34-97B14-SM-TG SOLDIER'S MANUAL SKILL LEVELS 1/2/3/4 AND TRAINER'S GUIDE,

MOS 97B, COUNTERINTELLIGENCE ASSISTANT/AGENT

3 December 1991

**Technical Manuals** 

TM 11-5810-256-OP-2 Superceded by TM 11-4810-256-10-2.

TM 11-5810-256-OP-5 OPERATING PROCEDURES FOR COMMUNICATIONS SECURITY

**EQUIPMENT TSEC/KY-57 IN RETRANS** 

TM 11-5810-256-10-2 (TM 11-5810-256-OP-2) [title] 11 August 1988

**Training Circulars** 

TC 12-16 PAC NONCOMMISSIONED OFFICER'S GUIDE 27 June 1991

[Rescinded by PAM 25-30, July 2001.]

TC 12-17 ADJUTANT'S CALL / THE S1 HANDBOOK 17 March 1992

**Training Support Packages** 

TSP 051-E-0006 ENFORCE COMPANY COMPLIANCE WITH HOST-NATION,

FEDERAL, STATE, AND LOCAL ENVIRONMENTAL LAWS AND

REGULATIONS 21 May 1998

TSP 154-R-6667 SUPERVISE THE IMPLEMENTATION OF THE RISK MANAGEMENT

PROCESS AT COMPANY LEVEL 20 May 1998

## **QUESTIONNAIRE**

MTP NUMBER
DATE
MTP TITLE
Request your recommendations to improve this training publication. To make it easier to make recommendations, a standard questionnaire has been provided for your use. Please answer all questions frankly and mail to:
COMMANDER USAIC&FH ATTN: ATZS-FDR-TA FT HUACHUCA, AZ 85613-6000.
THE FOLLOWING QUESTIONS PERTAIN TO YOU.
1. What is your position (Commander, XO, 1SG, element leader)?
2. How long have you served in this position ?
3. How long have you spent in this unit?
4. What is your component? (circle one)
A. AC B. RC
5. Where is your major command? (circle one)
A. FORSCOM B. USAREUR C. USARPAC D. Eighth USA
E. Other (specify)

# THE FOLLOWING QUESTIONS ARE ABOUT THE MTP IN GENERAL.

6. How do you feel this document has affected training in your unit when compartner training products?	ared to
A. Has made training worse	
B. Has made training better	
C. Has had no effect on training.	
D. Do not know or do not have an opinion	
7. How easy is the document to use, compared to other training products?	
A. More difficult	
B. Easier	
C. About the same	
D. Do not know or do not have an opinion	
8. What part of the MTP document was least useful?	
A. Chapter 1, Unit Training.	
B. Chapter 2, Training Matrix	
C. Chapter 3, Mission Outline.	
D. Chapter 4, Training Exercises.	
E. Chapter 5, Training and Evaluation Outlines.	
F. Chapter 6, External Evaluation.	
G. Do not know or have no opinion	
9. What part of the MTP document was most useful?	
A. Chapter 1, Unit Training.	
B. Chapter 2, Training Matrix.	
C. Chapter 3. Mission Outline.	

	D. Chapter 4, Training Exercises
	E. Chapter 5, Training and Evaluation Outlines
	F. Chapter 6, External Evaluation.
	G. Do not know or have no opinion.
1	0. What chapter of the MTP was the most difficult to understand?
	A. Chapter 1, Unit Training.
	B. Chapter 2, Training Matrix
	C. Chapter 3, Mission Outline.
	D. Chapter 4, Training Exercises
	E. Chapter 5, Training and Evaluation Outlines
	F. Chapter 6, External Evaluation.
	G. Do not know or have no opinion
1	1. What was the easiest part of the MTP to understand?
	A. Chapter 1, Unit Training.
	B. Chapter 2, Training Matrix
	C. Chapter 3, Mission Outline
	D. Chapter 4, Training Exercises
	E. Chapter 5, Training and Evaluation Outlines
	F. Chapter 6, External Evaluation
	G. Do not know or have no opinion.

# THE FOLLOWING QUESTIONS PERTAIN TO THE TRAINING EXERCISE

12. The exercises are designed to prepare the unit to accomplish its mission. In your opinion, how well did they fulfill their intended purpose?
A. They did not prepare the unit at all
B. They helped, but provided only 20% or less of my unit's training requirements.
C. They helped, but provided only 21% to 50% of my unit's training requirements
D. They helped, but provided only between 51% to 80% of my unit's training requirements.
E. They provided 81% or more of my unit's training requirements
13. Would you recommend that any STX or FTX be added or deleted from the MTP (specify FTX or STX)?
14. What was the greatest problem you experienced with the exercises?
A. Too many pages
B. Hard to read and understand
C. Needs more illustrations
D. Needs more information on how to set up the exercises
E. Needs more information on leader training
F. Needs more information on how to conduct the exercises
G. Needs more information on support and resources
H. Needs more information on normally attached elements
I. Does not interface well with other training products, such as battle drills.
J. Do not know or have no opinion.
15. How many STXs or FTXs have you trained or participated in personally?

# THE FOLLOWING QUESTIONS APPLY TO CHAPTERS 5 AND 6.

16. What changes would you make to Chapter 5, Training and Evaluation Outlines?
A. Leave it out altogether
B. Clarify how to use this chapter with the training exercise
C. Clarify how to use this chapter with external evaluation.
D. The performance measures are too detailed
E. The performance measures are not detailed enough
F. The performance measures do not adequately address those elements that are normally attached in wartime.
G. Do not change, chapter is fine
H. Do not know or have no opinion.
17. What changes would you make to Chapter 6, External Evaluation?
A. Leave it out altogether
B. Clarify how to use this chapter with the training exercise
C. Clarify how to use this chapter with the external evaluation
D. Do not change, chapter is fine
E. Do not know or have no opinion.
18. Additional comments:
<del></del>

# ARTEP 34-396-30-MTP 23 DECEMBER 2002

By Order of the Secretary of the Army:

ERIC K. SHINSEKI General, United States Army Chief of Staff

Official:

JOEL B. HUDSON Administrative Assistant to the Secretary of the Army 0233609

Joel B. Huln

## **DISTRIBUTION:**

Active Army, Army National Guard, and U.S. Army Reserve: Distribute in accordance with initial distribution number 121554 requirements for ARTEP 34-396-30-MTP.